



Postgraduate Certificate

Zoonosis in Small Animals Animals

» Modality: online

» Duration: 6 weeks

» Certificate: TECH Technological University

» Dedication: 16h/week

» Schedule: at your own pace

» Exams: online

Website: www.techtitute.com/in/veterinary-medicine/postgraduate-certificate/zoonosis-small-animals

Index

> 06 Certificate

> > p. 28



In the case of companion animals such as dogs and cats, zoonoses represent a potential public health problem given the close link between humans and these animals. Taking into account this premise, it is essential for veterinarians to change their perspective and re-evaluate their role in society as main agents in the prevention and control of these diseases.

This very complete program is the answer to that need, the most intensive and up-to-date tour of the latest and most complete advances and developments in this area. With the quality of The World's Largest Online University.



tech 06 | Introduction

The term zoonosis refers to an infectious pathology whose cycle has passed from a non-human animal to a human due to bacterial, viral, parasitic causes, in some cases non-conventional pathogens, requiring or not direct contact. In the case of companion animals such as dogs and cats zoonoses represent a potential public health problem given the close link between humans and these animals.

Louis Pasteur said: "medicine cures man, veterinary medicine cures mankind", nothing could be closer to reality, the veterinarian has the power to access the foundations of society, in homes. It is there where the One Health concept makes sense and seeks unity, a change in the vision as a single entity for a common benefit.

Having a pet brings an infinity of benefits for its owners, the risk of Zoonosis is not very high, however, veterinarians have the immediate responsibility to transfer the necessary information to society as a whole to prevent them. For this and many other powerful reasons, the clinical veterinarian must be in a continuous process of training and specialization.

International veterinary news on the subject of zoonoses in small animals, presented in a clear, comprehensive and effective manner"

This **Postgraduate Certificate in Zoonosis in Small Animals** contains the most complete and up-to-date scientific program on the market. The most important features include:

- The latest technology in online teaching software
- A highly visual teaching system, supported by graphic and schematic contents that are easy to assimilate and understand
- Practical cases presented by practising experts
- State-of-the-art interactive video systems
- Teaching supported by telepractice
- · Continuous updating and recycling systems
- · Autonomous learning: full compatibility with other occupations
- Practical exercises for self-evaluation and learning verification
- Support groups and educational synergies: questions to the expert, debate and knowledge forums
- Communication with the teacher and individual reflection work
- Content that is accessible from any fixed or portable device with an Internet connection
- Supplementary documentation databases are permanently available, even after finishing the course

Introduction | 07 tech



A revolutionary educational program in the field of veterinary medicine, supported by the best working methods in the online educational panorama.

Its teaching staff includes professionals belonging to the field of veterinary medicine, who bring to this training the experience of their work, in addition to recognized specialists from prestigious reference societies and universities.

The multimedia content, developed with the latest educational technology, will provide the professional with situated and contextual learning, i.e., a simulated environment that will provide immersive education programmed to learn in real situations.

This program is designed around Problem-Based Learning, whereby the professional must try to solve the different professional practice situations that arise throughout the program. For this purpose, the professional will be assisted by an innovative interactive video system developed by recognized experts in small animal veterinary medicine.

High-impact program that will give you the qualifications you need to act as an expert in this field of work.

Fully compatible with your daily life activities, it will allow you to learn in a constant and gradual way, at your own pace, without losing effectiveness.







tech 10 | Objectives



General Objectives

- Develop theoretical-practical knowledge about the most important zoonosis in small animal in the small animal clinic
- Analyze, from a multidisciplinary aspect, the risk in daily clinical practice
- Respond to the current needs of the veterinary professional with an integral and holistic vision
- Justify and apply the term "One Health" in daily clinical practice
- Examine the different strategies for the prevention and control of the main zoonoses in the small animal clinic



The objective of this program is to enable veterinarians to be is to enable veterinarians to be qualified in zoonosis, from their computer and with total quality"







Specific Objectives

- Analyze each type of zoonosis in an integral way
- Examine the prophylactic measures of each zoonosis as control measures
- Generate specialized theoretical-practical knowledge in the assessment and solution of possible zoonotic risks in the daily practice of the veterinary professional
- Describe and interpret the dynamics of zoonoses and their interfaces within the small animal clinic
- Prevent and control possible zoonotic risks in the daily practice of the veterinarian







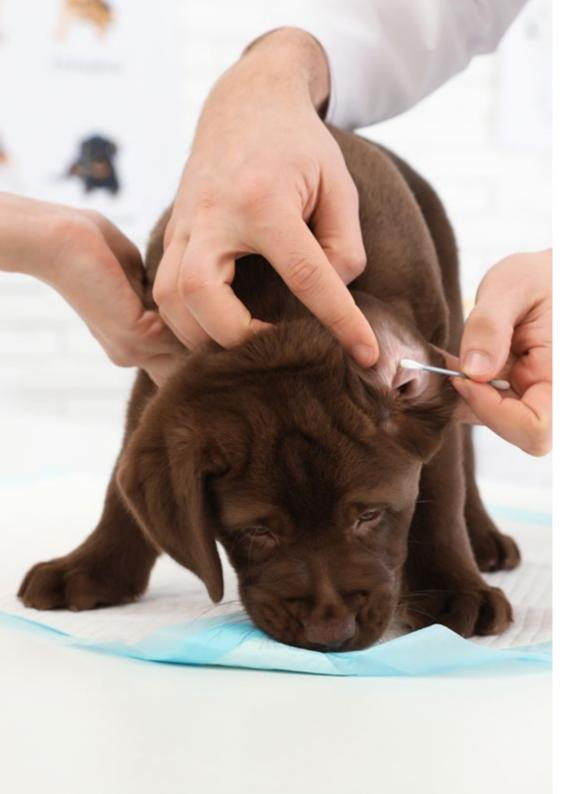
tech 14 | Course Management

Management



Ms. Pérez-Aranda Redondo, María

- Head of the Dermatology Service at Symbiosis Center of Veterinary Specialties. Veterinarian at North Aljarafe Veterinary Center
- Dermatology and Diagnostic Cytology Service Manager
- Veterinary clinic of the Canitas Veterinary Center in East Seville
- Responsible for the Dermatology and Cytological Diagnosis Service of all Canitas Veterinary Centers
- Honorary Collaborator of the Department of Animal Medicine and Surgery in Dermatology
- Collaborating Student of the Department of Animal Medicine and Surgery in Dermatology



Course Management | 15 tech

Professors

Dr. Laura López Cubillo

- Degree in Veterinary Medicine, Complutense University Madrid
- Postgraduate course in Diagnostic Imaging in small animals by the CEU Cardenal Herrera University of Valencia
- Attendance to congresses, courses and conferences on Internal Medicine, Feline Medicine,
 Diagnostic Imaging and Emergency and Intensive Care at national level
- Currently, resident at the Diagnostic Imaging Service of the Complutense Veterinary Hospital of Madrid
- Responsible for the Emergency Department at Gattos Feline Clinical Center Hospital.
- Resident in the Internal Medicine, Diagnostic Imaging and Emergency Department at Gattos Feline Clinical Center Hospita
- Rotating internship at Gattos Hospital Feline Clinical Center

Dr. Cigüenza del Ojo, Pablo

- Onkos Director
- Clinical Veterinarian
- Degree in Veterinary Medicine from the Complutense University of Madrid Certificate in Cytological Diagnosis of Dogs and Cats from the UCM.
- Professional Master's Degree in Small Animal Clinical Oncology by Improve
- General Practitioner in Oncology by the European Veterinary School of Postgraduate Studies (EVSPS)

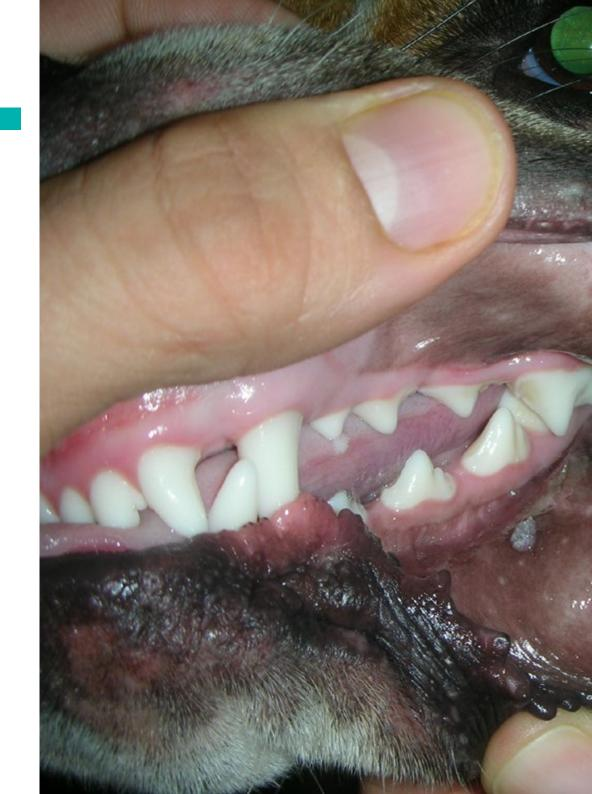


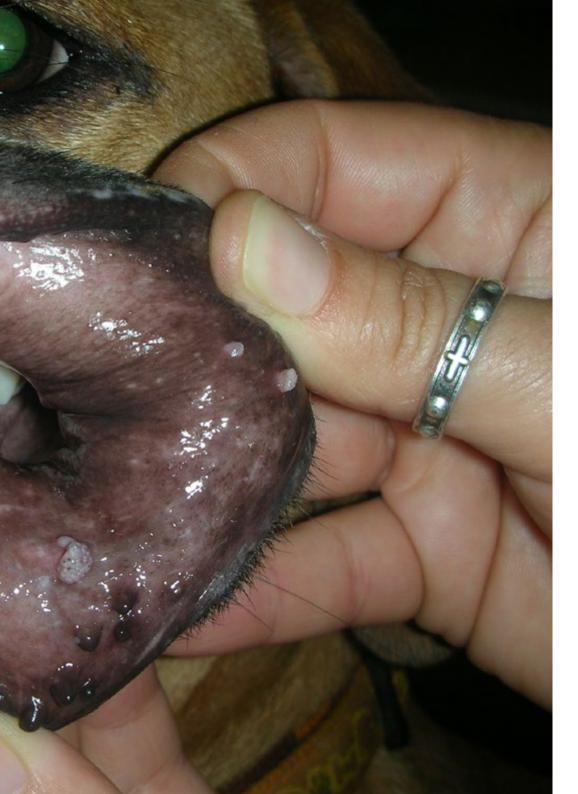


tech 18 | Structure and Content

Module 1. Zoonotic

- 1.1. Past, Present and Future of Zoonoses
 - 1.1.1. What are Zoonoses?
 - 1.1.2. Types of Zoonoses
 - 1.1.3. Historical Importance
 - 1.1.4. The Role of the Small Animal Veterinarian
- 1.2. Zoonotic Risk Analysis. Vision One Health
 - 1.2.1. Animal Health Risk Analysis
 - 1.2.2. Risk Analysis Terminology
 - 1.2.3. Stages of the Analysis
 - 1.2.4. Perspectives and Limitations
- 1.3. Bacterial I. Campylobacteriosis, Salmonellosis and Chlostridiosis
 - 1.3.1. Campylobacteriosis and salmonellosis
 - 1.3.2. Chlostridiosis
 - 1.3.3. Risk Factors
 - 1.3.4. Prevention and Control
- 1.4. Bacterial II. Brucellosis, Leptospirosis and Bartonellosis
 - 1.4.1. Brucellosis
 - 1.4.2. Leptospirosis.
 - 1.4.3. Bartonellosis
 - 1.4.4. Prevention and Control
- 1.5. Protozoa (I). Giardiasis and Toxoplasmosis
 - 1.5.1. Giardiasis
 - 1.5.2. Toxoplasmosis
 - 1.5.3. Risk Factors
 - 1.5.4. Prevention and Control
- 1.6. Protozoa (II). Leishmaniasis and Cryptosporidiosis
 - 1.6.1. Leishmaniasis
 - 1.6.2. Cryptosporidiosis
 - 1.6.3. Risk Factors
 - 1.6.4. Prevention and Control





Structure and Content | 19 tech

- 1.7. Nematodes and Cestodes. Toxocara, Dipylidium and Echinococcus.
 - 1.7.1. Toxocara
 - 1.7.2. Dipylidium
 - 1.7.3. Echinococcus
 - 1.7.4. Prevention and Control
- 1.8. Viral. Rabies
 - 1.8.1. Epidemiology
 - 1.8.2. Clinical Picture in Humans
 - 1.8.3. Prophylactic and Control Measures
- 1.9. Mange and Dermatomycosis
 - 1.9.1. Mange
 - 1.9.2. Dermatomycosis
 - 1.9.3. Prophylaxis and Control
- 1.10. Antimicrobial Resistance (ARM). Global Risk
 - 1.10.1. Importance of Antimicrobial Resistance.
 - 1.10.2. Acquired Mechanisms of Antimicrobial Resistance.
 - 1.10.3. Global Strategies for the Reduction of Antimicrobial Resistance



It advances towards excellence with the help of the best professionals and teaching resources of the moment"





tech 22 | Methodology

At TECH we use the Case Method

What should a professional do in a given situation? Throughout the program you will be presented with multiple simulated clinical cases based on real patients, where you will have to investigate, establish hypotheses and, finally, resolve the situation. There is an abundance of scientific evidence on the effectiveness of the method. Specialists learn better, faster, and more sustainably over time.

With TECH you will experience a way of learning that is shaking the foundations of traditional universities around the world.



According to Dr. Gérvas, the clinical case is the annotated presentation of a patient, or group of patients, which becomes a "case", an example or model that illustrates some peculiar clinical component, either because of its teaching power or because of its uniqueness or rarity. It is essential that the case is based on current professional life, in an attempt to recreate the actual conditions in a veterinarian's professional practice.



Did you know that this method was developed in 1912, at Harvard, for law students? The case method consisted of presenting students with real-life, complex situations for them to make decisions and justify their decisions on how to solve them. In 1924, Harvard adopted it as a standard teaching method"

The effectiveness of the method is justified by four fundamental achievements:

- 1. Veterinarians who follow this method not only manage to assimilate concepts, but also develop their mental capacity through exercises to evaluate real situations and knowledge application
- 2. Learning is solidly translated into practical skills that allow the student to better integrate into the real world.
- 3. Ideas and concepts are understood more efficiently, given that the example situations are based on real-life.
- **4.** The feeling that the effort invested is effective becomes a very important motivation for veterinarians, which translates into a greater interest in learning and an increase in the time dedicated to working on the course.





Relearning Methodology

At TECH we enhance the case method with the best 100% online teaching methodology available: Relearning.

This university is the first in the world to combine the study of clinical cases with a 100% online learning system based on repetition, combining a minimum of 8 different elements in each lesson, a real revolution with respect to the mere study and analysis of cases.

Veterinarians will learn through real cases and by resolving complex situations in simulated learning environments. These simulations are developed using state-of-the-art software to facilitate immersive learning.



Methodology | 25 tech

At the forefront of world teaching, the Relearning method has managed to improve the overall satisfaction levels of professionals who complete their studies, with respect to the quality indicators of the best online university (Columbia University).

With this methodology more than 65,000 veterinarians have been trained with unprecedented success in all clinical specialties, regardless of the surgical load. Our teaching method is developed in a highly demanding environment, where the students have a high socio-economic profile and an average age of 43.5 years.

Relearning will allow you to learn with less effort and better performance, involving you more in your training, developing a critical mindset, defending arguments, and contrasting opinions: a direct equation for success.

In our program, learning is not a linear process, but rather a spiral (learn, unlearn, forget, and re-learn). Therefore, we combine each of these elements concentrically.

The overall score obtained by TECH's learning system is 8.01, according to the highest international standards.

tech 26 | Methodology

This program offers the best educational material, prepared with professionals in mind:



Study Material

All teaching material is produced by the specialists who teach the course, specifically for the course, so that the teaching content is highly specific and precise.

These contents are then applied to the audiovisual format, to create the TECH online working method. All this, with the latest techniques that offer high quality pieces in each and every one of the materials that are made available to the student.



Latest Techniques and Procedures on Video

TECH introduces students to the latest techniques, the latest educational advances and to the forefront of current and procedures of veterinary techniques. All of this in direct contact with students and explained in detail so as to aid their assimilation and understanding. And best of all, you can watch the videos as many times as you like.



Interactive Summaries

The TECH team presents the contents attractively and dynamically in multimedia lessons that include audio, videos, images, diagrams, and concept maps in order to reinforce knowledge.

This exclusive educational system for presenting multimedia content was awarded by Microsoft as a "European Success Story".





Additional Reading

Recent articles, consensus documents and international guidelines, among others. In TECH's virtual library, students will have access to everything they need to complete their course.

Expert-Led Case Studies and Case Analysis Therefore, TECH presents real cases in which

Effective learning ought to be contextual. Therefore, TECH presents real cases in which the expert will guide students, focusing on and solving the different situations: a clear and direct way to achieve the highest degree of understanding.

Testing & Retesting



We periodically evaluate and re-evaluate students' knowledge throughout the program, through assessment and self-assessment activities and exercises, so that they can see how they are achieving their goals.

Classes



There is scientific evidence suggesting that observing third-party experts can be useful.

Learning from an Expert strengthens knowledge and memory, and generates confidence in future difficult decisions.

Quick Action Guides



TECH offers the most relevant contents of the course in the form of worksheets or quick action guides. A synthetic, practical, and effective way to help students progress in their learning.







tech 30 | Certificate

This Postgraduate Certificate in Zoonosis in Small Animals contains the most complete and up-to-date scientific program on the market.

After the student has passed the assessments, they will receive their corresponding Postgraduate Certificate issued by TECH Technological University via tracked delivery*.

The certificate issued by **TECH Technological University** will reflect the qualification obtained in the **Postgraduate Certificate**, and meets the requirements commonly demanded by labor exchanges, competitive examinations and professional from career evaluation committees.

Title: Postgraduate Certificate in Zoonosis in Small Animals Official No of Hours: 150 h.



in

Zoonosis in Small Animals

This is a qualification awarded by this University, equivalent to 150 hours, with a start date of dd/mm/yyyy and an end date of dd/mm/yyyy.

TECH is a Private Institution of Higher Education recognized by the Ministry of Public Education as of June 28, 2018.

June 17, 2020

^{*}Apostille Convention. In the event that the student wishes to have their paper certificate issued with an apostille, TECH EDUCATION will make the necessary arrangements to obtain it, at an additional cost.

health confidence people

leducation information tutors
guarantee accreditation teaching
institutions technology learning



Postgraduate Certificate Zoonosis in Small Animals Animals

- » Modality: online
- » Duration: 6 weeks
- » Certificate: TECH Technological University
- » Dedication: 16h/week
- » Schedule: at your own pace
- » Exams: online

