



Pharmacology of Reproduction and the Endocrine System. Breeding Animals

» Modality: online

» Duration: 6 weeks

» Certificate: TECH Technological University

» Dedication: 16h/week

» Schedule: at your own pace

» Exams: online

Website: www.techtitute.com/pk/veterinary-medicine/postgraduate-certificate/pharmacology-reproduction-endocrine-system-breeding-animals

# Index

 $\begin{array}{c|c} 01 & 02 \\ \hline & \\ \hline \\ 03 & 04 \\ \hline \\ \hline \\ Course Management \\ \hline \\ \\ \hline \\ p.12 & \\ \hline \end{array} \begin{array}{c} Objectives \\ \hline \\ 04 & 05 \\ \hline \\ Structure and Content \\ \hline \\ p.16 & \\ \hline \end{array} \begin{array}{c} Methodology \\ \hline \\ p.20 \\ \hline \end{array}$ 

06

Certificate

p. 28





# tech 06 | Introduction

This Postgraduate Certificate in Pharmacology of Reproduction and the Endocrine System contains the most complete and up-to-date program, designed by experts in Pharmacology and Veterinary Clinicians, constituting a great tool for veterinarians who wish to specialize in Veterinary Pharmacology, indispensable for the profession in the veterinary clinic.

It identifies the therapeutic groups and their mechanisms of action and will discuss, throughout the module, hormones and their therapeutic, regulatory, diagnostic and even fraudulent use. The pharmacology of reproduction, gestation and parturition in different species, both production and domestic, will be discussed.

This Postgraduate Certificate in Pharmacology of Reproduction and the Endocrine System. Breeding Animals contains the most complete and up-to-date scientific program on the market. The most important features include:

- Innovative and up-to-date diagnostic techniques in infectious diseases and their application in daily clinical practice, including the use of cytology as a diagnostic tool in these diseases
- The most frequent and not so frequent pathologies of infectious origin in dogs from a practical and completely up-to-date point of view
- Infectious Pathologies oriented to the Feline Species, dealing extensively with all those of this species
- "One Health" vision, in which Zoonoses and their implications for public health will be reviewed
- Prevention and management of all infectious diseases, including clinical, home and community settings



A comprehensive program explaining the use of veterinary drugs for the prevention and treatment of diseases affecting animal health"



Revolutionary training for its ability to reconcile the highest quality of learning with the most comprehensive online preparation"

Its teaching staff includes professionals belonging to the field of Veterinary Medicine, who bring to this training the experience of their work, as well as renowned specialists from reference societies and prestigious universities.

The multimedia content, developed with the latest educational technology, will provide the professional with situated and contextual learning, i.e., a simulated environment that will provide immersive knowledge programmed to learn in real situations.

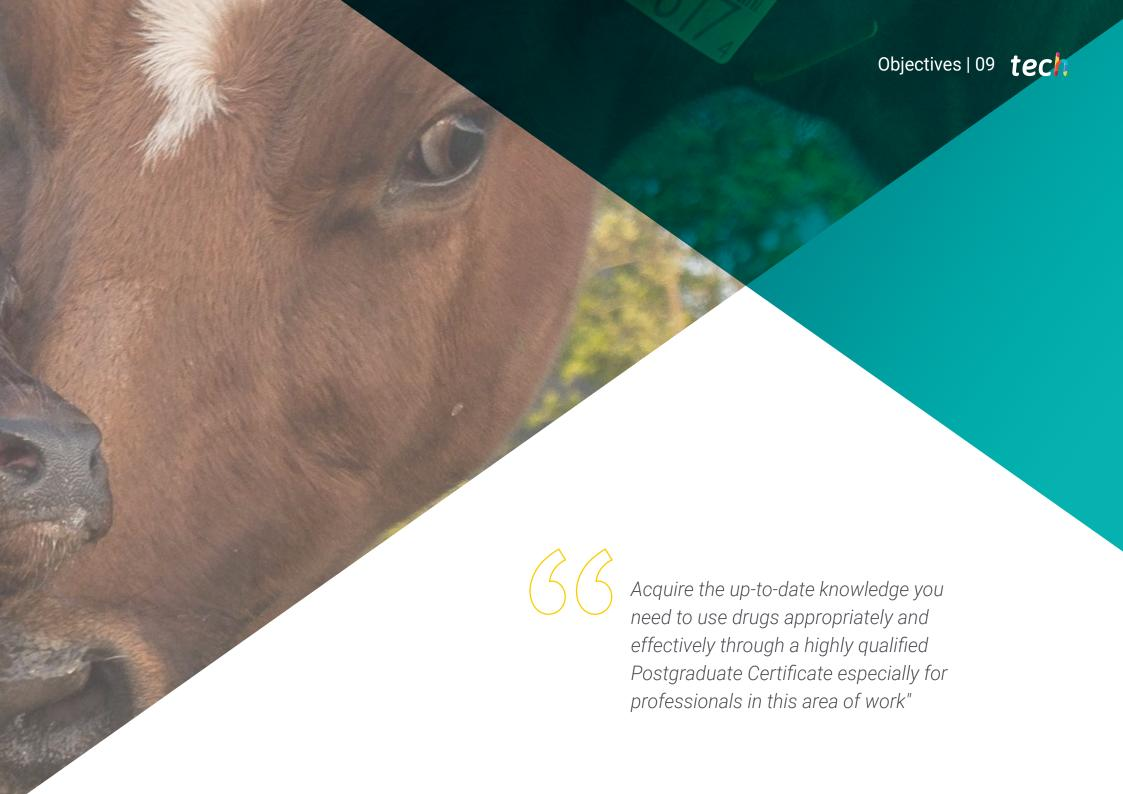
This program is designed around Problem-Based Learning, whereby the professional must try to solve the different professional practice situations that arise throughout the program. For this purpose, the professional will be assisted by an innovative interactive video system created by renowned and experienced psychology experts.

A great opportunity for the veterinary medicine professionals to expand their competencies and catch up on all the latest developments in pharmacological approaches.

Learn in an efficient way, with a real qualification objective, with this unique Postgraduate Certificate for its quality and price, in the online teaching market.







# tech 10 | Objectives

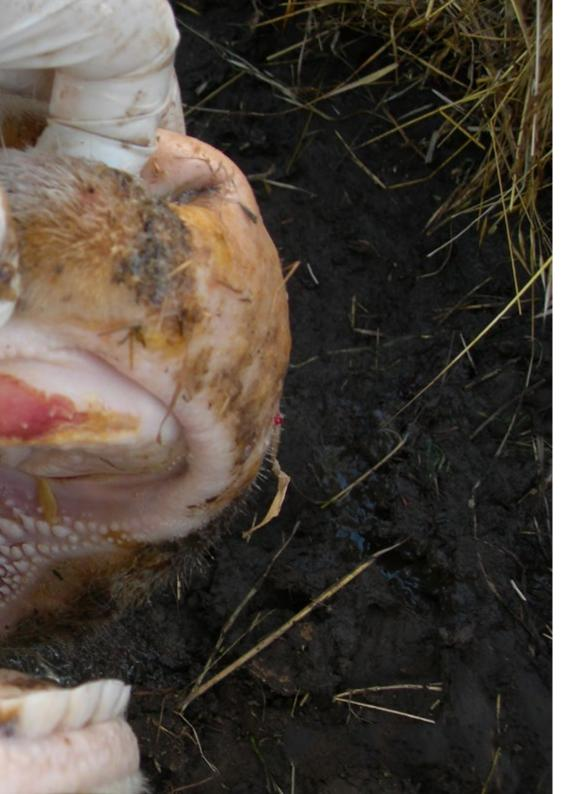


# **General Objectives**

- Examine pharmacology in relation to reproduction and metabolism
- Identify each pharmacological group with its uses and applications
- Prescribe drugs in a reasonable manner







# Objectives | 11 tech



# **Specific Objectives**

- Determine the pharmacological basis of reproductive system therapy
- Examine different drug groups' mechanisms of action, properties and pharmacokinetics
- Identify the main therapeutic groups and their indications in veterinary reproduction
- Treat the most prevalent obstetric cases
- Present reproductive biotechnologies and understand the scope of their application
- Solving individual and population reproductive problems
- Establish the different animal pathologies of the endocrine system and their treatment
- Identify the main therapeutic groups and their indications in endocrine system pathologies
- Develop the student's critical and analytical skills through the resolution of clinical cases





# tech 14 | Course Management

## Management



## Dr. Santander Ballestín, Sonia

- Teaching Coordinator, Department of Pharmacology, University of Zaragoza, Spair
- Lecturer in the university course: "Introduction to Pharmacology: Principles for the Rational Use of Drugs" Basic Program of the University of Experience of Zaragoza.
- Evaluation professor in: objective-structured clinical evaluation of the Degree in Medicine.
- Degree in Biology and Biochemistry, specializing in the area of Pharmacology.
- PhD with the European Degree from the University of Zaragoza.
- Master's Degree in Environment and Water Management. Andalusia Business School
- Title of the doctoral program: Biochemistry and Molecular and Cellular Biology

## **Professors**

### Dr. García Barrios, Alberto

- Interim Professor at the University of Zaragoza
- Casetas Veterinary Clinic
- Utebo Veterinary Clinic
- Nanoscale Biomagnetics R&D Researcher
- Veterinary Clinic Utebo. Clinical Veterinarian
- PhD in Veterinary Science
- Teacher with an interim contract. University of Zaragoza
- Degree in Veterinary Medicine
- Postgraduate Veterinary Oncology (Improve International). Homologation of the qualification to work with experimental animals

## Ms. Luesma Bartolomé, María José

- Veterinarian. Study Group on Prion Diseases, Vectorial Diseases and Emerging Zoonoses at the University of Zaragoza
- Study group of the University Research Institute
- Professor of Film and Anatomy. University Degree: Complementary Academic Activities
- Professor of Anatomy and Histology University degree: Graduate in Optics and Optometry.
   University of Zaragoza
- Professor of Final Degree Project University Degree, Bachelor's Degree in Medicine
- Professor of Morphology. Development Biology University degree: Professional Master's Degree in Initiation to Research in Medicine. University of Zaragoza
- Doctor of Veterinary Medicine. Official Doctorate Program in Veterinary Sciences. University of Zaragoza
- Degree in Veterinary Medicine. University of Zaragoza

## Ms. Arribas Blázquez, Marina

- Degree in Biology. Specialty in Fundamental Biology and Biotechnology by the University of Salamanca
- Bill and Melinda Gates Foundation: teaching and postdoctoral research employment contract
- Institute of Biomedical Research: Alberto Sols Labor researcher and teacher
- Complutense University of Madrid: postdoctoral teaching and research labor contract
- Complutense University of Madrid: teaching and research employment contract
- Molecular Biology Center Severo Ochoa: teaching and predoctoral researcher labor contract
- Complutense University of Madrid: predoctoral teaching and research labor contract
- Category B qualification in Protection of animals used for experimental and other scientific purposes
- Professional Master's Degree in Neurosciences
- Doctorate in Neuroscience from the Complutense University of Madrid
- Postgraduate Certificate in Culture Room Standards for the use of viral and other pathogenic biological agents at the Institute of Biomedical Research, Madrid







# tech 18 | Structure and Content

# **Module 1.** Pharmacology of the Endocrine and Reproductive System. Reproductive Disorders

- 1.1. Endocrine System Pharmacology.
  - 1.1.1. Introduction
  - 1.1.2. Classification of Hormones of Pharmacological Interest
  - 1.1.3. Mechanisms of Action
  - 1.1.4. General Information on Hormone Therapeutics
- 1.2. Hormones Involved in Metabolism and Electrolyte Balance
  - 1.2.1. Adrenal Pharmacology: Mineralocorticoids and Glucocorticoids
  - 1.2.2. Pharmacological Actions
  - 1.2.3. Therapeutic Uses
  - 1.2.4. Side Effects
- 1.3. Thyroid and Parathyroid Pharmacology
  - 1.3.1. Thyroid Hormones
  - 1.3.2. Antithyroid Drugs
  - 1.3.3. Calcemia Regulation
    - 1.3.3.1. Calcitonin
    - 1.3.3.2. Parathormone
- 1.4. Pharmacology of the Pancreas
  - 1.4.1. Insulin
  - 1.4.2. Oral Hypoglycemic Agents
  - 1.4.3. Glucagon
- 1.5. Hormones Involved in Reproduction
  - 1.5.1. Introduction
  - 1.5.2. Gonadotropin-Releasing Hormone
  - 1.5.3. Pituitary and Non-pituitary Gonadotropins
- 1.6. Sex Hormones
  - 1.6.1. Androgens
  - 1.6.2. Estrogens
  - 1.6.3. Progestogens
  - 1.6.4. Actions in the Organism
  - 1.6.5. Clinical Uses
  - 1.6.6. Toxicity





# Structure and Content | 19 tech

- 1.7. Luteolytic Drugs
  - 1.7.1. Prostaglandins
  - 1.7.2. Oxytocic Drugs: Oxytocin
  - 1.7.3. Pharmacology of Lactation
- 1.8. Diagnostic Hormones in Veterinary Medicine
  - 1.8.1. Diagnostic Tests
    - 1.8.1.1. Hormones of Diagnostic Utility in Large Animals: Production Animals
    - 1.8.1.2. Testosterone
    - 1.8.1.3. Estrogens
    - 1.8.1.4. Progesterone
    - 1.8.1.5. lodothyronines
  - 1.8.2. Hormones of Diagnostic Utility in Companion Animals
    - 1.8.2.1. Reproductive Hormones
    - 1.8.2.2. Metabolic Hormones
- 1.9. Pharmacology of the Reproductive System
  - 1.9.1. Introduction
  - 1.9.2. Classification of Hormones of Pharmacological Interest
  - 1.9.3. Mechanisms of Action
  - 1.9.4. Therapeutics in General
- 1.10. Pharmacology of Reproductive Disorders
  - 1.10.1. Main Reproductive Disorders
    - 1.10.1.1. Large Animals: Production Animals
    - 1.10.1.2. Companion Animals
  - 1.10.2. Estrous Cycle Control
  - 1.10.3. Melatonin



It advances towards excellence with the help of the best professionals and teaching resources of the moment"



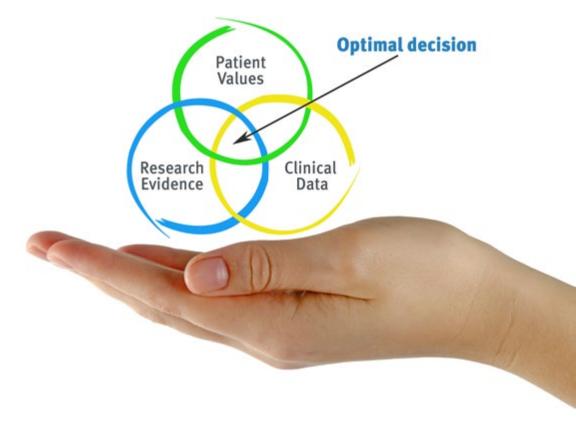


# tech 22 | Methodology

## At TECH we use the Case Method

What should a professional do in a given situation? Throughout the program you will be presented with multiple simulated clinical cases based on real patients, where you will have to investigate, establish hypotheses and, finally, resolve the situation. There is an abundance of scientific evidence on the effectiveness of the method. Specialists learn better, faster, and more sustainably over time.

With TECH you will experience a way of learning that is shaking the foundations of traditional universities around the world.



According to Dr. Gérvas, the clinical case is the annotated presentation of a patient, or group of patients, which becomes a "case", an example or model that illustrates some peculiar clinical component, either because of its teaching power or because of its uniqueness or rarity. It is essential that the case is based on current professional life, in an attempt to recreate the actual conditions in a veterinarian's professional practice.



Did you know that this method was developed in 1912, at Harvard, for law students? The case method consisted of presenting students with real-life, complex situations for them to make decisions and justify their decisions on how to solve them. In 1924, Harvard adopted it as a standard teaching method"

## The effectiveness of the method is justified by four fundamental achievements:

- 1. Veterinarians who follow this method not only manage to assimilate concepts, but also develop their mental capacity through exercises to evaluate real situations and knowledge application
- 2. Learning is solidly translated into practical skills that allow the student to better integrate into the real world.
- 3. Ideas and concepts are understood more efficiently, given that the example situations are based on real-life.
- **4.** The feeling that the effort invested is effective becomes a very important motivation for veterinarians, which translates into a greater interest in learning and an increase in the time dedicated to working on the course.





## Relearning Methodology

At TECH we enhance the case method with the best 100% online teaching methodology available: Relearning.

This university is the first in the world to combine the study of clinical cases with a 100% online learning system based on repetition, combining a minimum of 8 different elements in each lesson, a real revolution with respect to the mere study and analysis of cases.

Veterinarians will learn through real cases and by resolving complex situations in simulated learning environments. These simulations are developed using state-of-the-art software to facilitate immersive learning.



## Methodology | 25 tech

At the forefront of world teaching, the Relearning method has managed to improve the overall satisfaction levels of professionals who complete their studies, with respect to the quality indicators of the best online university (Columbia University).

With this methodology more than 65,000 veterinarians have been trained with unprecedented success in all clinical specialties, regardless of the surgical load. Our teaching method is developed in a highly demanding environment, where the students have a high socio-economic profile and an average age of 43.5 years.

Relearning will allow you to learn with less effort and better performance, involving you more in your training, developing a critical mindset, defending arguments, and contrasting opinions: a direct equation for success.

In our program, learning is not a linear process, but rather a spiral (learn, unlearn, forget, and re-learn). Therefore, we combine each of these elements concentrically.

The overall score obtained by TECH's learning system is 8.01, according to the highest international standards.

# tech 26 | Methodology

This program offers the best educational material, prepared with professionals in mind:



### **Study Material**

All teaching material is produced by the specialists who teach the course, specifically for the course, so that the teaching content is highly specific and precise.

These contents are then applied to the audiovisual format, to create the TECH online working method. All this, with the latest techniques that offer high quality pieces in each and every one of the materials that are made available to the student.



## **Latest Techniques and Procedures on Video**

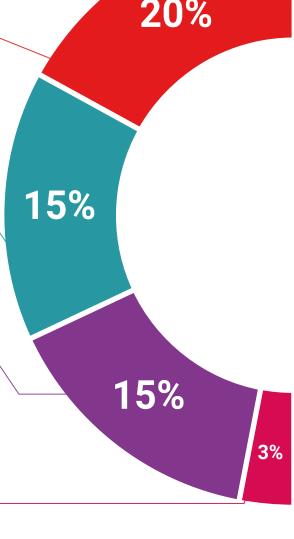
TECH introduces students to the latest techniques, the latest educational advances and to the forefront of current and procedures of veterinary techniques. All of this in direct contact with students and explained in detail so as to aid their assimilation and understanding. And best of all, you can watch the videos as many times as you like.



#### **Interactive Summaries**

The TECH team presents the contents attractively and dynamically in multimedia lessons that include audio, videos, images, diagrams, and concept maps in order to reinforce knowledge.

This exclusive educational system for presenting multimedia content was awarded by Microsoft as a "European Success Story".





## **Additional Reading**

Recent articles, consensus documents and international guidelines, among others. In TECH's virtual library, students will have access to everything they need to complete their course.

# Expert-Led Case Studies and Case Analysis Therefore, TECH presents real cases in which

Effective learning ought to be contextual. Therefore, TECH presents real cases in which the expert will guide students, focusing on and solving the different situations: a clear and direct way to achieve the highest degree of understanding.

## **Testing & Retesting**



We periodically evaluate and re-evaluate students' knowledge throughout the program, through assessment and self-assessment activities and exercises, so that they can see how they are achieving their goals.

### Classes



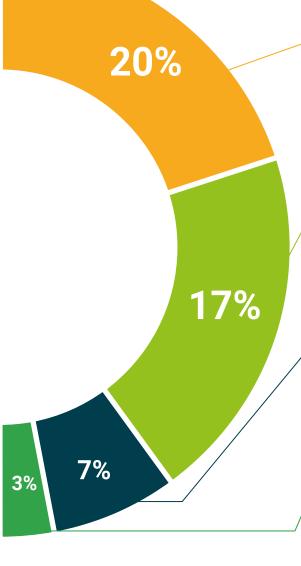
There is scientific evidence suggesting that observing third-party experts can be useful.

Learning from an Expert strengthens knowledge and memory, and generates confidence in future difficult decisions.

#### **Quick Action Guides**



TECH offers the most relevant contents of the course in the form of worksheets or quick action guides. A synthetic, practical, and effective way to help students progress in their learning.







# tech 30 | Certificate

This Postgraduate Certificate in Pharmacology of Reproduction and the Endocrine System. Breeding Animals contains the most complete and up-to-date scientist program on the market"

After the student has passed the assessments, they will receive their corresponding **Postgraduate Certificate** issued by **TECH Technological University** via tracked delivery\*.

The certificate issued by **TECH Technological University** will reflect the qualification obtained though the Postgraduate Certificate, and meets the requirements commonly demanded by labor exchanges, competitive examinations and professional career evaluation committees.

Title: This Postgraduate Certificate in Pharmacology of Reproduction and Endocrine System. Breeding Animals

Official No of Hours: 150 h.



## romaning passed and assistance the romaning program

POSTGRADUATE CERTIFICATE

## Pharmacology of Reproduction and Endocrine System. Breeding Animals

This is a qualification awarded by this University, equivalent to 150 hours, with a start date of dd/mm/yyyy and an end date of dd/mm/yyyy.

TECH is a Private Institution of Higher Education recognized by the Ministry of Public Education as of June 28, 2018.

June 17, 2020

Guevara Navarro

rique TECH Code: AFWORD23S techtitute.com/certific

<sup>\*</sup>Apostille Convention. In the event that the student wishes to have their paper certificate issued with an apostille, TECH EDUCATION will make the necessary arrangements to obtain it, at an additional cost.

health people

guarantee

technological
university

# Postgraduate Certificate

Pharmacology of Reproduction and the Endocrine System. Breeding Animals

- » Modality: online
- » Duration: 6 weeks
- » Certificate: TECH Technological University
- » Dedication: 16h/week
- » Schedule: at your own pace
- » Exams: online

