



Postgraduate Certificate Pathophysiology of Heart Failure and Cardiac Pharmacology

» Modality: online

» Duration: 6 weeks

» Certificate: TECH Technological University

» Dedication: 16h/week

» Schedule: at your own pace

» Exams: online

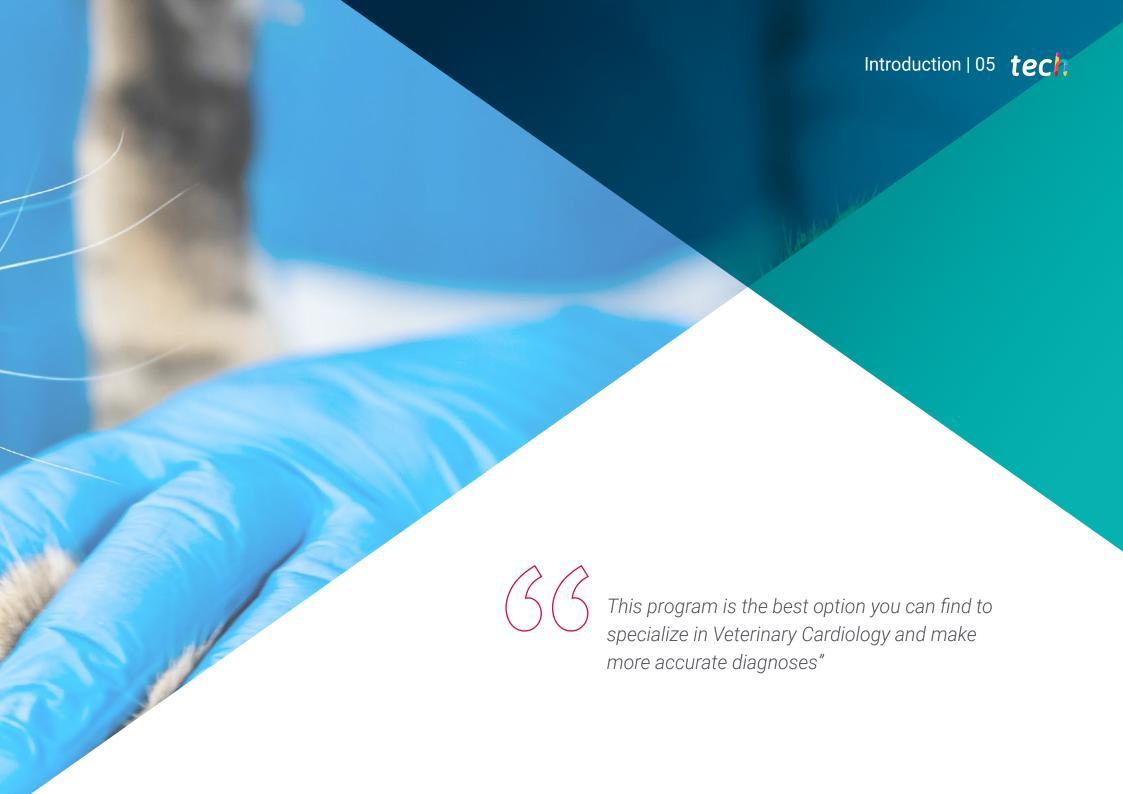
Website: www.techtitute.com/pk/veterinary-medicine/postgraduate-certificate/pathophysiology-hearth-failure-cardiac-pharmacology

Index

> 06 Certificate

> > p. 28





tech 06 | Introduction

Cardiology of Small Animals is a subspecialty of Internal Medicine with a great development in the last decades. The faculty of this program is at the forefront of the latest diagnostic techniques and treatment of cardiovascular diseases in small animals. Thanks to their specialized training, they have developed a useful, practical program adapted to the current reality, a reality that is becoming more and more demanding.

This comprehensive program compiles the different cardiovascular diseases affecting small animals. It starts with a solid development of the basics of cardiovascular physiology, pathophysiology and pharmacology, so often forgotten and so important and useful in daily clinical practice, followed by the optimization of clinical examination and diagnostic tests, and ending with the latest therapeutic protocols and patient monitoring procedures.

This training specializes the general practitioner in an area that is increasingly in demand, partly because of its frequency, partly because of the need for specialization that this area demands.

In all the modules, a gradual exposition of knowledge at the physiological and pathophysiological level has been established, a development of the protocols for approaching patients with cardiovascular diseases with diagnostic and treatment algorithms, as well as the monitoring that should be done in these patients, since many of these diseases are chronic. It compiles the author's experience, without forgetting scientific rigor and the most important updates based on evidence. It develops the diseases, the action protocols and takes into account the integral approach to the patient, considering the disease, the patient and the owner in line with evidence-based medicine.

All topics incorporate numerous multimedia material: photos, videos and diagrams, so important in a specialty where imaging techniques are of great importance.

Finally, as it is an online program, the students are not conditioned by fixed schedules, nor do they need to move to another physical location. All of the content can be accessed at any time of the day, so you can balance your working or personal life with your academic life.

This Postgraduate Certificate in Pathophysiology of Heart Failure and Cardiac Pharmacology contains the most complete and up-to-date educational program on the market. The most important features of the program include:

- The development of case studies presented by experts in Veterinary Cardiology
- The graphic, schematic, and eminently practical contents with which they are created, provide scientific and practical information on the disciplines that are essential for professional practice
- New developments in Pathophysiology of Heart Failure and Cardiac Pharmacology
- Practical exercises where self-assessment can be used to improve learning
- Special emphasis on innovative methodologies in Pathophysiology of Heart Failure and Cardiac Pharmacology
- Theoretical lessons, questions to the expert, debate forums on controversial topics, and individual reflection assignments
- Content that is accessible from any fixed or portable device with an Internet connection



Don't miss the opportunity to take this program with TECH. It's the perfect opportunity to advance your career and stand out in an industry with high demand for professionals"



This program is the best investment you can make in selecting a refresher program to update your veterinary knowledge in cardiology"

The multimedia content, developed with the latest educational technology, will provide the professional with situated and contextual learning, i.e., a simulated environment that will provide immersive training programmed to train in real situations.

This program is designed around Problem-Based Learning, whereby the professional must try to solve the different professional practice situations that arise during the academic program. For this purpose, the professional will be assisted by an innovative interactive video system created by renowned experts with extensive experience in Cardiology in Small Animals.

This training comes with the best didactic material, providing you with a contextual approach that will facilitate your learning.

This 100% online program's degree will allow you to combine your studies with your professional work while increasing your knowledge in this field.







tech 10 | Objectives



General Objectives

- Examine the pathophysiology of heart failure as the main paradigm of cardiology
- Assess the hygienic-dietary management of cardiovascular disease
- Analyze the key aspects of owner communication about cardiovascular disease in small animals
- Determine the drugs available for the treatment of cardiovascular diseases in small animals



A path to achieve training and professional growth that will propel you towards a greater level of competitiveness in the employment market"





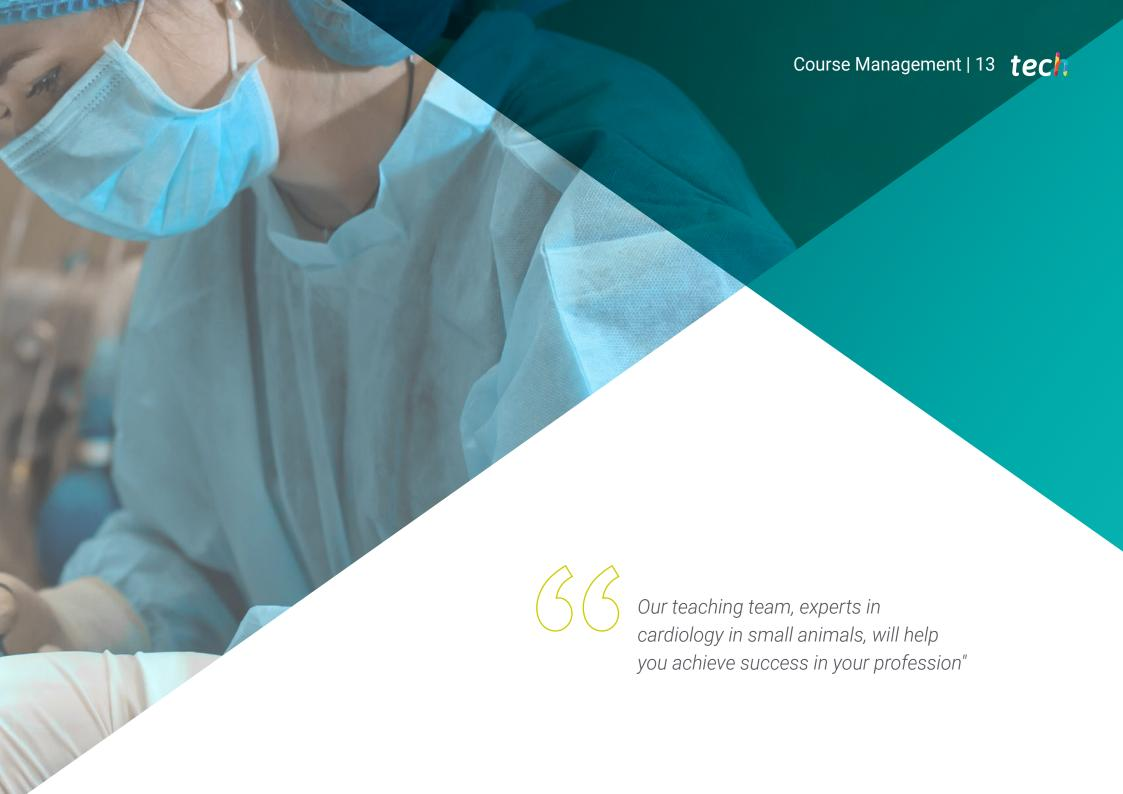
Objectives | 11 tech



Specific Objectives


- Analyze the pathophysiological mechanisms of heart failure and its repercussions on the rest of the systems and apparatuses
- Compile the existing evidence on the dietary management of cardiovascular disease in small animals
- Establish guidelines to provide correct information to the owner about the pet's cardiovascular disease
- Establish the mechanism of action, indications, adverse effects and contraindications of the main drugs used in the treatment of heart failure such as ACE inhibitors, diuretics and Pimobendan
- Examine the mechanism of action, indications, posology, adverse effects and contraindications of the main drugs used in the treatment of arrhythmias
- Determine the mechanism of action, indications, posology, adverse effects and contraindications of anticoagulant drugs





tech 14 | Course Management

Management



Dr. Martínez Delgado, Rubén

- Since 2017, he has headed the Cardiology service at the Estoril Veterinary Hospital, Móstoles
- Collaborates with the Veterinary Hospital of the UCM developing the part of minimally invasive interventional cardiology.
- From 2010 to the present, he has been working as an ambulatory Cardiologist in many centers in Madrid and surrounding areas
- Graduated in Veterinary Medicine in 2008 from the Complutense University of Madrid (UCM).
- Internships in Surgery (2006) and in Cardiology (2007-2008) at UCM.
- 2008 collaboration project in minimally invasive interventional cardiology in the cardiology service of the UCM.
- From 2009 to 2010 he completed the Intership of the official internship of the European College of Internal Medicine (ECVIM) at the Gran Sasso Veterinary Clinic in Milan (a reference center in cardiology and ultrasound diagnosis and a center specialized in interventional cardiology).
- He is a member of AVEPA and GECAR and a regular attendee of congresses in the specialty of Cardiology and Diagnostic Imaging. He has also presented several lectures on electrocardiography and echocardiography.



Course Management | 15 tech

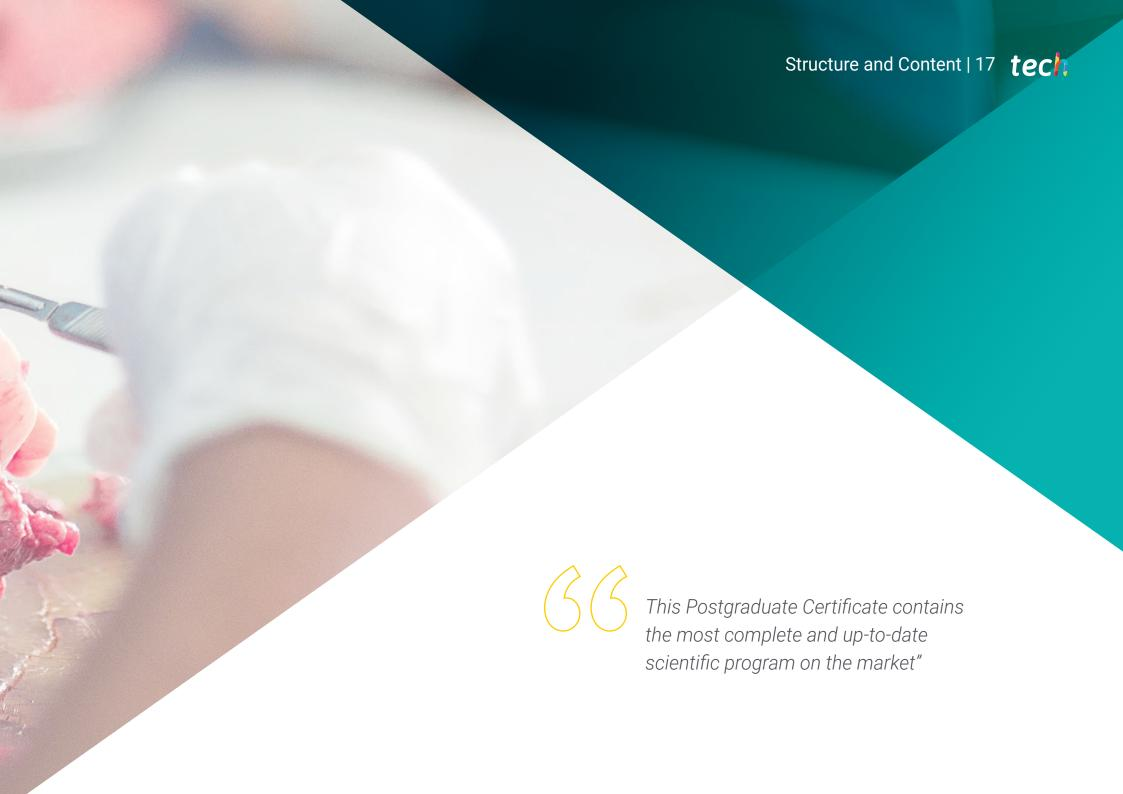
Professors

Dr. Ortiz Díez, Gustavo

- PhD and Undergraduate Degree in Veterinary Medicine from the UCM
- Master's Degree in Research Methodology in Health Sciences from the UAB
- Specialist in Traumatology and Orthopedic Surgery in Companion Animals by the UCM.

 Degree in Small Animal Cardiology from the UCM
- Member of the scientific committee and current president of GECIRA (AVEPA's Soft Tissue Surgery Specialty Group)
- Associate Professor, Department of Animal Medicine and Surgery, Faculty of Veterinary Medicine, Complutense University of Madrid.
- Head of Small Animal Unit at Complutense Clinical Veterinary Hospital.





tech 18 | Structure and Content

Module 1. Heart Failure Cardiac Pharmacology

- 1.1. Congestive Heart Failure
 - 1.1.1. Definition
 - 1.1.2. Physiopathological Mechanisms
 - 1.1.3. Pathophysiological Consequences
- 1.2. Dietary Hygiene Management. Communication With the Owner
 - 1.2.1. Communication With the Owner
 - 1.2.2. Feeding in the Cardiac Patient
- 1.3. Angiotensin-Converting Enzyme Inhibitors (ACE Inhibitors)
 - 1.3.1. Mechanism of Action
 - 1.3.2. Types
 - 1.3.3. Indications
 - 1.3.4. Posology
 - 1.3.5. Side Effects:
 - 1.3.6. Contraindications
- 1.4. Pimobendan and Other Inotropics
 - 1.4.1. Pimobendan
 - 1.4.1.1. Mechanism of Action
 - 1.4.1.2. Indications
 - 1.4.1.3. Posology
 - 1.4.1.4. Side Effects:
 - 1.4.1.5. Contraindications
 - 1.4.2. Sympathomimetics
 - 1.4.2.1. Mechanism of Action
 - 1.4.2.2. Indications
 - 1.4.2.3. Posology
 - 1.4.2.4. Side effects:
 - 1.4.2.5. Contraindications
 - 1.4.3. Others





Structure and Content | 19 tech

- 1.5. Diuretics
 - 1.5.1. Mechanism of Action
 - 1.5.2. Types
 - 1.5.3. Indications
 - 1.5.4. Posology
 - 1.5.5. Side Effects:
 - 1.5.6. Contraindications
- 1.6. Antiarrhythmics I
 - 1.6.1. Preliminary Considerations
 - 1.6.2. Classification of Antiarrhythmics
 - 1.6.3. Class 1 Antiarrhythmics
- I.7. Antiarrhythmics II
 - 1.7.1. Class 2 Antiarrhythmics
 - 1.7.2. Class 3 Antiarrhythmics
 - 1.7.3. Class 4 Antiarrhythmics
- 1.8. Antihypertensive Drugs
 - 1.8.1. Venous
 - 1.8.2. Arterials
 - 1.8.3. Mixed
 - 1.8.4. Pulmonary
- .9. Anticoagulants
 - 1.9.1. Heparins
 - 1.9.2. Clopidogrel
 - 1.9.3. IAAS
 - 1.9.4. Others
- 1.10. Other Drugs Used in the Treatment of Cardiovascular Disease
 - 1.10.1. Angiotensin Receptor Antagonists II
 - 1.10.2. Spironolactone (Fibrosis and Antiremodeling Study)
 - 1.10.3. Carvedilol
 - 1.10.4. Positive Chronotropics
 - 1.10.5. Atropine (Atropine Test)
 - 1.10.6. Taurine in CMD
 - 1.10.7. Atenolol in Stenosis
 - 1.10.8. Atenolol or Diltiazem in Obstructive HCM



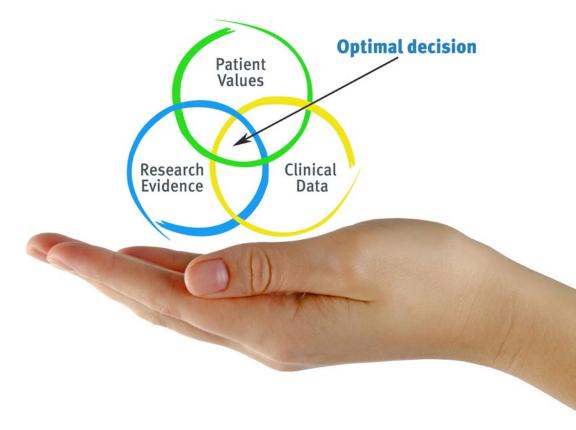


tech 22 | Methodology

At TECH we use the Case Method

What should a professional do in a given situation? Throughout the program you will be presented with multiple simulated clinical cases based on real patients, where you will have to investigate, establish hypotheses and, finally, resolve the situation. There is an abundance of scientific evidence on the effectiveness of the method. Specialists learn better, faster, and more sustainably over time.

With TECH you will experience a way of learning that is shaking the foundations of traditional universities around the world.



According to Dr. Gérvas, the clinical case is the annotated presentation of a patient, or group of patients, which becomes a "case", an example or model that illustrates some peculiar clinical component, either because of its teaching power or because of its uniqueness or rarity. It is essential that the case is based on current professional life, in an attempt to recreate the actual conditions in a veterinarian's professional practice.



Did you know that this method was developed in 1912, at Harvard, for law students? The case method consisted of presenting students with real-life, complex situations for them to make decisions and justify their decisions on how to solve them. In 1924, Harvard adopted it as a standard teaching method"

The effectiveness of the method is justified by four fundamental achievements:

- 1. Veterinarians who follow this method not only manage to assimilate concepts, but also develop their mental capacity through exercises to evaluate real situations and knowledge application
- 2. Learning is solidly translated into practical skills that allow the student to better integrate into the real world.
- 3. Ideas and concepts are understood more efficiently, given that the example situations are based on real-life.
- **4.** The feeling that the effort invested is effective becomes a very important motivation for veterinarians, which translates into a greater interest in learning and an increase in the time dedicated to working on the course.





Relearning Methodology

At TECH we enhance the case method with the best 100% online teaching methodology available: Relearning.

This university is the first in the world to combine the study of clinical cases with a 100% online learning system based on repetition, combining a minimum of 8 different elements in each lesson, a real revolution with respect to the mere study and analysis of cases.

Veterinarians will learn through real cases and by resolving complex situations in simulated learning environments. These simulations are developed using state-of-the-art software to facilitate immersive learning.



Methodology | 25 tech

At the forefront of world teaching, the Relearning method has managed to improve the overall satisfaction levels of professionals who complete their studies, with respect to the quality indicators of the best online university (Columbia University).

With this methodology more than 65,000 veterinarians have been trained with unprecedented success in all clinical specialties, regardless of the surgical load. Our teaching method is developed in a highly demanding environment, where the students have a high socio-economic profile and an average age of 43.5 years.

Relearning will allow you to learn with less effort and better performance, involving you more in your training, developing a critical mindset, defending arguments, and contrasting opinions: a direct equation for success.

In our program, learning is not a linear process, but rather a spiral (learn, unlearn, forget, and re-learn). Therefore, we combine each of these elements concentrically.

The overall score obtained by TECH's learning system is 8.01, according to the highest international standards.

tech 26 | Methodology

This program offers the best educational material, prepared with professionals in mind:



Study Material

All teaching material is produced by the specialists who teach the course, specifically for the course, so that the teaching content is highly specific and precise.

These contents are then applied to the audiovisual format, to create the TECH online working method. All this, with the latest techniques that offer high quality pieces in each and every one of the materials that are made available to the student.



Latest Techniques and Procedures on Video

TECH introduces students to the latest techniques, the latest educational advances and to the forefront of current and procedures of veterinary techniques. All of this in direct contact with students and explained in detail so as to aid their assimilation and understanding. And best of all, you can watch the videos as many times as you like.



Interactive Summaries

The TECH team presents the contents attractively and dynamically in multimedia lessons that include audio, videos, images, diagrams, and concept maps in order to reinforce knowledge.

This exclusive educational system for presenting multimedia content was awarded by Microsoft as a "European Success Story".





Additional Reading

Recent articles, consensus documents and international guidelines, among others. In TECH's virtual library, students will have access to everything they need to complete their course.

Expert-Led Case Studies and Case Analysis Therefore, TECH presents real cases in which

Effective learning ought to be contextual. Therefore, TECH presents real cases in which the expert will guide students, focusing on and solving the different situations: a clear and direct way to achieve the highest degree of understanding.

Testing & Retesting



We periodically evaluate and re-evaluate students' knowledge throughout the program, through assessment and self-assessment activities and exercises, so that they can see how they are achieving their goals.

Classes



There is scientific evidence suggesting that observing third-party experts can be useful.

Learning from an Expert strengthens knowledge and memory, and generates confidence in future difficult decisions.

Quick Action Guides



TECH offers the most relevant contents of the course in the form of worksheets or quick action guides. A synthetic, practical, and effective way to help students progress in their learning.







tech 30 | Certificate

This Postgraduate Certificate in Pathophysiology of Heart Failure and Cardiac Pharmacology contains the most complete and up-to-date scientific program on the market.

After the student has passed the assessments, they will receive their corresponding **Postgraduate Certificate** issued by **TECH Technological University** via tracked delivery*.

The certificate issued by **TECH Technological University** will reflect the qualification obtained in the Postgraduate Certificate, and meets the requirements commonly demanded by labor exchanges, competitive examinations and professional career evaluation committees.

Title: Postgraduate Certificate in Pathophysiology of Heart Failure and Cardiac Pharmacology

Official N° of Hours: 150 h.



^{*}Apostille Convention. In the event that the student wishes to have their paper certificate issued with an apostille, TECH EDUCATION will make the necessary arrangements to obtain it, at an additional cost.

health confidence people
education information tutors
guarantee accreditation teaching
institutions technology learning



Postgraduate Certificate Pathophysiology of Heart Failure and Cardiac Pharmacology

- » Modality: online
- » Duration: 6 weeks
- » Certificate: TECH Technological University
- » Dedication: 16h/week
- » Schedule: at your own pace
- » Exams: online

