



Postgraduate Certificate Management of Respiratory Emergencies in Small Animals

» Modality: online» Duration: 12 weeks

» Certificate: TECH Global University

» Credits: 12 ECTS

» Schedule: at your own pace

» Exams: online

Website: www.techtitute.com/us/veterinary-medicine/postgraduate-certificate/management-respiratory-emergencies-small-animals

Index

> 06 Certificate

> > p. 28





tech 06 | Introduction

In emergency medicine it requires is a series of understandings, procedures, protocols and techniques which are common in the majority of cases, independent of the specialty or specialties involved in each case.

Behind a patient with respiratory compromise lie multiple possible ailments. In many cases, patients with over-acute conditions such as neumonia or pulmonary thromboembolism will be received in the emergency department, but in many other cases, they will be patients with aggravated or secondarily complicated chronic conditions, such as feline patients with asthma or dogs with heart failure complicated by a respiratory condition.

Therefore, this Postgraduate Certificate will deal with the care of a patient with respiratory compromise: arrival at the emergency department, initial stabilization, as well as anamnesis, examination, complementary tests and medical treatment.

The use of airway treatments (aerosols, medical gases, nebulizations will be specifically addressed, as well as the latest consensus on cardiopulmonary resuscitation, among other topics.

The latest advances and approach techniques in the small animal veterinary emergency service in a specific and complete training"

This Postgraduate Certificate in Management of Respiratory Emergencies in Small Animals contains the most complete and up-to-date program on the market. The most important features include:

- The latest technology in online teaching software
- Intensely visual teaching system, supported by graphic and schematic contents, easy to assimilate and understand
- Practical cases presented by practising experts
- State-of-the-art interactive video systems
- Teaching supported by telepractice
- · Continuous updating and recycling systems
- · Autonomous learning: full compatibility with other occupations
- Practical exercises for self-assessment and learning verification
- Support groups and educational synergies: questions to the expert, debate and knowledge forums
- Communication with the teacher and individual reflection work
- Content that is accessible from any fixed or portable device with an Internet connection
- Supplementary documentation databases are permanently available, even after the program



Our innovative telepractice concept will give you the opportunity to learn through an immersive experience, which will provide with a faster integration and a much more realistic view of the contents: Learning from an Expert"

Its teaching staff includes professionals belonging to the field of emergency medicine who contribute their work experience to this training, as well as renowned specialists belonging to reference societies and prestigious universities.

Thanks to its multimedia content developed with the latest educational technology, they will allow the professional a situated and contextual learning, that is to say, a simulated environment that will provide an immersive learning programmed to prepare in real situations.

The design of this program is based on problem-based learning, by means of which the professional must try to solve the different professional practice situations that arise throughout the course. For this purpose, the physician will be assisted by an innovative interactive video system developed by renowned experts in the field of veterinary medicine who have extensive teaching experience.

With the experience of veterinarians specializing in the different branches of the small animal veterinary clinic.

This Postgraduate Certificate in Management of Respiratory Emergencies in Small Animals is based on the use of a highly efficient methodology that reduces the time commitment required.







tech 10 | Objectives



General Objectives

- Acquire knowledge and fundamental skills related to the initial patient care and the necessary diagnostic and therapeutic procedures used in the most common accident and emergency situations in the emergency department
- Identify the main emergency situations related to respiratory pathology
- Establish the fundamental knowledge and skills needed to care for patients with respiratory problems with the aim of improving the specific skills needed in this professional field
- Demonstrate the action procedures in emergency respiratory situations by mastering the available therapeutic procedures
- Establish the knowledge and skills that the veterinary professional needs to care for a patient with cardiovascular problems, with the aim of improving the specific skills needed in this professional field
- Analyze the main dermatological diseases in the field of Veterinary Science
- Develop the different dermatological treatments in clinical veterinary
- Develop the most advanced knowledge in ophthalmologic emergencies as a reference for the diagnosis and treatment of the most common ophthalmologic diseases in small animals
- Gain a deeper understanding of the most advanced treatment and therapy in gastrointestinal emergencies in small animals
- Establish the fundamental knowledge and skills needed to care for a patient with gastrointestinal problems, with the aim of improving the specific skills needed in this professional field
- Compile the knowledge and skills needed to care for a patient with hematologic and/or oncologic emergency problems, with the aim of improving the specific skills needed in this professional field

- Offer the most appropriate treatments or therapies for patients with hematologic and/or oncologic emergency problems after performing correct anamnesis and the initial evaluation
- Establish the action protocol for patients in pain or with behavioral problems according to the latest scientific advances
- Gain a deeper understanding of the most appropriate medical-surgical techniques for patients with nephrological, urological and/or reproductive problems
- Offer the most up-to-date treatments for patients with metabolic and/or toxicologic problems according to the latest research in the field



A path to achieve education and professional growth that will propel you towards a greater level of competitiveness in the employment market"





Specific Objectives

- Perform the correct triage of patients who arrive at the emergency department
- Assess, manage and provide primary care to patients in the emergency
- Establish management guidelines to facilitate working with difficult patients (aggressive, fearful, etc.)
- Improve knowledge of anesthesia and analgesia in order to successfully perform a sedation, anesthesia and/or pain control procedure in critical patients
- Highlight the most common medication and treatments used in emergency medicine and their practical application
- Establish the diagnostic imaging tests and their practical application in emergency medicine in small animals
- Specify the characteristics and operation of an intensive care unit in small animal veterinary medicine
- Implement medical protocols in each critical situation to facilitate proper patient management
- Specify the patients which require specialized care in the intensive care unit
- Establish the management of nutritional therapy and metabolic support in patients in the Intensive Care Unit (ICU)
- Identify the main emergency situations in clinical practice that are related to respiratory pathology
- Perform correct anamnesis and physical examination to make an accurate diagnosis.
 Perform stabilization techniques in patients with respiratory problems (thoracic drainage, intubation etc.)
- Interpret the most commonly used diagnostic imaging tests in respiratory emergencies
- Administer drugs to patients with respiratory problems
- Perform cardiopulmonary resuscitation procedures based on consensus and the latest scientific evidence







tech 14 | Course Management

Management



Dr. Quintana Diez, Germán

- Founder, CEO Veterinary Specialist in Wairua Genetics
- Dermatology and Behavioral Medicine Service Coordinator at Policlínico A Marosa Veterinary Center
- Veterinarian at Rof Codina University Clinical Hospital
- PhD in Veterinary Medicine from the USC
- Degree in Veterinary Medicine from the USC
- Master's Degree in Small Animal and Exotic Animal Clinic by the USC
- Master's Degree in Clinical Ethology and Animal Welfare from UCM
- Member of: ESVD, ESVCE, AVEPA

Professors

Dr. Arenal Duque, Irene

- Veterinary expert in Hospitalization
- Responsible for the Hospitalization Service at VETSIA Veterinary Hospital
- Veterinarian in the Breeding Service of the Fundación Once del Perro Guía (Eleven Guide Dogs Foundation)
- Degree in Veterinary Medicine from the Complutense University Madrid
- Master's Degree in Clinical Ethology and Animal Welfare from the Complutense University
 of Madrid

Dr. Beceiro Hermida, Óscar

- Head of Kavuré Veterinary Hospital
- Veterinarian at Granavet Veterinary Clinic
- Speaker at various veterinary-related congresses
- Degree in Veterinary Medicine from the University of Santiago de Compostela
- Master's Degree in Clinical Ethology and Animal Welfare at the University of Zaragoza
- Postgraduate Degree in Animal Behavioral Medicine at Improve Veterinary Education
- Multi-species Behavior Modification Technician from the Bocalán Foundation- The Dog Trainers Factory

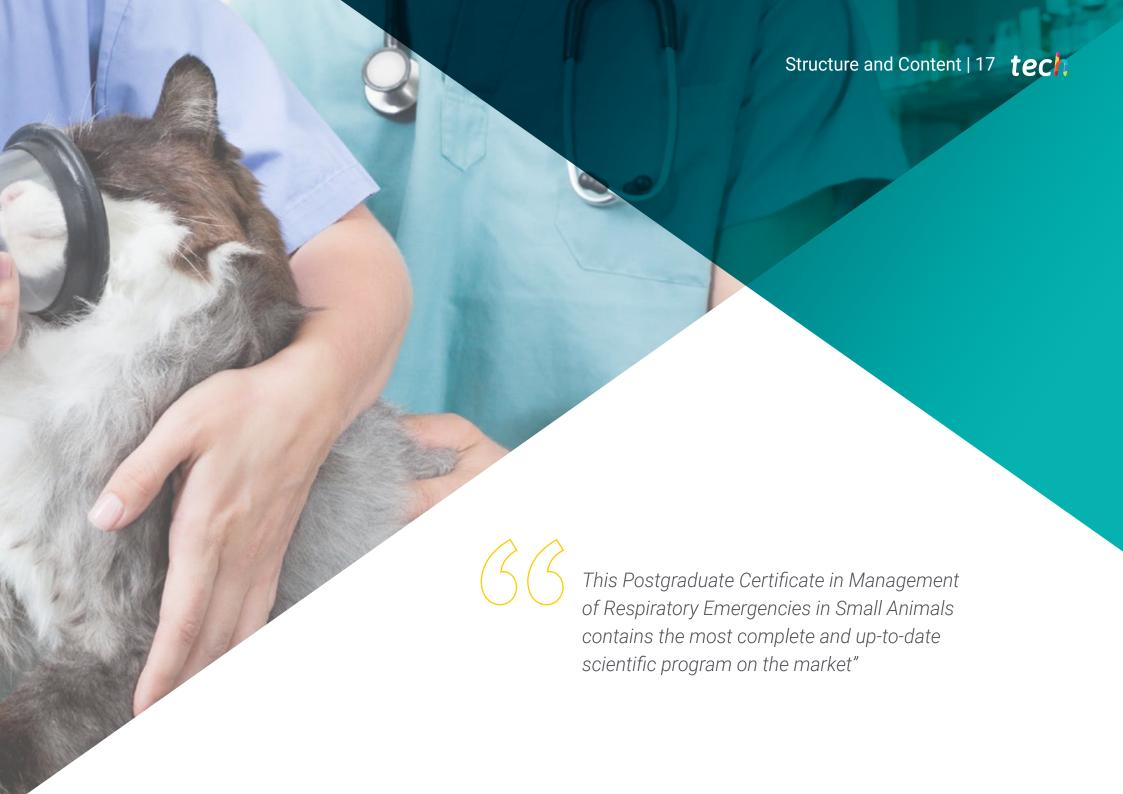
Dr. Pateiro Moure, Ariadna

- · Veterinary specialist in feline animals and internal medicine
- Degree in Veterinary Medicine from the USC with Special Focus in Internal Medicine, specifically Feline Medicine
- Has spent periods of time in various centers: San Vicente Veterinary Hospital, Saudevet Veterinary Clinic, Feline Clinic of Barcelona, Nacho Menes Veterinary Hospital and AMUS Wildlife Hospital, Abros Veterinary Hospital and Rof Codina University Veterinary Hospitalamong others
- Master's Degree in Feline Medicine from Improve International
- General Practitioner Certificate in Feline Medicine from the European School of Veterinary Postgraduate Studies
- Expert in Care Activity in the Veterinary Hospital
- Member of AVEPA and of AVEPA's study group in Feline Medicine (GEMFE)



An impressive teaching staff, created up of professionals from different areas of expertise, will be your teachers during your training: a unique occasion not to be missed"






tech 18 | Structure and Content

Module 1. Introduction to Emergency Medicine in Small Animals

- 1.1. Triage and Initial Assessment
- 1.2. Initial Assessment
- 1.3. Primary Care and Management of Emergency Patients
- 1.4. Management of Difficult Canine Patient
- 1.5. Management of Difficult Feline Patient
- 1.6. Anesthesia and Analgesia in Emergency Patients
- 1.7. Pharmacology in Emergency Patients
- 1.8. Enteral Nutrition
- 1.9. Intensive Care Unit (ICU)
- 1.10. Diagnostic Imaging

Module 2. Management of Respiratory Emergencies

- 2.1. General Clinical Management
- 2.2. Complementary Diagnostic Procedures
- 2.3. Pharmacology in Patients with Respiratory Processes
- 2.4. Obstruction of Upper Airways (Pharynx, Larynx and Trachea)
- 2.5. Pleural Space Diseases (I)
- 2.6. Pleural Space Diseases (II)
- 2.7. Pleural Space Diseases (III)
- 2.8. Lower Airway Disorders
- 2.9. Diffuse Parenchymal Lung Diseases (I)
- 2.10. Diffuse Parenchymal Lung Diseases (II)









A comprehensive teaching program, structured in well-developed teaching units, oriented towards learning that is compatible with your personal and professional life"



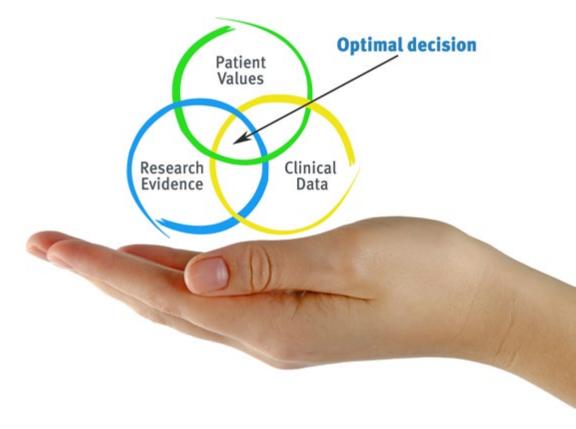


tech 22 | Methodology

At TECH we use the Case Method

What should a professional do in a given situation? Throughout the program you will be presented with multiple simulated clinical cases based on real patients, where you will have to investigate, establish hypotheses and, finally, resolve the situation. There is an abundance of scientific evidence on the effectiveness of the method. Specialists learn better, faster, and more sustainably over time.

With TECH you will experience a way of learning that is shaking the foundations of traditional universities around the world.



According to Dr. Gérvas, the clinical case is the annotated presentation of a patient, or group of patients, which becomes a "case", an example or model that illustrates some peculiar clinical component, either because of its teaching power or because of its uniqueness or rarity. It is essential that the case is based on current professional life, in an attempt to recreate the actual conditions in a veterinarian's professional practice.



Did you know that this method was developed in 1912, at Harvard, for law students? The case method consisted of presenting students with real-life, complex situations for them to make decisions and justify their decisions on how to solve them. In 1924, Harvard adopted it as a standard teaching method"

The effectiveness of the method is justified by four fundamental achievements:

- 1. Veterinarians who follow this method not only manage to assimilate concepts, but also develop their mental capacity through exercises to evaluate real situations and knowledge application
- 2. Learning is solidly translated into practical skills that allow the student to better integrate into the real world.
- 3. Ideas and concepts are understood more efficiently, given that the example situations are based on real-life.
- **4.** The feeling that the effort invested is effective becomes a very important motivation for veterinarians, which translates into a greater interest in learning and an increase in the time dedicated to working on the course.





Relearning Methodology

At TECH we enhance the case method with the best 100% online teaching methodology available: Relearning.

This university is the first in the world to combine the study of clinical cases with a 100% online learning system based on repetition, combining a minimum of 8 different elements in each lesson, a real revolution with respect to the mere study and analysis of cases.

Veterinarians will learn through real cases and by resolving complex situations in simulated learning environments. These simulations are developed using state-of-the-art software to facilitate immersive learning.



Methodology | 25 tech

At the forefront of world teaching, the Relearning method has managed to improve the overall satisfaction levels of professionals who complete their studies, with respect to the quality indicators of the best online university (Columbia University).

With this methodology more than 65,000 veterinarians have been trained with unprecedented success in all clinical specialties, regardless of the surgical load. Our teaching method is developed in a highly demanding environment, where the students have a high socio-economic profile and an average age of 43.5 years.

Relearning will allow you to learn with less effort and better performance, involving you more in your training, developing a critical mindset, defending arguments, and contrasting opinions: a direct equation for success.

In our program, learning is not a linear process, but rather a spiral (learn, unlearn, forget, and re-learn). Therefore, we combine each of these elements concentrically.

The overall score obtained by TECH's learning system is 8.01, according to the highest international standards.

tech 26 | Methodology

This program offers the best educational material, prepared with professionals in mind:



Study Material

All teaching material is produced by the specialists who teach the course, specifically for the course, so that the teaching content is highly specific and precise.

These contents are then applied to the audiovisual format, to create the TECH online working method. All this, with the latest techniques that offer high quality pieces in each and every one of the materials that are made available to the student.



Latest Techniques and Procedures on Video

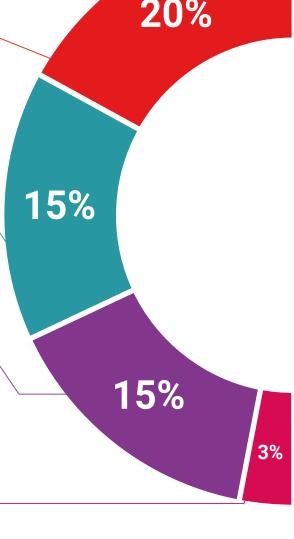
TECH introduces students to the latest techniques, the latest educational advances and to the forefront of current and procedures of veterinary techniques. All of this in direct contact with students and explained in detail so as to aid their assimilation and understanding. And best of all, you can watch the videos as many times as you like.



Interactive Summaries

The TECH team presents the contents attractively and dynamically in multimedia lessons that include audio, videos, images, diagrams, and concept maps in order to reinforce knowledge.

This exclusive educational system for presenting multimedia content was awarded by Microsoft as a "European Success Story".





Additional Reading

Recent articles, consensus documents and international guidelines, among others. In TECH's virtual library, students will have access to everything they need to complete their course.

Expert-Led Case Studies and Case Analysis Therefore, TECH presents real cases in which

Effective learning ought to be contextual. Therefore, TECH presents real cases in which the expert will guide students, focusing on and solving the different situations: a clear and direct way to achieve the highest degree of understanding.

Testing & Retesting



We periodically evaluate and re-evaluate students' knowledge throughout the program, through assessment and self-assessment activities and exercises, so that they can see how they are achieving their goals.

Classes



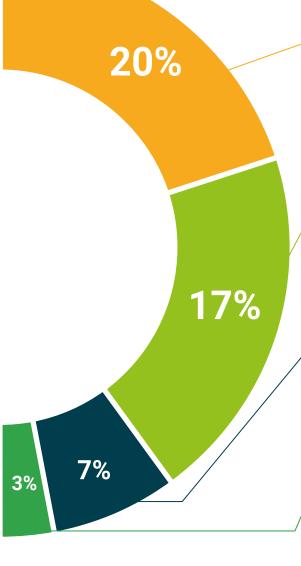
There is scientific evidence suggesting that observing third-party experts can be useful.

Learning from an Expert strengthens knowledge and memory, and generates confidence in future difficult decisions.

Quick Action Guides



TECH offers the most relevant contents of the course in the form of worksheets or quick action guides. A synthetic, practical, and effective way to help students progress in their learning.







tech 30 | Certificate

This program will allow you to obtain your **Postgraduate Certificate in Management of Respiratory Emergencies in Small Animals** endorsed by **TECH Global University**, the world's largest online university.

TECH Global University is an official European University publicly recognized by the Government of Andorra (*official bulletin*). Andorra is part of the European Higher Education Area (EHEA) since 2003. The EHEA is an initiative promoted by the European Union that aims to organize the international training framework and harmonize the higher education systems of the member countries of this space. The project promotes common values, the implementation of collaborative tools and strengthening its quality assurance mechanisms to enhance collaboration and mobility among students, researchers and academics.

This **TECH Global University** title is a European program of continuing education and professional updating that guarantees the acquisition of competencies in its area of knowledge, providing a high curricular value to the student who completes the program.

Title: Postgraduate Certificate in Management of Respiratory Emergencies in Small Animals

Modality: online

Duration: 12 weeks

Accreditation: 12 ECTS



Mr./Ms. _____, with identification document _____ has successfully passed and obtained the title of:

Postgraduate Certificate in Management of Respiratory Emergencies in Small Animals

This is a program of 360 hours of duration equivalent to 12 ECTS, with a start date of dd/mm/yyyy and an end date of dd/mm/yyyy.

TECH Global University is a university officially recognized by the Government of Andorra on the 31st of January of 2024, which belongs to the European Higher Education Area (EHEA).

In Andorra la Vella, on the 28th of February of 2024



health confidence people
education information tutors
guarantee accreditation teaching
institutions technology learning



Postgraduate Certificate Management of Respiratory Emergencies in Small Animals

- » Modality: online
- » Duration: 12 weeks
- » Certificate: TECH Global University
- » Credits: 12 ECTS
- » Schedule: at your own pace
- » Exams: online

