



Postgraduate Certificate

Fluid Therapy in Large Animal Anesthesia

» Modality: online

» Duration: 6 weeks

» Certificate: TECH Global University

» Credits: 6 ECTS

» Schedule: at your own pace

» Exams: online

Website: www.techtitute.com/us/veterinary-medicine/postgraduate-certificate/fluid-therapy-large-animal-anethesia

Index

06

Certificate

p. 28





tech 06 | Introduction

In the last 20 years, Veterinary Anesthesia in Large Animals has experienced significant advances thanks to the introduction of new techniques and drugs, as well as the development of monitors and specialized anesthetic machines.

The introduction of novel surgical techniques has resulted in the need to develop new anesthetic protocols. There is a growing concern about the impact of anesthesia and analgesia on animal welfare and the final outcome of surgical procedures.

The Postgraduate Certificate in Fluid Therapy in Large Animal Anesthesia is designed in response to the need for clinical veterinarians with greater expertise of the protocols and techniques relevant to this area.

The teaching team of this program is made up of professionals specialized in Large Animal Anesthesia, with a wide experience in teaching, both in undergraduate and graduate programs, most of them being university professors and graduates. These professors are practicing anesthesiologists at leading veterinary centers and directors or participants in various research projects, so that in addition to teaching and clinical work they also carry out research activities.

The topics covered in the Postgraduate Certificate in Fluid Therapy in Large Animal Anesthesia have been selected with the aim of offering a complete course in anesthesia, so that the student develops specialized knowledge to safely address any situation requiring general or locoregional anesthesia and analgesia in ruminants, swine, camelids and equids.

At present, one of the main problems affecting continuing postgraduate specialization is its compatibility with work and personal life. Current professional demands make it difficult to achieve quality, specialized training in person, so the online format will allow students to combine this specialized program with their daily professional practice, without losing their connection to training and specialization.

This **Postgraduate Certificate in Fluid Therapy in Large Animal Anesthesia** contains the most complete and up-to-date scientific program on the market.

The most important features include:

- The latest technology in online teaching software
- A highly visual teaching system, supported by graphic and schematic contents that are easy to assimilate and understand
- Case studies presented by practising experts
- State-of-the-art interactive video systems
- Teaching supported by telepractice
- Continuous updating and recycling systems
- Autonomous learning: full compatibility with other commitments
- Practical exercises for self-evaluation and learning verification
- Support groups and educational synergies: questions to the expert, debate and knowledge forums
- · Communication with the teacher and work for individual reflection
- Content that is accessible from any fixed or portable device with an Internet connection.
- internet connection
- Supplementary documentation databases which are permanently available, even after the program



Get a complete and practical qualification in Fluid Therapy in Large Animal Anesthesia with this highly effective educational program and open up new routes to professional progress"



With the experience of expert professionals who will bring their expertise in this area to the program, making this course a unique opportunity for professional growth"

The teaching team is made up of professionals from different fields within this specialism. In this way, TECH ensures delivers educational results in line with its objectives. A multidisciplinary team of professionals, trained and experienced in different environments, who will develop the theoretical knowledge in an efficient way, but above all, they will bring their practical knowledge from their own experience to the program: one of the differential qualities of this program.

This mastery of the subject matter is complemented by the effectiveness of the methodological design of this program in Fluid Therapy in Large Animal Anesthesia. Developed by a multidisciplinary team of e-Learning experts, it integrates the latest advances in educational technology. In this way, the student will be able to study with a range of comfortable and versatile multimedia tools that will give them the operability he needs in their development.

The design of this program is based on Problem-Based Learning: an approach that views learning as a highly practical process. To achieve this remotely, we TECH will use telepractice: with the help of an innovative, interactive video system, and Learning from an Expert, students will be able to acquire the knowledge as if they were facing the case they are learning in real time. A concept that will allow you to integrate and fix learning in a more realistic and permanent way.

With a methodological design based on proven teaching techniques, this program will take you through different teaching approaches to allow you to learn in a dynamic and effective way.

> Our innovative telepractice concept will give you the opportunity to learn through an immersive experience, which will provide you with a faster integration and a much more realistic view of the contents: Learning from an expert.







tech 10 | Objectives



General Objectives

- Establish the bases of body fluid and electrolyte physiology in the equine patient
- Determine the acid-base balance and interpret the most common alterations in equine patients
- Examine the skills and knowledge required for venous catheterization in the equine patient
- Establish the clinical and laboratory parameters important for the monitoring of fluid therapy for the equine patient
- Establish the special physiological considerations related to fluid therapy for ruminants, swine and camelids
- Examine the main characteristics of crystalloid and colloid solutions frequently used in ruminants, swine and camelids
- Acquire specialized knowledge related to the therapeutic applications of fluid therapy for ruminants, swine and camelids
- Analyze the types of fluids available for the equine patient







Specific Objectives

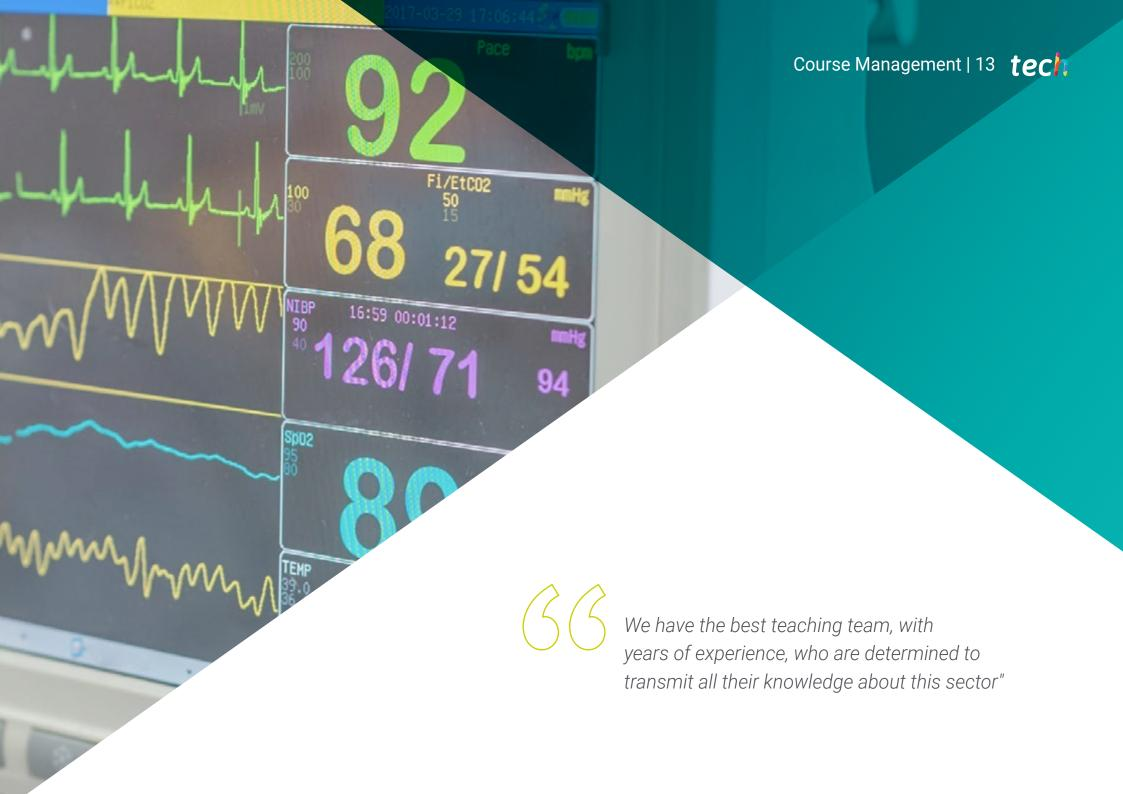
- · Detail the physiology and movement of bodily water
- Deepen your knowledge of the physiology and alterations of the most important electrolytes
- Determine the acid-base balance and its regulation
- Interpret pH alterations
- Review the important factors for catheter and catheterization site selection
- Detail the most frequent complications of venous catheterization
- Analyze the most frequent crystalloid fluids
- Detail the properties of blood derivatives and know their complications
- Deepen your knowledge of the special physiological features of ruminants, swine and camelids in relation to fluid therapy
- Establish the properties of the isotonic, hypotonic and hypertonic crystalloid solutions most frequently used for ruminants, swine and camelids



A path to achieve specialization and professional growth that will propel you towards a greater level of competitiveness in the employment market"







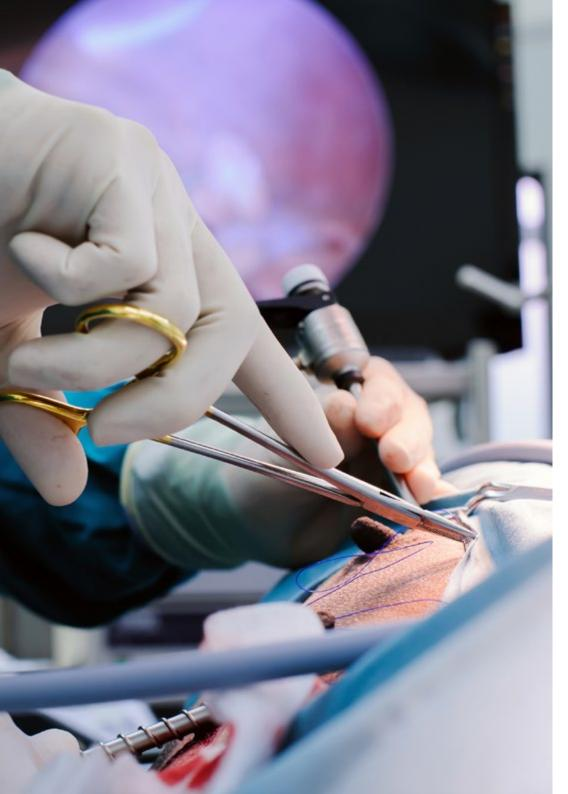
tech 14 | Course Management

Management



Dr. Villalba Orero, María

- Scientific Advisor on cardiovascular and pulmonary ultrasound at the National Center for Cardiovascular Research
- Doctor of Veterinary Medicine, Complutense University Madric
- Degree in Veterinary Medicine from Complutense University Madrid
- Master's Degree in Veterinary Sciences from the Complutense University Madrid
- Master's Degree in Veterinary Cardiology
- European Certificate in Veterinary Cardiology (ESVPS)
- Scientific publications in the area of equine cardiology and anesthesia, as well as in the area of cardiovascular diseases in humans



Course Management | 15 tech

Professors

Dr. Arenillas, Mario

- Veterinary Anesthesiology
- Degree in Veterinary Medicine from Complutense University Madrid
- He obtained the Diploma of Advanced Studies in 2011 and will defend the thesis for the achievement of the Doctorate in Veterinary Medicine in 2020
- Associate Professor in the Clinical Rotation of the subject "Anesthesiology" in the Veterinary Degree of the Faculty of Veterinary Medicine at the Complutense University Madrid

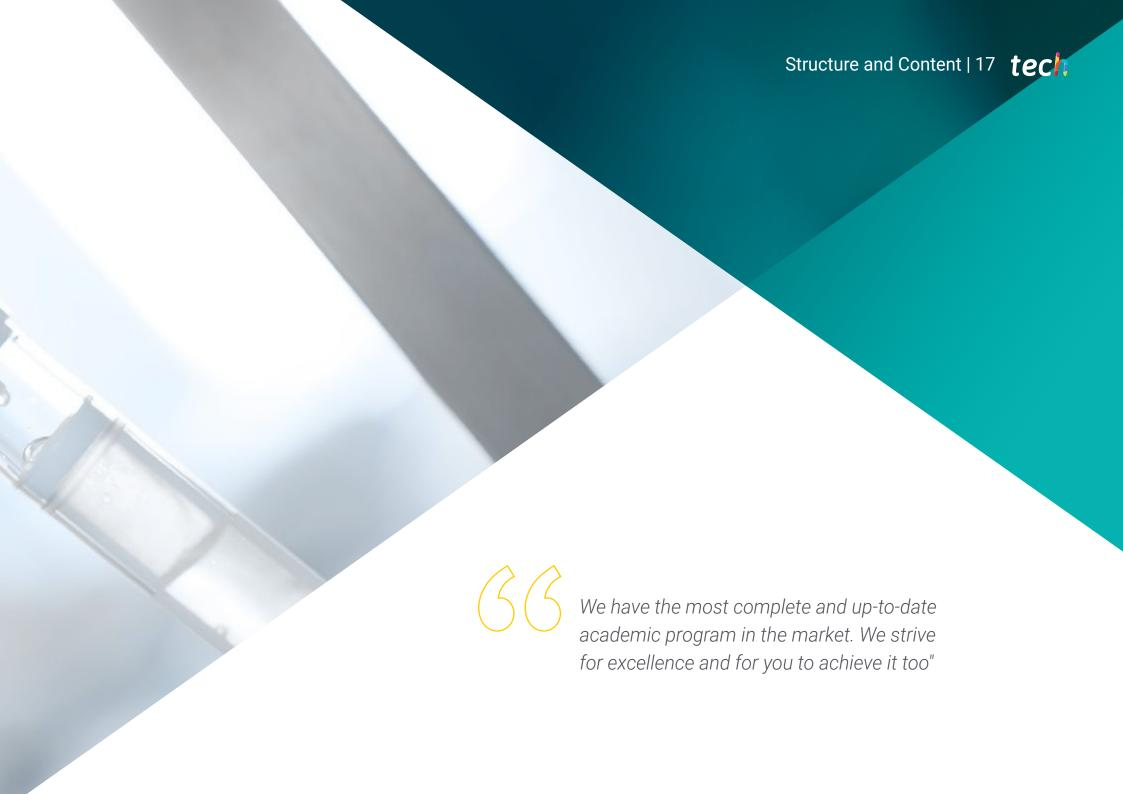
Dr. Troya, Lucas

- Internal Medical and Anesthesia Service, Equine Unit, Clínic Veterinari Hospital
- Degree in Veterinary Medicine from Complutense University Madrid
- Postgraduate Diploma in Equine Clinic in the Autonomous University of Barcelona.
- Master's Degree in Clinic at Complutense University Madrid
- Associate Professor, Department of Animal Medicine and Surgery, Autonomous University of Barcelona, teaching equine internal medicine
- Professor at the Institute for Applied Studies (IDEA-Madrid)
- Associate Professor, Department of Animal Medicine and Surgery, Autonomous University of Barcelona
- Training placements in various national and European centers
- Member of the Spanish Association of Equine Veterinarians (AVEE)

Structure and Content

The contents of this Postgraduate Certificate have been developed by different experts involved in the program, with a clear purpose: to ensure that our students acquire each and every one of the necessary skills to become true experts in this field.

A complete and well-structured program will take you to the highest standards of quality and success.



tech 18 | Structure and Content

Module 1. Fluid Therapy in Large Animals

- 1.1. Physiology: Bodily Water and Electrolytes
 - 1.1.1. Physiological Body Spaces
 - 1.1.2. Fluid Balance
 - 1.1.3. Sodium Physiology and Alterations
 - 1.1.4. Potassium Physiology and Alterations
 - 1.1.5. Calcium Physiology and Alterations
 - 1.1.6. Chlorine Physiology and Alterations
 - 1.1.7. Magnesium Physiology and Alterations
- 1.2. Acid-Base Balance I
 - 1.2.1. Regulation of Acid-Base Homeostasis
 - 1.2.2. Consequences of Acid-Base Alterations
 - 1.2.3. Interpretation of Acid-Base Status
 - 1.2.3.1. Traditional Method
 - 1.2.3.2. New Approaches
- 1.3. Acid-Base Balance II
 - 1.3.1. Metabolic Acidosis
 - 1.3.2. Respiratory Acidosis
 - 1.3.3. Metabolic Alkalosis
 - 1.3.4. Respiratory Alkalosis
 - 1.3.5. Mixed Alterations
- 1.4. Catheterization in the Equine Patient
 - 1.4.1. Catheter Selection
 - 1.4.2. Catheterization Points
 - 1.4.3. Catheter Placement and Maintenance
- 1.5. Catheterization Complications
 - 1.5.1. Thrombophlebitis
 - 1.5.2. Catheter Breakage
 - 1.5.3. Perivascular Injection
 - 1.5.4. Venous Air Embolism
 - 1.5.5. Exsanguination





Structure and Content | 19 tech

- 1.6. Clinical Examination of Water Status in the Equine Patient
 - 1.6.1. Physical Examination
 - 1.6.2. Laboratorial Parameters
 - 1.6.3. Hemodynamic Parameters
- 1.7. Types of Fluid I
 - 1.7.1. Replacement Fluids
 - 1.7.2. Maintenance Fluids
- 1.8. Types of Fluid II
 - 1.8.1. Colloids
- 1.9. Transfusion of Blood Derivatives
 - 1.9.1. Plasma
 - 1.9.2. Erythrocyte Concentrate
 - 1.9.3. Whole Blood
 - 1.9.4. Complications
- 1.10. Fluid Therapy in Ruminants, Swine and Camelids
 - 1.10.1. Physiology Applied to Fluid Therapy for these Species
 - 1.10.2. Isotonic, Hypertonic and Hypotonic Solutions Available for These Species
 - 1.10.3. Colloid Solutions Available for These Species
 - 1.10.4. Fluid Therapy for the Perioperative Period for These Species
 - 1.10.5. Imbalances of Glycemia and Ions and Their Correction through Fluid Therapy in These Species



A comprehensive teaching program, structured in well-developed teaching units, oriented towards learning that is compatible with your personal and professional life"



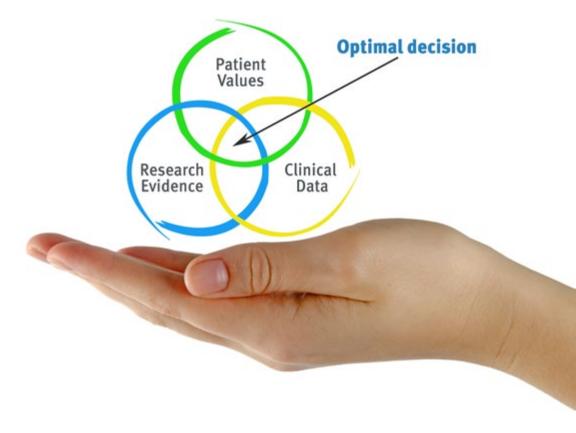


tech 22 | Methodology

At TECH we use the Case Method

What should a professional do in a given situation? Throughout the program you will be presented with multiple simulated clinical cases based on real patients, where you will have to investigate, establish hypotheses and, finally, resolve the situation. There is an abundance of scientific evidence on the effectiveness of the method. Specialists learn better, faster, and more sustainably over time.

With TECH you will experience a way of learning that is shaking the foundations of traditional universities around the world.



According to Dr. Gérvas, the clinical case is the annotated presentation of a patient, or group of patients, which becomes a "case", an example or model that illustrates some peculiar clinical component, either because of its teaching power or because of its uniqueness or rarity. It is essential that the case is based on current professional life, in an attempt to recreate the actual conditions in a veterinarian's professional practice.



Did you know that this method was developed in 1912, at Harvard, for law students? The case method consisted of presenting students with real-life, complex situations for them to make decisions and justify their decisions on how to solve them. In 1924, Harvard adopted it as a standard teaching method"

The effectiveness of the method is justified by four fundamental achievements:

- 1. Veterinarians who follow this method not only manage to assimilate concepts, but also develop their mental capacity through exercises to evaluate real situations and knowledge application
- 2. Learning is solidly translated into practical skills that allow the student to better integrate into the real world.
- 3. Ideas and concepts are understood more efficiently, given that the example situations are based on real-life.
- **4.** The feeling that the effort invested is effective becomes a very important motivation for veterinarians, which translates into a greater interest in learning and an increase in the time dedicated to working on the course.





Relearning Methodology

At TECH we enhance the case method with the best 100% online teaching methodology available: Relearning.

This university is the first in the world to combine the study of clinical cases with a 100% online learning system based on repetition, combining a minimum of 8 different elements in each lesson, a real revolution with respect to the mere study and analysis of cases.

Veterinarians will learn through real cases and by resolving complex situations in simulated learning environments. These simulations are developed using state-of-the-art software to facilitate immersive learning.



Methodology | 25 tech

At the forefront of world teaching, the Relearning method has managed to improve the overall satisfaction levels of professionals who complete their studies, with respect to the quality indicators of the best online university (Columbia University).

With this methodology more than 65,000 veterinarians have been trained with unprecedented success in all clinical specialties, regardless of the surgical load. Our teaching method is developed in a highly demanding environment, where the students have a high socio-economic profile and an average age of 43.5 years.

Relearning will allow you to learn with less effort and better performance, involving you more in your training, developing a critical mindset, defending arguments, and contrasting opinions: a direct equation for success.

In our program, learning is not a linear process, but rather a spiral (learn, unlearn, forget, and re-learn). Therefore, we combine each of these elements concentrically.

The overall score obtained by TECH's learning system is 8.01, according to the highest international standards.

tech 26 | Methodology

This program offers the best educational material, prepared with professionals in mind:



Study Material

All teaching material is produced by the specialists who teach the course, specifically for the course, so that the teaching content is highly specific and precise.

These contents are then applied to the audiovisual format, to create the TECH online working method. All this, with the latest techniques that offer high quality pieces in each and every one of the materials that are made available to the student.



Latest Techniques and Procedures on Video

TECH introduces students to the latest techniques, the latest educational advances and to the forefront of current and procedures of veterinary techniques. All of this in direct contact with students and explained in detail so as to aid their assimilation and understanding. And best of all, you can watch the videos as many times as you like.



Interactive Summaries

The TECH team presents the contents attractively and dynamically in multimedia lessons that include audio, videos, images, diagrams, and concept maps in order to reinforce knowledge.

This exclusive educational system for presenting multimedia content was awarded by Microsoft as a "European Success Story".





Additional Reading

Recent articles, consensus documents and international guidelines, among others. In TECH's virtual library, students will have access to everything they need to complete their course.

Expert-Led Case Studies and Case Analysis Therefore, TECH presents real cases in which

Effective learning ought to be contextual. Therefore, TECH presents real cases in which the expert will guide students, focusing on and solving the different situations: a clear and direct way to achieve the highest degree of understanding.

Testing & Retesting



We periodically evaluate and re-evaluate students' knowledge throughout the program, through assessment and self-assessment activities and exercises, so that they can see how they are achieving their goals.

Classes



There is scientific evidence suggesting that observing third-party experts can be useful.

Learning from an Expert strengthens knowledge and memory, and generates confidence in future difficult decisions.

Quick Action Guides



TECH offers the most relevant contents of the course in the form of worksheets or quick action guides. A synthetic, practical, and effective way to help students progress in their learning.







tech 30 | Certificate

This program will allow you to obtain your **Postgraduate Certificate in Fluid Therapy in Large Animal Anesthesia** endorsed by **TECH Global University**, the world's largest online university.

TECH Global University is an official European University publicly recognized by the Government of Andorra (*official bulletin*). Andorra is part of the European Higher Education Area (EHEA) since 2003. The EHEA is an initiative promoted by the European Union that aims to organize the international training framework and harmonize the higher education systems of the member countries of this space. The project promotes common values, the implementation of collaborative tools and strengthening its quality assurance mechanisms to enhance collaboration and mobility among students, researchers and academics.

This **TECH Global University** title is a European program of continuing education and professional updating that guarantees the acquisition of competencies in its area of knowledge, providing a high curricular value to the student who completes the program.

Title: Postgraduate Certificate in Fluid Therapy in Large Animal Anesthesia

Modality: online

Duration: 6 weeks

Accreditation: 6 ECTS



Mr./Ms. _____, with identification document _____ has successfully passed and obtained the title of:

Postgraduate Certificate in Fluid Therapy in Large Animal Anesthesia

This is a program of 180 hours of duration equivalent to 6 ECTS, with a start date of dd/mm/yyyy and an end date of dd/mm/yyyy.

TECH Global University is a university officially recognized by the Government of Andorra on the 31st of January of 2024, which belongs to the European Higher Education Area (EHEA).

In Andorra la Vella, on the 28th of February of 2024



^{*}Apostille Convention. In the event that the student wishes to have their paper diploma issued with an apostille, TECH Global University will make the necessary arrangements to obtain it, at an additional cost.

health confidence people
education information tutors
guarantee accreditation teaching
institutions technology learning



Postgraduate Certificate

Fluid Therapy in Large Animal Anesthesia

- » Modality: online
- » Duration: 6 weeks
- » Certificate: TECH Global University
- » Credits: 6 ECTS
- » Schedule: at your own pace
- » Exams: online

