



Dermatology in Non-Traditional Animals

» Modality: online

» Duration: 6 weeks

» Certificate: TECH Global University

» Credits: 6 ECTS

» Schedule: at your own pace

» Exams: online

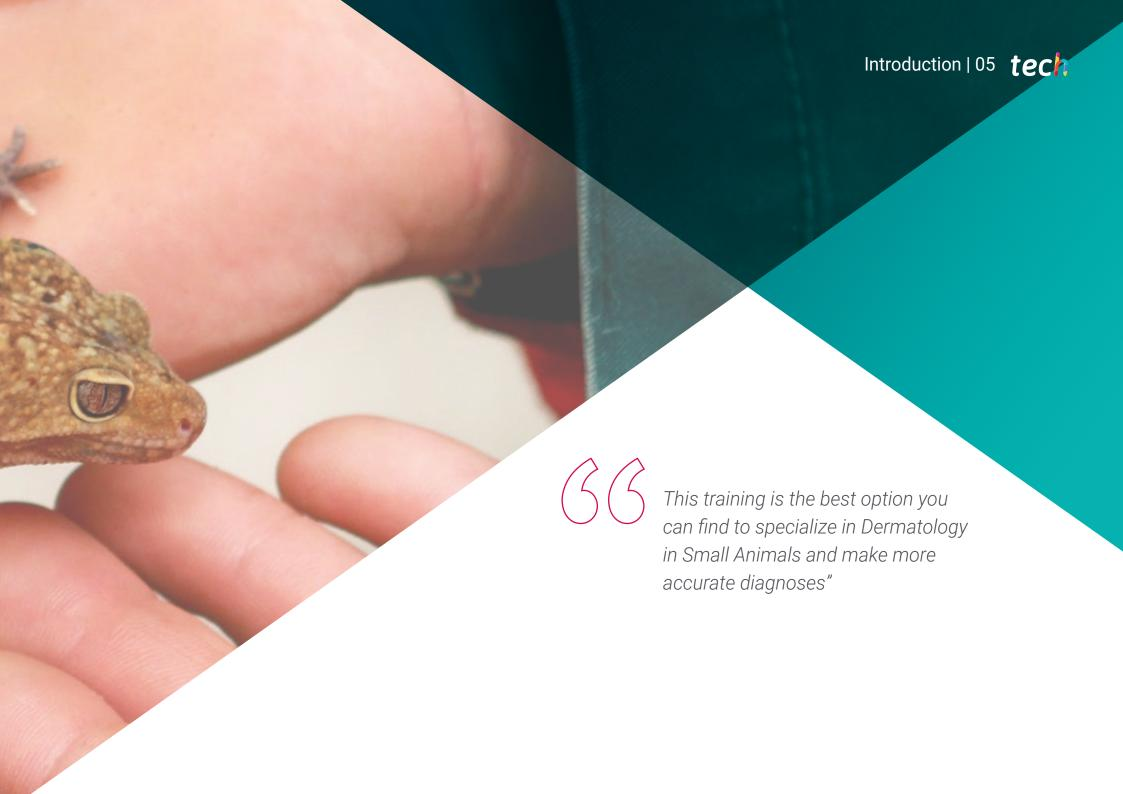
Website: www.techtitute.com/us/veterinary-medicine/postgraduate-certificate/dermatology-non-traditional-animals

Index

> 06 Certificate

> > p. 30





tech 06 | Introduction

Dermatology is possibly the most frequently encountered specialty within pet veterinary medicine in daily clinical practise.

Because of this, and taking into account its importance, the program of this Postgraduate Certificate has been developed by a highly-regarded veterinary teaching team in Veterinary Dermatology..

The combination of experience, both theoretical and practical, allows the veterinary professional to develop, first hand, specialized knowledge to carry out a good diagnosis and treatment of dermatological diseases from the theoretical point of view, with the latest developments and scientific advances and from the extensive practical experience of all teachers. The combination of a great team of interrelated teachers is what makes this Postgraduate Certificate unique among all those offered in similar courses.

The topics developed in this Postgraduate Certificate program address, in-depth, the most important small animal dermatoses, including dogs, cats and other non-traditional pets.

With this Postgraduate Certificate veterinary professionals acquire advanced knowledge of Veterinary Dermatology for daily clinical practice. The study system applied by this university provides a solid foundation in the specialized knowledge of the Physiopathology of the skin and latest generation dermatological therapeutics.

As it is an online Postgraduate Certificate, students are not conditioned by fixed schedules, nor do they need to commute to another location. All of the content can be accessed at any time of the day, so you can balance your working or personal life with your academic life.

This **Postgraduate Certificate in Dermatology in Non-Traditional Animals** contains the most complete and up-to-date scientific program on the market. The most important features include:

- The development of case studies presented by Small Animal Dermatology experts
- The graphic, schematic, and practical contents with which they are created, provide scientific and practical information on the disciplines that are essential for professional practice
- Breakthroughs in Dermatology in Small Animals
- Practical exercises where the self-assessment process can be carried out to improve learning
- Special emphasis on innovative methodologies in Dermatology in Small Animals
- Theoretical lessons, questions to the expert, debate forums on controversial topics, and individual reflection assignments
- Content that is accessible from any fixed or portable device with an Internet connection



Don't miss the opportunity to study this Postgraduate Certificate with us. It's the perfect opportunity to advance your career and stand out in an industry with a high demand for professionals"

Introduction | 07 tech



This Postgraduate Certificate is the best investment you can make when choosing a refresher programme to update your existing knowledge of Veterinary Dermatology"

The multimedia content, developed with the latest educational technology, will provide the professional with situated and contextual learning, i.e., a simulated environment that will provide immersive education programmed to learn in real situations.

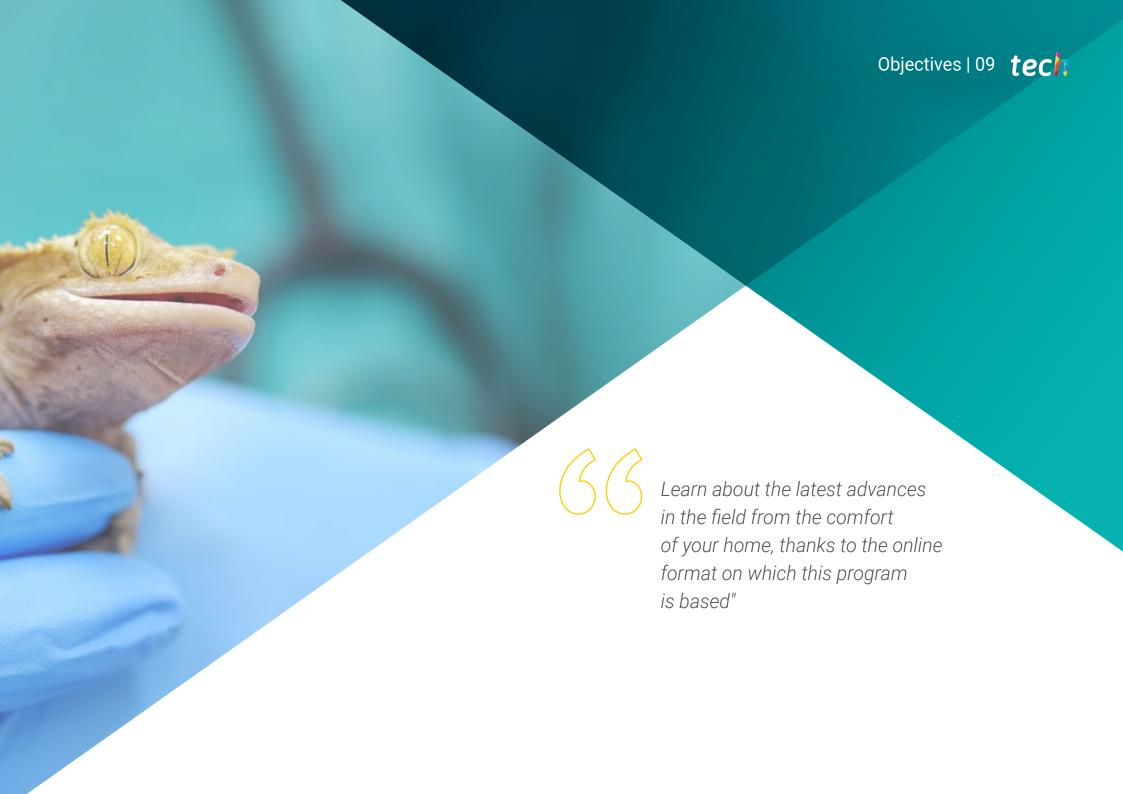
This program is designed around Problem-Based Learning, whereby the professional must try to solve the different professional practice situations that arise throughout the program. For this purpose, the professional will be assisted by an innovative interactive video system created by renowned and experienced experts in Dermatology in Small Animals and with extensive experience.

This program comes with the best educational material, providing you with a contextual approach that will facilitate your learning.

This 100% online Postgraduate Certificate will allow you to balance your studies with your professional work while increasing your knowledge in this field.







tech 10 | Objectives



General Objectives

- Establish normality in each animal species, small mammals, birds, reptiles and amphibians
- Analyze dermatological clinical signs associated with diseases according to management problems (environmental, nutritional, etc.), skin problems or systemic diseases
- Determine the diagnostic methods adapted to exotic animals
- Establish specific treatment guidelines for each species







Specific Objectives

- Develop specialized knowledge to carry out a complete anamnesis in exotic animals
- Examine the specific characteristics of the integument of each species
- Differentiate between injuries due to different problems
- Establish differential diagnoses according to the presentation of skin lesions
- Determine a working methodology for small mammals
- Establish a working methodology for birds and reptiles
- Propose a working methodology for amphibians and fish



An unique, key, and decisive educational experience to boost your professional development"







International Guest Director

Dr. Domenico Santoro is an eminence in the field of Veterinary Dermatology. He is the only specialist in his field to hold dual certification, one granted by the American College of Veterinary Microbiologists (ACVM) in Bacteriology/Micology and Immunology, and the other by the Board of the American College of Veterinary Dermatology.

His career has been marked by the study of host-microbe interactions that occur in Canine Atopic Dermatitis. As a result of these analyses, he has developed the evaluation of skin defense peptides, quantifying at the molecular and protein level the expression of these products in the skin of healthy and affected dogs.

Santoro is a highly respected leader in the scientific community whose main commitment is to continuous innovation to promote excellence in veterinary dermatology. In the course of his clinical work, he has deepened his knowledge of the cutaneous immune response of dogs with Leishmaniasis, aerobic bacteria and other pathologies caused by allergens. He has also mastered cutaneous cryotherapy and laser skin surgery in pets.

In his career he also stands out for being one of the three main researchers in charge of the direction of the Laboratory of Comparative Dermatology of the University of Florida. From this study center he promotes the "One Health" perspective that investigates the development of simultaneous defenses between dogs and humans for dermatological diseases.

At the same time, he has been part of animal research departments at the prestigious North American universities of North Carolina and Illinois. Through his experiences, he became one of the founding members of the International Committee for Allergic Diseases in Animals (ICADA). As a result, he has several dozen scientific publications in some of the most prestigious veterinary journals.

Position: Principal Investigator in the Laboratory of Comparative Dermatology at the University of Florida.



Dr. Santoro, Domenico

- · Veterinarian at the University of Florida Veterinary Hospital
- Assistant Professor at the University of Florida College of Veterinary Medicine
- Doctor of Veterinary Science from the University of Illinois at Urbana-Campaign
- Residency Veterinary Residency at North Carolina State University
- Veterinary Degree at the University of Naples "Federico II"
- Member of: American College of Veterinary Microbiologists, American College of Veterinary Dermatology, European College of Veterinary Dermatology



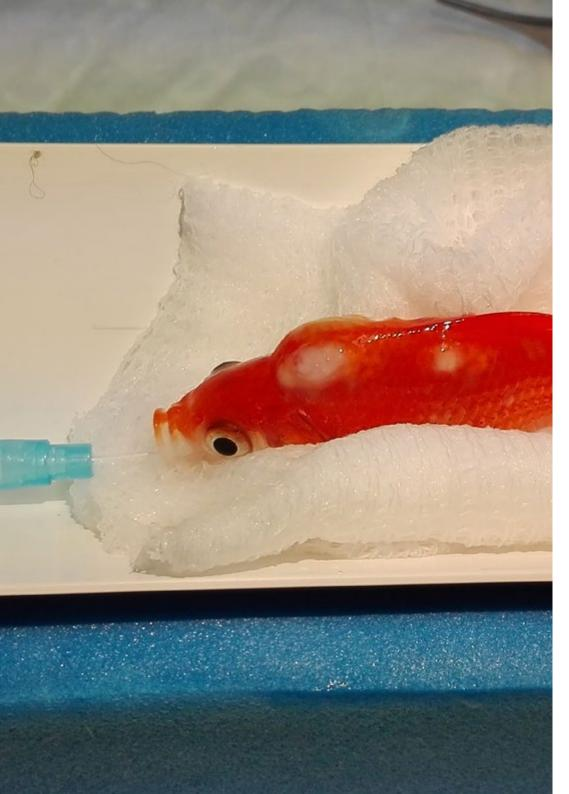
tech 16 | Course Management

Address



Dr. Machicote Goth, Gustavo

- Clinical Veterinarian Dermatologist at Clínica Vilanova
- Head of the Dermatology Reference Service DERMAPET
- Member and former Secretary of the Scientific Committee of GEDA (Dermatology Group of AVEPA)
- Dermatology Certificate by the ESAVS in Vienna
- Master in Small Animal Oncology by AEVA, Miguel de Cervantes University



Course Management | 17 tech

Professors

Dr. Basurco Pérez, Asier

- Director of Maidagan Veterinary Medical Center
- Owner and Senior Veterinarian of the Veterinary Clinic Centro Medico Veterinario Maidagan "Centro Medico Veterinario Maidagan", a Spanish clinic specialized in exotic animals
- Accredited by the Spanish Veterinary Association for Small Animals in Exotics/New Companion Animals
- Member of Asociación de Veterinarios Españoles Especialistas en Pequeños Animales (AVEPA), Grupo de Medicina y Cirugía de Animales Exóticos (GMCAE), Association of Exotic Mammal Veterinarians (AEMV), Association of Avian Veterinarians (AAV), European Association of Avian Veterinarians (EAAV)



The leading professionals in the field have come together to offer you the most comprehensive knowledge in this field, so that you can develop with total guarantees of success"





tech 20 | Structure and Content

Module 1. Dermatology of Exotic Animals

- 1.1. Dermatological Examination in New Companion Animals and in Uncommon Animal Species
 - 1.1.1. Dermatological Exam of New Companion Animals
 - 1.1.2. Dermatological Exam of Uncommon Animal Species
- 1.2. Features and Handling of New Companion Animals and Uncommon Animal Species
 - 1.2.1. Features and handling of New Companion Animals
 - 1.2.2. Features and Handling of Uncommon Animal Species
- 1.3. Complementary Examinations of New Companion Animals and Uncommon Animal Species
 - 1.3.1. Complementary Exam of New Companion Animals
 - 1.3.2. Complementary Exam of Uncommon Animal Species
- 1.4. Ferret Dermatology
 - 1.4.1. Anatomical Particularities
 - 1.4.2. Infectious Dermatosis
 - 1.4.3. Fúngicas
 - 1.4.4. Parasitic
 - 145 Viral
 - 1.4.6. Neoplasms
 - 1.4.7. Endocrine
 - 1.4.8. Therapies Specific to the Species
- 1.5. Rabbit Dermatology
 - 1.5.1. Anatomical Particularities
 - 1.5.2. Infectious Dermatosis
 - 1.5.3. Fúngicas
 - 1.5.4. Parasitic
 - 1.5.5. Viral
 - 1.5.6. Neoplasms
 - 1.5.7. Environmental-Behavioral
 - 1.5.8. Therapies Specific to the Species
- 1.6. Rodent Dermatology
 - 1.6.1. Anatomical Particularities
 - 1.6.2. Infectious Dermatosis
 - 1.6.3. Fúngicas
 - 1.6.4. Parasitic

- 1.6.5. Viral
- 1.6.6. Neoplasms
- 1.6.7. Endocrine
- 1.6.8. Behavioral-Environmental
- 1.6.9. Therapies Specific to the Species
- 1.7. Bird Dermatology
 - 1.7.1. Skin Structure and Plumage
 - 1.7.2. Viral Dermatosis
 - 1.7.3. Parasitic Dermatosis
 - 1.7.4. Fungal Dermatosis
 - 1.7.5. Bacterial Dermatosis
 - 1.7.6. Nutritional Disorders
 - 1.7.7. Neoplasms
 - 1.7.8. Allergies.
 - 1.7.9. Conditions of the Feathers and Nails
 - 1.7.10. Treatment in Birds
- 1.8. Reptile Dermatology
 - 1.8.1. Features of Skin and Clinical Examination
 - 1.8.2. Dermatitis of Traumatic Origin
 - 1.8.3. Bacterial Dermatitis
 - 1.8.4. Fungal Dermatitis
 - 1.8.5. Viral Dermatosis
 - 1.8.6. Ectoparasites
 - 1.8.7. Neoplasms
 - 1.8.8. latrogenic Dermatitis
 - 1.8.9. Therapeutic Particularities



Structure and Content | 21 tech

- 1.9. Amphibian Dermatology
 - 1.9.1. Skin Characteristics. Clinical Examination
 - 1.9.2. Viral Dermatosis
 - 1.9.3. Bacterial Dermatosis
 - 1.9.4. Parasitosis
 - 1.9.5. Mycosis
 - 1.9.6. Neoplasms
- 1.10. Dermatology of Ornamental Fish
 - 1.10.1. Skin Structure
 - 1.10.2. Varias Dermatosis
 - 1.10.3. Parasitosis
 - 1.10.4. Neoplasms





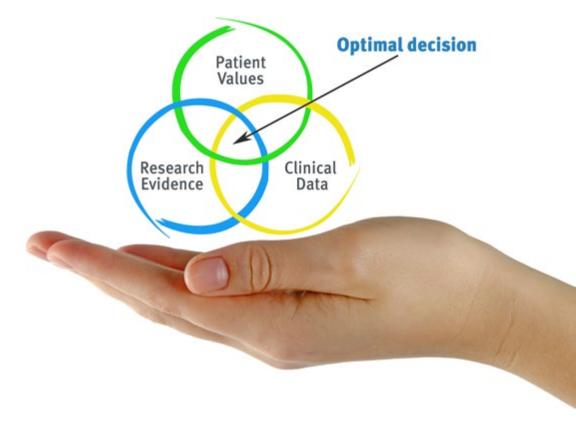


tech 24 | Methodology

At TECH we use the Case Method

What should a professional do in a given situation? Throughout the program you will be presented with multiple simulated clinical cases based on real patients, where you will have to investigate, establish hypotheses and, finally, resolve the situation. There is an abundance of scientific evidence on the effectiveness of the method. Specialists learn better, faster, and more sustainably over time.

With TECH you will experience a way of learning that is shaking the foundations of traditional universities around the world.



According to Dr. Gérvas, the clinical case is the annotated presentation of a patient, or group of patients, which becomes a "case", an example or model that illustrates some peculiar clinical component, either because of its teaching power or because of its uniqueness or rarity. It is essential that the case is based on current professional life, in an attempt to recreate the actual conditions in a veterinarian's professional practice.



Did you know that this method was developed in 1912, at Harvard, for law students? The case method consisted of presenting students with real-life, complex situations for them to make decisions and justify their decisions on how to solve them. In 1924, Harvard adopted it as a standard teaching method"

The effectiveness of the method is justified by four fundamental achievements:

- 1. Veterinarians who follow this method not only manage to assimilate concepts, but also develop their mental capacity through exercises to evaluate real situations and knowledge application
- 2. Learning is solidly translated into practical skills that allow the student to better integrate into the real world.
- 3. Ideas and concepts are understood more efficiently, given that the example situations are based on real-life.
- **4.** The feeling that the effort invested is effective becomes a very important motivation for veterinarians, which translates into a greater interest in learning and an increase in the time dedicated to working on the course.





Relearning Methodology

At TECH we enhance the case method with the best 100% online teaching methodology available: Relearning.

This university is the first in the world to combine the study of clinical cases with a 100% online learning system based on repetition, combining a minimum of 8 different elements in each lesson, a real revolution with respect to the mere study and analysis of cases.

Veterinarians will learn through real cases and by resolving complex situations in simulated learning environments. These simulations are developed using state-of-the-art software to facilitate immersive learning.





Methodology | 27 tech

At the forefront of world teaching, the Relearning method has managed to improve the overall satisfaction levels of professionals who complete their studies, with respect to the quality indicators of the best online university (Columbia University).

With this methodology more than 65,000 veterinarians have been trained with unprecedented success in all clinical specialties, regardless of the surgical load. Our teaching method is developed in a highly demanding environment, where the students have a high socio-economic profile and an average age of 43.5 years.

Relearning will allow you to learn with less effort and better performance, involving you more in your training, developing a critical mindset, defending arguments, and contrasting opinions: a direct equation for success.

In our program, learning is not a linear process, but rather a spiral (learn, unlearn, forget, and re-learn). Therefore, we combine each of these elements concentrically.

The overall score obtained by TECH's learning system is 8.01, according to the highest international standards.

This program offers the best educational material, prepared with professionals in mind:



Study Material

All teaching material is produced by the specialists who teach the course, specifically for the course, so that the teaching content is highly specific and precise.

These contents are then applied to the audiovisual format, to create the TECH online working method. All this, with the latest techniques that offer high quality pieces in each and every one of the materials that are made available to the student.



Latest Techniques and Procedures on Video

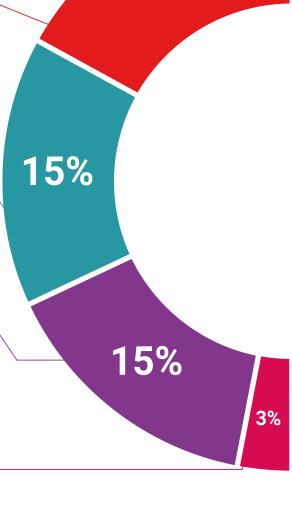
TECH introduces students to the latest techniques, the latest educational advances and to the forefront of current and procedures of veterinary techniques. All of this in direct contact with students and explained in detail so as to aid their assimilation and understanding. And best of all, you can watch the videos as many times as you like.



Interactive Summaries

The TECH team presents the contents attractively and dynamically in multimedia lessons that include audio, videos, images, diagrams, and concept maps in order to reinforce knowledge.

This exclusive educational system for presenting multimedia content was awarded by Microsoft as a "European Success Story".





Additional Reading

Recent articles, consensus documents and international guidelines, among others. In TECH's virtual library, students will have access to everything they need to complete their course.



Effective learning ought to be contextual. Therefore, TECH presents real cases in which

Testing & Retesting

We periodically evaluate and re-evaluate students' knowledge throughout the program, through assessment and self-assessment activities and exercises, so that they can see how they are achieving their goals.





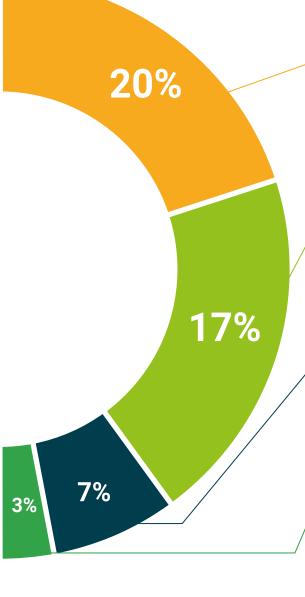
There is scientific evidence suggesting that observing third-party experts can be useful.

Learning from an Expert strengthens knowledge and memory, and generates confidence in future difficult decisions.

Quick Action Guides



TECH offers the most relevant contents of the course in the form of worksheets or quick action guides. A synthetic, practical, and effective way to help students progress in their learning.







tech 32 | Certificate

This program will allow you to obtain your **Postgraduate Certificate in Dermatology in Non-Traditional Animals** endorsed by **TECH Global University**, the world's largest online university.

TECH Global University is an official European University publicly recognized by the Government of Andorra (*official bulletin*). Andorra is part of the European Higher Education Area (EHEA) since 2003. The EHEA is an initiative promoted by the European Union that aims to organize the international training framework and harmonize the higher education systems of the member countries of this space. The project promotes common values, the implementation of collaborative tools and strengthening its quality assurance mechanisms to enhance collaboration and mobility among students, researchers and academics.

This **TECH Global University** title is a European program of continuing education and professional updating that guarantees the acquisition of competencies in its area of knowledge, providing a high curricular value to the student who completes the program.

Title: Postgraduate Certificate in Dermatology in Non-Traditional Animals

Modality: online

Duration: 6 weeks

Accreditation: 6 ECTS



Mr./Ms. ______, with identification document _____ has successfully passed and obtained the title of:

Postgraduate Certificate in Dermatology in Non-Traditional Animals

This is a program of 180 hours of duration equivalent to 6 ECTS, with a start date of dd/mm/yyyy and an end date of dd/mm/yyyy.

TECH Global University is a university officially recognized by the Government of Andorra on the 31st of January of 2024, which belongs to the European Higher Education Area (EHEA).

In Andorra la Vella, on the 28th of February of 2024



^{*}Apostille Convention. In the event that the student wishes to have their paper diploma issued with an apostille, TECH Global University will make the necessary arrangements to obtain it, at an additional cost.



Postgraduate Certificate

Dermatology in Non-Traditional Animals

- » Modality: online
- » Duration: 6 weeks
- » Certificate: TECH Global University
- » Credits: 6 ECTS
- » Schedule: at your own pace
- » Exams: online

