

HBOT in Wound Healing, Pain and Physical and Neurological Rehabilitation

Endorsed by the NBA







Postgraduate Diploma
HBOT in Wound Healing,
Pain and Physical and
Neurological Rehabilitation

» Modality: online

» Duration: 6 monthst

» Certificate: TECH Global University

» Credits: 18 ECTS

» Schedule: at your own pace

» Exams: online

We bsite: www.techtitute.com/us/physiotherapy/postgraduate-diploma/postgraduate-diploma-hbot-wound-healing-pain-physical-neurological-rehabilitation

Index

06

Certificate

p. 28

01 Introduction

Hyperbaric medicine offers physiotherapy professionals a highly effective and safe alternative for the intervention of cases requiring physical and neurological rehabilitation. In this sense, its effectiveness as an accelerator of healing and on pain is a reality that propels this field of work to a higher level of efficacy. As such, TECH has developed this program that aims to prepare physiotherapy professionals in the use of hyperbaric therapy as a means to alleviate physical pain and speed up the healing process. This way, the physiotherapists will acquire a series of skills that will transform them into prestigious professionals in the sector.

tech 06 | Introduction

The creation of next generation hyperbaric chambers, which are more accessible for use, cost and installation in public and private health institutions, has led different professionals to incorporate this tool into their daily practice.

The Postgraduate Diploma in HBOT in Wound Healing, Pain and Physical and Neurological Rehabilitation will allow the health professional to delve deeper into the use of these mechanisms. The program provides solid and up-to-date education in hyperbaric oxygen therapy, which will allow the physiotherapist to develop the essential skills and abilities to identify and adequately solve different diseases or offer therapeutic practices for which hyperbaric oxygenation can be effective and efficient

HBOT plays a major role in contributing to the healing process at different stages. Therefore, evidence-based medicine in necrotizing infections, diabetic foot, chronic wounds, vascular ulcers, vasculitis, post-surgical wounds, grafts and flaps, burns and clinical cases of different complex wounds such as pyoderma gangrenosum and others are described.

Therefore, the experience in these wounds with medium pressure chambers and the experimental evidence of the physiological effects triggered at these pressures are presented, which could support the positive evolution experienced with HBOT in the treatment of wounds, with lower pressures than those described in scientific literature.

In addition, there is a new concept of Hyperbaric Medicine that entails the application of analgesia in different diseases that have a chronic pain component. Therefore, evidence is presented in different neurosensitive syndromes, diseases with chronic pain and fibromyalgia. The effect of hyperbaric oxygen on neuropathic pain is also explained through experimental evidence. On the other hand, the principles and evidence of HBOT on the anti-inflammatory effect, ischemia reperfusion injury and antioxidant effect are shown.

The last module is dedicated to the development of HBOT in neurological rehabilitation, a new contribution within Hyperbaric Medicine. It incorporates medium-pressure treatment as an adjuvant to achieve specific effects in post-stroke recovery, autism, cerebral palsy, ischemic encephalopathy and brain trauma. Likewise, the role of hypoxia in neurodegenerative diseases such as Alzheimer's and Parkinson's raises HBOT as a therapeutic option to achieve some benefits and attenuate some symptoms in these progressive pathologies. In sports medicine, the incorporation of accessible and portable cameras has positioned this treatment as an option to improve sports performance and accelerate the recovery of muscle, ligament, tendon and bone injuries.

This Postgraduate Diploma in HBOT in Wound Healing, Pain and Physical and Neurological Rehabilitation contains the most complete and up-to-date scientific program on the market. The most important features of the program include:

- Development of practical cases presented by experts in Hyperbaric Medicine
- The graphic, schematic, and practical contents with which they are created, provide scientific and practical information on the disciplines that are essential for professional practice
- Developments in Hyperbaric Medicine
- Practical exercises where the self-assessment process can be carried out to improve learning
- * Special emphasis on innovative methodologies in Hyperbaric Medicine
- Theoretical lessons, questions to the expert, debate forums on controversial topics, and individual reflection assignments
- Content that is accessible from any fixed or portable device with an Internet connection





This Postgraduate Diploma is the best investment you can make in the selection of a refresher program for two reasons: in addition to updating your knowledge in HBOT in Wound Healing, Pain and Physical and Neurological Rehabilitation, you will obtain a Postgraduate Diploma from TECH Global University"

It includes in its teaching staff professionals belonging to the field of Hyperbaric Medicine, who contribute their work experience to this program, as well as recognized specialists from leading societies and prestigious universities.

The multimedia content, developed with the latest educational technology, will provide the professional with situated and contextual learning, i.e., a simulated environment that will provide immersive education programmed to learn in real situations.

This program is designed around Problem-Based Learning, whereby the professional must try to solve the different professional practice situations that arise throughout the program. For this, the professional will be assisted by a novel interactive video system made by renowned HBOT experts in Wound Healing, Pain and Physical and Neurological Rehabilitation, and with great experience.

This program comes with the best teaching material, providing you with a contextual approach that will facilitate your learning.

This 100% online Postgraduate Diploma will allow you to balance your studies with your professional work while expanding your knowledge in this field.







tech 10 | Objectives



General Objectives

- Prepare physiotherapy professionals in the fundamentals, mechanisms of action, indications, contraindications and applications of hyperbaric oxygen
- Study the degree of evidence published and the recommendations and indications of the different scientific societies related to Hyperbaric Medicine in the field of physiotherapy
- Recognise the potential applications of hyperbaric oxigen in different clinical cases and the benefits that can be achieved with the treatment, as well as performing the indication and detection of the contraindications



An intensive program that will allow you to become a Postgraduate Diploma in HBOT in Wound Healing, Pain and Physical and Neurological Rehabilitation in a short period of time and with the greatest flexibility"





Specific Objectives

Module 1. HBOT in the Wound Healing Process and Infectious Pathology

- Present the scientific evidence of HBOT in different types of complex wounds and its treatment from physiotherapy
- Study the role of HBOT in wound healing
- Update on the evidence of the physiological therapeutic effects of HBOT in wound healing and medium-pressure
- Demonstrate the experience in these applications with a presentation of clinical cases

Module 2. HBOT in Pain, Rheumatic Diseases and Clinical Medicine

- Describe the effect and scientific evidence of HBOT on altitude sickness
- Demonstrate the mechanism of hyperbaric oxygen on analgesia and experimental evidence
- * Study the application of HBOT in rheumatic diseases and neurosensitive syndromes
- Discuss the probable application in the prevention of metabolic pathologies, with inflammatory component or ischemia reperfusion injury
- Present the experience of HBOT in clinical cases of chronic pain, intoxications and clinical medicine

Module 3. HBOT in Physical and Neurological Rehabilitation

- Present the scientific evidence on the neurological indications of HBOT
- Describe the effect of HBOT on physical rehabilitation
- Study the indications of HBOT in sporting injuries and trauma
- Describe the effect of HBOT on recovery and performance in sport
- Discuss the role of hypoxia in the development of neurodegenerative diseases and present the evidence of HBOT on Parkinson's and Alzheimer's
- Present the experience of clinical cases treated with HBOT







tech 14 | Course Management

Management




Dr. Cannellotto, Mariana

- Medical Director of the network of Hyperbaric Medicine centers BioBarica Argentina
- Vice President of AAMHEI
- Specialist in Clinical Medicine
- Specialist in Hyperbaric Medicine, School of Medicine



Dr. Jordá Vargas, Liliana

- · Scientific Director of the Argentine-Spanish Association of Hyperbaric Medicine and Research (AAMHEI and AEMHEI)
- Scientific Director-Biobarica Clinical Research. International Network of BioBaric Hyperbaric Medicine Centers
- · Degree in Biochemistry. National University of Córdoba, Argentina
- Microbiology Specialist
- · Head of Microbiology, CRAI North, Cucaiba, Argentina



Course Management | 15 tech

Professors

Dr. Verdini, Fabrizio

- Institutional Relations AAMHEI
- Clinical Doctor
- Diploma in Public Health Management
- Master's Degree in Healthcare Management

Dr. Ramallo, Rubén Leonardo

- Director of the AAMHEI Medical Clinic Commission
- * Specialist in Internal Medicine. Residency in Internal Medicine, Córdoba Hospital
- * Medical Surgeon Faculty of Medical Sciences. National University of Córdoba. Argentina
- Master's Degree in Psychoimmunoneuroendocrinology. Favaloro University

Dr. Emilia Fraga, Pilar María

- FINES Teacher
- AAMHEI Pedagogical Assistant





tech 18 | Structure and Content

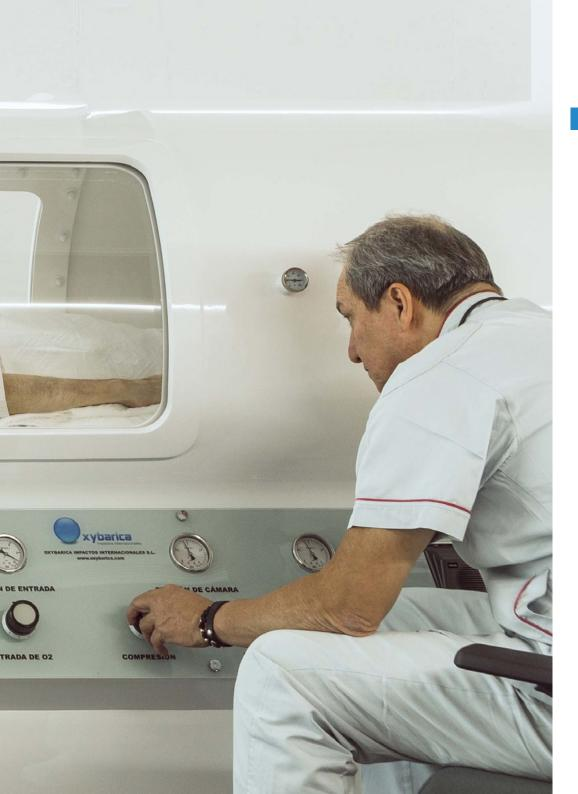
Module 1. HBOT in the Wound Healing Process and Infectious Pathology

- 1.1. HBOT in Healing Physiology
- 1.2. Medium Pressure and Wound Healing
 - 1.2.1. Effective Angiogenesis
 - 1.2.2. Equivalent Osteogenesis
 - 1.2.3. Anti-Inflammatory Effect in Medium Pressure
- 1.3. Necrotizing Infections
- 1.4. HBOT in Chronic Ulcers and Diabetic Foot
- 1.5. Burns
- 1.6. Injuries from Radiofrequency Lesions and Hyperbaric Oxygen
- 1.7. HBOT in Crush Syndrome
- 1.8. Vasculitis and HBOT
- 1.9. HBOT in Pyoderma Gangrenosum
- 1.10. Evidence of HBOT in Other Injuries and Dermatological Conditions

Module 2. HBOT in Pain, Rheumatic Diseases and Clinical Medicine

- 2.1. HBOT in Altitude Sickness
- 2.2. Mechanisms of Action in Analgesia: Neuropathic Pain and Hyperbaric Oxygen
- 2.3. Arthropathies and Collagenopathies
- 2.4. HBOT in Dysfunctional Neurosensitive Syndromes
- 2.5. Fibromyalgia and Hyperbaric Oxygen
- 2.6. HBOT in Ischemia Reperfusion Injury
- 2.7. Tinnitus and Sudden Onset Deafness
- 2.8. Inflammatory Bowel Diseases and Hyperbaric Oxygen
- 2.9. HBOT in Fertility
- 2.10. Hyperbaric Oxygen in the Metabolism of Diabetes and Severe Anemia





Structure and Content | 19 tech

Module 3. HBOT in Physical and Neurological Rehabilitation

- 3.1. HBOT in Recovery and Performance in Sport
- 3.2. Hyperbaric Oxygen and Sporting Injuries
- 3.3. Brain Trauma and Post-Concussion Syndrome
- 3.4. Stroke Recovery and Hyperbaric Oxygen
- 3.5. Cerebral Palsy and HBOT
- 3.6. Autism
- 3.7. Ischemic Encephalopathies
- 3.8. HBOT in Parkinson's Disease
- 3.9. HBOT in Alzheimer's Disease
- 3.10. HBOT in Trauma (Avascular Necrosis, Bone Edema, Fractures and Osteomyelitis)

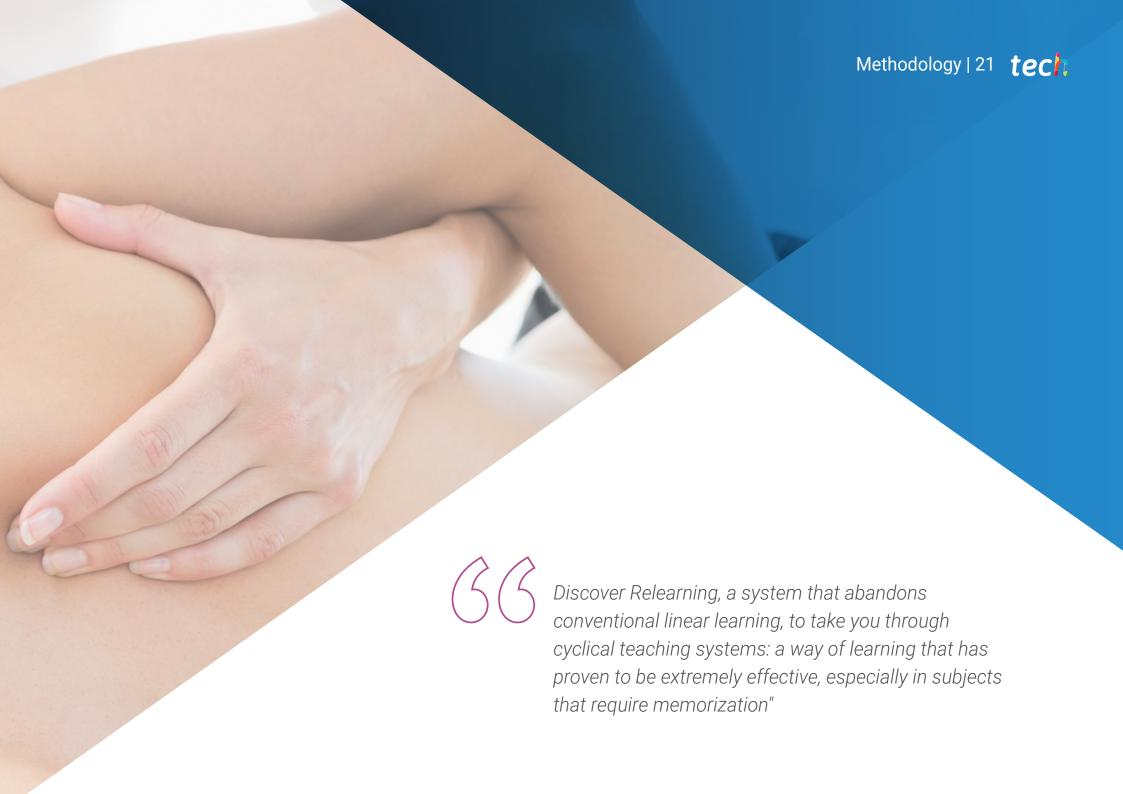


This program will allow you to advance your career in a comfortable way, fully compatible with your work as a physiotherapist"



This academic program offers students a different way of learning. Our methodology uses a cyclical learning approach: **Relearning.**

This teaching system is used, for example, in the most prestigious medical schools in the world, and major publications such as the **New England Journal of Medicine** have considered it to be one of the most effective.

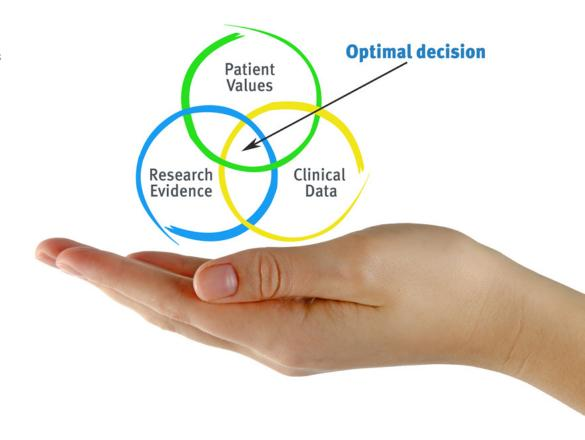


tech 22 | Methodology

At TECH we use the Case Method

What should a professional do in a given situation? Throughout the program, students will face multiple simulated clinical cases, based on real patients, in which they will have to do research, establish hypotheses, and ultimately resolve the situation. There is an abundance of scientific evidence on the effectiveness of the method. Physiotherapists/kinesiologists learn better, faster, and more sustainably over time.

With TECH you will experience a way of learning that is shaking the foundations of traditional universities around the world.



According to Dr. Gérvas, the clinical case is the annotated presentation of a patient, or group of patients, which becomes a "case", an example or model that illustrates some peculiar clinical component, either because of its teaching power or because of its uniqueness or rarity. It is essential that the case is based on current professional life, trying to recreate the real conditions of professional physiotherapy practice.



Did you know that this method was developed in 1912, at Harvard, for law students? The case method consisted of presenting students with real-life, complex situations for them to make decisions and justify their decisions on how to solve them. In 1924, Harvard adopted it as a standard teaching method"

The effectiveness of the method is justified by four fundamental achievements:

- 1. Physiotherapists/kinesiologists who follow this method not only grasp concepts, but also develop their mental capacity, by evaluating real situations and applying their knowledge.
- 2. The learning process has a clear focus on practical skills that allow the physiotherapist/kinesiologist to better integrate into the real world.
- 3. Ideas and concepts are understood more efficiently, given that the example situations are based on real-life.
- **4.** Students like to feel that the effort they put into their studies is worthwhile. This then translates into a greater interest in learning and more time dedicated to working on the course.





Relearning Methodology

At TECH we enhance the case method with the best 100% online teaching methodology available: Relearning.

This university is the first in the world to combine the study of clinical cases with a 100% online learning system based on repetition, combining a minimum of 8 different elements in each lesson, a real revolution with respect to the mere study and analysis of cases.

The physiotherapist/kinesiologist will learn through real cases and by solving complex situations in simulated learning environments. These simulations are developed using state-of-the-art software to facilitate immersive learning.



Methodology | 25 tech

At the forefront of world teaching, the Relearning method has managed to improve the overall satisfaction levels of professionals who complete their studies, with respect to the quality indicators of the best online university (Columbia University).

With this methodology we trained more than 65,000 physiotherapists/kinesiologists with unprecedented success in all clinical specialties, regardless of the workload. Our pedagogical methodology is developed in a highly competitive environment, with a university student body with a strong socioeconomic profile and an average age of 43.5 years old.

Relearning will allow you to learn with less effort and better performance, involving you more in your training, developing a critical mindset, defending arguments, and contrasting opinions: a direct equation for success.

In our program, learning is not a linear process, but rather a spiral (learn, unlearn, forget, and re-learn). Therefore, we combine each of these elements concentrically.

The overall score obtained by our learning system is 8.01, according to the highest international standards.

tech 26 | Methodology

This program offers the best educational material, prepared with professionals in mind:



Study Material

All teaching material is produced by the specialists who teach the course, specifically for the course, so that the teaching content is really specific and precise.

These contents are then applied to the audiovisual format, to create the TECH online working method. All this, with the latest techniques that offer high quality pieces in each and every one of the materials that are made available to the student.



Physiotherapy Techniques and Procedures on Video

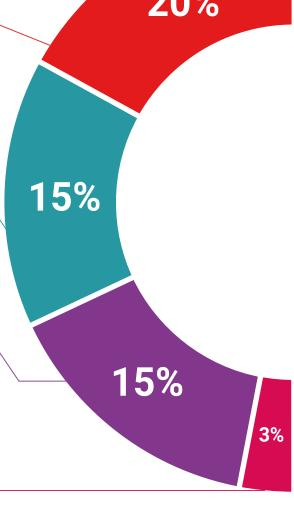
TECH brings students closer to the latest techniques, the latest educational advances and to the forefront of current Physiotherapy techniques and procedures. All of this in direct contact with students and explained in detail so as to aid their assimilation and understanding. And best of all, you can watch them as many times as you want.



Interactive Summaries

The TECH team presents the contents attractively and dynamically in multimedia lessons that include audio, videos, images, diagrams, and concept maps in order to reinforce knowledge.

This unique multimedia content presentation training system was awarded by Microsoft as a "European Success Story".





Additional Reading

Recent articles, consensus documents and international guidelines, among others. In TECH's virtual library, students will have access to everything they need to complete their course.



Effective learning ought to be contextual. Therefore, TECH presents real cases in which the expert will guide students, focusing on and solving the different situations: a clear and direct way to achieve the highest degree of understanding.



Testing & Retesting

We periodically evaluate and re-evaluate students' knowledge throughout the program, through assessment and self-assessment activities and exercises, so that they can see how they are achieving their goals.



Classes

There is scientific evidence on the usefulness of learning by observing experts.

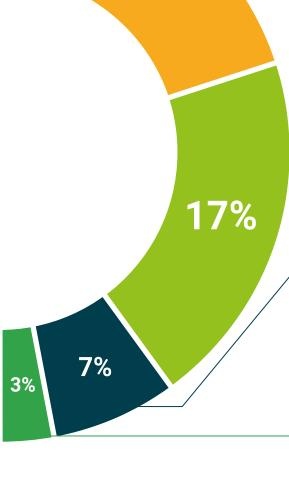
The system known as Learning from an Expert strengthens knowledge and memory, and generates confidence in future difficult decisions.



Quick Action Guides

TECH offers the most relevant contents of the course in the form of worksheets or quick action guides. A synthetic, practical, and effective way to help students progress in their learning.





20%





tech 30 | Certificate

This private qualification will allow you to obtain a **Postgraduate Diploma in HBOT in Wound Healing, Pain and Physical and Neurological Rehabilitation** endorsed by **TECH Global University**, the world's largest online university.

TECH Global University is an official European University publicly recognized by the Government of Andorra (*official bulletin*). Andorra is part of the European Higher Education Area (EHEA) since 2003. The EHEA is an initiative promoted by the European Union that aims to organize the international training framework and harmonize the higher education systems of the member countries of this space. The project promotes common values, the implementation of collaborative tools and strengthening its quality assurance mechanisms to enhance collaboration and mobility among students, researchers and academics.

This **TECH Global University** private qualification is a European program of continuing education and professional updating that guarantees the acquisition of competencies in its area of knowledge, providing a high curricular value to the student who completes the program.

Title: Postgraduate Diploma in HBOT in Wound Healing, Pain and Physical and Neurological Rehabilitation

Modality: online

Duration: 6 months

Accreditation: 18 ECTS



Mr./Ms. _____, with identification document has successfully passed and obtained the title of:

Postgraduate Diploma in HBOT in Wound Healing, Pain and Physical and Neurological Rehabilitation

This is a private qualification of 540 hours of duration equivalent to 18 ECTS, with a start date of dd/mm/yyyy and an end date of dd/mm/yyyy.

TECH Global University is a university officially recognized by the Government of Andorra on the 31st of January of 2024, which belongs to the European Higher Education Area (EHEA).

In Andorra la Vella, on the 28th of February of 2024





Postgraduate Diploma HBOT in Wound Healing, Pain and Physical and Neurological Rehabilitation

- » Modality: online
- » Duration: 6 monthst
- » Certificate: TECH Global University
- » Credits: 18 ECTS
- » Schedule: at your own pace
- » Exams: online

Postgraduate Diploma

HBOT in Wound Healing, Pain and Physical and Neurological Rehabilitation

Endorsed by the NBA



