Postgraduate Diploma Equine Rehabilitation Therapeutics



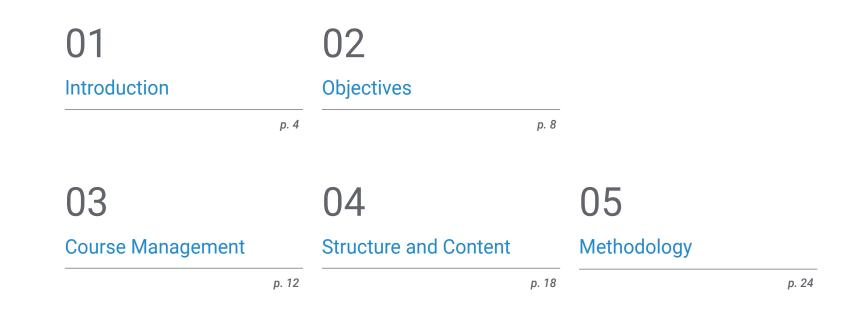


Postgraduate Diploma Equine Rehabilitation Therapeutics

- » Modality: online
- » Duration: 6 months
- » Certificate: TECH Technological University
- » Dedication: 16h/week
- » Schedule: at your own pace
- » Exams: online

Website: www.techtitute.com/in/physiotherapy/postgraduate-diploma/postgraduate-diploma-equine-rehabilitation-therapeutics

Index



06

Certificate

р. 32

01 Introduction

The popularization of equestrian sports has led to an increase in the number of consultations with physiotherapists specialized in the treatment of these animals, due to the possible injuries that arise in sports practice. Therefore, it is necessary for these professionals to specialize in the most advanced equine therapeutics.



This Postgraduate Diploma will allow you to increase your skills in Equine Physiotherapy, achieving noticeable improvements in your patients"

tech 06 | Introduction

Manual therapy is one of the main forms of treatment when talking about Equine Physiotherapy, providing flexibility, analgesia, muscle relaxation and many other positive effects on tissues, besides being one of the most highly valued treatments during competition.

Specifically, this technique includes a wide variety of actions, including massage, myofascial techniques, stretching and joint manipulations. Its application in the different rehabilitation protocols, as well as in the physical maintenance of sport horses, requires great specialization on the part of the physiotherapist, so it is essential to have in-depth knowledge in this area.

Therefore, the objective of this program is to train the Physiotherapy professional specialized in equine therapies to achieve greater benefits in their patients. And, to that end, we offer you a highly academic educational program designed to meet your educational expectations.

This Postgraduate Diploma provides students with specialized tools and skills to successfully develop their professional activity, working on key competencies such as knowledge of the reality and daily practice of the professional, and developing responsibility in the monitoring and supervision of their work, as well as communication skills within the essential teamwork.

As it is an online program, students will not be bound by fixed schedules or the need to move to another physical location, but rather, they can access the content at any time of the day, balancing their professional or personal life with their academic life.

This **Postgraduate Diploma in Equine Rehabilitation Therapeutics** contains the most complete and up-to-date scientific program on the market. The most important features of this program are:

- Case studies presented by experts in equine rehabilitation
- The graphic, schematic, and practical contents with which they are created, provide scientific and practical information on the disciplines that are essential for professional development
- Latest innovations in Equine Rehabilitation Therapeutics
- * Practical exercises where self-assessment can be used to improve learning
- Special emphasis on innovative methodologies in Equine Rehabilitation Therapeutics
- Theoretical lessons, questions to the expert, debate forums on controversial topics, and individual reflection assignments
- Content that is accessible from any fixed or portable device with an Internet connection



Do not miss the opportunity to study this program with us. It's the perfect opportunity to advance in your career"

Introduction | 07 tech

This Postgraduate Diploma is the best investment you can make when choosing a refresher program to update your knowledge in Equine Rehabilitation Therapeutics"

This program comes with the best educational material, providing you with a contextual approach that will facilitate your learning.

This 100% online program will allow you to combine your studies with your professional work while increasing your knowledge in this field.

Its teaching staff includes professionals from the field of physiotherapy, who contribute their work experience to this program, as well as renowned specialists from leading societies and prestigious universities.

The multimedia content, developed with the latest educational technology, will provide the professional with situated and contextual learning, i.e., a simulated environment that will provide immersive training programmed to train in real situations.

This program is designed around Problem-Based Learning, whereby the professional must try to solve the different professional practice situations that arise throughout the program. For this purpose, the professional will be assisted by an innovative interactive video system developed by renowned and experienced experts in Equine Rehabilitation Therapeutics.

02 **Objectives**

The Postgraduate Diploma in Equine Rehabilitation Therapeutics is oriented to facilitate the performance of the veterinary professional with the latest advances and most innovative treatments in the sector.




Our goal is to provide quality training so that our students become the best in their profession"

tech 10 | Objectives



General Objectives

- Analyze the different modalities of manual therapy, their applications and effects on the horse
- Identify the appropriate manual treatment modalities for each case
- Develop competencies in the application of the different modalities
- Establish a treatment using different manual therapy modalities
- Analyze the electrophysical agents used in equine physiotherapy
- Establish the physicochemical foundations on which its therapeutics are based
- Develop its indications, application methodology, contraindications and risks
- Determine which are the most appropriate for each pathology from a therapeutic and scientific point of view, based on evidence
- Analyze the basic fundamentals of Traditional Chinese Medicine (TCM)
- Identify all the points to be treated according to TCM
- Establish an appropriate methodology for an acupuncture treatment approach
- Justify the selection of each technique and/or acupuncture
- Analyze the characteristics of proprioceptive elastic taping.
- Define proprioceptive elastic taping application techniques
- Identify in which cases to apply the proprioceptive elastic bandage



Objectives | 11 tech



Specific Objectives

Module 1. Manual Therapy

- Analyze different types of passive kinesitherapy and joint mobilizations
- Develop the methodology of massage and its applications
- Examine existing stretches in horses and their applications
- Develop myofascial therapy techniques and their influence on the horse
- Define what "Trigger Points" are and their consequences
- Establish which are the existing treatments of trigger points and their execution
- Analyze joint manipulative techniques and application methodology

Module 2. Electrophysical Agents in Equine Physiotherapy

- Analyze the use of analgesic electrotherapy and muscle stimulation, its application, scientific basis, indications and contraindications
- Identify possible applications of percutaneous electrolysis, as well as its scientific basis, indications and contraindications
- Evaluate the clinical use of diathermy and its application in the horse
- Develop knowledge on the clinical use of therapeutic lasers
- Determine the relationship of dose to power, frequency and penetration for effective and safe laser treatment.
- Define the uses of shock waves in veterinary medicine and their application in different pathologies
- Propose different protocols for the application of electrophysical agents

Module 3. Complementary Methods: Neuromuscular Bandage and Acupuncture

- Define the most important aspects of TCM at the clinical level
- Analyze the effect of acupuncture at the clinical level
- Specifically evaluate the different meridians in horses
- Compile information on the advantages and disadvantages of available acupuncture
- Analyze the response obtained in the pretreatment scan
- Justify the selection of acupuncture points in reference to the response to the pretreatment
- * Propose a work methodology for horses with musculoskeletal problems
- Analyze the mechanisms of action of proprioceptive bandaging
- Develop proprioceptive elastic bandaging application techniques
- Identify neuromuscular bandaging techniques according to the diagnosis
- Develop the integration of bandaging techniques and exercise in rehabilitation




03 Course Management

The program includes in its teaching staff leading experts in Equine Rehabilitation who bring to this training the experience of their work. They are world-renowned professionals from different countries with proven theoretical and practical professional experience.

Our teaching team is the most complete and successful in the educational panorama"

tech 14 | Course Management

Management



Dr. Hernández Fernández, Tatiana

- PhD in Veterinary Medicine from the UCM
- Diploma in Physiotherapy at the URJC
- Degree in Veterinary Medicine from the UCM
- Professor at the Complutense University of Madrid of: Postgraduate Diploma in Equine Physiotherapy and Rehabilitation, Postgraduate Diploma in Bases of Animal Rehabilitation and Physiotherapy, Postgraduate Diploma in Physiotherapy and Rehabilitation of Small Animals, Training Diploma in Podiatry and Shoeing
- · Resident in the area of Equidae at the Clinical Veterinary Hospital of the UCM
- Practical experience of more than 500 hours in hospitals, sports centers, primary care centers and human physical therapy clinics
- More than 10 years working as a specialist in rehabilitation and physiotherapy

Course Management | 15 tech

Professors

Ms. Álvarez González, Carlota

- Degree in Veterinary Medicine from Alfonso X El Sabio University
- Certified in Acupuncture and Traditional Chinese Veterinary Medicine by the Chi Institute of Europe
- Veterinarian member of the clinical service of Traditional Chinese Veterinary Medicine of the Chi Institute of Europe (CHIVETs)
- Veterinarian in charge of the Holistic Medicine service of the Villalba Veterinary Hospital (Veterinarea)
- Holistic Medicine Outpatient Service since 2010
- Specialist in animal physiotherapy in Fisioveterinaria
- Member of the WATCVM (World Association of Traditional Chinese Veterinary Medicine) and AVEE (Association of Equine Veterinarians)

Ms. Castellanos Alonso, María

- Degree in Veterinary Medicine from the University of Santiago de Compostela
- Postgraduate Diploma in Equine Clinic from the Autonomous University of Barcelona.
- * Resident in the Equine Area of the UCM Veterinary Clinical Hospital
- Outpatient Clinical Veterinary and Equine Reproduction from 2017
- Member of the veterinary team of Compluvet S.L., performing inspection in races and anti-doping control in different racetracks nationwide since 2018
- Clinical veterinarian forming part of José Manuel Romero Guzmáns team.
- Veterinary in National and International Conferences
- Member of AVEE (Association of Veterinary Specialists in Equidae)

Ms. Dreyer, Cristina

- Degree in Veterinary Medicine from the ULPGC
- Internship in Sports Medicine and Lameness, at the Lameness Referral Center, NWEP, North West Equine Performance, in Oregon, USA.
- Postgraduate Diploma in Equine Science by the Veterinary University in Edinburgh
- Postgraduate Diploma in Bases of Physiotherapy and Animal Rehabilitation from the UCM
- Postgraduate Diploma in Equine Physiotherapy and Rehabilitation from the UCM
- Veterinary Chiropractic for IAVC International Academy of Veterinary Chiropractic
- Veterinary Acupuncture for IVAS International Veterinary Acupuncture Society
- Applied Kinesiology and Veterinary Holistic by EMVI and the Spanish Association of Kinesiology
- Spanish Certificate in Equine Clinic
- Practical clinical experience of more than 1000 hours in several European and American Referral Hospitals
- Clinical Manager for two years of the Equine Department at the Los Molinos Large Animal Clinic, Madrid
- More than 10 years as veterinarian of the Sotogrande International Polo Tournament
- More than 10 years working as a self-employed Clinical Veterinarian

tech 16 | Course Management

Ms. Millares Ramirez, Esther M.

- Degree in Veterinary Medicine from the Alfonso X El Sabio University from Madrid
- Master's Degree in Veterinary Science from the University of Montreal, Canada
- Certified Veterinary Acupuncturist (CVA) by the Chi Institute of Florida, USA
- Certified in the application of Kinesiotaping (muscle taping) in equidae by EquiTape in California, USA
- Participation in the teaching and development of clinical weeks for students at the University of California, Davis, USA
- Equine Sports Medicine Service, University of California, Davis, USA (2015-2017)
- Equine Ambulatory Medicine Service, University of California, Davis, USA (2017-2018)
- Teacher in CPD courses for veterinarians in the field of equine traumatology.
- Teacher in Master's Degree in Physiotherapy at the Complutense University of Madrid
- Specialized Equine Sports Medicine and Rehabilitation Service (August 2008-present)

Dr. Cruz Madorrán, Antonio

- Professor of Equine Surgery
- Department of Orthopedics and Equine Surgery
- Equine surgeon, Justus-Liebig University, University of Giessen, Giessen, Germany
- Specialists in Equine Anesthesia and Surgery of recognized prestige.
- Diplomate of the American and European Colleges of Veterinary Surgery (ACVS, ECVS) and Veterinary Anesthesiology (ACVA, ECVA).
- Author of the book: Manual de técnicas quirúrgicas y anestésicas en la clínica equina. (Manual of Surgical Techniques and Anesthesia in the Equine Clinic) 2012





Course Management | 17 tech

Ms. Boado Lama, Ana

- Graduated from the Complutense University of Madrid
- Internship at the Animal Health Trust, Newmarket
- Residency in Orthopedics at the University of Edinburgh, UK.
- Certificate in Equine Surgery (Orthopedics) from the Royal College of Veterinary Surgeons, Uk.
- Advanced Practitioner of Equine Surgery (Orth) (RCVS)
- Diploma in Sports Medicine and Rehabilitation (American and European)
- Member of the British Veterinary Association (BEVA) and the Spanish Association of Equine
- Speaker at international and national congresses and courses
- Teacher during residency fourth and fifth year students at the University of Edinburgh and postgraduate Master's students

04 Structure and Content

S. A

The structure of the content has been designed by the best professionals in the Equine Rehabilitation sector, with extensive experience and recognized prestige in the profession, backed by the volume of cases reviewed, studied, and diagnosed, and with extensive knowledge of new technologies applied.

We have the most complete and up-to-date academic program in the market. We strive for excellence and for you to achieve it too"

tech 20 | Structure and Content

Module 1. Manual Therapy

- 1.1. Introduction to Manual Therapy and Kinesiotherapy
 - 1.1.1. Definition of Manual Therapy and Kinesiotherapy
 - 1.1.2. Types of Kinesiotherapy
 - 1.1.3. Technical Aspects
 - 1.1.4. Horse Application
- 1.2. Joint Mobilizations of the Extremities
 - 1.2.1. Mobilization of the Distal Portion of the Forelimb
 - 1.2.2. Mobilization of the Proximal Portion of the Forelimb
 - 1.2.3. Mobilization of the Distal Portion of the Forelimb
 - 1.2.4. Mobilization of the Proximal Portion of the Forelimb
- 1.3. Joint Mobilizations of the Axial Skeleton
 - 1.3.1. TMJ Mobilization
 - 1.3.2. Cervical Mobilization
 - 1.3.3. Thoracolumbar Mobilization
 - 1.3.4. Lumbosacral Mobilization
 - 1.3.5. Sacroiliac Mobilization
 - 1.3.6. Tail Mobilization
- 1.4. Musculoskeletal Stretching
 - 1.4.1. Introduction
 - 1.4.2. Types of Musculoskeletal Stretching
 - 1.4.3. Osteoarticular Postures
 - 1.4.4. Forelimb Stretches
 - 1.4.5. Hind Limb Stretches
 - 1.4.6. Axial Structure Stretching
 - 1.4.7. Horse Application
- 1.5. Massage Therapy
 - 1.5.1. Introduction and Types of Massage Therapy
 - 1.5.2. Massage Therapy Techniques
 - 1.5.3. Massage Effects and Applications
 - 1.5.4. Horse Application

- 1.6. Myofascial Manual Therapy
 - 1.6.1. Introduction, Concept of Fascia and Fascial System in the Horse
 - 1.6.2. Techniques of Myofascial Therapy
 - 1.6.3. Horse Application
- 1.7. Trigger Points: Definition and Implications
 - 1.7.1. Definition and Classification of Trigger Points
 - 1.7.2. Effects and Characteristics of Trigger Points
 - 1.7.3. Origin and Causes of Trigger Points
 - 1.7.4. Implications of Chronic Pain
 - 1.7.5. Implications of Myofascial Pain in Sports
- 1.8. Trigger Point Treatment
 - 1.8.1. Manual Techniques
 - 1.8.2. Dry Needling
 - 1.8.3. Cryotherapy and Application of Electro-Physical Agents
 - 1.8.4. Horse Application
- 1.9. Manipulative Therapy I
 - 1.9.1. Introduction
 - 1.9.2. Terminology.
 - 1.9.2.1. Joint Locking or Fixation
 - 1.9.2.2. Handling and Adjustment
 - 1.9.2.3. Joint Range of Motion (ROM)
 - 1.9.3. Description of the Manual Handling Technique 1.9.3.1. Hand Posture
 - 1.9.3.2. Body Posture
 - 1.9.3.3. Description of Settings
 - 1.9.4. Security Considerations
 - 1.9.5. Sacropelvic Area
 - 1.9.5.1. Sacro
 - 1.9.5.2. Pelvis
 - 1.9.6. Lumbar Region



Structure and Content | 21 tech

1.10. Manipulative Therapy II

- 1.10.1. Thoracic Region
 - 1.10.1.1. Thoracic Region
 - 1.10.1.2. Rib Region
 - 1.10.2.Head and Cervical Region1.10.2.1. Atlanto-Occipital and Atlanto-Axial Region
 - 1.10.2.2. Lower Cervicals
 - 1.10.2.3. Temporomandibular Joint TMJ
 - 1.10.3. Extremities 1.10.3.1. Forelimbs
 - 1.10.3.1.1. Scapula 1.10.3.1.2 Shoulder
 - 1.10.3.1.3. Carpus

Module 2. Electrophysical Agents in Equine Physiotherapy

- 2.1. Electrotherapy
 - 2.1.1. Physiological Basis of Electrostimulation
 - 2.1.2. Electrotherapy Parameters
 - 2.1.3. Electrotherapy Classification
 - 2.1.4. Equipment
 - 2.1.5. Precautions
 - 2.1.6. General Contraindications to Electrotherapy
- 2.2. Analgesic Electrotherapy
 - 2.2.1. Therapeutic Effects of Electricity
 - 2.2.2. TENS
 - 2.2.2.1. Endorphin TENS
 - 2.2.2.2. Conventional TENS
 - 2.2.2.3. BURST type TENS
 - 2.2.2.4. Modulated TENS
 - 2.2.2.5. Invasive TENS
 - 2.2.3. Other Types of Analgesic Electrotherapy
 - 2.2.4. Precautions and Contraindications

tech 22 | Structure and Content

2.3. Muscle Electrostimulation

- 2.3.1. Preliminary Considerations
- 2.3.2. Electrostimulation Parameters
- 2.3.3. Effects of Electrostimulation on Musculature
- 2.3.4. Stimulation in Denervated Muscle
- 2.3.5. Horse Application
- 2.3.6. Precautions and Contraindications
- 2.4. Interferential Currents and Other Currents of Clinical Interest
 - 2.4.1. Interferential Currents
 - 2.4.2. Diadynamic Currents
 - 2.4.3. Russian Currents
 - 2.4.4. Other Currents That the Equine Physiotherapist Should Know About
- 2.5. Microcurrents, Iontophoresis and Magnetotherapy
 - 2.5.1. Microcurrents
 - 2.5.2. Iontophoresis
 - 2.5.3. Magnetotherapy
- 2.6. Percutaneous Electrolysis
 - 2.6.1. Physiological Fundamentals and Scientific Basis
 - 2.6.2. Procedure and Methodology
 - 2.6.3. Applications in Equine Sports Medicine
 - 2.6.4. Precautions and Contraindications
- 2.7. Diathermy
 - 2.7.1. Therapeutic Effects of Heat
 - 2.7.2. Types of Diathermy
 - 2.7.3. Radiofrequency Diathermy or Tecartherapy
 - 2.7.4. Indications and Horse Application
 - 2.7.5. Precautions and Contraindications
- 2.8. Ultrasound
 - 2.8.1. Definition, Physiological Basis and Therapeutic Effects
 - 2.8.2. Ultrasound Types and Parameter Selection
 - 2.8.3. Indications and Horse Application
 - 2.8.4. Precautions and Contraindications

- 2.9. Laser
 - 2.9.1. Concept of Photobiomodulation, Physical and Biological Basis
 - 2.9.2. Laser Types
 - 2.9.3. Physiological Effects
 - 2.9.4. Indications and Horse Application
 - 2.9.5. Precautions and Contraindications
- 2.10. Shock Waves
 - 2.10.1. Definition, Physiological Fundamentals and Scientific Basis
 - 2.10.2. Indications and Horse Application
 - 2.10.3. Precautions and Contraindications

Module 3. Complementary Methods: Neuromuscular Bandage and

Acupuncture

- 3.1. Proprioceptive Elastic Bandage (Neuromuscular or Kinesiotape)
 - 3.1.1. Introduction and History
 - 3.1.2. Description and Characteristics
 - 3.1.3. Physiological Basis
 - 3.1.4. Types of Applications
- 3.2. Application Techniques I: General Considerations and Muscular Techniques
 - 3.2.1. General Application Considerations and Animal Specific Considerations
 - 3.2.2. Effects on the Muscular System
 - 3.2.3. Muscular Techniques
- 3.3. Application Techniques II: Tendinoligament and Fasciales Techniques
 - 3.3.1. Effects on the Tendinoligamentous System
 - 3.3.2. Tendinoligament Techniques
 - 3.3.3. Effects on the Fascial System
 - 3.3.4. Fascial Techniques
- 3.4. Application Techniques III: Lymphatic Techniques
 - 3.4.1. Lymphatic System
 - 3.4.2. Effects on the Lymphatic System
 - 3.4.3. Lymphatic Techniques

Structure and Content | 23 tech

- 3.5. Incorporation of Proprioceptive Elastic Taping in the Rehabilitation Program
 - 3.5.1. Integration of Exercise and Taping Techniques
 - 3.5.2. Precautions and Contraindications
 - 3.5.3. Regulation of Sporting Events
 - 3.5.4. Scientific Evidence for the Use of Bandaging
- 3.6. Acupuncture and Traditional Chinese Medicine (TCM) Bases
 - 3.6.1. Definition and Historical Background of Acupuncture
 - 3.6.2. Scientific Foundations of Acupuncture
 - 3.6.2.1. 24 Hour Clock
 - 3.6.2.1.1. Physiological Mechanisms and Their Effects
 - 3.6.2.1.2. Basic Theories of TCM
- 3.7. Acupuncture Points and Meridians
 - 3.7.1. The Meridian System
 - 3.7.2. Acupuncture Points in Horses
 - 3.7.3. General Rules of Acupuncture
- 3.8. Acupuncture Techniques
 - 3.8.1. Dry Needling
 - 3.8.2. Electroacupuncture
 - 3.8.3. Aquapuncture
 - 3.8.4. Other Techniques of Acupuncture
- 3.9. Pre-treatment Diagnosis
 - 3.9.1. How to Make a Diagnosis According to Veterinary TCM
 - 3.9.2. Four Diagnostic Methods
 - 3.9.3. Inspection
 - 3.9.4. Perception of Body Sounds and Smells
 - 3.9.5. Research
 - 3.9.6. Palpitation
 - 3.9.7. General Physical Examination and Pre-treatment Scanning in Horses

- 3.10. Acupuncture in Horses
 - 3.10.1. Acupuncture Point Selection Based on a Conventional Diagnosis
 - 3.10.2. Orthopedic Problems
 - 3.10.3. Musculoskeletal Pain
 - 3.10.4. Neurological Problems
 - 3.10.5. Respiratory Problems
 - 3.10.6. Other Pathologies



05 **Methodology**

This academic program offers students a different way of learning. Our methodology uses a cyclical learning approach: **Relearning.**

This teaching system is used, for example, in the most prestigious medical schools in the world, and major publications such as the **New England Journal of Medicine** have considered it to be one of the most effective.

Discover Relearning, a system that abandons conventional linear learning, to take you through cyclical teaching systems: a way of learning that has proven to be extremely effective, especially in subjects that require memorization"

tech 26 | Methodology

At TECH we use the Case Method

What should a professional do in a given situation? Throughout the program, students will face multiple simulated clinical cases, based on real patients, in which they will have to do research, establish hypotheses, and ultimately resolve the situation. There is an abundance of scientific evidence on the effectiveness of the method. Physiotherapists/kinesiologists learn better, faster, and more sustainably over time.

With TECH you will experience a way of learning that is shaking the foundations of traditional universities around the world.



According to Dr. Gérvas, the clinical case is the annotated presentation of a patient, or group of patients, which becomes a "case", an example or model that illustrates some peculiar clinical component, either because of its teaching power or because of its uniqueness or rarity. It is essential that the case is based on current professional life, trying to recreate the real conditions of professional physiotherapy practice.

Did you know that this method was developed in 1912, at Harvard, for law students? The case method consisted of presenting students with real-life, complex situations for them to make decisions and justify their decisions on how to solve them. In 1924, Harvard adopted it as a standard teaching method"

The effectiveness of the method is justified by four fundamental achievements:

1. Physiotherapists/kinesiologists who follow this method not only grasp concepts, but also develop their mental capacity, by evaluating real situations and applying their knowledge.

2. The learning process has a clear focus on practical skills that allow the physiotherapist/kinesiologist to better integrate into the real world.

3. Ideas and concepts are understood more efficiently, given that the example situations are based on real-life.

 Students like to feel that the effort they put into their studies is worthwhile. This then translates into a greater interest in learning and more time dedicated to working on the course.



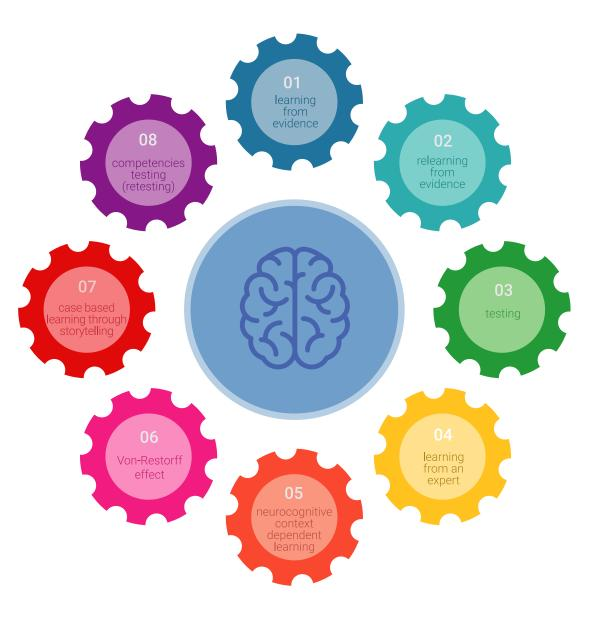
tech 28 | Methodology

Relearning Methodology

At TECH we enhance the case method with the best 100% online teaching methodology available: Relearning.

This university is the first in the world to combine the study of clinical cases with a 100% online learning system based on repetition, combining a minimum of 8 different elements in each lesson, a real revolution with respect to the mere study and analysis of cases.

The physiotherapist/kinesiologist will learn through real cases and by solving complex situations in simulated learning environments. These simulations are developed using state-of-the-art software to facilitate immersive learning.



Methodology | 29 tech

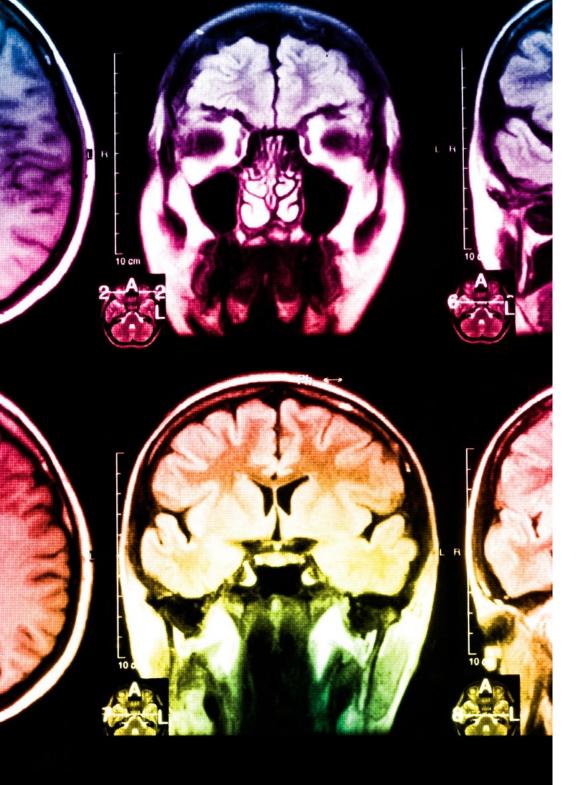
At the forefront of world teaching, the Relearning method has managed to improve the overall satisfaction levels of professionals who complete their studies, with respect to the quality indicators of the best online university (Columbia University).

With this methodology we trained more than 65,000 physiotherapists/kinesiologists with unprecedented success in all clinical specialties, regardless of the workload. Our pedagogical methodology is developed in a highly competitive environment, with a university student body with a strong socioeconomic profile and an average age of 43.5 years old.

Relearning will allow you to learn with less effort and better performance, involving you more in your training, developing a critical mindset, defending arguments, and contrasting opinions: a direct equation for success.

In our program, learning is not a linear process, but rather a spiral (learn, unlearn, forget, and re-learn). Therefore, we combine each of these elements concentrically.

The overall score obtained by our learning system is 8.01, according to the highest international standards.



tech 30 | Methodology

This program offers the best educational material, prepared with professionals in mind:



Study Material

All teaching material is produced by the specialists who teach the course, specifically for the course, so that the teaching content is really specific and precise.

20%

15%

3%

15%

These contents are then applied to the audiovisual format, to create the TECH online working method. All this, with the latest techniques that offer high quality pieces in each and every one of the materials that are made available to the student.



Physiotherapy Techniques and Procedures on Video

TECH brings students closer to the latest techniques, the latest educational advances and to the forefront of current Physiotherapy techniques and procedures. All of this in direct contact with students and explained in detail so as to aid their assimilation and understanding. And best of all, you can watch them as many times as you want.



Interactive Summaries

The TECH team presents the contents attractively and dynamically in multimedia lessons that include audio, videos, images, diagrams, and concept maps in order to reinforce knowledge.

This unique multimedia content presentation training system was awarded by Microsoft as a "European Success Story".



Additional Reading

Recent articles, consensus documents and international guidelines, among others. In TECH's virtual library, students will have access to everything they need to complete their course.

Methodology | 31 tech



Expert-Led Case Studies and Case Analysis

Effective learning ought to be contextual. Therefore, TECH presents real cases in which the expert will guide students, focusing on and solving the different situations: a clear and direct way to achieve the highest degree of understanding.



Testing & Retesting

Classes

We periodically evaluate and re-evaluate students' knowledge throughout the program, through assessment and self-assessment activities and exercises, so that they can see how they are achieving their goals.

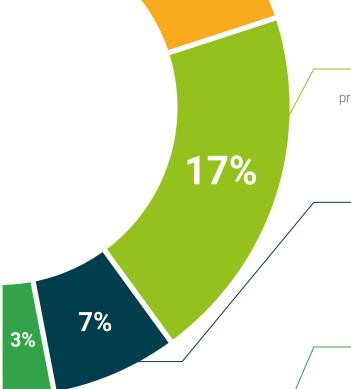


There is scientific evidence on the usefulness of learning by observing experts. The system known as Learning from an Expert strengthens knowledge and memory, and generates confidence in future difficult decisions.



Quick Action Guides

TECH offers the most relevant contents of the course in the form of worksheets or quick action guides. A synthetic, practical, and effective way to help students progress in their learning.



20%

06 **Certificate**

The Postgraduate Diploma in Equine Rehabilitation Therapeutics guarantees students, in addition to the most rigorous and up-to-date education, access to Postgraduate Diploma issued by TECH Technological University.



Successfully complete this program and receive your university qualification without having to travel or fill out laborious paperwork"

tech 34 | Certificate

This **Postgraduate Diploma in Equine Rehabilitation Therapeutics** contains the most complete and up-to-date scientific program on the market.

After the student has passed the assessments, they will receive their corresponding **Postgraduate Diploma** issued by **TECH Technological University** via tracked delivery*.

The certificate issued by **TECH Technological University** will reflect the qualification obtained in the Postgraduate Diploma, and meets the requirements commonly demanded by labor exchanges, competitive examinations, and professional career evaluation committees.

Title: Postgraduate Diploma in Equine Rehabilitation Therapeutics

Official N° of hours: 450 h.



technological university Postgraduate Diploma Equine Rehabilitation Therapeutics » Modality: online » Duration: 6 months » Certificate: TECH Technological University » Dedication: 16h/week » Schedule: at your own pace

» Exams: online

Postgraduate Diploma Equine Rehabilitation Therapeutics

