



Microbiota and Intestinal Dysbiosis

» Modality: online

» Duration: 6 weeks

» Certificate: TECH Technological University

» Dedication: 16h/week

» Schedule: at your own pace

» Exams: online

Website: www.techtitute.com/pk/physiotherapy/postgraduate-certificate/microbiota-intestinal-dysbiosis

Index

> 06 Certificate

> > p. 28





tech 06 | Presentation

Numerous pieces of scientific evidence have implicated the intestinal microbiome and its metabolic potential in various pathological conditions in recent years, giving rise to new therapeutic strategies to control and regulate this ecosystem. The study of this ecosystem is a field of rapid scientific progress, and it is universally accepted that in order to achieve an adequate state of health it is also necessary to have a "healthy" microbiota.

The human microbiota undergoes changes as a consequence of the influence of multiple factors such as diet, lifestyle, pharmacological treatments, generating alterations in this bacterial ecosystem and the abnormal interaction that the organism could have with it. It can be related to certain processes such as: allergies, acute and chronic intestinal diseases, obesity and metabolic syndrome, neurological diseases, dermatitis and other alterations in the dermis, and even some types of cancer.

This Postgraduate Certificate in Microbiota and Intestinal Dysbiosis focuses on providing physiotherapists with the necessary information on issues related to the Intestinal Microbiota, paying special attention to those cases in which Dysbiosis occurs and the problems related to them.

In the same way, the use of Probiotics and Prebiotics and the growing market launch of new products with very specific strains for problems and diseases of the intestinal tract will also be addressed. All this content will enable physiotherapy professionals to be prepared to offer effective solutions to patients with this type of pathology, knowing how to guide them so that they can recover and maintain their Intestinal Microbiota and, consequently, a good state of health.

This **Postgraduate Certificate in Microbiota and Intestinal Dysbiosis** contains the most complete and up-to-date scientific program on the market. The most important features of the program include:

- Development of practical cases presented by experts in Intestinal Microbiota
- The graphic, schematic, and practical contents with which they are created provide scientific and practical information on the disciplines that are essential for professional practice
- New developments on Intestinal Microbiota
- It contains practical exercises where the self-evaluation process can be carried out to improve learning
- With special emphasis on innovative methodologies in Intestinal Microbiota
- All of this will be complemented by theoretical lessons, questions to the expert, debate forums on controversial topics, and individual reflection assignments
- Content that is accessible from any fixed or portable device with an Internet connection



TECH provides you with the latest knowledge on Intestinal Microbiota so that you can become a successful physiotherapist"



This Postgraduate Certificate is the best investment you can make when selecting a refresher program because it will allow you to be trained in simulated environments that will prepare you to practice in real situations"

The teaching staff of the program include professionals from the field of medicine and physiotherapy, who contribute the experience of their work to this program, in addition to recognized specialists from reference societies and prestigious universities.

The multimedia content, developed with the latest educational technology, will provide the professional with situated and contextual learning, i.e., a simulated environment that will provide immersive training programmed to train in real situations.

This program is designed around Problem-Based Learning, whereby the professional must try to solve the different professional practice situations that arise throughout the program. For this purpose, the professional will be assisted by an innovative interactive video system created by renowned and experienced experts in Microbiota.

The Postgraduate Certificate will open the doors to a horizon of knowledge about Intestinal Microbiota and Dysbiosis, and will allow you to position yourself as a successful physiotherapist.

This 100% online Postgraduate Certificate will allow you to combine your studies with your professional work while increasing your knowledge in this field.







tech 10 | Objectives



General Objectives

- This Postgraduate Certificate meets a need of today's society, a quality and up-to-date training that allows the use of microbiological therapy as a preventive or therapeutic tool for the maintenance of health.
- Offer a complete and broad vision of the current situation in the area of the Intestinal Microbiota, in its broadest sense, the importance of the balance of this microbiota as a direct effect on our health, with the multiple factors that influence it positively and negatively.
- Argue with the backing of scientific evidence how the microbiota is in a privileged position based on its interaction with many non-digestive pathologies, those of autoimmune nature or its relationship with immune system dysregulation, disease prevention and as a support to other medical treatments.
- Promote work strategies based on the integral approach of the patient as a reference model, not only focusing on the symptomatology of the specific pathology, but also looking at its interaction with the microbiota and how it may be influencing it.
- Encourage professional stimulation through continuous education and research







Specific Objectives

- Know in depth what Intestinal Dysbiosis is
- Analyze the consequences of Intestinal Dysbiosis
- Know the relationship of intestinal dysbiosis with other types of immunological, metabolic, neurological and gastric disorders
- Understand the consequences of the alteration of the intestinal ecosystem and its relationship with Functional Digestive Disorders
- Know the composition of the Intestinal Microbiota in the different stages of life
- Know how to apply the techniques of quantitative analysis of microorganisms in feces
- Delve into current studies on Intestinal Microbiota



Highly specialized goals in a program that has been created to train the best physiotherapy professionals in Microbiota and Intestinal Dysbiosis"







tech 14 | Course Management

Management



Ms. Fernández Montalvo, María Ángeles

- Degree in Biochemistry from the University of Valencia
- Specialist Degree in Nutrition, Dietetics and Diet Therapy
- Expert in Microbiological Food Analysis
- Expert in Nutrition, Food, and Cancer. Prevention and Treatment
- · Expert in Vegetarian, Clinical, and Sports Nutrition
- Specialist in food intolerances and the study of the intestinal microbiota
- Numerous courses on Intestinal Microbiota, methods of analysis and applications
- Diploma in Natural and Orthomolecular Medicine
- Expert in the current use of Nutricosmetics and Nutraceuticals in general.
- Expert in point-of-sale management in Pharmacies and Parapharmacies.
- Member of the Spanish Society of Probiotics and Prebiotics (SEPyP).
- Member of the Spanish Society of Dietetics (SEDCA
- Member of the Spanish Society of Nutrition (SEÑ).

Professors

Dr. Lombó Burgos, Felipe

- Doctor in Biology from the University of Oviedo
- Professor at the university.

Dr. López López, Aranzazu

- Ph.D. in Biological Sciences
- Researcher in oral microbiology at FISABIO foundation
- Public Health Research Center of Valencia

Dr. Méndez García, Celia

- Doctorate in Microbiology from the University of Oviedo.
- Research at Novartis Laboratories (Boston)

Dr. Gonzalez Rodríguez, Silvia Pilar

- PhD in Medicine and Surgery from the University of Alcalá de Henares. Gynecology Specialist.
- Medical Subdirector, Research Coordinator and Clinical Chief of the Menopause and Osteoporosis Unit at the Velázquez Medical Cabinet (Madrid)

Dr. Álvarez García, Verónica

- Degree in Medicine
- Digestive system specialist at the Central Hospital of Asturias (HUCA).

Dr. Solís Sánchez, Gonzalo

- Neonatologist at the Hospital Universitario Central de Asturias (HUCA)
- Researcher, Associate Professor of the University of Oviedo

Dr. Suárez Rodríguez, Marta

- Neonatologist of the Central University Hospital of Asturias (HUCA)
- Researcher and Professor of the Master's Degree in Primary Care and the Master's Degree in Critical Care Nursing at the University of Oviedo and other various training courses

Dr. Díaz Martín, Juan José

- Pediatric gastroenterologist at the Central Hospital of Asturias (HUCA)
- Member of the Spanish Society of Pediatric Gastroenterology, Hepatology and Nutrition.
- Associate Professor of Pediatrics at the University of Oviedo

Dr. Fernández Madera, Juan José

- Degree in Medicine
- Specialist in Allergology and Clinical Immunology
- Specialist in Sports Medicine





tech 18 | Structure and Content

Module 1. Gut Microbiota II. Intestinal Dysbiosis

- 1.1. What is Intestinal Dysbiosis? Consequences
- 2.1. Intestinal Barrier. Physiology. Function. Intestinal Permeability and Hyperpermeability. Relationship between Intestinal Dysbiosis and Intestinal Hyperpermeability
- 3.1. Relationship of Intestinal Dysbiosis and Other Types of Disorders: Immunological, Metabolic, Neurological and Gastric (Helicobacter Pylori)
- 4.1. Consequences of the Alteration of the Intestinal Ecosystem and its Relationship to Functional Digestive Disorders
 - 4.1.1. Inflammatory Bowel Disease IBD
 - 4.1.2. Chronic Inflammatory Bowel Diseases: Crohn's Disease. Ulcerative Colitis
 - 4.1.3. Irritable Bowel Syndrome (IBS) and Diverticulitis
 - 4.1.4. Intestinal Motility Disorders. Diarrhea. Diarrhea Caused by Clostridium Difficile. Constipation
 - 4.1.5. Digestive Disorders and Nutrient Malabsorption Problems: Carbohydrates, Proteins, and Fats
 - 4.1.6. Markers of Intestinal Inflammation: Calprotectin. Eosinophil Cationic Protein (ECP). Lactoferrin. Lysozyme.
 - 4.1.7. Leaky Gut Syndrome. Permeability Markers: Alpha-1 Antitrypsin. Zonulin. *Tight* Junctions and their Main Function.
 - 4.1.7.1. Alteration of the Intestinal Ecosystem and its Relationship with Intestinal Infections
 - 4.1.7.1.1. Viral Intestinal Infections
 - 4.1.7.1.2. Bacterial Intestinal Infections
 - 4.1.7.1.3. Intestinal Infections due to Parasites
- 5.1. Fungal Intestinal Infections. Intestinal Candidiasis.





Structure and Content | 19 tech

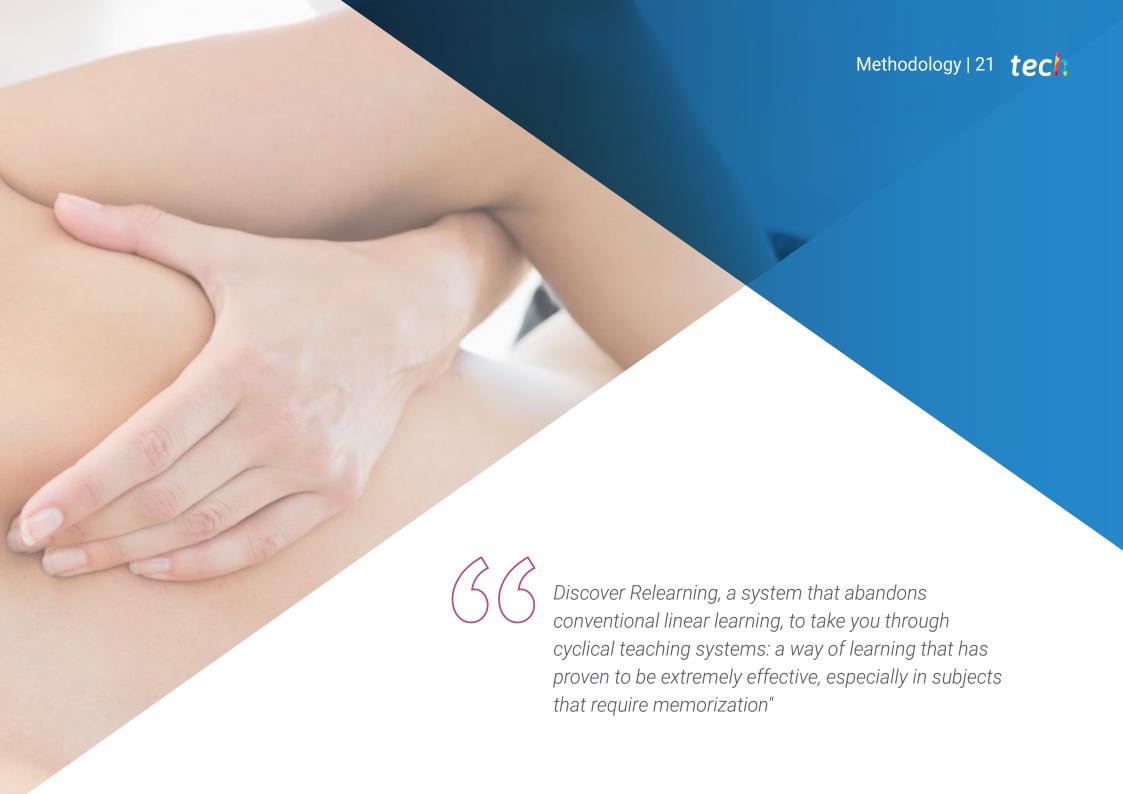
- 6.1. Composition of the Intestinal Microbiota in the Different Stages of Life
 - 6.1.1. Variation in Gut Microbiota Composition from the Neonatal-Early Childhood Stage to Adolescence. "Unstable Period"
 - 6.1.2. Composition of the Intestinal Microbiota in Adulthood. "Stable Period"
 - 6.1.3. Gut Microbiota Composition in the Elderly "Unstable Stage" Aging and Microbiota
- 7.1. Nutritional Modulation of Intestinal Dysbiosis and Hyperpermeability: Glutamine, Zinc, Vitamins, Probiotics, Prebiotics
- 8.1. Techniques for Quantitative Analysis of Microorganisms in Feces
- 9.1. Current Lines of Research





This academic program offers students a different way of learning. Our methodology uses a cyclical learning approach: **Relearning.**

This teaching system is used, for example, in the most prestigious medical schools in the world, and major publications such as the **New England Journal of Medicine** have considered it to be one of the most effective.

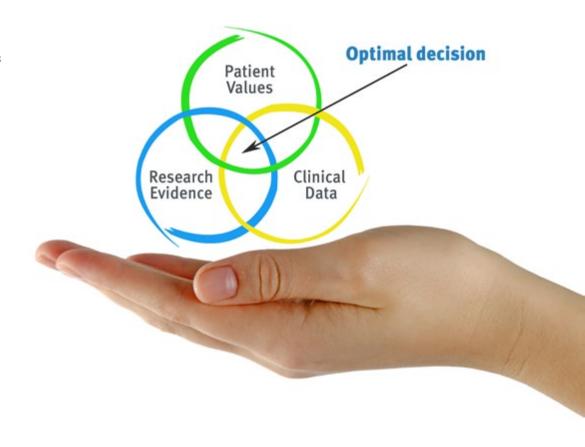


tech 22 | Methodology

At TECH we use the Case Method

What should a professional do in a given situation? Throughout the program, students will face multiple simulated clinical cases, based on real patients, in which they will have to do research, establish hypotheses, and ultimately resolve the situation. There is an abundance of scientific evidence on the effectiveness of the method. Physiotherapists/kinesiologists learn better, faster, and more sustainably over time.

With TECH you will experience a way of learning that is shaking the foundations of traditional universities around the world.



According to Dr. Gérvas, the clinical case is the annotated presentation of a patient, or group of patients, which becomes a "case", an example or model that illustrates some peculiar clinical component, either because of its teaching power or because of its uniqueness or rarity. It is essential that the case is based on current professional life, trying to recreate the real conditions of professional physiotherapy practice.



Did you know that this method was developed in 1912, at Harvard, for law students? The case method consisted of presenting students with real-life, complex situations for them to make decisions and justify their decisions on how to solve them. In 1924, Harvard adopted it as a standard teaching method"

The effectiveness of the method is justified by four fundamental achievements:

- 1. Physiotherapists/kinesiologists who follow this method not only grasp concepts, but also develop their mental capacity, by evaluating real situations and applying their knowledge.
- 2. The learning process has a clear focus on practical skills that allow the physiotherapist/kinesiologist to better integrate into the real world.
- 3. Ideas and concepts are understood more efficiently, given that the example situations are based on real-life.
- **4.** Students like to feel that the effort they put into their studies is worthwhile. This then translates into a greater interest in learning and more time dedicated to working on the course.






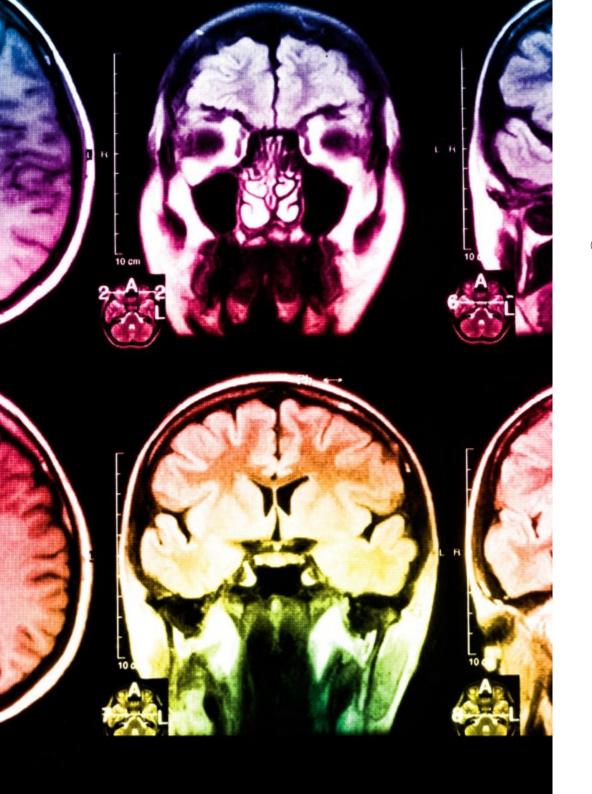
Relearning Methodology

At TECH we enhance the case method with the best 100% online teaching methodology available: Relearning.

This university is the first in the world to combine the study of clinical cases with a 100% online learning system based on repetition, combining a minimum of 8 different elements in each lesson, a real revolution with respect to the mere study and analysis of cases.

The physiotherapist/kinesiologist will learn through real cases and by solving complex situations in simulated learning environments. These simulations are developed using state-of-the-art software to facilitate immersive learning.





Methodology | 25 tech

At the forefront of world teaching, the Relearning method has managed to improve the overall satisfaction levels of professionals who complete their studies, with respect to the quality indicators of the best online university (Columbia University).

With this methodology we trained more than 65,000 physiotherapists/kinesiologists with unprecedented success in all clinical specialties, regardless of the workload. Our pedagogical methodology is developed in a highly competitive environment, with a university student body with a strong socioeconomic profile and an average age of 43.5 years old.

Relearning will allow you to learn with less effort and better performance, involving you more in your training, developing a critical mindset, defending arguments, and contrasting opinions: a direct equation for success.

In our program, learning is not a linear process, but rather a spiral (learn, unlearn, forget, and re-learn). Therefore, we combine each of these elements concentrically.

The overall score obtained by our learning system is 8.01, according to the highest international standards.

tech 26 | Methodology

This program offers the best educational material, prepared with professionals in mind:



Study Material

All teaching material is produced by the specialists who teach the course, specifically for the course, so that the teaching content is really specific and precise.

These contents are then applied to the audiovisual format, to create the TECH online working method. All this, with the latest techniques that offer high quality pieces in each and every one of the materials that are made available to the student.



Physiotherapy Techniques and Procedures on Video

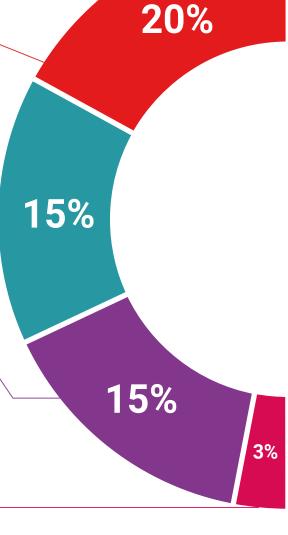
TECH brings students closer to the latest techniques, the latest educational advances and to the forefront of current Physiotherapy techniques and procedures. All of this in direct contact with students and explained in detail so as to aid their assimilation and understanding. And best of all, you can watch them as many times as you want.



Interactive Summaries

The TECH team presents the contents attractively and dynamically in multimedia lessons that include audio, videos, images, diagrams, and concept maps in order to reinforce knowledge.

This unique multimedia content presentation training system was awarded by Microsoft as a "European Success Story".





Additional Reading

Recent articles, consensus documents and international guidelines, among others. In TECH's virtual library, students will have access to everything they need to complete their course.



Effective learning ought to be contextual. Therefore, TECH presents real cases in which the expert will guide students, focusing on and solving the different situations: a clear and direct way to achieve the highest degree of understanding.



Testing & Retesting

We periodically evaluate and re-evaluate students' knowledge throughout the program, through assessment and self-assessment activities and exercises, so that they can see how they are achieving their goals.



Classes

There is scientific evidence on the usefulness of learning by observing experts.

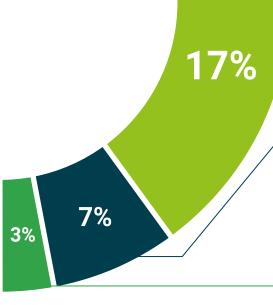
The system known as Learning from an Expert strengthens knowledge and memory, and generates confidence in future difficult decisions.



Quick Action Guides

TECH offers the most relevant contents of the course in the form of worksheets or quick action guides. A synthetic, practical, and effective way to help students progress in their learning.





20%





tech 30 | Certificate

This **Postgraduate Certificate in Microbiota and Intestinal Dysbiosis** contains the most complete and up-to-date scientific program on the market.

After the student has passed the assessments, they will receive their corresponding **Postgraduate Certificate** issued by **TECH Technological University** via tracked delivery*.

The certificate issued by **TECH Technological University** will reflect the qualification obtained in the Postgraduate Certificate, and meets the requirements commonly demanded by labor exchanges, competitive examinations and professional career evaluation committees.

Title: Postgraduate Certificate in Microbiota and Intestinal Dysbiosis
Official N° of Hours: 150 h.



^{*}Apostille Convention. In the event that the student wishes to have their paper certificate issued with an apostille, TECH EDUCATION will make the necessary arrangements to obtain it, at an additional cost.

health

guarantee

technological
university

Postgraduate Certificate Microbiota and

Intestinal Dysbiosis

- » Modality: online
- » Duration: 6 weeks
- » Certificate: TECH Technological University
- » Dedication: 16h/week
- » Schedule: at your own pace
- » Exams: online

