



Approach to Upper and Lower Extremity Pathology

» Modality: online

» Duration: 6 weeks

» Certificate: TECH Global University

» Credits: 6 ECTS

» Schedule: at your own pace

» Exams: online

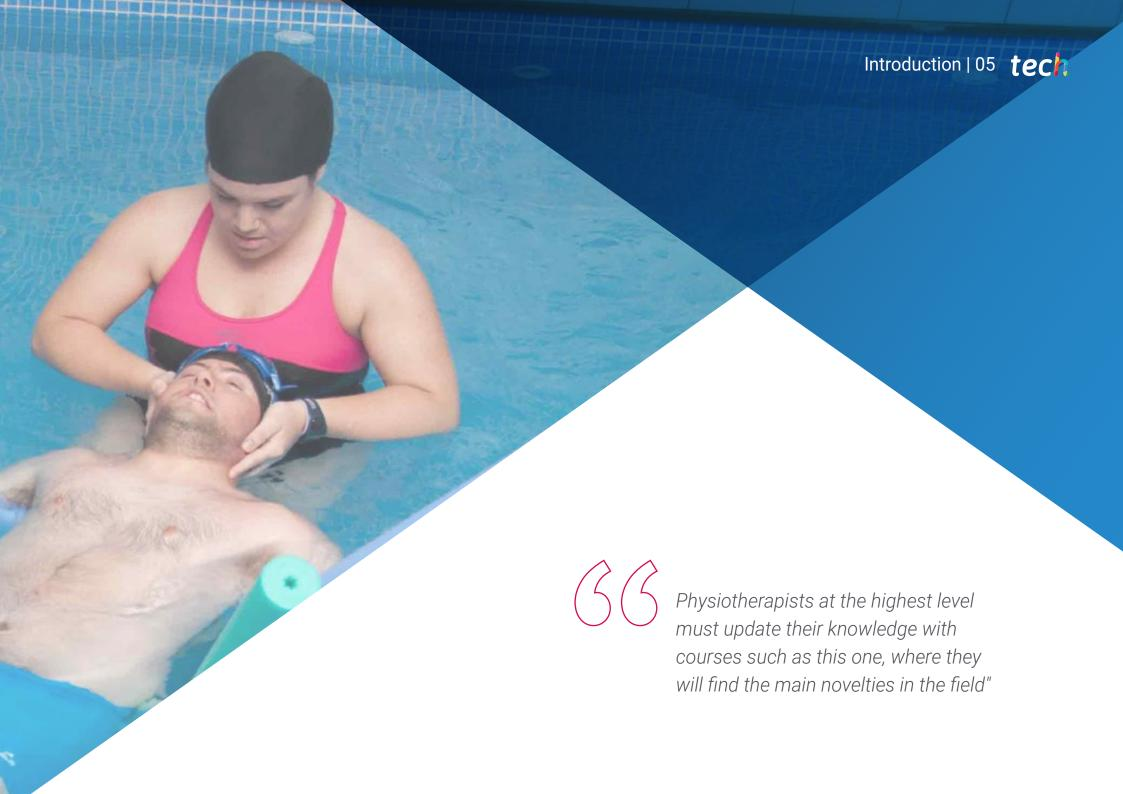
Website: www.techtitute.com/us/physiotherapy/postgraduate-certificate/approach-upper-lower-extremity-pathology

# Index

 $\begin{array}{c|c} \textbf{O1} & \textbf{O2} \\ \underline{\textbf{Introduction}} & \underline{\textbf{Objectives}} \\ \hline & p. 4 & \\ \hline \end{array}$ 

> 06 Certificate





# tech 06 | Introduction

Water is a medium that, due to its characteristics, offers the opportunity to work in a more favorable environment. Its properties suggest a very broad field of action, and there are many patients who can benefit from this work methodology. Patients describe the sensation of being able to perform elements of work that, out of the water, seem more complex to perform.

The aquatic environment offers an interesting variability in these proposals, but it is necessary to master the characteristics of the environment to know how to use it and not oversaturate and overstimulate the patient. This Postgraduate Certificate offers a very broad insight into the key elements of a successful Approach to Upper and Lower Extremity Pathology program, with an in-depth knowledge of these aspects.

The teachers who will develop the content of this Postgraduate Certificate are active professional experts who introduce the aquatic environment in the development of their recovery and prevention programs. This is why they will be able to guide, through the proposal of different clinical cases, to exemplify the aspects that provide quality work in the water.

A unique opportunity to specialize in a booming sector with this high-level education.

This Postgraduate Certificate in Approach to Upper and Lower Extremity Pathology contains the most complete and up-to-date scientific program on the market. The most important features include:

- » The development of case studies presented by experts in Approach to Upper and Lower Extremity Pathology
- » The graphic, schematic, and practical contents with which they are created, provide scientific and practical information on the disciplines that are essential for professional development
- » New developments in the Approach to Upper and Lower Extremity Pathology
- » Practical exercises where self-assessment can be used to improve learning
- » Special emphasis on innovative methodologies in Upper and Lower Extremity Pathology Approach
- » Theoretical lessons, questions to the expert, debate forums on controversial topics, and individual reflection assignments
- » Content that is accessible from any fixed or portable device with an internet connection



If you want to improve your daily practice, do not hesitate to broaden your knowledge through this Postgraduate Certificate in Approach to Upper and Lower Extremity Pathology"



This Postgraduate Certificate is the best investment you can make in the selection of a refresher program for two reasons: in addition to updating your knowledge in Approach to Upper and Lower Extremity Pathology, you will obtain a Postgraduate Certificate from TECH Global University"

Its teaching staff includes professionals belonging to the field of Approach to Upper and Lower Extremity Pathology, who bring to this education the experience of their work, as well as leading specialists from prestigious societies and universities.

Its multimedia content, developed with the latest educational technology, will allow physiotherapists situated and contextual learning, i.e. a simulated environment that will provide immersive training programmed to train for real situations.

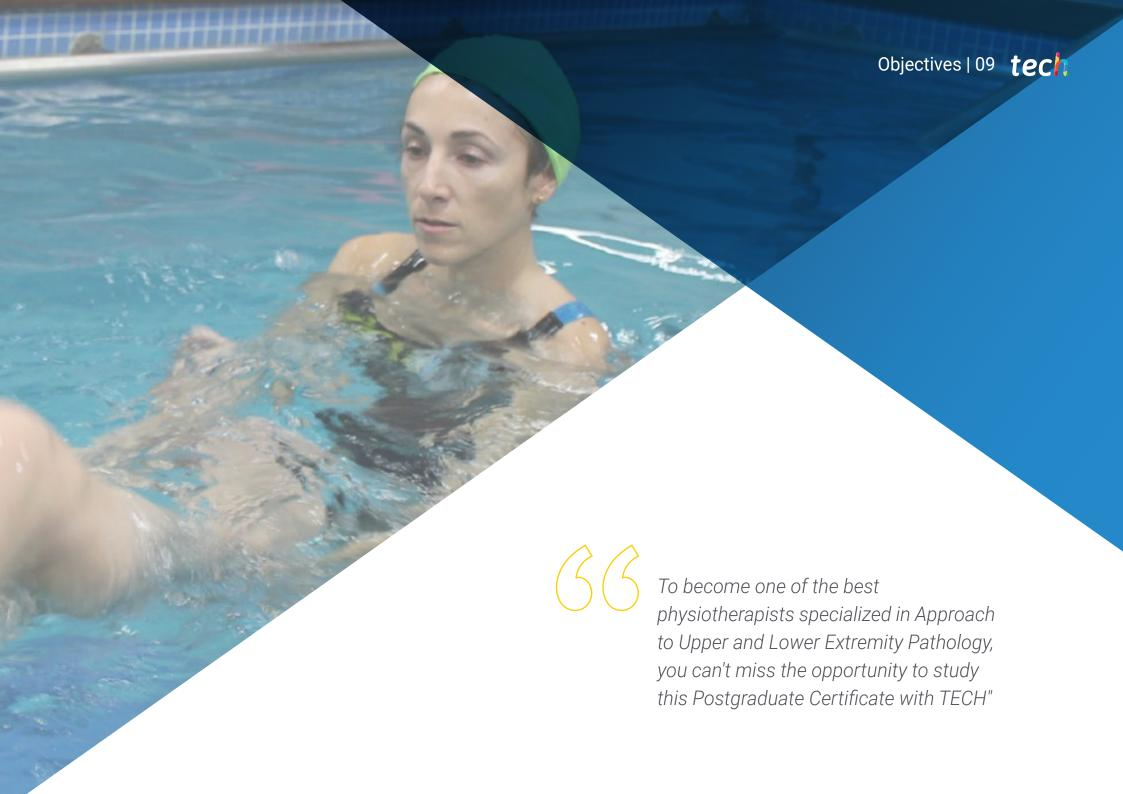
This program is designed around Problem-Based Learning, whereby the professional must try to solve the different professional practice situations that arise throughout the program. To this end, the physical therapist specializing in Approach to Upper and Lower Extremity Pathology will have the help of an innovative system of interactive videos made by recognized experts in the field of Approach to Upper and Lower Extremity Pathology and with great experience.

Use the best educational methodology to continue your education in the field of Approach to Upper and Lower Extremity Pathology.

This 100% online Postgraduate Certificate will allow you to combine your studies with your professional work while increasing your knowledge in this field.







# tech 10 | Objectives



# **General Objectives**

- » Promote the specialization of the Approach to Upper and Lower Extremity Pathology
- » Describe the basics of working in the aquatic environment
- » Establish the necessary assessment for the correct development of the programs and their subsequent re-evaluation
- » Design Approach to Upper and Lower Extremity Pathology sessions taking into account the characteristics of the different types of users





# Objectives | 11 tech



# **Specific Objectives**

- » Exemplify the different types of exercise that can be performed in the aquatic environment
- » Detail the type of work that takes place in the aquatic Physiotherapy session and the components that define it
- » Specify the necessary considerations before, during and after in-water work
- » Identify the different elements that facilitate progress when working in water
- » Apply strategies for the treatment and prevention of upper extremity pathologies
- » Apply strategies for the treatment and prevention of lower extremity pathologies





# tech 14 | Course Management

### Management



### Dr. Mur, Esther

- » PhD. In Physical Activity and Sport Sciences from the University of Barcelona
- » Official Master's Degree in Physical Activity and Sport at INEFC Barcelona, Universidad de Barcelona
- » Graduate in Physical Activity and Sport Sciences from INEFC of Barcelona
- » Postgraduate Certificate in Physiotherapy from the Blanquerna University School of Nursing and Physiotherapy (Ramon Llull University)
- » Physiotherapist on staff at the CEM Marítim (Thalassotherapy center) of the Claror Foundation
- » Coordinator of the "Aquatic Physiotherapy-UFAE" working group of the College of Physiotherapists of Catalonia
- » Lecturer at the School of Health Sciences Tecnocampus Mataró-Maresme Foundation (Pompeu Fabra University

### **Professors**

### Dr. Cirera, Eva

- » Ph.D. in Anthropology and Communication, Universitat Rovira i Virgili (URV) Tarragona
- » Instructor Course Original Nordic Walking. Marko Kantaneva
- » Seminar "Apraxia in adult patients with left hemisphere lesion" Roberta Ghedina
- » Normal Movement-Introduction to the Bobath Concept, Andrés Lloves
- » Advanced Course "Kinaesthetics in health care" Rosmarie Suter and Mercedes Fernández
- » Respiratory Physiotherapy in Pediatrics. SEFIP








# tech 18 | Structure and Content

### Module 1. Approach to Upper and Lower Extremity Pathology

- 1.1. Amplitude of Motion (AMD)
  - 1.1.1. Activate
  - 1.1.2. Passive
- 1.2. Strength
- 1.3. Proprioception
- 1.4. Central Stability
- 1.5. Applicability/Transferability of the Gesture
- 1.6. Closed and Open Kinetic Chain
  - 1.6.1. Stability-instability
  - 1.6.2. Concentric and Eccentric Work
  - 1.6.3. Depth and Progression
- 1.7. Relevant Aspects of Aquatic Physiotherapy Treatment
  - 1.7.1. Pre-session Considerations
- 1.8. Work Progression
  - 1.8.1. Phases
  - 1.8.2. Difficulty
- 1.9. Structure of the Upper Extremity Session
  - 1.9.1. Work Objectives
- 1.10. Structure of the Lower Extremity Session
  - 1.10.1. Work Objectives









This academic program offers students a different way of learning. Our methodology uses a cyclical learning approach: **Relearning.** 

This teaching system is used, for example, in the most prestigious medical schools in the world, and major publications such as the **New England Journal of Medicine** have considered it to be one of the most effective.



# tech 22 | Methodology

### At TECH we use the Case Method

What should a professional do in a given situation? Throughout the program, students will face multiple simulated clinical cases, based on real patients, in which they will have to do research, establish hypotheses, and ultimately resolve the situation. There is an abundance of scientific evidence on the effectiveness of the method. Physiotherapists/kinesiologists learn better, faster, and more sustainably over time.

With TECH you will experience a way of learning that is shaking the foundations of traditional universities around the world.



According to Dr. Gérvas, the clinical case is the annotated presentation of a patient, or group of patients, which becomes a "case", an example or model that illustrates some peculiar clinical component, either because of its teaching power or because of its uniqueness or rarity. It is essential that the case is based on current professional life, trying to recreate the real conditions of professional physiotherapy practice.



Did you know that this method was developed in 1912, at Harvard, for law students? The case method consisted of presenting students with real-life, complex situations for them to make decisions and justify their decisions on how to solve them. In 1924, Harvard adopted it as a standard teaching method"

### The effectiveness of the method is justified by four fundamental achievements:

- 1. Physiotherapists/kinesiologists who follow this method not only grasp concepts, but also develop their mental capacity, by evaluating real situations and applying their knowledge.
- 2. The learning process has a clear focus on practical skills that allow the physiotherapist/kinesiologist to better integrate into the real world.
- 3. Ideas and concepts are understood more efficiently, given that the example situations are based on real-life.
- **4.** Students like to feel that the effort they put into their studies is worthwhile. This then translates into a greater interest in learning and more time dedicated to working on the course.





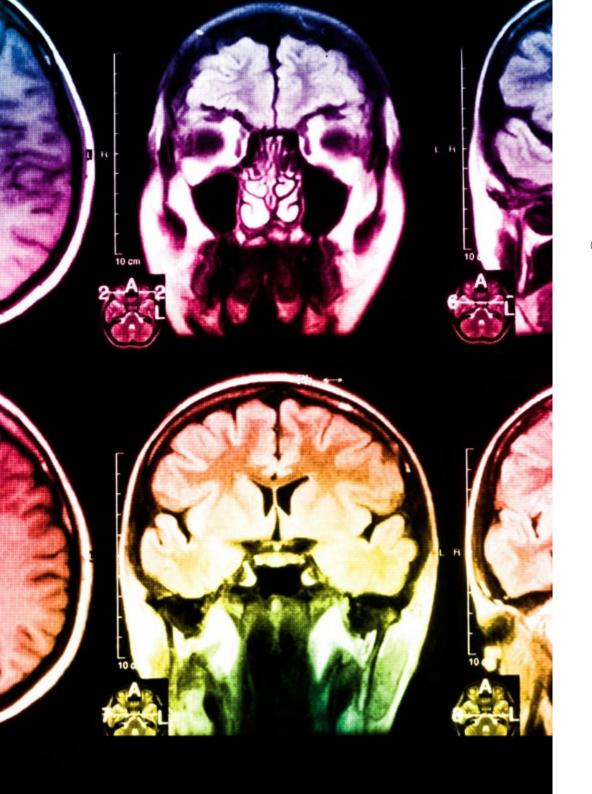
### Relearning Methodology

At TECH we enhance the case method with the best 100% online teaching methodology available: Relearning.

This university is the first in the world to combine the study of clinical cases with a 100% online learning system based on repetition, combining a minimum of 8 different elements in each lesson, a real revolution with respect to the mere study and analysis of cases.

The physiotherapist/kinesiologist will learn through real cases and by solving complex situations in simulated learning environments. These simulations are developed using state-of-the-art software to facilitate immersive learning.





## Methodology | 25 tech

At the forefront of world teaching, the Relearning method has managed to improve the overall satisfaction levels of professionals who complete their studies, with respect to the quality indicators of the best online university (Columbia University).

With this methodology we trained more than 65,000 physiotherapists/kinesiologists with unprecedented success in all clinical specialties, regardless of the workload. Our pedagogical methodology is developed in a highly competitive environment, with a university student body with a strong socioeconomic profile and an average age of 43.5 years old.

Relearning will allow you to learn with less effort and better performance, involving you more in your training, developing a critical mindset, defending arguments, and contrasting opinions: a direct equation for success.

In our program, learning is not a linear process, but rather a spiral (learn, unlearn, forget, and re-learn). Therefore, we combine each of these elements concentrically.

The overall score obtained by our learning system is 8.01, according to the highest international standards.

# tech 26 | Methodology

This program offers the best educational material, prepared with professionals in mind:



### **Study Material**

All teaching material is produced by the specialists who teach the course, specifically for the course, so that the teaching content is really specific and precise.

These contents are then applied to the audiovisual format, to create the TECH online working method. All this, with the latest techniques that offer high quality pieces in each and every one of the materials that are made available to the student.



### **Physiotherapy Techniques and Procedures on Video**

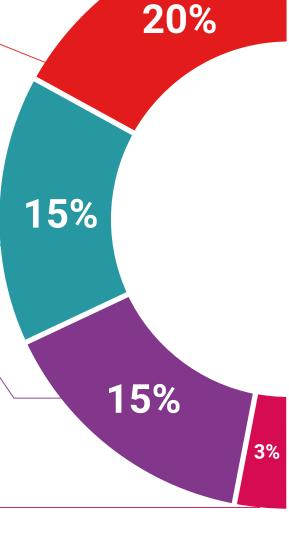
TECH brings students closer to the latest techniques, the latest educational advances and to the forefront of current Physiotherapy techniques and procedures. All of this in direct contact with students and explained in detail so as to aid their assimilation and understanding. And best of all, you can watch them as many times as you want.



### **Interactive Summaries**

The TECH team presents the contents attractively and dynamically in multimedia lessons that include audio, videos, images, diagrams, and concept maps in order to reinforce knowledge.

This unique multimedia content presentation training system was awarded by Microsoft as a "European Success Story".





### **Additional Reading**

Recent articles, consensus documents and international guidelines, among others. In TECH's virtual library, students will have access to everything they need to complete their course.



Effective learning ought to be contextual. Therefore, TECH presents real cases in which the expert will guide students, focusing on and solving the different situations: a clear and direct way to achieve the highest degree of understanding.



### **Testing & Retesting**

We periodically evaluate and re-evaluate students' knowledge throughout the program, through assessment and self-assessment activities and exercises, so that they can see how they are achieving their goals.



### Classes

There is scientific evidence on the usefulness of learning by observing experts.

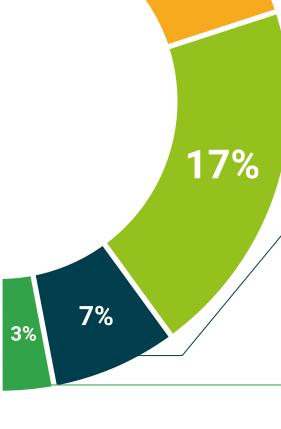
The system known as Learning from an Expert strengthens knowledge and memory, and generates confidence in future difficult decisions.



### **Quick Action Guides**

TECH offers the most relevant contents of the course in the form of worksheets or quick action guides. A synthetic, practical, and effective way to help students progress in their learning.





20%





# tech 30 | Certificate

This program will allow you to obtain your **Postgraduate Certificate in Approach to Upper and Lower Extremity Pathology** endorsed by **TECH Global University**, the world's largest online university.

**TECH Global University** is an official European University publicly recognized by the Government of Andorra (*official bulletin*). Andorra is part of the European Higher Education Area (EHEA) since 2003. The EHEA is an initiative promoted by the European Union that aims to organize the international training framework and harmonize the higher education systems of the member countries of this space. The project promotes common values, the implementation of collaborative tools and strengthening its quality assurance mechanisms to enhance collaboration and mobility among students, researchers and academics.

This **TECH Global University** title is a European program of continuing education and professional updating that guarantees the acquisition of competencies in its area of knowledge, providing a high curricular value to the student who completes the program.

Title: Postgraduate Certificate in Approach to Upper and Lower Extremity Pathology

Modality: online

Duration: 6 weeks

Accreditation: 6 ECTS



Mr./Ms. \_\_\_\_\_\_ with identification document \_\_\_\_\_ has successfully passed and obtained the title of:

### Postgraduate Certificate in Approach to Upper and Lower Extremity Pathology

This is a program of 180 hours of duration equivalent to 6 ECTS, with a start date of dd/mm/yyyy and an end date of dd/mm/yyyy.

TECH Global University is a university officially recognized by the Government of Andorra on the 31st of January of 2024, which belongs to the European Higher Education Area (EHEA).

In Andorra la Vella, on the 28th of February of 2024



<sup>\*</sup>Apostille Convention. In the event that the student wishes to have their paper diploma issued with an apostille, TECH Global University will make the necessary arrangements to obtain it, at an additional cost.

# health people information flags are the deathing feeding feeding technology community tech global university

# Postgraduate Certificate

Approach to Upper and Lower Extremity Pathology

- » Modality: online
- » Duration: 6 weeks
- » Certificate: TECH Global University
- » Credits: 6 ECTS
- » Schedule: at your own pace
- » Exams: online

