



Hybrid Professional Master's Degree

Electrotherapy in Physiotherapy

Modality: Hybrid (Online + Clinical Internship)

Duration: 12 months

Certificate: TECH Global University

60 + 4 ECTS Credits

We bsite: www.techtitute.com/us/physiotherapy/hybrid-professional-master-degree/hybrid-professional-electrotherapy-physiotherapy.

Index

02 03 Why Study this Hybrid Introduction Objectives Skills Professional Master's Degree? p. 4 p. 8 p. 12 p. 16 05 06 **Course Management Clinical Internship Educational Plan** p. 20 p. 26 p. 40 80 Methodology Where Can I Do the Clinical Certificate Internship? p. 46 p. 54 p. 62





tech 06 | Introduction

At present, there are constant scientific and sanitary discoveries and advances that improve existing treatments and techniques. In the field of physiotherapy new procedures are being incorporated into this professional practice and one of the most important is electrotherapy, which is a very useful tool in addressing various injuries and pathologies.

It is therefore advisable to specialize in this area in order to be able to offer patients the most advanced techniques with which to heal all types of locomotor system disorders within the scope of physiotherapy. This Hybrid Professional Master's Degree in Electrotherapy in Physiotherapy is the perfect Certificate to deepen in this area and get an update of knowledge and skills that make professionals are updated on all developments in this field.

In addition, this program has a special feature that makes it unique and very valuable. In addition to its specialized syllabus, taught online, it offers a practical and face-to-face stay in a prestigious institution specialized in electrotherapy for physiotherapists. This stay lasts 3 weeks and follows an intensive schedule from Monday to Friday, 8 hours a day. In this way, students will be able to receive continuous education that will help them improve their skills as physiotherapy professionals.

Therefore, thanks to the combination of innovative and novel theoretical contents and a practical stay in a high-level institution, it is guaranteed that the students of this program will acquire everything they need to perform in their practices with all the guarantees. This way they will be able to increase their reputation as professionals, having access to new patients who will want to enjoy the new services they will be able to offer them in the field of electrotherapy.

This **Hybrid Professional Master's Degree in Electrotherapy in Physiotherapy** contains the most complete and updated scientific program on the market, with the most outstanding features:

- Development of more than 100 clinical cases presented by physiotherapy professionals specialized in electrotherapy
- The graphic, schematic, and practical contents with which they are created, provide scientific and practical information on the disciplines that are essential for professional practice
- An algorithm-based interactive learning system for decision-making in the clinical situations presented throughout course
- Practical clinical guides on approaching different pathologies
- With a special emphasis on evidence-based physical therapy and research methodologies in this field
- All of this will be complemented by theoretical lessons, questions to the expert, debate forums on controversial topics, and individual reflection assignments
- Availability of content from any fixed or portable device with an Internet connection
- In addition, you will be able to perform a clinical internship in one of the best hospitals in the world



Introduction | 07 tech



You will be a great specialist in electrotherapy thanks to the on-site stay offered by this Certificate. Don't miss this opportunity and enroll now"

In this Professional Master's Degree proposal, of professional nature and blended learning modality, the program is intended to update physiotherapy professionals who require a high level of qualification. Contents are based on latest scientific evidence, and oriented in a didactic way to integrate theoretical knowledge of the physiotherapy's practice, and theoretical-practical elements will facilitate updating of knowledge and will allow decision making in patient management.

Thanks to its multimedia content developed with latest educational technology, they will allow physiotherapy professionals a situated and contextual learning, that is to say, a simulated environment that will provide an immersive learning programmed to train in real situations. This program's design is based on Problem Based Learning, by means of which the student must try to solve different professional practice situations that will be presented throughout the program. For this purpose, the student will be assisted by an innovative interactive video system created by renowned experts.

This Hybrid Professional Master's Degree will allow you to update your skills and offer the best services to your patients.

You will get new patients thanks to your mastery of the electrotherapy technique.







tech 10 | Why Study this Hybrid Professional Master's Degree?

1. Updating from the latest technology available

The use of lasers, infrared radiation and magnetotherapy equipment is included in the discipline covered by this Certificate. Upon completion of this program, your students will holistically manage all of these tools and easily determine which one fits each patient's needs.

2. Gaining In-Depth Knowledge from the Experience of Top Specialists

This program, defined by a theoretical phase and an on-site practical phase, brings together the best professionals in the field of Electrotherapy in Physiotherapy. With his personalized guidance, the student will quickly and flexibly master the most comprehensive dynamics, protocols and working methods in this sector.

3. Entering into first class Physiotherapist environments

Based on a careful selection, TECH has identified clinical and therapeutic institutions of high prestige. These centers, which have the most advanced technological equipment and updated personnel, will open their doors to students who wish to expand their practical knowledge by directly dealing with real cases.





Why Study this Hybrid Professional Master's Degree? | 11 tech

4. Combining the Best Theory with State-of-the-Art Practice

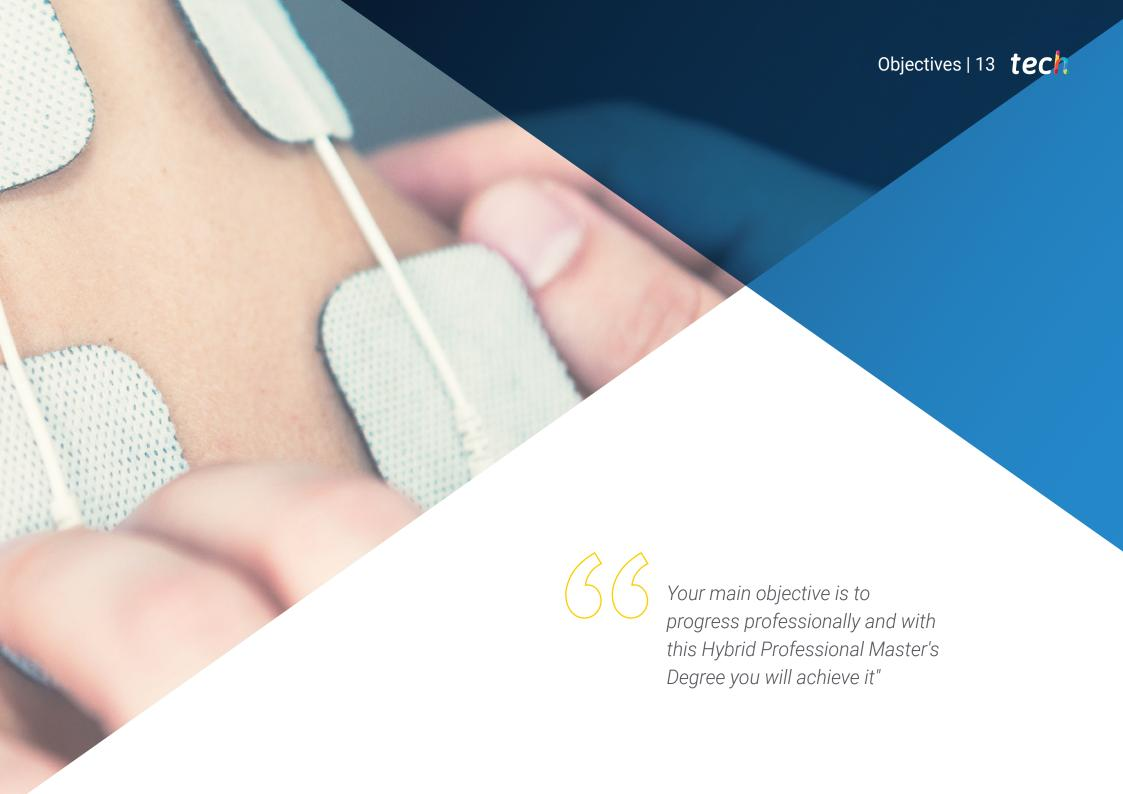
Unlike other programs in the educational market, TECH's Hybrid Professional Master's Degree perfectly combines theoretical education with practical professional qualification. For this purpose, it is supported by a 3-week intensive on-site stay in highly renowned institutions for the application of electrotherapies.

5. Expanding the Boundaries of Knowledge

TECH is aware of the need to prepare its students to meet universal criteria for physiotherapeutic intervention. For this reason, it has invited centers located in different latitudes to take part in this Certificate. This way, students will choose the on-site institution that best suits their location and interests.







tech 14 | Objectives



General Objective

• The general objectives of this program are to provide the Physiotherapy professionals who take it with the necessary knowledge to use Electrotherapy as a method of healing and rehabilitation, as well as to expand the range of action of the students in their professional environment thanks to the new tools acquired



This refresher program will give you everything you need to stay on top of the latest developments in physiotherapy"



Specific Objectives

Module 1. High Frequency Electrotherapy

- To update your knowledge of Electrotherapy in the field of rehabilitation of patients with neurological pathology
- To renew the concepts about the physiology of Electrotherapy in the neuromusculoskeletal patient

Module 2. Ultrasound Therapy in Physiotherapy

- To identify current and developing therapeutic possibilities in the field of neuromusculoskeletal rehabilitation
- To update the knowledge of nociceptive transmission and its modulation mechanisms by physical means

Module 3. Other Electromagnetic Fields

- To know muscle contraction and its rehabilitation by physical means, applying electrotherapy as the main agent
- To master the rehabilitation of neurological injury and its rehabilitation by means of electrotherapeutic agents

Module 4. General Principles of Electrotherapy

- To learn about new applications of electromagnetic agents in rehabilitation of neurological patients
- To understand the scope of new invasive electrotherapy applications for pain modulation

Module 5. Electrostimulation for Muscle Strengthening

- To broaden the knowledge of new applications of invasive electrotherapy for tissue regeneration
- To determine new high frequency applications in the rehabilitation of neuromusculoskeletal pathologies

Module 6. Electrostimulation in the Neurological Patient

- To expand knowledge of new ultrasound therapy applications in rehabilitation of neuromusculoskeletal pathologies
- To identify new applications of laser electromagnetic radiation in rehabilitation of neuromusculoskeletal pathologies

Module 7. Electrotherapy and Analgesia

- To broaden the knowledge of new applications of Electrotherapy in the rehabilitation of urogynecological pathologies
- To deepen about electrotherapy in the field of rehabilitation of patients with musculoskeletal pathology

Module 8. Transcutaneous Electrical Nerve Stimulation (TENS)

- To analyze Transcutaneous Electrical Stimulation (TENS)
- To know the analgesic effects of high frequency TENS

Module 9. Interferential Currents

- To identify the main effects of high frequency
- To discover the latest high-frequency applications

Module 10. Invasive Treatment in Electrotherapy

- To describe the dry needling technique
- To understand the importance of postpuncture effects

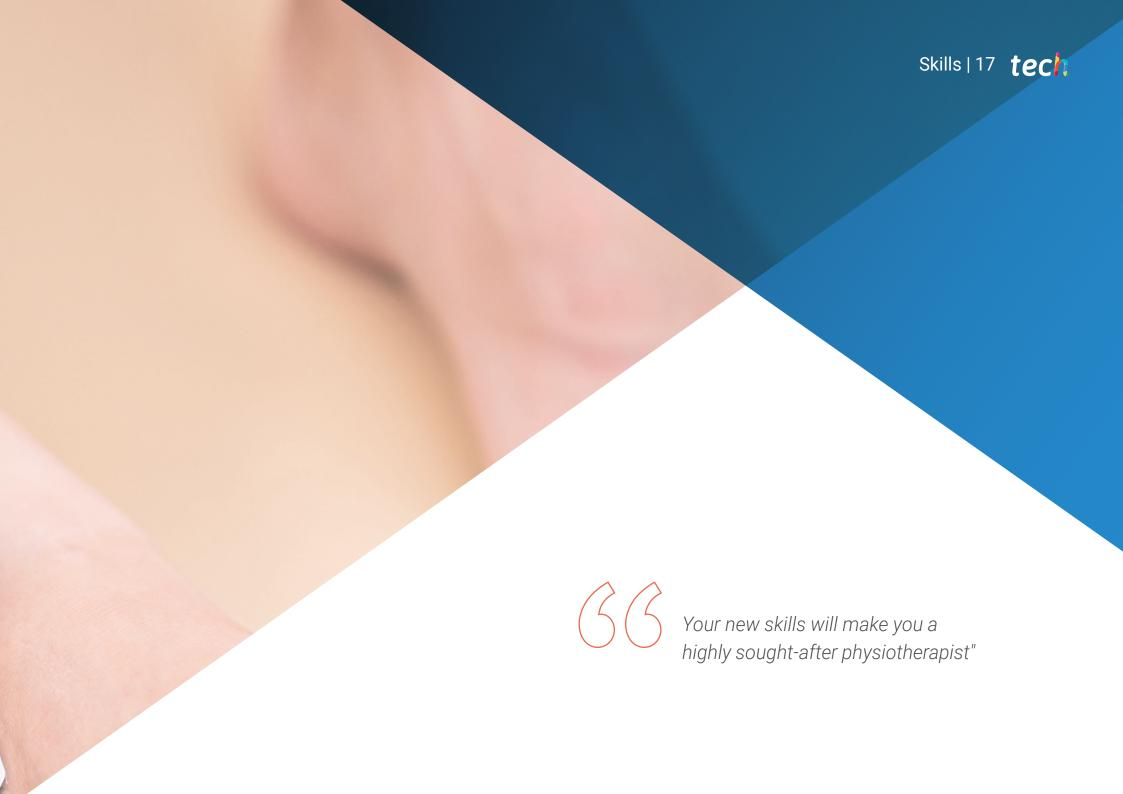
Module 11. Magnetotherapy in Physiotherapy

- To deepen the therapeutic effects of magnetotherapy
- To identify the clinical applications of magnetotherapy

Module 12. Non-Invasive Brain Stimulation

- To master the stimulation protocols
- To understand the therapeutic applications of non-invasive brain stimulation





tech 18 | Skills

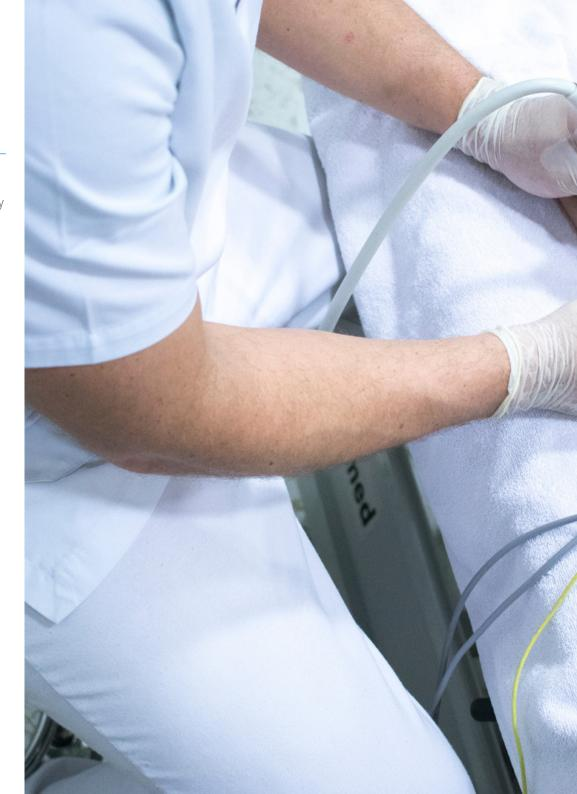


General Skills

- Understand the different forms of application of electrotherapy in the field of physiotherapy
- Integrate into professional practice the different techniques in the area of electrotherapy
- Apply the knowledge acquired during the development of the program in professional practice. Apply the knowledge acquired during the development of the program in Communication Management practice
- Provide a basis or opportunity for originality in the development and/or application of ideas, often in a research context



You will combine theory and professional practice through a demanding and rewarding educational approach"







Specific Skills

- Know the physical bases of the different types of electrotherapy used in rehabilitation
- Master the physiological fundamentals of each type of current
- understand the therapeutic effects of each type of current
- Apply in a practical Shape each type of current in different pathologies
- Refresh the main concepts of each type of current
- Incorporate new technologies into daily practice, knowing their advances, limitations and future potential





Management



Ms. Sanz Sánchez, Marta

- Physiotherapy Supervisor at the Hospital Universitario 12 de Octubre
- Graduate in Physiotherapy from the School of Nursing and Physiotherapy of the University of Comillas
- Degree in Physiotherapy from the School of Nursing and Physiotherapy of the University of Alcalá de Henares
- Associate Professor at the Complutense University of Madrid



Mr. Hernández, Leonardo

- Supervisor of the Rehabilitation Department of the Hospital Universitario 12 de Octubre
- Physiotherapist at the University Hospital of Guadalajara
- Postgraduate Certificate in Physiotherapy from the European University of Madrid
- Degree in Physiotherapy from Comillas Pontifical University
- Master's Degree in Osteopathy Escuela Universitaria Gimbernat

Management



Dr. León Hernández, Jose Vicente

- Expert Physiotherapist in the Study and Pain Treatment and Manual Therapy
- Doctorate in Physiotherapy from the Rey Juan Carlos Universit
- Master's Degree in the Study and Treatment of Pain from the Rey Juan Carlos University
- · Degree in Chemical Sciences from the Complutense University of Madrid, specializing in Biochemistry
- Diploma in Physiotherapy from the Alfonso X el Sabio University
- · Member and training coordinator at the Institute of Neuroscience and Movement Sciences

Professors

Mr. Suso Martí, Luis

- Physiotherapist
- Researcher at the Institute for Neurosciences and Movement Sciences
- Contributor to the popular science magazine NeuroRhab News
- Physiotherapy Degree: University of Valencia
- Doctorate, Autonomous University of Madrid
- Degree in Psychology. Open University of Catalonia
- Master's Degree in "Advanced Physiotherapy in Pain Management"

Ms. Merayo Fernández, Lucía

- Expert Physiotherapist in Pain Treatment
- Physiotherapist in the Navarra Health Service
- Physiotherapist. Doctor San Martin Ambulatory
- Degree in Physiotherapy
- Professional Master's Degree in Advanced Physiotherapy in Musculoskeletal Pain Management


tech 24 | Course Management

Dr. Cuenca - Martínez, Ferrán

- Expert Physiotherapist in Pain Treatment
- Physiotherapist at FisioCranioClinic
- Physiotherapist at the Institute of Functional Rehabilitation La Salle
- * Researcher at the Centro Superior de Estudios Universitarios CSEU La Salle
- Researcher at EXINH Research Group
- Researcher in Motion in Brans Research Group of the Institute of Neuroscience and Movement Sciences (INCIMOV)
- * Editor-in-Chief of The Journal of Move and Therapeutic Science
- Editor and publisher of NeuroRehab News magazine
- * Author of Multiple articles Scientific in national and international journals
- PhD in Medicine and Surgery from the Autonomous University of Madrid.
- Graduate in Physiotherapy from University of Valencia
- Professional Master's Degree in Advanced Physiotherapy in the Treatment of Pain by UAM

Mr. Losana Ferrer, Alejandro

- Clinical Physiotherapist and New Rehabilitation Technologies Trainer at Rebiotex
- Physiotherapist at Clínica CEMTRO
- Professional Master's Degree in Advanced Physiotherapy in Musculoskeletal Pain Management
- Expert in Neuroorthopedic Manual Therapy
- Higher University Education in Therapeutic Exercise and Invasive Physiotherapy for Musculoskeletal Pain
- Graduate in Physiotherapy at La Salle



Dr. Gurdiel Álvarez, Francisco

- Physiotherapist at Powerexplosive
- Physiotherapist at Clínica Fisad
- Physiotherapist for Sociedad Deportiva Ponferradina
- * D. in Health Sciences from the Universidad Rey Juan Carlos, Spain
- Degree in Physiotherapy by the University of Leon
- Degree in Psychology from UNED
- Professional Master's Degree in Advanced Physiotherapy in Treatment of Musculoskeletal Pain from the Universidad Autónoma de Madrid.
- Expert in Orthopedic Manual Therapy and Myofascial Pain Syndrome by the Universidad Europea

Mr. Izquierdo García, Juan

- Physiotherapist of the Cardiac Rehabilitation Unit at the Hospital Universitario 12 de Octubre
- Postgraduate Certificate in Physiotherapy from the Universidad Rey Juan Carlos
- University Specialist in Heart Failure by the University of Murcia.
- Master's Degree in Health Care Management from Universidad Atlántico Medio
- Postgraduate Diploma in Manual Therapy in Muscular and Neuromeningeal Tissue by the Universidad Rey Juan Carlos
- Member of: Physiotherapist of the Cardiac Rehabilitation Unit at the Hospital Universitario 12 de Octubre

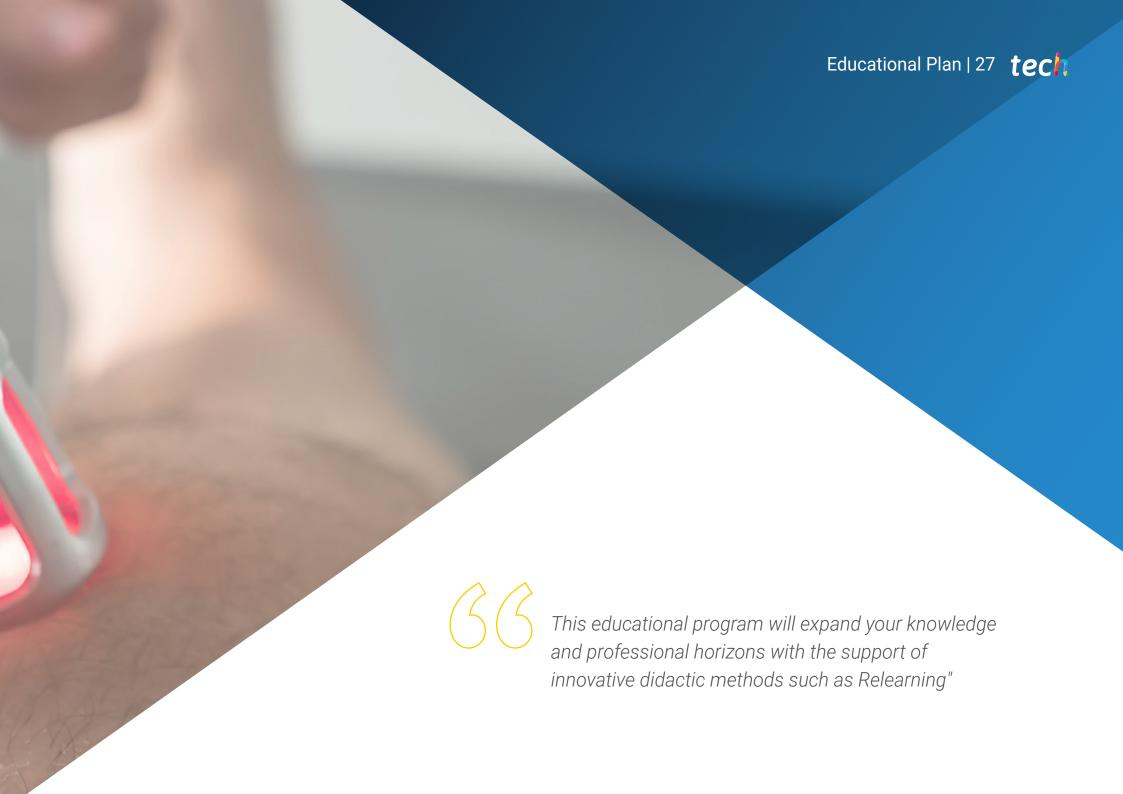
Mr. Román Moraleda, Carlos

- Physiotherapist at the 12 de Octubre University Hospital
- Physiotherapist at the Paseo Imperial Health Center and at the Primary Care Service of the Hospital Universitario La Paz
- Primary at La Paz University Hospital
- Specialist in the Lymphatic Drainage Unit at the Hospital Universitario La Paz
- Physiotherapist at the "José Villarreal" Day Care Center, Madrid
- Postgraduate Diploma in Manual Lymphatic Drainage by the European University of Madrid
- Professional Master's Degree in Osteopathy (Eur. Ost DO). Francisco de Vitoria University-School of Osteopathy. FBEO



With the help of the teachers of this Certificate, you will become an expert in the use of the most updated and complex technologies for the application of Electrotherapies in patients with physiotherapeutic needs"





tech 28 | Educational Plan

Module 1. High Frequency Electrotherapy

- 1.1. Physical Fundamentals of High Frequency
- 1.2. Physiological Effects of High Frequency
 - 1.2.1. Athermal Effects
 - 1.2.2. Thermal Effects
- 1.3. Therapeutic Effects of High Frequency
 - 1.3.1. Athermal Effects
 - 1.3.2. Thermal Effects
- 1.4. Shortwave Fundamentals
 - 1.4.1. Shortwave: Capacitive Application Mode
 - 1.4.2. Shortwave: Inductive Application Mode.
 - 1.4.3. Shortwave: Pulsed Emission Mode
- 1.5. Practical Applications of Shortwave
 - 1.5.1. Practical Applications of Continuous Shortwave
 - 1.5.2. Practical Applications of Pulsed Shortwave
 - 1.5.3. Practical Shortwave Applications: Pathology Phase and Protocols
- 1.6. Contraindications of Shortwave
 - 1.6.1 Absolute Contra-indications
 - 1.6.2 Relative Contra-indications
 - 1.6.3. Precautions and Safety Measures
- 1.7. Practical Applications of the Microwave
 - 1.7.1. Microwave Basics
 - 1.7.2 Practical Microwave Considerations
 - 1.7.3. Practical Applications of Continuous Microwave
 - 1.7.4. Practical Applications of Pulsed Microwave
 - 1.7.5. Microwave Treatment Protocols
- 1.8. Contraindications of the Microwave
 - 1.8.1. Absolute Contra-indications
 - 1.8.2. Relative Contra-indications
- 1.9. Fundamentals of Techartherapy
 - 1.9.1. Physiological Effects of Techarterapy
 - 1.9.2. Dosage of Tecartherapy Treatment

- 1.10. Practical Applications of Techartherapy
 - 1.10.1. Arthrosis
 - 1.10.2. Myalgia
 - 1.10.3. Muscle Fibrillar Rupture
 - 1.10.4. Post-puncture Pain of Myofascial Trigger Points
 - 1.10.5. Tendinopathy
 - 1.10.6. Tendon Rupture (Post-Surgical Period)
 - 1.10.7. Wound Healing
 - 1.10.8. Keloid Scars
 - 1.10.9. Edema Drainage
 - 1.10.10 Post-Exercise Recovery
- 1.11. Contraindications of Techartherapy
 - 1.11.1. Absolute Contra-indications
 - 1.11.2. Relative Contra-indications

Module 2. Ultrasound Therapy in Physiotherapy

- 2.1. Physical Principles of Ultrasound Therapy
 - 2.1.1. Definition of Ultrasound Therapy
 - 2.1.2. Main Physical Principles of Ultrasound Therapy
- 2.2. Physiological Effects of Ultrasound Therapy
 - 2.2.1. Mechanisms of Action of Therapeutic Ultrasound
 - 2.2.2. Therapeutic Effects of Ultrasound Therapy
- 2.3. Main Parameters of Ultrasound Therapy
- 2.4. Practical Applications
 - 2.4.1. Ultrasound Treatment Methodology
 - 2.4.2. Practical Applications and Indications of Ultrasound Therapy
 - 2.4.3. Ultrasound Therapy Research Studies
- 2.5. Ultrasonophoresis
 - 2.5.1. Definition of Ultrasonophoresis
 - 2.5.2. Mechanisms of Ultrasonophoresis
 - 2.5.3. Factors on Which the Effectiveness of Ultrasonophoresis Depends
 - 2.5.4. Ultrasonophoresis Considerations to Take into Account
 - 2.5.5. Research Studies on Ultrasonophoresis

Educational Plan | 29 tech

- 2.6. Contraindications to Ultrasound Therapy
 - 2.6.1. Absolute Contra-indications
 - 2.6.2. Relative Contra-indications
 - 2.6.3. Precautions
 - 2.6.4. Recommendations
 - 2.6.5. Contraindications to Ultrasonophoresis
- 2.7. High Frequency Ultrasound Therapy. High Frequency Pressure Waves (HFPW)
 - 2.7.1. Definition of HFPW Therapy
 - 2.7.2. Parameters of HFPW Therapy and HIFU Therapy
- 2.8. Practical Applications of High Frequency Ultrasound Therapy
 - 2.8.1. Indications for HFPW and HIFU Therapy
 - 2.8.2. HFPW and HIFU Therapy Research Studies
- 2.9. Contraindications to High Frequency Ultrasound Therapy

Module 3. Other Electromagnetic Fields

- 3.1. Laser. Physical principles |
 - 3.1.1. Laser. Definition
 - 3.1.2. Laser Parameters
 - 3.1.3. Laser, Classification
 - 3.1.4. Laser. Physical principles |
- 3.2. Laser. Physiological Effects
 - 3.2.1. Interrelationship between Laser and Living Tissues
 - 3.2.2. Biological Effects of Najar and Medium Power Lasers
 - 3.2.3. Direct Effects of Laser Application
 - 3.2.3.1. Photothermal Effect
 - 3.2.3.2. Photochemical Effect
 - 3.2.3.3. Photoelectric Stimulus
 - 3.2.4. Indirect Effects of Laser Application
 - 3.2.4.1. Microcirculation Stimulation
 - 3.2.4.2. Trophism Stimulus and Repair

- 3.3. Laser. Therapeutic Effects
 - 3.3.1. Analgesia
 - 3.3.2. Inflammation and Edema
 - 3.3.3. Reparation
 - 3.3.4. Dosimetry
 - 3.3.4.1. Recommended Treatment Dose in Low Level Laser Therapy Application according to WALT Guidelines
- 3.4. Laser. Clinical Applications
 - 3.4.1. Laser Therapy in Osteoarthritis
 - 3.4.2. Laser Therapy in Chronic Low Back Pain
 - 3.4.3. Laser Therapy in Epicondylitis
 - 3.4.4. Laser Therapy in Rotator Cuff Tendinopathy
 - 3.4.5. Laser Therapy in Cervicalgias
 - 3.4.6. Laser Therapy in Musculoskeletal Disorders
 - 3.4.7. Other Practical Laser Therapy Applications
 - 3.4.8. Conclusions
- 3.5. Laser. Contraindications
 - 3.5.1. Precautions
 - 3.5.2. Contraindications
 - 3.5.2.1. Conclusions
- 3.6. Infrared Radiation. Physical principles |
 - 3.6.1. Introduction
 - 3.6.1.1. Definition
 - 3.6.1.2. Classification
 - 3.6.2. Infrared Radiation Generation
 - 3.6.2.1. Luminous Emitters
 - 3.6.2.2. Non-Luminous Emitters
 - 3.6.3. Physical Properties
- 3.7. Infrared Physiological Effects
 - 3.7.1. Physiological Effects on the Skin
 - 3.7.2. Infrared and Chromophores in Mitochondria
 - 3.7.3. Radiation Absorption in Water Molecules
 - 3.7.4 Infrared at the Cell Membrane
 - 3.7.5. Conclusions

tech 30 | Educational Plan

3.8.	Therapeutic Effects of Infrared			
	3.8.1.	Introduction		
	3.8.2.	Local Effects of Infrared		
		3.8.2.1. Erythematous		
		3.8.2.2. Anti-inflammatory		
		3.8.2.3. Scarring		
		3.8.2.4. Sweating		
		3.8.2.5. Relaxation		
		3.8.2.6. Analgesia		
	3.8.3.	Infrared Systemic Effects		
		3.8.3.1. Cardiovascular System Benefits		
		3.8.3.2. Systemic Muscle Relaxation		
	3.8.4.	Dosimetry and Infrared Application		
		3.8.4.1. Infrared Lamps		
		3.8.4.2. Non-Luminous Lamps		
		3.8.4.3. Luminous Lamps		
		3.8.4.4. Monochromatic Infrared Energy (MIRE)		
	3.8.5.	Conclusions		
3.9.	Practical Applications			
	3.9.1.	Introduction		
	3.9.2.	Clinical Applications		
		3.9.2.1. Osteoarthritis and Infrared Radiation		
		3.9.2.2. Lumbago and Infrared Radiation		
		3.9.2.3. Fibromyalgia and Infrared		
		3.9.2.4. Infrared Saunas in Cardiopathies		
	3.9.3.	Conclusions		
3.10.	Infrared Contraindications			
	3.10.1.	Precautions/Adverse Effects		
		3.10.1.1. Introduction		
		3.10.1.2. Consequences of Poor Infrared Dosing		
		3.10.1.3. Precautions		
		3.10.1.4. Formal Contraindications		
	3.10.2.	Conclusions		

Module 4. General Principles of Electrotherapy

- 4.1. Physical Basis of Electric Current
 - 4.1.1. Brief Historical Recollection
 - 4.1.2. Definition and Physical Basis of Electrotherapy
 - 4.1.2.1. Potential Concepts
- 4.2. Main Parameters of the Electric Current
 - 4.2.1. Pharmacology / Electrotherapy Parallelism
 - 4.2.2. Main Parameters of the Waves: Waveform, Frequency, Intensity, and Pulse Width.
 - 4.2.3. Other Concepts: Voltage, Current and Resistance
- 4.3. Frequency-Dependent Classification of Currents
 - 4.3.1. Classification according to Frequency: High, Medium and Low
 - 4.3.2. Properties of Each Type of Frequency
 - 4.3.3. Choice of the Most Suitable Current in Each Case
- 4.4. Waveform-Dependent Current Classification
 - 4.4.1. General Classification: Direct and Alternating or Variable currents
 - 4.4.2. Classification of the Variable Currents: Interrupted and Uninterrupted
 - 4.4.3. Spectrum Concept
- 4.5. Current Transmission: Electrodes
 - 4.5.1. General Information on Electrodes
 - 4.5.2. Importance of Tissue Impedance
 - 4.5.3. General Precautions
- 4.6. Types of Electrodes
 - 4.6.1. Brief Recollection of the Historical Evolution of Electrodes
 - 4.6.2. Considerations on Maintenance and Use of Electrodes
 - 4.6.3. Main Types of Electrodes
 - 4.6.4. Electrophoretic Application
- 4.7. Bipolar Application
 - 4.7.1. Bipolar Application Overview
 - 4.7.2. Electrode Size and Area to be Treated
 - 4.7.3. Application of More Than Two Electrodes

Educational Plan | 31 tech

- 4.8. Four-pole Application
 - 4.8.1. Possibility of Combinations
 - 4.8.2. Application in Electrostimulation
 - 4.8.3. Tetrapolar Application in Interferential Currents
 - 4.8.4. General Conclusions
- 4.9. Importance of Polarity Alternation
 - 4.9.1. Brief Introduction to Galvanism
 - 4.9.2. Risks Derived from Load Accumulation
 - 4.9.3. Polar Behavior of Electromagnetic Radiation

Module 5. Electrostimulation for Muscle Strengthening

- 5.1. Principles of Muscle Contraction
 - 5.1.1. Introduction to Muscle Contraction
 - 5.1.2. Types of Muscles
 - 5.1.3. Muscle Characteristics
 - 5.1.4. Muscle Functions
 - 5.1.5. Neuromuscular Electrostimulation
- 5.2. Sarcomere Structure
 - 5.2.1. Introduction
 - 5.2.2. Sarcomere Functions
 - 5.2.3. Sarcomere Structure
 - 5.2.4. Sliding Filament Theory
- 5.3. Motor Plate Structure
 - 5.3.1. Motor Unit Concept
 - 5.3.2. Concept of Neuromuscular Junction and Motor Plate
 - 5.3.3. Structure of the Neuromuscular Junction
 - 5.3.4. Neuromuscular Transmission and Muscle Contraction
- 5.4. Type of Muscle Contraction
 - 5.4.1. Concept of Muscle Contraction
 - 5.4.2. Types of Contraction
 - 5.4.3. Isotonic Muscle Contraction
 - 5.4.4. Isometric Muscle Contraction
 - 5.4.5. Relationship between Strength and Endurance in Contractions.
 - 5.4.6. Auxotonic and Isokinetic Contractions

- 5.5. Types of Muscle Fibers
 - 5.5.1. Types of Muscle Fibers
 - 5.5.2. Slow-Twitch Fibers or Type I Fibers
 - 5.5.3. Fast-Twitch Fibers or Type II Fibers
- 5.6. Main Neuromuscular Injuries
 - 5.6.1. Concept of Neuromuscular Disease
 - 5.6.2. Etiology of Neuromuscular Diseases
 - 5.6.3. Neuromuscular Junction Injury and NMD
 - 5.6.4. Major Neuromuscular Injuries or Diseases
- 5.7. Principles of Electromyography
 - 5.7.1. Electromyography Concept
 - 5.7.2. Development of Electromyography
 - 5.7.3. Electromyographic Study Protocol
 - 5.7.4. Electromyography Methods
- 5.8. Main Excitomotor Currents. Neo-Faradic Currents
 - 5.8.1. Definition of Excitomotor Current and Main Types of Excitomotor Currents
 - 5.8.2. Factors Influencing the Neuromuscular Response
 - 5.8.3. Exitomotor Currents Most Commonly Used Neo-Faradic Currents
- 5.9. Excitomotor Interferential Currents, Kotz Currents
 - 5.9.1. Kotz Currents or Russian Currents
 - 5.9.2. Most Relevant Parameters in Kotz Currents
 - 5.9.3. Strengthening Protocol Described with Russian Current
 - 5.9.4. Differences between Low Frequency and Medium Frequency Electrostimulation
- 5.10. Electrostimulation Applications in Uro-Gynecologic
 - 5.10.1. Electrostimulation and Urogynecology
 - 5.10.2. Types of Electrostimulation in Urogynecology
 - 5.10.3. Placement of Electrodes
 - 5.10.4. Mechanism of Action

tech 32 | Educational Plan

- 5.11. Practical Applications
 - 5.11.1. Recommendations for the Application of Excitomotor currents
 - 5.11.2. Techniques of Application of Excitomorphic Currents
 - 5.11.3. Examples of Work Protocols Described in Scientific Literature
- 5.12. Contraindications
 - 5.12.1. Contraindications for the Use of Electrostimulation for Muscle Strengthening
 - 5.12.2. Recommendations for Safe Electrostimulation Practice

Module 6. Electrostimulation in the Neurological Patient

- 6.1. Assessment of Nerve Injury. Principles of Muscle Innervation
- 6.2. Intensity/Time (I/T) and Amplitude/Time (A/T) Curves
- 6.3. Main Trends in Neurological Rehabilitation
- 6.4. Electrotherapy for Motor Rehabilitation in the Neurological Patient
- 6.5. Electrotherapy for Somatosensory Rehabilitation in the Neurologic Patient
- 6.6. Practical Applications
- 6.7. Contraindications

Module 7. Electrotherapy and Analgesia

- 7.1. Definition of Pain. Concept of Nociception
 - 7.1.1. Definition of Pain
 - 7.1.1.1 Characteristics of Pain
 - 7.1.1.2. Other Concepts and Definitions Related to Pain
 - 7.1.1.3. Types of Pain
 - 7.1.2. Concept of Nociception
 - 7.1.2.1. Peripheral Part Nociceptive System
 - 7.1.2.2. Central Part Nociceptive System
- 7.2. Main Nociceptive Receptors
 - 7.2.1. Nociceptor Classification
 - 7.2.1.1. According to Driving Speed
 - 7.2.1.2. According to Location
 - 7.2.1.3. According to Stimulation Modality
 - 7.2.2. Nociceptor Functioning





Educational Plan | 33 tech

7.3.	Main	Nociceptive	Pathways
------	------	-------------	----------

- 7.3.1. Basic Structure of the Nervous System
- 7.3.2. Ascending Spinal Pathways
 - 7.3.2.1. Spinothalamic Tract (STT)
 - 7.3.2.2. Spinoreticular Tract (SRT)
 - 7.3.2.3. Spinomesencephalic Tract (SRT)
- 7.3.3. Trigeminal Ascending Pathways
 - 7.3.3.1. Trigeminothalamic Tract or Trigeminal Lemniscus
- 7.3.4. Sensitivity and Nerve Pathways
 - 7.3.4.1. Exteroceptive Sensitivity
 - 7.3.4.2. Proprioceptive Sensitivity
 - 7.3.4.3. Interoceptive Sensitivity
 - 7.3.4.4. Other Fascicles Related to Sensory Pathways

7.4. Transmitter Mechanisms of Nociceptive Regulation

- 7.4.1. Transmission at the Spinal Cord Level (PHSC)
- 7.4.2. APME Neuron Characteristics
- 7.4.3. Rexed Lamination
- 7.4.4. Biochemistry of Transmission at the PHSC Level.
 - 7.4.4.1. Presynaptic and Postsynaptic Channels and Receptors
 - 7.4.4.2. Transmission at the Level of Ascending Spinal Tract
 - 7.4.4.3. Spinothalamic Tract (STT)
 - 7.4.4.4. Transmission at the Level of the Thalamus
 - 7.4.4.5. Ventral Posterior Nucleus (VPN)
 - 7.4.4.6. Medial Dorsal Nucleus (MDN)
 - 7.4.4.7. Intralaminar Nuclei
 - 7.4.4.8. Posterior Region
 - 7.4.4.9. Transmission at the Level of the Cerebral Cortex
 - 7.4.4.10. Primary Somatosensory Area (S1)
 - 7.4.4.11. Secondary Somatosensory or Association Area (S2)

tech 34 | Educational Plan

7.5.

7.6.

7.7.

7.8.

7.4.5.	Gate Control			
	7.4.5.1. Modulation Segmental Level			
	7.4.5.2. Suprasegmental Modulation			
	7.4.5.3. Considerations			
	7.4.5.4. Gate Control Theory Review			
7.4.6.	Descending Routes			
	7.4.6.1. Brainstem Modulatory Centers			
	7.4.6.2. Diffuse Noxious Inhibitory Control (DNIC)			
Modulatory Effects of Electrotherapy				
7.5.1.	Pain Modulation Levels			
7.5.2.	Neuronal Plasticity			
7.5.3.	Sensory Pathway Theory of Pain			
7.5.4.	Electrotherapy Models			
High Frequency and Analgesia				
7.6.1.	Heat and Temperature			
7.6.2.	Effects			
7.6.3.	Application Techniques			
7.6.4.	Dosage			
Low Frequency and Analgesia				
7.7.1.	Selective Stimulation			
7.7.2.	TENS and Control Gate			
7.7.3.	Post-Excitatory Depression of Orthosympathetic Nervous System			
7.7.4.	Theory of Endorphin Release			
7.7.5.	TENS Dosage			
Other Parameters Related to Analgesia				
7.8.1.	Electrotherapy Effects			
7.8.2.	Dosage in Electrotherapy			

Module 8. Transcutaneous Electrical Nerve Stimulation (TENS)

- 8.1. Fundamentals of Current Type used in TENS
 - 8.1.1. Introduction
 - 8.1.1.1. Theoretical Framework: Neurophysiology of Pain
 - 8.1.1.1. Introduction and Classification of Nociceptive Fibers
 - 8.1.1.1.2. Characteristics of Nociceptive Fibers
 - 8.1.1.1.3. Stages of the Nociceptive Process
 - 8.1.2. Anti-Nociceptive System: Gate Theory
 - 8.1.2.1. Introduction to Current Type used in TENS
 - 8.1.2.2. Basic Characteristics of TENS Type of Current (Pulse Shape, Duration, Frequency and Intensity)
- 8.2. Classification of Current Type used in TENS
 - 8.2.1. Introduction
 - 8.2.1.1. Types of Electrical Current Classification
 - 8.2.1.2. According to Frequency (Number of Pulses Emitted per Second)
 - 8.2.2. Classification of Current Type used in TENS
 - 8.2.2.1. Conventional TENS
 - 8.2.2.2. TENS-Acupuncture
 - 8.2.2.3. Low-Rate Burst TENS (Low-Rate Burst)
 - 8.2.2.4. Brief or Intense TENS (Brief Intense)
 - 8.2.3. Mechanisms of Action of the TENS Current Type
- 8.3. Transcutaneous Electrical Nerve Stimulation (TENS)
- 8.4. Analgesic Effects of High-Frequency TENS
 - 8.4.1. Introduction
 - 8.4.1.1. Main Reasons for the Wide Clinical Application of Conventional TENS
 - 8.4.2. Hypoalgesia Derived from Conventional/High Frequency TENS
 - 8.4.2.1. Mechanism of Action
 - 8.4.3. Neurophysiology of Conventional TENS
 - 8.4.3.1. Gate Control
 - 8.4.3.2. The Metaphor
 - 8.4.4. Failure of Analgesic Effects
 - 8.4.4.1. Main Mistakes
 - 8.4.4.2. Main Problem of Hypoalgesia by Conventional TENS

- 8.5. Analgesic Effects of Low-Frequency TENS
 - 8.5.1. Introduction
 - 8.5.2. Mechanisms of Action of TENS-mediated Hypoalgesia Acupuncture: Endogenous Opioid System
 - 8.5.3. Mechanism of Action
 - 8.5.4. High-Intensity and Low-Frequency
 - 8.5.4.1. Parameters.
 - 8.5.4.2. Fundamental Differences from Conventional TENS Current
- 8.6. Analgesic Effects of Burst-Type TENS
 - 8.6.1. Introduction
 - 8.6.2. Description
 - 8.6.2.1. Burst-Type TENS Current Details
 - 8.6.2.2. Physical Parameters
 - 8.6.2.3. Sjölund and Eriksson
 - 8.6.3. Summary so far of the Physiological Mechanisms of both Central and Peripheral Analgesia
- 8.7. Importance of Pulse Width
 - 8.7.1. Introduction
 - 8.7.1.1. Physical Characteristics of Waves
 - 8.7.1.1.1 Definition of a Wave
 - 8.7.1.1.2. Other General Characteristics and Properties of a Wave
 - 8.7.2. Impulse Shape
- 8.8. Electrodes. Types and Application
 - 8.8.1. Introduction
 - 8.8.1.1. The TENS Current Device
 - 8.8.2. Electrodes
 - 8.8.2.1. General Characteristics
 - 8.8.2.2. Skin Care
 - 8.8.2.3. Other Types of Electrodes

- 8.9. Practical Applications
 - 8.9.1. TENS Applications
 - 8.9.2. Impulse Duration
 - 8.9.3. Impulse Shape
 - 8.9.4. Intensity
 - 8.9.5. Frequency (F)
 - 8.9.6. Electrode Type and Placement
- 8.10. Contraindications
 - 8.10.1. Contraindications to the use of TENS Therapy
 - 8.10.2. Recommendations for Safe TENS Practice

Module 9. Interferential Currents

- 9.1. Fundamentals of Interferential Currents
 - 9.1.1. Interferential Current Concept
 - 9.1.2. Main Properties of Interferential Currents
 - 9.1.3. Characteristics and Effects of Interferential Currents
- 9.2. Main Parameters of Interferential Currents
 - 9.2.1. Introduction to the Different Parameters
 - 9.2.2. Types of Frequencies and Effects Produced
 - 9.2.3. Relevance of Application Time
 - 9.2.4. Types of Applications and Parameters
- 9.3. Effects of High Frequency
 - 9.3.1. Concept of High Frequency in Interferential Streams
 - 9.3.2. Main Effects of High Frequency
 - 9.3.3. Application of High Frequency
- 9.4. Concept of Accommodation. Importance and Adjustment of the Frequency Spectrum
 - 9.4.1. Low-Frequency Concept in Interferential Currents
 - 9.4.2. Main Effects of Low Frequency
 - 9.4.3. Low-Frequency Application
- 9.5. Electrodes. Types and Application
 - 9.5.1. Main Types of Electrodes in Interferential Currents
 - 9.5.2. Relevance of Electrode Types in Interferential Currents
 - 9.5.3. Application of Different Types of Electrodes

tech 36 | Educational Plan

- 9.6. Practical Applications
 - 9.6.1. Recommendations for the Application of Interferential Currents
 - 9.6.2. Techniques for the Application of Interferential Currents
- 9.7. Contraindications
 - 9.7.1. Contraindications to the Use of Interferential Currents
 - 9.7.2. Recommendations for Safe Practice Using Interferential Currents

Module 10. Invasive Application of Current

- 10.1. Invasive Treatment in Physical Therapy for Analgesic Purposes
 - 10.1.1. General Aspects
 - 10.1.2. Types of Invasive Treatment
 - 10.1.3. Infiltration Versus Puncture
- 10.2. Fundamentals of Dry Needling
 - 10.2.1. Myofascial Pain Syndrome
 - 10.2.2. Myofascial Trigger Points
 - 10.2.3. Neurophysiology of Myofascial Pain Syndrome and Trigger Points
- 10.3. Post-puncture Treatments
 - 10.3.1. Adverse Effects of Dry Needling
 - 10.3.2. Post-puncture Treatments
 - 10.3.3. Combination of Dry Needling and TENS
- 10.4. Electrotherapy as an Adjunct to Dry Needling
 - 10.4.1. Non-Invasive Approach
 - 10.4.2. Invasive Approach
 - 10.4.3. Types of Electropuncture
- 10.5. Percutaneous Electrical Nerve Stimulation: PENS
- 10.5.1. Neurophysiological Fundamentals of PENS Application
 - 10.5.2. Scientific Evidence for the Application of PENS
 - 10.5.3. General Considerations for PENS Implementation
- 10.6. Advantages of PENS Over TENS
 - 10.6.1. Current Status of PENS Implementation
 - 10.6.2. Application of PENS in Lower Back Pain
 - 10.6.3. Application of PENS in Other Regions and Pathologies

- 10.7. Use of Electrodes
 - 10.7.1. General Information on the Application of Electrodes
 - 10.7.2. Variations in the Application from of Electrodes
 - 10.7.3. Multipole Application
- 10.8. Practical Applications
 - 10.8.1. Justification for the Implementation of the PENS
 - 10.8.2. Applications in Lower Back Pain
 - 10.8.3. Upper Quadrant and Lower Limb Applications
- 10.9. Contraindications
 - 10.9.1. Contraindications Derived from TENS
 - 10.9.2. Contraindications Derived from Dry Needling
 - 10.9.3. General Considerations
- 10.10. Invasive Treatments for Regenerative Purposes
 - 10.10.1. Introduction
 - 10.10.1.1. Electrolysis Concept
 - 10.10.2. Intratissue Percutaneous Electrolysis
 - 10.10.2.1. Concept
 - 10.10.2.2. Effects
 - 10.10.2.3. Review of the State-of-the-Art
 - 10.10.2.4. Combination with Eccentric Exercises
- 10.11. Physical Principles of Galvanism
 - 10.11.1. Introduction
 - 10.11.1.1. Physical Characteristics of Direct Current
 - 10.11.2. Galvanic Current
 - 10.11.2.1. Physical Characteristics of Galvanic Current
 - 10.11.2.2. Chemical Phenomena of Galvanic Current
 - 10.11.2.3. Structure
 - 10.11.3. lontophoresis
 - 10.11.3.1. Leduc's Experiment
 - 10.11.3.2. Physical Properties of Iontophoresis

10.12. Physiological Effects of Galvanic Current 10.12.1. Physiological Effects of Galvanic Current 10.12.2. Electrochemical Effects 10 12 2 1 Chemical Behavior 10.12.3 Electrothermal Effects 10.12.4. Electrophysical Effects 10.13. Therapeutic Effects of Galvanic Current 10.13.1. Clinical Application of Galvanic Current 10.13.1.1. Vasomotor Action 10.13.1.2. Effect on the Nervous System 10.13.2. Therapeutic Effects of Iontophoresis 10.13.2.1. Penetration and Elimination of Cations and Anions 10.13.2.2. Drugs and Indications 10.13.3. Therapeutic Effects of Intratissue Percutaneous Electrolysis 10.14. Types of Percutaneous Application of Galvanic Currents 10.14.1. Introduction to Application Techniques 10.14.1.1. Classification According to Electrode Placement 10.14.1.1.1. Direct Galvanizing 10.14.2. Indirect Galvanizing 10.14.3. Classification According to the Technique Applied 10.14.3.1. Intratissue Percutaneous Electrolysis 10.14.3.2. Iontophoresis 10.14.3.3. Galvanic Bath 10.15. Application Protocols 10.15.1. Galvanic Current Application Protocols 10.15.2. Intratissue Percutaneous Electrolysis Application Protocols 10.15.2.1. Procedure 10.15.3. Iontophoresis Application Protocols 10.15.3.1. Procedure 10.16. Contraindications

10.16.1. Contraindications of Galvanic Current

10.16.2. Contraindications, Complications and Precautions of Galvanic Current

Module 11. Magnetotherapy in Physiotherapy 11.1. Physical Principles of Magnetotherapy 11.1.1. Introduction

11.1.3. Definition11.1.4. Principles of Magnetotherapy

11.1.2. History of Magnetotherapy

11.1.4.1. Magnetic Fields on Earth 11.1.4.2. Physical principles |

11.1.5. Biophysical Interactions with Magnetic Fields

11.2. Physiological Effects of Magnetotherapy

11.2.1. Effects of Magnetotherapy on Biological Systems

11.2.1.1. Biochemical Effects

11.2.1.2. Cellular Effect

11.2.1.2.1. Effects on Lymphocytes and Macrophages

11.2.1.2.2. Effects on the Cell Membrane

11.2.1.2.3. Effects on the Cytoskeleton

11.2.1.2.4. Effects on Cytoplasm

11.2.1.3. Conclusion on the Effect on the Cell

11.2.1.4. Effect on Bone Tissue

11.3. Therapeutic Effects of Magnetotherapy

11.3.1. Introduction

11.3.2. Inflammation

11 3 3 Vasodilatation

11.3.4. Analgesia

11.3.5. Increased Calcium and Collagen Metabolism

11.3.6. Reparation

11.3.7. Muscle Relaxation

11.4. Main Magnetic Field Parameters

11.4.1. Introduction

11.4.2. Magnetic Field Parameters

11.4.2.1. Intensity

11.4.2.2. Frequency (F)

tech 38 | Educational Plan

11.7.5. Conclusions

	11.4.3.	Dosimetry of Magnetic Fields	
		11.4.3.1. Frequency of Application	
		11.4.3.2. Application Time	
11.5.	Types of Emitters and Their Application		
	11.5.1.	Introduction	
	11.5.2.	Electromagnetic Fields	
		11.5.2.1. Total Body Application	
		11.5.2.2. Regional Application	
	11.5.3.	Local Magnetic Fields Induced with Magnets	
		11.5.3.1. Conclusions	
11.6.	Clinical Applications		
	11.6.1.	Introduction	
	11.6.2.	Arthrosis	
		11.6.2.1. Electromagnetic Fields and Chondrocyte Apoptosis	
		11.6.2.2. Early-Stage Knee Osteoarthritis	
		11.6.2.3. Advanced Stage Osteoarthritis	
		11.6.2.4. Conclusion on Osteoarthritis and Pulsed Electromagnetic Fields	
	11.6.3.	Bone Consolidation	
		11.6.3.1. Review of Literature on Bone Consolidation	
		11.6.3.2. Bone Consolidation in Long Bone Fractures	
		11.6.3.3. Bone Consolidation in Short Bone Fractures	
	11.6.4.	Shoulder Pathology	
		11.6.4.1. Shoulder Impingement	
		11.6.4.2. Rotator Cuff Tendinopathy	
		11.6.4.2.1. Rheumatoid Arthritis.	
		11.6.4.2.2. Conclusions	
11.7.		Contraindications	
	11.7.1.	Introduction	
	11.7.2.	Possible Adverse Effects Studied	
	11.7.3.	Precautions	
	11.7.4.	Formal Contraindications	






Educational Plan | 39 tech

Module 12. Non-Invasive Brain Stimulation

- 12.1. Non-Invasive Brain Stimulation: Introduction
 - 12.1.1. Introduction to Non-Invasive Brain Stimulation
 - 12.1.2. Transcranial Magnetic Stimulation
 - 12.1.2.1. Introduction to Transcranial Magnetic Stimulation
 - 12.1.2.2. Mechanisms of action
 - 12.1.2.3. Stimulation Protocols
 - $12.1.2.3.1. \ Transcranial \ Magnetic \ Stimulation \ with \ Single \ and \ Paired \ Pulses$
 - 12.1.2.3.2. Location of the Stimulation Site Hot Spot
 - 12.1.2.3.3. Repetitive Transcranial Magnetic Stimulation
 - 12.1.2.3.4. Simple Repetitive Pattern Stimulation
 - 12.1.2.3.5. Theta-Burst Stimulation (TBS)
 - 12.1.2.3.6. Quadripulse Stimulation (QPS)
 - 12.1.2.3.7. Paired Associative Stimulation (PAS)
 - 12.1.2.4. Security/Safety
 - 12.1.2.5. Therapeutic Applications
 - 12.1.3. Conclusions
 - 12.1.4. Bibliography
- 12.2. Transcranial Direct Current
 - 1001 T ...
 - 12.2.1. Transcranial Direct Current
 - 12.2.1.1. Introduction to Transcranial Direct Current
 - 12.2.1.2. Mechanism of Action
 - 12.2.1.3. Security/Safety
 - 12.2.1.4. Procedures
 - 12.2.1.5. Applications
 - 12.2.1.6. Other Forms of Transcranial Electrical Stimulation
 - 12.2.2. Transcranial Neuromodulation Combined with other Therapeutic Interventions
 - 12.2.3. Conclusions
 - 12.2.4. Bibliography





tech 42 | Clinical Internship

This Hybrid Professional Master's Degree in Electrotherapy in Physiotherapy includes an intensive stay in a reference institution in order to put into practice the newly acquired knowledge. This stay will last 3 weeks, with a continuous schedule from Monday to Friday, 8 hours a day. This ensures that students internalize the competencies developed throughout the Certificate.

The on-site stay at the center will allow professionals to complete a minimum number of practical activities in their physiotherapy service, always accompanied by a qualified expert from the center itself, so that at the end of the course the student will have become a specialist in Electrotherapy.

Practical education will be carried out with student's active participation performing activities and procedures of each area of competence (learning to learn and learning to do), with accompaniment and guidance of teachers and other fellow students that facilitate teamwork and multidisciplinary integration as transversal competencies for Clinical Nursing praxis (learning to be and learning to relate).

Procedures described below will be basis of practical part of the program, and their





Clinical Internship | 43 tech

implementation will be subject to the center's own availability and workload, with proposed activities being the following:

Module	Practical Activity
	Analyze physical fundamentals of high and low frequency.
Methodologies for Electrotherapy and	Assessment of physiological and therapeutic effects of high frequency.
High Frequency Analgesic Currents	Apply shortwave, microwave and tecartherapy practices.
7 and good out onto	Implement different types of electrodes
	Perform ultrasound therapies using state-of-the-art equipment.
Techniques	Developing electrostimulation in the neurological patient
and tools for Electrotherapy	Assessment of nerve lesions and their muscular innervation by electrotherapies.
	Evaluate electromyography methods to stimulate muscle strengthening.
Invasive applications	Perform dry needling and post puncture treatments, with Electrotherapy as an adjuvant
of electric current	Implement evaluation in percutaneous electrical stimulation: PENS
in Physical Therapy	Develop invasive treatments for regenerative purposes in low back, upper quadrant and lower limb pain.
	Analyze physiological effects of magnetotherapy (biochemical, cellular and bone tissue) in real patients.
Magnetotherapy scope in Physiotherapy and other electromagnetic	Develop different clinical applications of magnetotherapy in osteoarthritis, bone consolidation and shoulder pathology.
fields.	Perform therapeutic evaluations using infrared radiation
	Implement clinical laser applications in cases of varying complexity.



Civil Liability Insurance

This institution's main concern is to guarantee the safety of the trainees and other collaborating agents involved in the internship process at the company. Among the measures dedicated to achieve this is the response to any incident that may occur during the entire teaching-learning process.

For this purpose, this educational entity is committed to acquire a liability insurance that covers any eventuality that may arise during the stay.

This liability policy for interns will have broad coverage and will be taken out prior to the start of the practical training period. This way, the professional will not have to worry in case they have to deal with an unexpected situation and will be covered until the end of the practical program at the center.



General Conditions of the Internship Program

The general terms and conditions of the internship agreement for the program are as follows:

- 1. TUTORING: during the Hybrid Professional Master's Degree the student will be assigned two tutors who will accompany them throughout the process, resolving any doubts and questions that may arise. On the one hand, there will be a professional tutor belonging to the internship center who will have the purpose of guiding and supporting the student at all times. On the other hand, the student will also be assigned an academic tutor whose mission will be to coordinate and help the student during the whole process, resolving doubts and facilitating everything they may need. This way, the professional will be accompanied at all times and will be able to consult any doubts that may arise, both of a practical and academic nature.
- **2. DURATION:** the internship program will have a duration of three continuous weeks of practical training, distributed in 8-hour days and five days a week. Attendance days and schedule will be the center's responsibility, informing the professional duly and in advance, with sufficient time in advance in order to in advance to facilitate their organization.
- 3. ABSENCE: in case of non-attendance on the starting day of the Hybrid Professional Master's Degree, the student will lose the right to the same without the possibility of reimbursement or change of dates. Absence for more than two days from the internship without justified/medical cause will result in the resignation of the internship and, therefore, its automatic termination. Any problems that may arise during the course of the internship must be urgently reported to the academic tutor.

- **4. CERTIFICATION**: the student who passes the Hybrid Professional Master's Degree will receive a certificate accrediting the stay at the center in question.
- **5. EMPLOYMENT RELATIONSHIP:** the Hybrid Professional Master Program shall not constitute an employment relationship of any kind.
- **6. PRIOR EDUCATION:** some centers may require a certificate of previous studies for the completion of the Hybrid Professional Master's Degree. In these cases, it will be necessary to submit it to the TECH internship department so that the assignment of the chosen center can be confirmed.
- 7. NOT INCLUDED: the Hybrid Professional Master's Degree will not include any element not described in the present conditions. Therefore, it does not include accommodation, transportation to the city where the internship takes place, visas or any other items not listed

However, students may consult with their academic tutor for any questions or recommendations in this regard. The academic tutor will provide the student with all the necessary information to facilitate the procedures in any case.





tech 48 | Where Can | Do the Clinical Internship?

The student will be able to take the practical part of this Hybrid Professional Master's Degree in the following centers:



ASPAYM Principado de Asturias

Country City
Spain Asturias

Address: Av. Roma, 4, 33011 Oviedo, Asturias

National federation dedicated to the physical and mental promotion of patients.

Related internship programs:

-Neurological Physiotherapy Neurodegenerative Diseases



Fisioterapia Recupérate Ya

Country City
Spain Madrid

Address: Calle de Sandoval 17, (28010) Madrid

Physiotherapeutic center with a wide range of services for physical and manual therapy.

Related internship programs:

-Physiotherapy Diagnosis - Electrotherapy in Physiotherapy



Clínicas Galiano

Country City
Spain Madrid

Address: C. Cuenca, 5, 28922 Alcorcón, Madrid

Clinical center specialized in Rehabilitation and Physiotherapy

Related internship programs:

- Electrotherapy in Physiotherapy



Clínica Colombia

Country City
Spain Madrid

Address : Calle Colombia, 6, Local 1A, 28823. Madrid

Entity specialized in physiotherapeutic and rehabilitation

Related internship programs:

-Physiotherapy Diagnosis
--Musculoskeletal ultrasound in Physiotherapy



Clínica Levante

Country City Spain Madrid

Address : Calle Antonio Muñoz Molina, 1, 28521, Rivas-Vaciamadrid, Madrid

Multidisciplinary clinical care center for specialized care

Related internship programs:

- Electrotherapy in Physiotherapy



Hospital HM Modelo

Country City
Spain La Coruña

Address : Rúa Virrey Osorio, 30, 15011, A Coruña

Network of private clinics, hospitals and specialized centers distributed throughout Spain.

Related internship programs:

- Anaesthesiology and Resuscitation - Palliative Care



Hospital Maternidad HM Belén

Country City
Spain La Coruña

Address: R. Filantropía, 3, 15011, A Coruña

Network of private clinics, hospitals and specialized centers distributed throughout Spain.

Related internship programs:

- Update in Assisted Reproduction
 - Hospitals and Health Services Management



Hospital HM San Francisco

Country City
Spain León

Address : C. Marqueses de San Isidro, 11, 24004, León

Network of private clinics, hospitals and specialized centers distributed throughout Spain.

Related internship programs:

-Anesthesiology and Resuscitation Update -Nursing in Traumatology Service

Where Can I Do the Clinical Internship? | 49





Hospital HM Regla

Citv Country Spain León

Address: Calle Cardenal Landázuri, 2, 24003, León

Network of private clinics, hospitals and specialized centers distributed throughout Spain.

Related internship programs:

- Update on Psychiatric Treatment in Minor Patients



Hospital HM Nou Delfos

Country Spain Barcelona

Address: Avinguda de Vallcarca, 151, 08023 Barcelona

Network of private clinics, hospitals and specialized centers distributed throughout Spain.

Related internship programs:

- Aesthetic Medicine - Clinical Nutrition in Medicine



Hospital HM Madrid

City Country Spain Madrid

Address: Pl. del Conde del Valle de Súchil, 16, 28015. Madrid

Network of private clinics, hospitals and specialized centers distributed throughout Spain.

Related internship programs:

- Palliative Care - Anaesthesiology and Resuscitation



Hospital HM Torrelodones

Country City Spain Madrid

Address: Av. Castillo Olivares, s/n, 28250, Torrelodones, Madrid

Network of private clinics, hospitals and specialized centers distributed throughout Spain.

Related internship programs:

- Anaesthesiology and Resuscitation - Palliative Care



Hospital HM Sanchinarro

Country City Spain Madrid

Address: Calle de Oña, 10, 28050, Madrid

Network of private clinics, hospitals and specialized centers distributed throughout Spain.

Related internship programs:

Anaesthesiology and Resuscitation - Palliative Care



Hospital HM Puerta del Sur

Country Spain Madrid

Address: Av. Carlos V, 70, 28938, Móstoles, Madrid

Network of private clinics, hospitals and specialized centers distributed throughout Spain

Related internship programs:

- Palliative Care - Clinical Ophthalmology



Policlínico HM Las Tablas

Country City Spain Madrid

Address: C. de la Sierra de Atapuerca, 5, 28050. Madrid

Network of private clinics, hospitals and specialized centers distributed throughout Spain.

Related internship programs:

-Nursing in Traumatology Service -Physiotherapy Diagnosis



Policlínico HM Moraleja

Country Spain Madrid

Address: P.º de Alcobendas, 10, 28109. Alcobendas, Madrid

Network of private clinics, hospitals and specialized centers distributed throughout Spain.

Related internship programs:

- Rehabilitation Medicine in Acquired Brain Injury Management

tech 50 | Where Can | Do the Clinical Internship?



Policlínico HM Virgen del Val

Country

Madrid

Spain City

Address : Calle de Zaragoza, 6, 28804, Alcalá de Henares. Madrid

Network of private clinics, hospitals and specialized centers distributed throughout Spain.

Related internship programs:

-Physiotherapy Diagnosis -Physiotherapy in Early Child Care



Policlínico HM Imi Toledo

Country Spain

City Toledo

Address: Av. de Irlanda, 21, 45005, Toledo

Network of private clinics, hospitals and specialized centers distributed throughout Spain.

Related internship programs:

- Electrotherapy in Rehabilitation Medicine - Hair Transplantation



Clínica Virgen del Camino

Country

City

Spain

Madrid

Address : Paseo de las Delicias, 150, 28045 Madrid

The Virgen del Camino Clinic, 45 years of health care

Related internship programs:

Occupational Nursing
-Physiotherapy Diagnosis



Clínica Montecarlo Torrent

Country

City

Spain

Valence

Address: Avinguda al Vedat, 21-1st floor, Edificio Montecarlo, 46900 Torrent, Valencia

Specialized physiotherapy center

Related internship programs:

- Electrotherapy in Physiotherapy Sports Physiotherapy



Premium global health care Madrid

Country

City

Spain

Madrid

Address : C. de Víctor de la Serna, 4, 28016 Madrid

Rehabilitation, readaptation and personal training: these are pillars of Physiotherapy clinic in Pozuelo

Related internship programs:

- MBA in Digital Marketing Project Management



Premium global health care Fuenlabrada

Country Spain City **Madrid**

Address : Paseo de Roma, 1, 28943 Fuenlabrada, Madrid

Rehabilitation, readaptation and personal training: these are pillars of Physiotherapy clinic in Fuenlabrada

Related internship programs:

- MBA in Digital Marketing Project Management



Premium global health care Pozuelo

Country

City

Spain

Madrid

Address : Centro Comercial Monteclaro, Local 59.4, s/n, Av. de Monteclaro, d, 28223 Pozuelo de Alarcón, Madrid

Rehabilitation, readaptation and personal training: these are pillars of Physiotherapy clinic in Pozuelo

Related internship programs:

- MBA in Digital Marketing Project Management

Where Can I Do the Clinical Internship? | 51 tech





Ossis Ortho Sport Clinic

Country Mexico

Quintana Roo

Address: Plaza Ossis Wellness Center, Ubicado en Av. Huayacan esq. Calle Ciricote Smz. 313 Mza. 257. Cancún. Quintana Roo

Rehabilitation clinic specialized in Traumatology, Orthopedics and Sports Medicine

Related internship programs:

Sports Physiotherapy - Electrotherapy in Physiotherapy



Santé Clinic Querétaro

Country

Mexico

Querétaro de Arteaga

Address : Circuito Álamos #88 PA-B col Álamos 2da sección Querétaro, Qro, CP 76160

Clinical center specialized in physical therapy and recovery

Related internship programs:

- Aesthetic Medicine Sports Physiotherapy



Engrama

Country

City

Mexico

México City

Address: Martín Mendalde 922, Del Valle Centro, Benito Juárez, CDMX, México

Specialized physiotherapeutic care center with more than 10 years of experience.

Related internship programs:

Geriatric Physiotherapy - Electrotherapy in Physiotherapy



Physio Sports México

Country

City

Mexico Mexico City

Address: Convento del Rosario No. 34, Jardines de Santa Mónica C.P. 54050. Tlalnepantla, Estado de México. México

Avant-garde and innovative Physiotherapy Clinic

Related internship programs:

- Electrotherapy in Physiotherapy Sports Physiotherapy



Fénix Terapia Física

Country Mexico

Mexico City

Address: Presidente Masaryk 178 Int. 201 Col. Polanco V Sección. Alc. Miguel Hidalgo C.P. 11560

> Multidisciplinary physiotherapeutic center and promotion of bone and muscle health.

Related internship programs:

Geriatric Physiotherapy - Electrotherapy in Physiotherapy



Plene Fisio

Country

City

Mexico

Mexico City

Address: Anaxágoras 915, Narvarte Poniente, Benito Juárez, 03100 Ciudad de México, CDMX, México

Physiotherapy Clinic in La Navarte

Related internship programs:

-Physiotherapy Diagnosis - Electrotherapy in Physiotherapy



Clínica de Fisioterapia Integral Mover-T

Country

Mexico

Mexico City

Address : Calle Pilares 506, Colonia del Valle Centro, Benito Juárez,03100 Ciudad de México. CDMX, México

Integral Physiotherapy Clinic

Related internship programs:

-Physiotherapy Diagnosis Electrotherapy in Physiotherapy



Sports Clinic

Country Mexico

City Mexico City

Address: WTC, Montecito 38, Niv 1 local 01-09, Niv 2 Local 02-01, 02-13 y 02-14l C.P. 03810, Benito Juárez, CDMX

Specialized clinic for the care of sportsmen and women

Related internship programs:

Sports Physiotherapy - Electrotherapy in Physiotherapy

tech 52 | Where Can | Do the Clinical Internship?



Athlos Ecatepec

Country Mexico Mexico City

Address: Plaza Ecatepec, Via Morelos 172, Local C-8, Los Laureles, Ecatepec de Morelos, Méx. Junto a la zona de Comida

Specialized centers for physical and sports rehabilitation

Related internship programs:

-Physiotherapy Diagnosis - Electrotherapy in Physiotherapy



Athlos Naucalpan

Country Mexico Mexico City

Address: Av. Gustavo Baz Prada No. 116, Col. Bosques de Echegaray, Naucalpan de Juárez. Estado de México

Specialized centers for physical and sports rehabilitation

Related internship programs:

-Physiotherapy Diagnosis - Electrotherapy in Physiotherapy



Athlos Iztacalco

Country Mexico Mexico City

Address: Julio García No. 14, Piso 2, San Miguel, Iztacalco, CDMX. Esq. Francisco del Paso y Troncoso

Specialized centers for physical and sports rehabilitation

Related internship programs:

-Physiotherapy Diagnosis - Electrotherapy in Physiotherapy



Athlos Toluca


Country City Mexico Mexico City


Address: Cerro de la Estrella 128 - 29, Xinantécatl, Metepec, Edo. de Méx

Specialized centers for physical and sports rehabilitation

Related internship programs:

-Physiotherapy Diagnosis - Electrotherapy in Physiotherapy







Where Can I Do the Clinical Internship? | 53 tech





Athlos Tiber

Country City Mexico Mexico City

Address: Río Tiber No. 21, 3er Piso, Col: Cuauhtémoc, Del: Cuauhtémoc, CDMX

Specialized centers for physical and sports rehabilitation

Related internship programs:

-Physiotherapy Diagnosis - Electrotherapy in Physiotherapy



Athlos Roma

Country City Mexico Mexico City

Address: Guanajuato 178, 3er Piso. Roma Norte, Cuauhtémoc, CDMX

Specialized centers for physical and sports rehabilitation

Related internship programs:

-Physiotherapy Diagnosis - Electrotherapy in Physiotherapy



Athlos Tlalpan

Country City Mexico Mexico City

Address: Calle 3 Num 52, Coapa, Espartaco, Coyoacán, 04870, CDMX

Specialized centers for physical and sports rehabilitation

Related internship programs:

-Physiotherapy Diagnosis - Electrotherapy in Physiotherapy



Athlos Lindavista

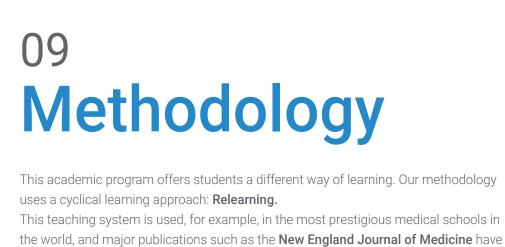
Country City Mexico Mexico City

Address: Sullana 741, Col. Lindavista, Del. G.A.M. CDMX

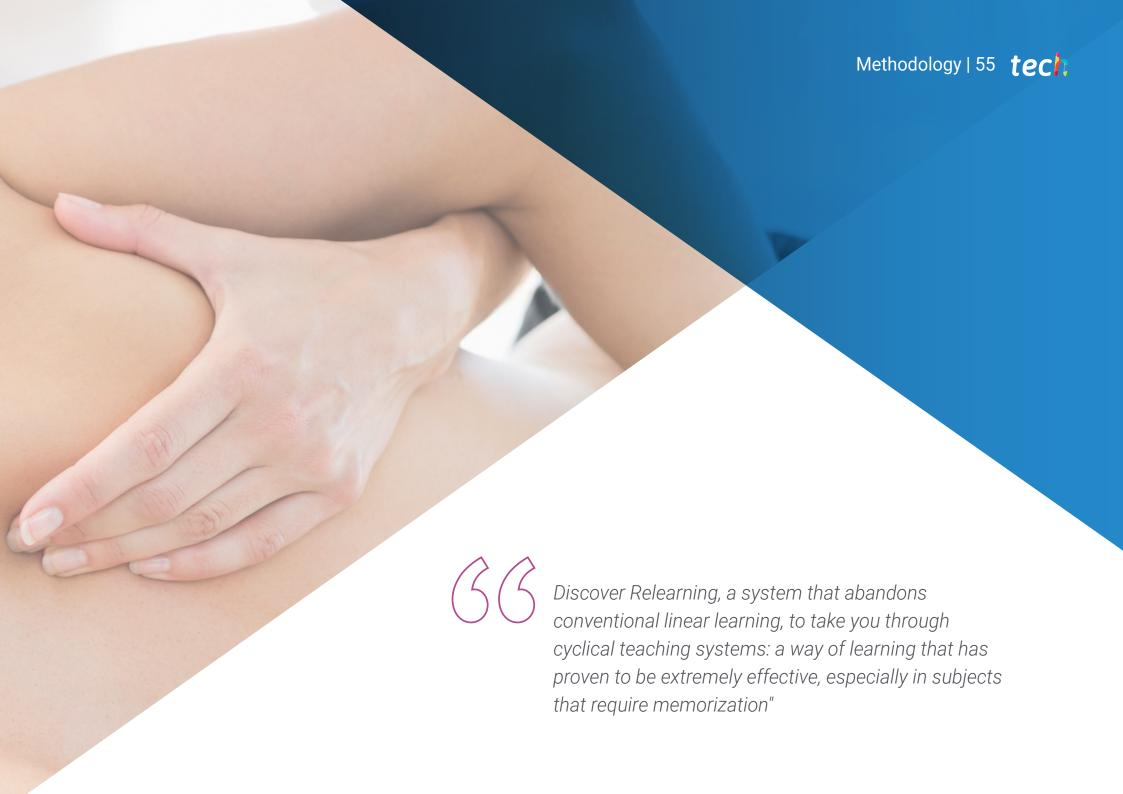
Specialized centers for physical and sports rehabilitation

Related internship programs:

-Physiotherapy Diagnosis - Electrotherapy in Physiotherapy



considered it to be one of the most effective.

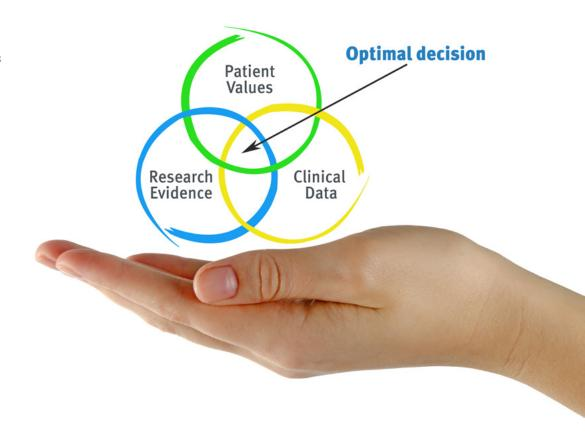


tech 56 | Methodology

At TECH we use the Case Method

What should a professional do in a given situation? Throughout the program, students will face multiple simulated clinical cases, based on real patients, in which they will have to do research, establish hypotheses, and ultimately resolve the situation. There is an abundance of scientific evidence on the effectiveness of the method. Physiotherapists/kinesiologists learn better, faster, and more sustainably over time.

With TECH you will experience a way of learning that is shaking the foundations of traditional universities around the world.



According to Dr. Gérvas, the clinical case is the annotated presentation of a patient, or group of patients, which becomes a "case", an example or model that illustrates some peculiar clinical component, either because of its teaching power or because of its uniqueness or rarity. It is essential that the case is based on current professional life, trying to recreate the real conditions of professional physiotherapy practice.



Did you know that this method was developed in 1912, at Harvard, for law students? The case method consisted of presenting students with real-life, complex situations for them to make decisions and justify their decisions on how to solve them. In 1924, Harvard adopted it as a standard teaching method"

The effectiveness of the method is justified by four fundamental achievements:

- 1. Physiotherapists/kinesiologists who follow this method not only grasp concepts, but also develop their mental capacity, by evaluating real situations and applying their knowledge.
- 2. The learning process has a clear focus on practical skills that allow the physiotherapist/kinesiologist to better integrate into the real world.
- 3. Ideas and concepts are understood more efficiently, given that the example situations are based on real-life.
- **4.** Students like to feel that the effort they put into their studies is worthwhile. This then translates into a greater interest in learning and more time dedicated to working on the course.



Relearning Methodology

At TECH we enhance the case method with the best 100% online teaching methodology available: Relearning.

This university is the first in the world to combine the study of clinical cases with a 100% online learning system based on repetition, combining a minimum of 8 different elements in each lesson, a real revolution with respect to the mere study and analysis of cases.

The physiotherapist/kinesiologist will learn through real cases and by solving complex situations in simulated learning environments. These simulations are developed using state-of-the-art software to facilitate immersive learning.



Methodology | 59 tech

At the forefront of world teaching, the Relearning method has managed to improve the overall satisfaction levels of professionals who complete their studies, with respect to the quality indicators of the best online university (Columbia University).

With this methodology we trained more than 65,000 physiotherapists/kinesiologists with unprecedented success in all clinical specialties, regardless of the workload. Our pedagogical methodology is developed in a highly competitive environment, with a university student body with a strong socioeconomic profile and an average age of 43.5 years old.

Relearning will allow you to learn with less effort and better performance, involving you more in your training, developing a critical mindset, defending arguments, and contrasting opinions: a direct equation for success.

In our program, learning is not a linear process, but rather a spiral (learn, unlearn, forget, and re-learn). Therefore, we combine each of these elements concentrically.

The overall score obtained by our learning system is 8.01, according to the highest international standards.

tech 60 | Methodology

This program offers the best educational material, prepared with professionals in mind:



Study Material

All teaching material is produced by the specialists who teach the course, specifically for the course, so that the teaching content is really specific and precise.

These contents are then applied to the audiovisual format, to create the TECH online working method. All this, with the latest techniques that offer high quality pieces in each and every one of the materials that are made available to the student.



Physiotherapy Techniques and Procedures on Video

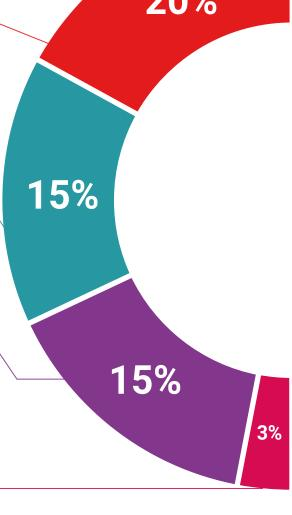
TECH brings students closer to the latest techniques, the latest educational advances and to the forefront of current Physiotherapy techniques and procedures. All of this in direct contact with students and explained in detail so as to aid their assimilation and understanding. And best of all, you can watch them as many times as you want.



Interactive Summaries

The TECH team presents the contents attractively and dynamically in multimedia lessons that include audio, videos, images, diagrams, and concept maps in order to reinforce knowledge.

This unique multimedia content presentation training system was awarded by Microsoft as a "European Success Story".





Additional Reading

Recent articles, consensus documents and international guidelines, among others. In TECH's virtual library, students will have access to everything they need to complete their course.



Effective learning ought to be contextual. Therefore, TECH presents real cases in which the expert will guide students, focusing on and solving the different situations: a clear and direct way to achieve the highest degree of understanding.



Testing & Retesting

We periodically evaluate and re-evaluate students' knowledge throughout the program, through assessment and self-assessment activities and exercises, so that they can see how they are achieving their goals.



Classes

There is scientific evidence on the usefulness of learning by observing experts.

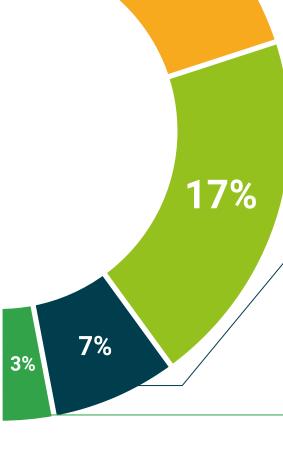
The system known as Learning from an Expert strengthens knowledge and memory, and generates confidence in future difficult decisions.



Quick Action Guides

TECH offers the most relevant contents of the course in the form of worksheets or quick action guides. A synthetic, practical, and effective way to help students progress in their learning.





20%





tech 64 | Certificate

This program will allow you to obtain your **Hybrid Professional Master's Degree diploma** in **Electrotherapy in Physiotherapy** endorsed by **TECH Global University**, the world's largest online university.

TECH Global University is an official European University publicly recognized by the Government of Andorra (*official bulletin*). Andorra is part of the European Higher Education Area (EHEA) since 2003. The EHEA is an initiative promoted by the European Union that aims to organize the international training framework and harmonize the higher education systems of the member countries of this space. The project promotes common values, the implementation of collaborative tools and strengthening its quality assurance mechanisms to enhance collaboration and mobility among students, researchers and academics.

This **TECH Global University** title is a European program of continuing education and professional updating that guarantees the acquisition of competencies in its area of knowledge, providing a high curricular value to the student who completes the program.


Title: Hybrid Professional Master's Degree in Electrotherapy in Physiotherapy

Course Modality: Hybrid (Online + Clinical Internship)

Duration: 12 months

Certificate: TECH Global University

Recognition: 60 + 4 ECTS Credits



^{*}Apostille Convention. In the event that the student wishes to have their paper diploma issued with an apostille, TECH Global University will make the necessary arrangements to obtain it, at an additional cost.

health confidence people
leducation information tutors
guarantee accreditation teaching
institutions technology learning



Hybrid Professional Master's Degree

Electrotherapy in Physiotherapy

Modality: Hybrid (Online + Clinical Internship)

Duration: 12 months

Certificate: TECH Global University

60 + 4 ECTS Credits

