Postgraduate Certificate Microbiota and Intestinal Dysbiosis for Nutritionists



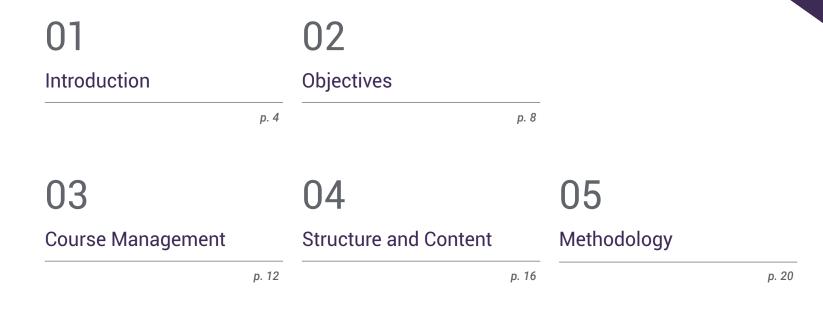


Postgraduate Certificate Microbiota and Intestinal Dysbiosis for Nutritionists

- » Modality: online
- » Duration: 6 weeks
- » Certificate: TECH Global University
- » Credits: 6 ECTS
- » Schedule: at your own pace
- » Exams: online

Website: www.techtitute.com/us/nutrition/postgraduate-certificate/microbiota-intestinal-dysbiosis-nutritionists

Index



06

Certificate

р. 28

01 Introduction

Scientific research in the field of Microbiota has been booming in recent decades, aimed both at the study of its characteristics and its impact on our health. In each of the different locations of our body, we can find complex microbial ecosystems adapted to the particularities of each niche. Of all of them, the most complex and numerous is the one associated with the digestive system, as these communities have a symbiotic and mutualistic behavior with human eukaryotic cells and are essential for the proper functioning of our body. Aware of this, TECH professionals have designed this training program that focuses on providing nutritionists with the necessary skills to understand the functioning of the Intestinal Microbiota, especially in those cases where Dysbiosis occurs and train them to know how to design food plans tailored to this type of patients.

Introduction | 05 tech

Street of

The study of the Intestinal Microbiota opens a door to the knowledge of multiple diseases, bringing great value to the Nutritionist's curriculum, who will be able to design diets much more adapted to the characteristics of these patients"

tech 06 | Introduction

Numerous pieces of scientific evidence have implicated the intestinal microbiome and its metabolic potential in various pathological conditions in recent years, giving rise to new therapeutic strategies to control and regulate this ecosystem. The study of this ecosystem is a field that is rapidly advancing scientifically, and it is universally accepted that to achieve an adequate state of health it is also necessary to have a "healthy" Microbiota.

The human microbiota undergoes changes as a consequence of the influence of multiple factors, diet, lifestyle, pharmacological treatments.... generating alterations in this bacterial ecosystem and the abnormal interaction that the organism could have with it, is related to certain processes: allergic, acute and chronic intestinal diseases, obesity and metabolic syndrome, neurological diseases, dermatitis and other alterations in the dermis, and even some types of cancer.

This Postgraduate Certificate in Microbiota and Intestinal Dysbiosis focuses on providing nutritionists with the necessary information on issues related to the Intestinal Microbiota, paying special attention to those cases in which Dysbiosis occurs and the problems related to them.

In the same way, the use of Probiotics and Prebiotics and the growing market launch of new products with very specific strains for problems and diseases of the intestinal tract will also be addressed. All this content will enable nutrition professionals to be prepared to offer effective nutritional solutions for patients with this type of pathology, knowing how to guide them so that they can recover and maintain their Intestinal Microbiota through a good diet and, consequently, promote a good state of health. This **Postgraduate Certificate in Microbiota and Intestinal Dysbiosis for Nutritionists** contains the most complete and up-to-date scientific program on the market. The most important features of the program include:

- Development of practical cases presented by experts in Intestinal Microbiota.
- The graphic, schematic, and eminently practical contents with which they are created provide scientific and practical information on the disciplines that are essential for professional practice.
- New developments on Intestinal Microbiota.
- It contains practical exercises where the self-evaluation process can be carried out to improve learning.
- With special emphasis on innovative methodologies in Intestinal Microbiota.
- All this will be complemented with theoretical lessons, questions to the expert, discussion forums on controversial topics and individual reflection papers.
- Availability of the contents from any fixed or portable device with an internet connection.



TECH provides you with the latest knowledge on Intestinal Microbiota so that you can become a successful Nutritionist"

Introduction | 07 tech



This Postgraduate Certificate is the best investment you can make in the selection of a refresher program because it will allow you to train in simulated environments that will prepare you to practice in real situations"

The program includes, in its teaching staff, professionals belonging to the field of medicine and nutrition, who pour into this training the experience of their work, in addition to recognized specialists from leading societies and prestigious universities.

The multimedia content, developed with the latest educational technology, will provide the professional with situated and contextual learning, i.e., a simulated environment that will provide immersive training programmed to train in real situations.

This program is designed around Problem Based Learning, whereby the professional must try to solve the different professional practice situations that arise during the academic year. For this purpose, the professional will be assisted by an innovative interactive video system created by renowned and experienced experts in Microbiota.

The Postgraduate Certificate will open the doors to a horizon of knowledge about Microbiota and Intestinal Dysbiosis,and will allow you to position yourself as a successful Nutritionist.

> This 100% online course will allow you to combine your studies with your professional work while increasing your knowledge in this field.

02 **Objectives**

The main objective of the program is the development of theoretical and practical learning, so that the professional can master in a practical and rigorous way the study of Microbiotics in the daily practice of your profession. In this sense, the Postgraduate Certificate in Intestinal Microbiota for Nutritionists responds to the continuous demand of professionals for quality training in this regard, which serves as a vehicle to use microbiotic therapy as a means of healing diseases of the digestive tract and as a tool to detect those cases in which Dysbiosis is occurring. All this will make it easier for the Nutritionist to deal with his patients and will provide him with the skills to enhance the maintenance of good health of patients of all ages through nutrition.

Objectives | 09 tech

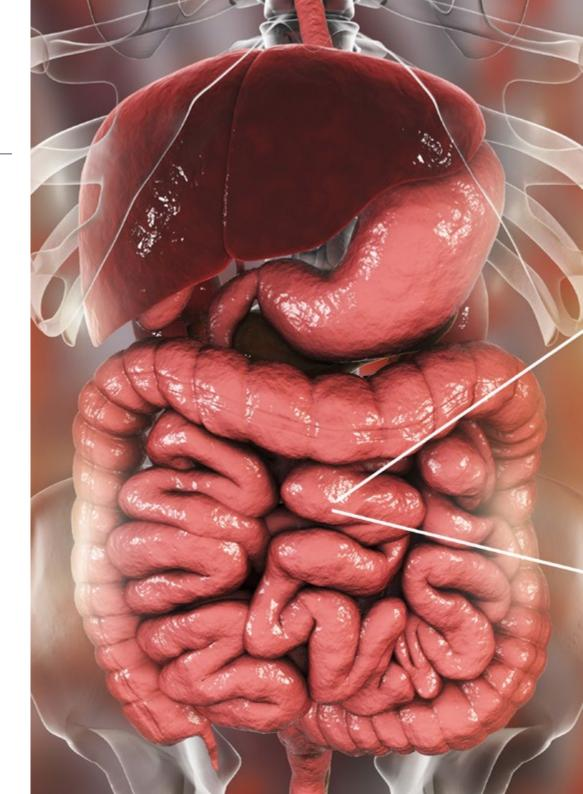
This Postgraduate Certificate, designed with the latest educational technology, will allow you to learn all the advances in Microbiotics and Dysbiosis, making you a first level Nutritionist"

tech 10|Objectives



General Objectives

- This course fulfills a need of today's society, a quality and up-to-date training that allows the use of microbiological therapy as a preventive or therapeutic tool for the maintenance of health.
- Offer a complete and wide vision of the current situation in the area of the Human Microbiota, in its widest sense, the importance of the balance of this Microbiota as a direct effect on our health, with the multiple factors that influence it positively and negatively.
- Argue with scientific evidence how the microbiota and its interaction with many non-digestive pathologies, of autoimmune nature or its relationship with the dysregulation of the immune system, disease prevention and as support to other medical treatments, is currently being given a privileged position.
- Promote work strategies based on the integral approach of the patient as a reference model, not only focusing on the symptomatology of the specific pathology, but also looking at its interaction with the microbiota and how it may be influencing it.
- Encourage professional stimulation through continuing education and research.



Objectives | 11 tech





Specific Objectives

- Know in depth what Intestinal Dysbiosis is
- Analyze the consequences of Intestinal Dysbiosis
- Know the relationship of intestinal dysbiosis with other types of immunological, metabolic, neurological and gastric disorders.
- Understand the consequences of the alteration of the intestinal ecosystem and its relationship with Functional Digestive Disorders
- Know the composition of the Intestinal Microbiota in the different stages of life.
- Know how to apply the techniques of quantitative analysis of microorganisms in feces.
- Delve into current studies on Intestinal Microbiota.

Update your knowledge through the Microbiota and Intestinal Dysbiosis for Nutritionists program.

04 Course Management

The program includes in its teaching staff reference specialists in Human Microbiota and other related areas, who pour into this training the experience of their work. In addition, other specialists of recognized prestige participate in its design and elaboration, completing the program in an interdisciplinary manner. All this, with the aim of providing nutritionists with the most complete information and contents of the educational panorama so that they can practice their profession with greater guarantees of success and care for patients with intestinal problems and dysbiosis having a deeper knowledge of the functioning of their Microbiota.

Learn from leading professionals about the latest advances and the connection between the Intestinal Microbiota and the patient's diet"

tech 14 | Course Management

International Guest Director

Dr. Harry Sokol is internationally recognized in the field of Gastroenterology for his research on the gut microbiota. With more than 2 decades of experience, he has established himself as a true scientific authority thanks to his numerous studies on the role of microorganisms in the human body and their impact on chronic inflammatory bowel diseases. In particular, his work has revolutionized medical understanding of this organ, often referred to as the "second brain."

Among Dr. Sokol's contributions, he and his team have opened a new line of advances on the bacterium Fæcalibacterium prausnitzii. In turn, these studies have led to crucial discoveries about its anti-inflammatory effects, opening the door to revolutionary treatments.

In addition, the expert is distinguished by his commitment to the dissemination of knowledge, whether by teaching academic programs at the Sorbonne University or by publishing works such as the comic book The Extraordinary Powers of the Belly. His scientific publications appear continuously in world-renowned journals and he is invited to specialized congresses. At the same time, he carries out his clinical work at the Saint-Antoine Hospital (AP-HP/University Hospital Federation IMPEC/Sorbonne University), one of the most renowned hospitals in Europe.

On the other hand, Dr. Sokol began his medical studies at Paris Cité University, showing early on a strong interest in health research. A chance meeting with the eminent Professor Philippe Marteau led him to Gastroenterology and the enigmas of the Intestinal Microbiota. Throughout his career, he also broadened his horizons by training in the United States, at Harvard University, where he shared experiences with leading scientists. Upon his return to France, he founded his own team where he researches on Fecal Transplantation, offering state-of-the-art therapeutic innovations.



Dr. Sokol, Harry

- Director of Microbiota, Gut and Inflammation at Sorbonne University, Paris, France
- Specialist Physician at the Gastroenterology Department of the Saint-Antoine Hospital (AP-HP), Paris, France
- Group Leader at the Institut Micalis (INRA)
- Coordinator of the Center of Microbiome Medicine of Paris FHU
- Founder of the pharmaceutical company Exeliom Biosciences (Nextbiotix)
- President of the Fecal Microbiota Transplantation Group
- Medical Specialist in different hospitals in Paris
- Doctorate in Microbiology at the Université Paris-Sud
- Postdoctoral Fellowship at the Massachusetts General Hospital, Harvard University Medical School
- Degree in Medicine, Hepatology and Gastroenterology at Université Paris Cité



Thanks to TECH, you will be able to learn with the best professionals in the world"

tech 16 | Course Management

Management



Dr. Fernández Montalvo, Mª Ángeles

- Degree in Biochemistry from the University of Valencia.
- Specialist Degree in Nutrition, Dietetics and Diet Therapy.
- Expert in Microbiological Food Analysis.
- Expert in Nutrition, Food and Cancer. Prevention and Treatment.
- Expert in Vegetarian, Clinical and Sports Nutrition.
- Specialist in food intolerances and the study of the intestinal Microbiota.
- Numerous courses on Intestinal Microbiota, methods of analysis and applications.
- Diploma in Natural and Orthomolecular Medicine.
- Expert in the current use of Nutricosmetics and Nutraceuticals in general.
- Expert in point-of-sale management in Pharmacies and Parapharmacies.
- Member of the Spanish Society of Probiotics and Prebiotics (SEPyP).
- Member of the Spanish Society of Dietetics (SEDCA).
- Member of the Spanish Society of Nutrition (SEÑ).

Course Management | 17 tech

Professors

Dr. Lombó Burgos, Felipe

- Doctor in Biology from the University of Oviedo.
- Professor at the university.

Dr. López López, Aranzazu

- Ph.D. in Biological Sciences
- Researcher in oral microbiology at FISABIO foundation.
- Public Health Research Center of Valencia.

Dr. Méndez García, Celia

- PhD in Microbiology from the University of Oviedo
- Research at Novartis Laboratories (Boston)

Dr. Gonzalez Rodríguez, Silvia P

- PhD in Medicine and Surgery from the University of Alcalá de Henares. Gynecology Specialist.
- Medical Subdirector, Research Coordinator and Clinical Chief of the Menopause and Osteoporosis Unit at the Velázquez Medical Cabinet (Madrid).

Dr. Álvarez García, Verónica

- Degree in Medicine.
- Digestive system specialist at the Central Hospital of Asturias (HUCA).

Dr. Solís Sánchez, Gonzalo

- Neonatologist of the Central University Hospital of Asturias (HUCA).
- Researcher, Associate Professor of the University of Oviedo.

Dr. Suárez Rodríguez, Marta

- Neonatologist of the Central University Hospital of Asturias (HUCA).
- Researcher and Professor of the Master's Degree in Early Care and the Master's Degree in Critical Care Nutrition at the University of Oviedo and other training courses.

Dr. Díaz Martín, Juan José

- Pediatric gastroenterologist at the Central Hospital of Asturias (HUCA).
- Member of the Spanish Society of Pediatric Gastroenterology, Hepatology and Nutrition.
- Associate Professor of Pediatrics at the University of Oviedo

Dr. Fernández Madera, Juan José

- Degree in Medicine.
- Specialist in Allergology and Clinical Immunology.
- Specialist in Sports Medicine.

05 Structure and Content

The structure of the contents has been designed by a team of professionals from the best hospitals and universities in Spain, aware of the relevance of current training to prevent, detect and intervene in those pathologies related to alterations of the Intestinal Microbiota, and committed to quality teaching through new educational technologies. All this, with the aim of training nutritionists much more competent and prepared to design diets that help and support the intestinal microbiome of patients.

The best contents are at the best university. Don't miss the opportunity to train in Intestinal Microbiotics with greater guarantees of success"

tech 20 | Structure and Content

Module 1. Intestinal Microbiota II. Intestinal Dysbiosis

- 1.1. What is Intestinal Dysbiosis? Consequences
- 1.2. Intestinal Barrier. Physiology. Function. Intestinal Permeability and Hyperpermeability. Relationship between Intestinal Dysbiosis and Intestinal Hyperpermeability
- 1.3. Relationship of Intestinal Dysbiosis and Other Types of Disorders: Immunological, Metabolic, Neurological and Gastric (Helicobacter Pylori)
- 1.4. Consequences of the Alteration of the Intestinal Ecosystem and its Relationship to Functional Digestive Disorders
 - 1.4.1. Inflammatory Bowel Disease IBD
 - 1.4.2. Chronic Inflammatory Bowel Diseases: Crohn's Disease. Ulcerative Colitis
 - 1.4.3. Irritable Bowel Syndrome (IBS) and Diverticulitis
 - 1.4.4. Intestinal Motility Disorders. Diarrhea. Diarrhea Caused by Clostridium Difficile. Constipation
 - 1.4.5. Digestive Disorders and Nutrient Malabsorption Problems: Carbohydrates, Proteins, and Fats
 - 1.4.6. Markers of Intestinal Inflammation: Calprotectin. Eosinophil Cationic Protein (ECP). Lysozyme.
 - 1.4.7. Leaky Gut Syndrome. Permeability Markers: Alpha-1 Antitrypsin. Zonulin. Tight Junctions and their Main Function
 - 1.4.7.1. Alteration of the Intestinal Ecosystem and its Relationship with Intestinal Infections
 - 1.4.7.1.1. Viral Intestinal Infections
 - 1.4.7.1.2. Bacterial Intestinal Infections
 - 1.4.7.1.3. Intestinal Infections due to Parasites



Structure and Content | 21 tech



- 1.5. Fungal Intestinal Infections. Intestinal Candidiasis
- 1.6. Composition of the Intestinal Microbiota in the Different Stages of Life
 - 1.6.1. Variation in Gut Microbiota Composition from the Neonatal-Early Childhood Stage to Adolescence. "Unstable Period"
 - 1.6.2. Composition of the Intestinal Microbiota in Adulthood. "Stable Period"
 - 1.6.3. Gut Microbiota Composition in the Elderly "Unstable Stage" Aging and Microbiota
- 1.7. Nutritional Modulation of Intestinal Dysbiosis and Hyperpermeability: Glutamine, Zinc, Vitamins, Probiotics, Prebiotics
- 1.8. Techniques for Quantitative Analysis of Microorganisms in Feces
- 1.9. Current Lines of Research

66

A unique, key and decisive experience to boost your professional development"

05 **Methodology**

This training provides you with a different way of learning. Our methodology uses a cyclical learning approach: *Re-learning*.

This teaching system is used in the most prestigious medical schools in the world, and major publications such as the **New England Journal of Medicine** have considered it to be one of the most effective.

Discover Re-learning, a system that abandons conventional linear learning, to take you through cyclical teaching systems: a way of learning that has proven to be extremely effective, especially in subjects that require memorization"

tech 24 | Methodology

At TECH we use the Case Method

In a given clinical situation, what would you do? Throughout the program you will be presented with multiple simulated clinical cases based on real patients, where you will have to investigate, establish hypotheses and, finally, resolve the situation. There is an abundance of scientific evidence on the effectiveness of the method. Nutritionists learn better, faster, and more sustainably over time.

With TECH, nutritionists can experience a way of learning that is shaking the foundations of traditional universities around the world.



According to Dr. Gérvas, the clinical case is the annotated presentation of a patient, or group of patients, which becomes a "case", an example or model that illustrates some peculiar clinical component, either because of its teaching potential or because of its uniqueness or rarity. It is essential that the case is based on current professional life, trying to recreate the real conditions of professional nutritional practice.

Did you know that this method was developed in 1912 at Harvard for law students? The case method consisted of presenting students with real-life, complex situations for them to make decisions and justify their decisions on how to solve them. In 1924, Harvard adopted it as a standard teaching method"

The effectiveness of the method is justified by four fundamental achievements:

- 1. Nutritionists who follow this method not only grasp concepts, but also develop their mental capacity by evaluating real situations and applying their knowledge.
- 2. The learning is solidly focused on practical skills that allow the nutritionist to better integrate the knowledge into clinical practice.
- 3. Ideas and concepts are understood more efficiently, given that the example situations are based on real-life.
- Students like to feel that the effort they put into their studies is worthwhile. This then translates into a greater interest in learning and more time dedicated to working on the course.




tech 26 | Methodology

Re-learning Methodology

At TECH we enhance the Harvard case method with the best 100% online teaching methodology available: Re-learning.

Our University is the first in the world to combine the study of clinical cases with a 100% online learning system based on repetition, combining a minimum of 8 different elements in each lesson, which represent a real revolution with respect to simply studying and analyzing cases.

The nutritionist will learn through real cases and by solving complex situations in simulated learning environments. These simulations are developed using state-of-the-art software to facilitate immersive learning.



Methodology | 27 tech

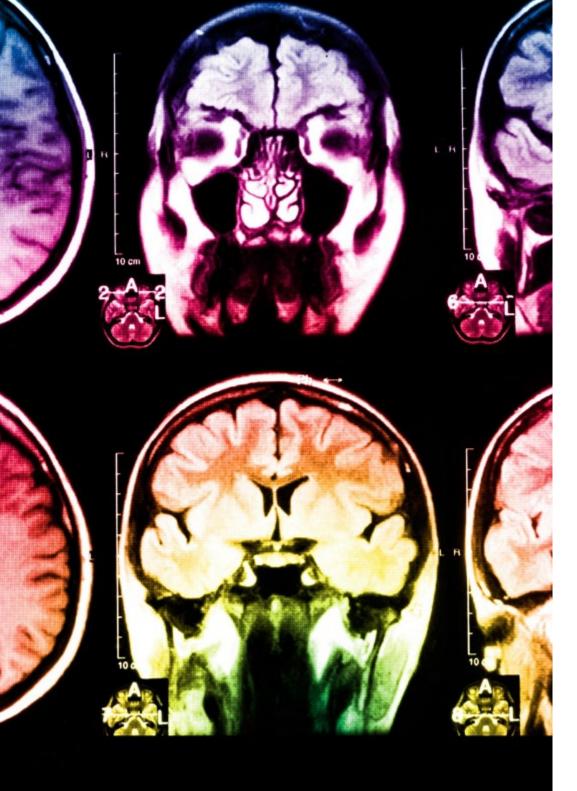
At the forefront of world teaching, the Re-learning method has managed to improve the overall satisfaction levels of professionals who complete their studies, with respect to the quality indicators of the best Spanish-speaking online university (Columbia University).

With this methodology we have have trained more than 45,000 nutritionists with unprecedented success, in all clinical specialties regardless of the workload. All this in a highly demanding environment, where the students have a strong socioeconomic profile and an average age of 43.5 years.

Re-learning will allow you to learn with less effort and better performance, involving you more in your training, developing a critical mindset, defending arguments, and contrasting opinions: a direct equation to success.

In our program, learning is not a linear process, but rather a spiral (we learn, unlearn, forget, and re-learn). Therefore, we combine each of these elements concentrically.

The overall score obtained by our learning system is 8.01, according to the highest international standards.



tech 28 | Methodology

In this program you will have access to the best educational material, prepared with you in mind:



Study Material

All teaching material is produced by the specialists who teach the course, specifically for the course, so that the teaching content is really specific and precise.

20%

15%

3%

15%

This content is then adapted in an audiovisual format that will create our way of working online, with the latest techniques that allow us to offer you high quality in all of the material that we provide you with.



Nutrition Techniques and Procedures on Video

We introduce you to the latest techniques, the latest educational advances, and the forefront of current nutritional procedures and techniques. All this, in first person, with the maximum rigor, explained and detailed for your assimilation and understanding. And best of all, you can watch them as many times as you want.



Interactive Summaries

We present the contents attractively and dynamically in multimedia lessons that include audio, videos, images, diagrams, and concept maps in order to reinforce knowledge.

This unique multimedia content presentation training system was awarded by Microsoft as a "European Success Story".



Additional Reading

Recent articles, consensus documents, international guides. in our virtual library you will have access to everything you need to complete your training.



Expert-Led Case Studies and Case Analysis

Effective learning ought to be contextual. Therefore, we will present you with real case developments in which the expert will guide you through focusing on and solving the different situations: a clear and direct way to achieve the highest degree of understanding.

20%

3%

7%

17%



Testing & Re-Testing

We periodically evaluate and re-evaluate your knowledge throughout the program, through assessment and self-assessment activities and exercises: so that you can see how you are achieving your goals.



Classes

There is scientific evidence suggesting that observing third-party experts can be useful.

Learning from an expert strengthens knowledge and memory, and generates confidence in our difficult future decisions.



Quick Action Guides

We offer you the most relevant contents of the course in the form of worksheets or quick action guides. A synthetic, practical, and effective way to help you progress in your learning.

06 **Certificate**

The Postgraduate Certificate in Microbiota and Intestinal Dysbiosis for Nutritionists guarantees you, in addition to the most rigorous and up-to-date training, access to a certificate issued by TECH Global University.

GG Suc rece

Successfully complete this training and receive your certificate without the hassle of travel or paperwork"

tech 32 | Certificate

This program will allow you to obtain your **Postgraduate Certificate in Microbiota and Intestinal Dysbiosis for Nutritionists** endorsed by **TECH Global University**, the world's largest online university.

TECH Global University is an official European University publicly recognized by the Government of Andorra (*official bulletin*). Andorra is part of the European Higher Education Area (EHEA) since 2003. The EHEA is an initiative promoted by the European Union that aims to organize the international training framework and harmonize the higher education systems of the member countries of this space. The project promotes common values, the implementation of collaborative tools and strengthening its quality assurance mechanisms to enhance collaboration and mobility among students, researchers and academics.

This **TECH Global University** title is a European program of continuing education and professional updating that guarantees the acquisition of competencies in its area of knowledge, providing a high curricular value to the student who completes the program.

Title: Postgraduate Certificate in Microbiota and Intestinal Dysbiosis for Nutritionists Modality: online Duration: 6 weeks Accreditation: 6 ECTS



tecn global university Postgraduate Certificate Microbiota and Intestinal Dysbiosis for Nutritionists » Modality: online » Duration: 6 weeks » Certificate: TECH Global University » Credits: 6 ECTS » Schedule: at your own pace » Exams: online

Postgraduate Certificate Microbiota and Intestinal Dysbiosis for Nutritionists

