## Professional Master's Degree Intensive Care Nursing

Endorsed by:







## Professional Master's Degree Intensive Care Nursing

- » Modality: online
- » Duration: 12 months
- » Certificate: TECH Global University
- » Credits: 60 ECTS
- » Schedule: at your own pace
- » Exams: online

Website: www.techtitute.com/us/nursing/professional-master-degree/master-intensive-care-nursing

## Index



## 01 Introduction

The Intensive Care Unit is one of the most specialized services, where the role of the nursing professional reaches a more advanced level of responsibility. Caring for patients with a severe prognosis or at high risk of complications requires a high degree of precision in nursing techniques and care throughout the recovery process. Constant updating in Nursing is key to acquire the competencies of a highly qualified professional and to guarantee the best care for the critical patient in intensive care.

5 5 5



GG

The new scenarios in Intensive Care Units demand new update programs, adapted to the real needs of nursing professionals, so that they can incorporate the advances in critical patient care"

## tech 06 Introduction

The provision of professional healthcare services within an Intensive Care Unit requires the acquisition of a highly specific set of knowledge and skills. Critical patient care is also one of the most specialized and evolving areas of the healthcare world. It is essential, therefore, that the nursing professional is able to respond adequately to these advances in scientific and technological knowledge by constantly updating their knowledge.

The content of this Professional Master's Degree is focused on the detailed updating of nursing professionals for the provision of care in intensive care areas, whose functions require high levels of qualification. An the other hand, to initiate their activity as professionals in the field of research.

Only with an adequate, focused and specialized updating program can the necessary knowledge and skills be acquired and maintained to respond to the needs of critically ill patients with criteria of efficiency, scientific rigor and the highest professional level. The work of nurses in Intensive Care Units increasingly requires competent professionals with specialized Knowledge, so that they are able to respond to the care needs that society and the progress of medicine pose. This way, they will become familiar with a wide range of techniques and procedures and acquire the skills required for the assessment and care planning for critically ill patients. Specific care and assistance is indispensable and can only be provided by qualified and specialised professionals with specific knowledge and skills.

Thanks to this Professional Master's Degree, students will complete their specialization in Intensive Care with an online methodology that will allow them to update their knowledge in the field, adapting their skills to their daily work.

> Constant updating is key to providing specialized nursing care with maximum quality and safety required by the critically ill patient"

This **Professional Master's Degree in Intensive Care Nursing** contains the most complete and up-to-date scientific program on the market. Its most notable features are:

- Development of more than 100 clinical cases presented by nursing professionals with expertise in intensive care and university professors with extensive experience in the critical patient. The graphic, schematic, and practical contents with which they are created, provide scientific and practical information on the disciplines that are essential for professional practice
- Assessment and monitoring of the critically ill patient; the latest international recommendations on life support maneuvers; critical care in patients with neurological, cardiovascular and respiratory disorders; care of the severe trauma patient in intensive care; pharmacology and transport in the critically ill patient, etc.
- Comprehensive systematized action plans for the main pathologies in the Intensive Care Medicine Unit
- Presentation of practical workshops on procedures, diagnosis, and treatment techniques in critical patients
- An algorithm-based interactive learning system for decision-making in the clinical situations presented throughout the course
- Practical clinical guides on approaching different pathologies
- With a special emphasis on evidence-based medicine and research methodologies in Intensive Care Nursing
- All of this will be complemented by theoretical lessons, questions to the expert, debate forums on controversial topics, and individual reflection assignments
- Availability of content from any device, fixed or portable, with an Internet connection

### Introduction | 07 tech



This Professional Master's Degree may be the best investment you can make when selecting an up-to-date program for two reasons: in addition to updating your knowledge in Nursing in Intensive Care, you will obtain a qualification from TECH Global University"

This Professional Master's Degree program is designed to update nursing professionals who work in Intensive Care Units, and who require a high level of qualification. The content is based on the latest scientific evidence and is organized in a didactic way to integrate theoretical knowledge into nursing practice. The theoretical-practical elements allow professionals to update their knowledge and help them to make the right decisions in patient care.

The multimedia content developed with the latest educational technology will provide the professional with situated and contextual learning, i.e., a simulated environment that will provide an immersive training program to train in real situations.

This program Scientific is designed around Problem-Based Learning, whereby the professional must try to solve the different professional practice situations that arise throughout the program. For this reason, the student will be assisted by an innovative, interactive video system created by renowned and experienced experts in the field of Intensive Care units who also have extensive teaching experience.

Update your knowledge through the Professional Master's Degree in Intensive Care Nursing, in a practical way that is adapted to your needs.

This Professional Master's Degree offers training in simulated environments, which provide immersive learning programmed to train in real situations.

# 02 **Objectives**

This program is designed to update the nursing professional's knowledge in order to provide quality care, based on the latest scientific evidence and to guarantee patient safety.



1.16

This Professional Master's Degree will allow you to acquire specialized knowledge in one of the most demanding areas while you combine it with your work activity, enhancing your career and helping you to open doors to your future"

16

## tech 10 | Objectives



### **General Objectives**

- Update essential knowledge in the nursing care of critically ill patients in order to increase the quality and safety of nursing practice in the Intensive Care Unit
- Acquire the necessary skills to provide comprehensive care to the critical patient with criteria of speed, efficiency and quality
- Review the fundamental principles of critical care nursing

With this Professional Master's Degree, you will acquire the necessary security in the performance of nursing practice in intensive care, helping you to grow personally and professionally"



## Objectives | 11 tech





### **Specific Objectives**

### Module 1. Organization and Management of an Intensive Care Unit

- Recognize the importance of proper management of the Intensive Care Unit
- Provide a safe patient environment in the intensive care unit by assessing and correcting the risk factors present

### Module 2. Evaluating and Monitoring of a Critically III Patient

- Describe the different modes of invasive and non-invasive monitoring of the critically ill patient, as well as their correct technique
- Analyze the importance of filling out the different nursing records used in the Intensive Care Unit, and interpret their value in the patient's rehabilitation process

### Module 3. Life Support

- Gain in-depth knowledge of life support and management of action protocols
- Know and understand the chains of survival for optimal patient care in different life-threatening situations
- Acquire advanced knowledge of life support in the adult patient
- Acquire advanced knowledge of life support in special situations
- Show the procedures performed on the CPR patient and knowledge of the most pioneering techniques

### Module 4. Critical Care in Patients with Cardiocirculatory Disorders

- In-depth knowledge of the anatomy and physiology of the cardiocirculatory system
- Identify the most frequent cardiocirculatory pathologies in the ICU
- Recognize different conditions and learn how to manage them in depth

## tech 12 | Objectives

### Module 5. Critical Care in Patients with Respiratory Disorders

- Develop advanced theoretical knowledge of respiratory physiology and fundamentals of mechanical ventilation
- Identify the main pathological ventilatory patterns
- Demonstrate new ventilation devices and therapies in the patient

### Module 6. Care in Patients with Neurological Disorders

- Gain in-depth knowledge of the anatomy and physiology of the nervous system
- Recognize the most common neurological pathologies in the ICU
- Identify cerebrovascular disease and delve into its approach and management
- Assess the coma patient, evaluate the degree of consciousness and provide specific care

### Module 7. Digestive and Renal Pathology in the ICU and Other Pathologies

- Examine the main digestive and renal pathologies treated in Intensive Care Nursing
- Review the procedures for ostomized digestive and urological patients
- Delve into critical care for intoxication and septic patients

### Module 8. Critical Care for Severe Trauma Patients

- Apply the appropriate therapeutic procedures to the critically ill patient
- Anticipate the most common complications derived from the pathological processes of critically ill patients and their treatment in order to prevent their occurrence

### Module 9. Pharmacology in Intensive Care

- Update the procedures for the use of the most frequent drugs in the intensive care unit
- Describe the therapeutic action and most important side effects of frequently used drugs in the intensive care unit
- Review the standards for administration of drug therapy in the intensive care unit

### Module 10. Critical Care for Paediatric Patients

- Recognize the most frequent pediatric and adult pathological processes in the Intensive Care Unit
- Adequate nursing care for the pediatric critical patient
- Perform the nursing role in a pediatric and adult basic and/or advanced life support situation according to the latest European Resuscitation Council recommendations

### Module 11. Hospital Transport

- Delve into the knowledge of the different types of medical transport used today and their evolution throughout history Develop knowledge of the fundamental characteristics of each type of transport and patient transfer
- Prepare and supervise in-hospital and inter-hospital transfer of the adult critically ill patient

### Module 12. Anesthesia and Surgery

- Describe the characteristics, process and treatment of malignant hyperthermia
- Identify and know how to apply the different types of anesthesia
- Provide care for the critical post-surgical patient
- Provide critical care to transplant patients
- Manage the crash cart in the nursing care of the anesthetized patient
- Intervene in possible perioperative complications
- Manage the patient admitted to post-anesthetic reanimation and recognize possible complications



## Objectives | 13 tech

### Module 13. Research Methodology in Intensive Care Nursing

- Learn how to retrieve quality specialized information in the Health Sciences
- Handle different reference managers
- Design qualitative and quantitative research
- Know the different types of instruments for critical reading
- Learn to write articles with a scientific structure, as well as to write case reports, reviews, articles, theses and dissertations

### Module 14. Latest Information on Coronavirus Infections

- Learn about the growth and evolution of Coronavirus in the world
- Delve into the microbiological characteristics of the disease
- Learn about the different epidemiological changes in coronavirus infections from their discovery to the present day
- Delve into the functioning of the immune system during Coronavirus infection
- Understand the pathogenesis and pathophysiology of coronavirus infections
- Know the main risk groups in Coronavirus infections
- Delve into the different methods of transmission of the disease
- Know the different methods of Biosafety in microbiology laboratories for the handling of Coronavirus samples
- Explore future challenges in the prevention, diagnosis and therapeutics of Coronavirus infections

## 03 **Skills**

After passing the assessments on the Professional Master's Degree in Intensive Care Nursing, the nursing professional will have acquired the professional skills required for quality nursing care, and updated based on the latest scientific evidence.

Through this program you will be able to update your knowledge of nursing care for patients in nursing services and you will be able to provide quality care to critical patients, based on the latest scientific evidence"

## tech 16 | Skills



### **General Skills**

- Possess and understand knowledge that provides a basis or opportunity to be original in the development and/or application of ideas, often in a research context
- Know how to apply acquired knowledge and problem-solving skills in new or unfamiliar environments within broader (or multidisciplinary) contexts related to the area of study
- Integrate knowledge and face the complexity of making judgments based on incomplete or limited information, including reflections on the social and ethical responsibilities linked to the application of their knowledge and judgments
- Know how to communicate conclusions, knowledge, and supporting arguments to specialized and non-specialized audiences in a clear and unambiguous way
- Acquire the learning skills that will enable further studying in a largely selfdirected or autonomous manner

## Transversal skills

- Develop within the profession in terms of working with other health professionals, acquiring skills to work as a team
- Recognize the need to maintain your professional skills and keep them up to date, with special emphasis on autonomous and continuous learning of new information
- Develop the capacity for critical analysis and research in your professional field

Take advantage of the opportunity and take the step to get up to speed on the latest developments in Intensive Care management"

## Specific Skills

- Provide comprehensive care to the person to solve the health problems that affect them at medical care to patients who and in the immediate future, either, individually or as members of a multidisciplinary team
- Prioritize situations, resolve problems and make decisions when caring for critical patients in emergency situations
- Provide adequate technical and professional health care to the critically ill patient, in accordance with the scientific knowledge and technological development of each moment and with the quality and safety levels established in the applicable legal and deontological norms
- Plan and deliver nursing care to the critically ill patient and their families and caregivers, based on quality standards
- Incorporate safety principles including ergonomics, proper patient handling and mobilization, and infection control into the work routine
- Establish effective communication with patients, families and groups served, as well as with the rest of the work team
- Through your work within a multidisciplinary team, contribute to the process of organ and tissue donation
- Safely and appropriately manage frequently used medications in the intensive care unit

- Use rigorously, safely and confidently the diagnostic aids characterized by complex technology
- Establish an effective therapeutic relationship with patients and their family members to be established. This will help them to cope more effectively with emergency situations
- Manage scientific databases for carrying out reviews and bibliographic searches of scientific studies
- Formulate, implement and evaluate standards, action guidelines and protocols specific to Emergency Nursing practice
- Conduct a critical and in-depth study on a topic of scientific interest in the field of Intensive Care Nursing
- Communicate result findings after having analyzed, evaluated, and synthesized the data
- Manage healthcare resources with efficiency and quality criteria
- Work as part of a team providing expert knowledge in the field of Critical Care
- Educate users on health issues so that they acquire healthy lifestyles, in order to avoid situations that may compromise their health

## 04 Course Management

Willing & Lange

The creation of the materials has been carried out by a team of expert professionals in Intensive Care Nursing, who carry out their professional activity in leading hospital centers and intensive care units, contributing the experience gained in their jobs throughout their careers to this program.

66

Learn about the latest advances in Intensive Care Nursing from leading professionals"

### tech 20 | Course Management

### **International Guest Director**


Dr. Anselmo Caricato is a distinguished Italian physician and academic with a prestigious career in the field of Anesthesiology and Intensive Care. Throughout his career, this expert has continuously participated in research projects together with specialists from different European countries and scientific institutions. As a result, he has become a true reference in the management of traumatic injuries and other critical neurological conditions.

Among other lines of work, he has collaborated with several clinical trials, such as the Eurotherm 3235 Trial and with the European Brain Injury Consortium. He has also analyzed the efficacy and safety of several innovative treatments to further the study of neurological contusions.

His results have been widely endorsed by the most prestigious scientific publications. Proof of this are the more than 60 peer-reviewed articles that have been published in high impact global journals such as Stroke, Critical Care Medicine, International Journal of Critical Illness and Injury Science, Neurological Research, and many others. At the same time, he is listed as a member of the Editorial Board of the World Journal of Critical Care Medicine and the Austin Journal of Emergency and Critical Care Medicine.

As for his professional career, this expert, who obtained his degree in Medicine and Surgery at the Catholic University of the Sacred Heart in Rome, has been linked to the "A. Gemelli" University Hospital. From that institution he headed the Trauma Intensive Care Unit in the Emergency Department for several years.

He has also collaborated as an Intensive Care physician in the Vatican City. On the other hand, in parallel to his healthcare work, this specialist has held active academic functions, mainly in conjunction with his alma mater. Based on his distinguished career, he has been selected as Director of the American Trauma Life Support Program at the "A. Gemelli" University Hospital.



## Dr. Caricato, Anselmo

- Chief of Neurosurgical Intensive Care at A. Gemelli University Hospital, Rome, Italy
- Intensive Care Physician in Vatican City, Italy
- Director of the ATLS (American Trauma Life Support) Program at "A. Gemelli" University Hospital, Rome, Italy
- Academic of the Faculty of Medicine and Surgery of the Catholic University of the Sacred Heart
- Reviewer and contributor to the Editorial Board of the World Journal of Critical CareMedicine and Austin Journal of Emergency and Critical Care Medicine
- Member of: Italian Society of Anesthesia, Analgesia, Resuscitation and Intensive Care Medicine, Neuroanesthesia and Neurointensive Care Study Coordination Group, Neuroanesthesia and Neurointensive Care Group

Thanks to TECH, you will be able to learn with the best professionals in the world"

66

## tech 22 | Course Management

### **Guest Director**



Management




### Ms. Díez Sáenz, Cristina

- Head of Critical Care Unit, Gregorio Marañón GUH
- Head Nurse of the Adult Intensive Care Unit at Gregorio Marañón General University Hospital
- Nursing Supervisor of the Gregorio Marañón ICU
- Nurse Assistant in different areas of hospitalization in different health centers and hospitals
- Participation as a collaborating researcher in the multicenter project "National validation of the scale of satisfaction with nursing care from the perspective of the critically ill patient"

### Ms. Lospitao Gómez, Sara

- Intensive Care and Interventional Cardiology Nurse in FUH
- Intensive Care and Interventional Cardiology at Fuenlabrada University Hospital (FUH)
- \* Post-surgical Intensive Care Unit and Cardiac Surgery Nurse at Polytechnic University of Cataluña. 12 de Octubre Hospital
- Coronary Intensive Care Unit Nurse. 12 de Ocutbre Hospital
- \* Nurse of the Interventional Cardiology Unit (Hemodynamics, EEF and Implants)
- Responsible for RRSS #TEAyudamos and Member of the group #JuntosxElCáncer
- Instructor in SVA by the National CPR Plan of the SEMICYUC
- Member of: Care Sub-Commission (FUH), Care Commission (FUH), Secretary of the Ulcers and Wounds Working Group (FUH)



### Course Management | 23 tech

### Professors

### Ms. Álvarez Carrascal, Inmaculada

- Nurse in ICU, Gregorio Marañón GUH
- Nurse referent of security in ICU, Gregorio Marañón GUH
- Critical Care Nurse, Gregorio Marañón GUH
- Operating Room Instrumentalist Nurse. Churchill Hospital, (Oxford) United Kingdom

### Mr. González Palacios, Rubén

- Critical Care Nurse at Gregorio Marañón GUH
- Nurse assistant in the Internal Medicine Unit of the Doce de Octubre GUH (Madrid)
- Nurse assistant in different Primary Care centers in the Community of Madrid
- Developer of the mobile application "Compatibility drugs" for intravenous drug compatibility
- Participant in several international congresses

### Mr. Ruiz-Henestrosa Campos, Manuel Jesús

- Attending Nurse at Gregorio Marañón General University Hospital
- Assistance Nurse Puerta del Mar GUH
- Head of Emergency Unit at Gregorio Marañón GUH

## 05 Structure and Content

The structure of the syllabus has been designed by a team of professionals who are aware of the implications of the training of the nursing professional in the approach to the critical patient, and who are conscious of the current relevance of training, and are committed to quality teaching through new educational technologies.

This Professional Master's Degree in Intensive Care Nursing contains the most complete and up-to-date scientific program on the market"

O V NED

### tech 26 | Structure and Content

### Module 1. Organization and Management of an Intensive Care Unit

- 1.1. Historical Review
- 1.2. Professional Discretion
- 1.3. Features of the Intensive Care Unit. ICU Equipment and Apparatus
- 1.4. Intensive Care Nursing
- 1.5. Role of the Critical Care Nurse: Burnout Syndrome
- 1.6. Intensive Care Unit Nursing Management
- 1.7. Security Culture
- 1.8. Humanization in the Intensive Care Unit

### Module 2. Evaluating and Monitoring of a Critically III Patient

- 2.1. Basic Aspects of Monitoring a Critically III Patient
- 2.2. Cardiac and Respiratory Activity
- 2.3. Hemodynamic Status
- 2.4. Neurological Status
- 2.5. Delirium in Intensive Care Units
- 2.6. Monitoring of Sedoanalgesia in Critical Care
- 2.7. Analytical Controls in ICU
- 2.8. Intensive Care Nursing Records
- 2.9. Peripheral Arterial System Examination
- 2.10. Preload Monitoring. Ultrasound

### Module 3. Life Support

- 3.1. General Aspects
- 3.2. Basic Electrocardiography and Arrhythmias
- 3.3. Basic Life Support and AED in Adults
- 3.4. Peripartum Arrhythmia
- 3.5. Airway Management
- 3.6. Advanced Life Support in Adults
- 3.7. Routes of Administrating Medication
- 3.8. Resuscitation in Special Cases
- 3.9. Basic Life Support and AED in Children
- 3.10. Recognition and Management of Critically III Children
- 3.11. Advanced Airway Management in Pediatrics
- 3.12. Basics of Mechanical Ventilation in Pediatrics
- 3.13. Infusion Routes and Drugs in Pediatric CPR
- 3.14. Pediatric VAS Algorithms and Arrhythmia Treatment
- 3.15. Neonatal Resuscitation
- 3.16. Post-resuscitation Stabilization and Neonatal Transport

### Module 4. Critical Care in Patients with Cardiocirculatory Disorders

- 4.1. Anatomy of the Cardiocirculatory System
- 4.2. Cardiocirculatory System Physiology
- 4.3. Heart Failure and Acute Pulmonary Edema
- 4.4. Ischemic Heart Disease
- 4.5. Cardiac Arrhythmias
- 4.6. Cardiogenic Shock
- 4.7. Valvulopathies
- 4.8. Pericarditis
- 4.9. Aneurysm and Aortic Dissection
- 4.10. Hypertensive Emergencies
- 4.11. ECG and Monitoring
- 4.12. Electrical Therapies: Cardioversion and Defibrillation
- 4.13. Fibrinolysis
- 4.14. Percutaneous Coronary Intervention
- 4.15. Aortic Counterpulsation Balloon Pump
- 4.16. Pacemaker

## Structure and Content | 27 tech

### Module 5. Critical Care in Patients with Respiratory Disorders

- 5.1. Anatomophysiologic and Physiologic Memory of the Cardiocirculatory System
- 5.2. Acute Respiratory Failure
- 5.3. Adult Respiratory Distress Syndrome
- 5.4. Pulmonary Embolism
- 5.5. COPD Flare-up
- 5.6. Asthmatic Status
- 5.7. Pneumonia and Bronchopneumonia
- 5.8. Neuromuscular Alterations that Affect Respiration
- 5.9. Procedures: Oxygen Therapy
- 5.10. Procedures: Airway Access
- 5.11. Procedures: Aspiration of Tracheobronchial Secretions
- 5.12. Procedures: Thoracocentesis and Chest Drains
- 5.13. Extracorporeal Membrane Oxygenation System (ECMO)
- 5.14. Concept of Mechanical Ventilation. Respirators and Parameters
- 5.15. Mechanical Ventilation Methods
- 5.16. Ventilator Alarms
- 5.17. Nursing Care of Mechanically Ventilated Patients
- 5.18. Removing MV
- 5.19. Non-Invasive Mechanical Ventilation
- 5.20. Mechanical Ventilation in Tracheostomized Patients

### Module 6. Care in Patients with Neurological Disorders

- 6.1. Anatomophysiological Review of the Nervous System
- 6.2. Cerebrovascular Disease. Code Stroke
- 6.3. Intracranial Hypertension
- 6.4. Delirium
- 6.5. Guillain-Barré Syndrome
- 6.6. Seizures and Status Convulsus
- 6.7. Meningitis and Lumbar Puncture Practice
- 6.8. Comatose Patient
- 6.9. Pain and Sedoanalgesia
- 6.10. Neurological Assessment in ICU: Most Frequently Used Diagnostic Tests

### Module 7. Digestive and Renal Pathology in the ICU and Other Pathologies

- 7.1. Gastrointestinal bleeding
- 7.2. Intestinal Obstruction
- 7.3. Inflammatory Bowel Disease
- 7.4. Mesenteric Ischemia
- 7.5. Acute Abdomen
- 7.6. Fulminant Hepatic Failure
- 7.7. Albumin-Based Liver Replacement System
- 7.8. Acute Pancreatitis
- 7.9. Intestinal Ostomy Patient: Colostomy
- 7.10. Intestinal Ostomy Patient: Ileostomy
- 7.11. Disseminated Intravascular Coagulation
- 7.12. Multiorgan Failure
- 7.13. Endocrinometabolic Alterations
- 7.14. Acute Renal Failure in the ICU
- 7.15. Urostomy Patient
- 7.16. Critical Care in Poisoning
- 7.17. Critical Care in Digestive Pathologies
- 7.18. Nosocomial Infections in the ICU
- 7.19. Sepsis and Septic Shock
- 7.20. Nursing Care in the Septic Patient

### Module 8. Critical Care for Severe Trauma Patients

- 8.1. The Critically III Burns Patient
- 8.2. The Polytraumatized Patient
- 8.3. Initial Assessment of the Polytraumatized Patient
- 8.4. TBI and Spinal Trauma. Spinal cord Injury
- 8.5. Thoracic and Abdominal Trauma. Hypovolemic Shock
- 8.6. Trauma to Extremities
- 8.7. Trauma in Special Situations(I)
- 8.8. Trauma in Special Situations (II)

## tech 28 | Structure and Content

### Module 9. Pharmacology in Intensive Care

- 9.1. Basic Concepts in Pharmacology
- 9.2. Drug Administration Safety
- 9.3. Most Frequently Used Drugs: Analgesia, Sedation and Muscle Relaxants
- 9.4. Most Frequently Used Drugs: Antiarrhythmics, Vasodilators and Inotropes
- 9.5. Most Frequently Used Drugs: Respiratory System and Antibiotics
- 9.6. Drug Administration Precautions: Oral and Enteral, Parenteral, and Transfusion
- 9.7. Drug Administration Precautions: Cytostatics, Epidural, PCA and Insulin Pumps
- 9.8. Formulas and Dosis Calculation
- 9.9. Enteral Nutrition at and Parenteral
- 9.10. Pharmacology in Pediatrics

#### Module 10. Critical Care for Pediatric Patients

- 10.1. Most Common Disorders in Newborns
- 10.2. Polytraumatized Children
- 10.3. Needs Assessment and Pediatric Rating Scales
- 10.4. Pediatric Assessment Triangle
- 10.5. Airway and Ventilatory Management for Critically III Pediatric Patients
- 10.6. Nursing Techniques for Critically III Pediatric Patients
- 10.7. Pediatric Postoperative Care
- 10.8. Pediatric Pain
- 10.9. Care for Premature Infants
- 10.10. End of Life Care

### Module 11. Hospital Transport

- 11.1. Intrahospital Transfer of the Critically III Patient
- 11.2. Out-of-hospital Transfer and ISOBAR
- 11.3. Intrahospital Neonatal Transport
- 11.4. Driving and Road Safety
- 11.5. Immobilization and Transfer

### Module 12. Anesthesia and Surgery

- 12.1. Malignant Hyperthermia
- 12.2. Types of Anesthesia
- 12.3. Critical Postoperative Patient
- 12.4. Cardiac Surgery
- 12.5. Critical Care in Transplant Patients
- 12.6. Nursing Care in Patients under Anesthesia Crash Cart
- 12.7. Postoperative Complications
- 12.8. Interventions that May Prevent Perioperative Complications
- 12.9. Patient Admission to the Post-Anesthesia Recovery Unit
- 12.10. Possible Complications to the Post-Anesthesia Recovery Unit

#### Module 13. Research Methodology in Intensive Care Nursing

- 13.1. Recovery of Quality Information Specializing in Health Sciences
  - 13.1.1. Development of a Bibliographic Search
  - 13.1.2. Knowledge of Different Information Sources: General Search Engines (Google Scholar, Scopus), Databases (PubMed, Embase, Cinahl) and Clearinghouse Clinical Practice Guidelines
  - 13.1.3. Designing Complex Search Strategies
  - 13.1.4. Refinement of Search Results
  - 13.1.5. Creating Bibliographic Alerts
- 13.2. Bibliographic Reference Management
  - 13.2.1. Introduction to Bibliographic Reference Managers
  - 13.2.2. Importing References into the Zotero Reference Manager
  - 13.2.3. PDF Metadata Extraction
  - 13.2.4. Use of Tags or Metatags to Classify the Bibliography
  - 13.2.5. Including References in the Text (Word). Vancouver Style
  - 13.2.6. Social Web and Group Work
- 13.3. Critical Reading on Outcomes Research
  - 13.3.1. Introduction. Critical Reading
  - 13.3.2. Some Basic Concepts in Epidemiology
  - 13.3.3. Qualitative Research Designs
  - 13.3.4. Quantitative Research Designs
  - 13.3.5. Instruments for Critical Reading

### Structure and Content | 29 tech

- 13.4. How to Prepare a Research Protocol
  - 13.4.1. Headings that Make Up the Protocol of a Research Project
  - 13.4.2. Editorial Staff articles with Scientific Structure
  - 13.4.3. Writing a Case Report, Review, Qualitative Research Article, and a Thesis or Dissertation
  - 13.4.4. Style in Scientific Communication
- 13.5. Master's Thesis: Academic Work of Bibliographic Review and Research
  - 13.5.1. The Importance of a Master's Thesis
  - 13.5.2. Proposal and Feasibility of a Master's Thesis
  - 13.5.3. Recommendations for the Preparation of the Master's Thesis
  - 13.5.4. Development and Evaluation of the Master's Thesis
  - 13.5.5. Recommendations for the Defence of the Master's Thesis

### Module 14. Latest Information on Coronavirus Infections

- 14.1. Discovery and Evolution of Coronaviruses
  - 14.1.1. Discovery of Coronaviruses
  - 14.1.2. Global Trends in Coronavirus Infections
- 14.2. Main Microbiological Characteristics and Members of the Coronavirus Family
  - 14.2.1. General Microbiological Characteristics of Coronaviruses
  - 14.2.2. Viral Genome
  - 14.2.3. Principal Virulence Factors
- 14.3. Epidemiological Changes in Coronavirus Infections from its Discovery to the Present
  - 14.3.1. Morbidity and Mortality of Coronavirus Infections from their Emergence to the Present
- 14.4. The Immune System and Coronavirus Infections
  - 14.4.1. Immunological Mechanisms Involved in the Immune Response to Coronaviruses
  - 14.4.2. Cytokine Storm in Coronavirus Infections and Immunopathology
  - 14.4.3. Modulation of the Immune System in Coronavirus Infections. Topics
- 14.5. Pathogenesis and Pathophysiology of Coronavirus Infections
  - 14.5.1. Pathophysiological and Pathogenic Alterations in Coronavirus Infections
  - 14.5.2. Clinical Implications of the Main Pathophysiological Alterations

- 14.6. Risk Groups and Transmission Mechanisms of Coronaviruses
  - 14.6.1. Main Sociodemographic and Epidemiological Characteristics of Risk Groups Affected by Coronavirus
  - 14.6.2. Coronavirus Mechanisms of Transmission
- 14.7. Natural History of Coronavirus Infections
  - 14.7.1. Stages of Coronavirus Infection
- 14.8. Latest Information on Microbiological Diagnosis of Coronavirus Infections
  - 14.8.1. Sample Collection and Shipment
  - 14.8.2. PCR and Sequencing
  - 14.8.3. Serology Testing
  - 14.8.4. Virus Isolation
- 14.9. Current Biosafety Measures in Microbiology Laboratories for Coronavirus Sample Handling
  - 14.9.1. Biosafety Measures for Coronavirus Sample Handling
- 14.10. Up-to-Date Management of Coronavirus Infections
  - 14.10.1. Prevention Measures
  - 14.10.2. Symptomatic Treatment
  - 14.10.3. Antiviral and Antimicrobial Treatment in Coronavirus Infections
  - 14.10.4. Treatment of Severe Clinical Forms
- 14.11. Future Challenges in the Prevention, Diagnosis, and Treatment of Coronavirus
  - 14.11.1. Global Challenges for the Development of Prevention, Diagnostic, and Treatment Strategies for Coronavirus Infections

A unique, key, and decisive training experience to boost your professional development"

# 06 **Methodology**

This academic program offers students a different way of learning. Our methodology uses a cyclical learning approach: **Relearning.** 

This teaching system is used, for example, in the most prestigious medical schools in the world, and major publications such as the **New England Journal of Medicine** have considered it to be one of the most effective.

*B* Discover Relearning, a system that abandons conventional linear learning, to take you through cyclical teaching systems: a way of learning that has proven to be extremely effective, especially in subjects that require memorization"

## tech 32 | Methodology

### At TECH Nursing School we use the Case Method

In a given situation, what should a professional do? Throughout the program, students will face multiple simulated clinical cases, based on real patients, in which they will have to do research, establish hypotheses, and ultimately resolve the situation. There is an abundance of scientific evidence on the effectiveness of the method. Nurses learn better, faster, and more sustainably over time.

With TECH, nurses can experience a learning methodology that is shaking the foundations of traditional universities around the world.



According to Dr. Gérvas, the clinical case is the annotated presentation of a patient, or group of patients, which becomes a "case", an example or model that illustrates some peculiar clinical component, either because of its teaching power or because of its uniqueness or rarity. It is essential that the case is based on current professional life, in an attempt to recreate the real conditions in professional nursing practice.

Did you know that this method was developed in 1912, at Harvard, for law students? The case method consisted of presenting students with real-life, complex situations for them to make decisions and justify their decisions on how to solve them. In 1924, Harvard adopted it as a standard teaching method"

The effectiveness of the method is justified by four fundamental achievements:

- 1. Nurses who follow this method not only grasp concepts, but also develop their mental capacity, by evaluating real situations and applying their knowledge.
- 2. The learning process has a clear focus on practical skills that allow the nursing professional to better integrate knowledge acquisition into the hospital setting or primary care.
- 3. Ideas and concepts are understood more efficiently, given that the example situations are based on real-life.
- Students like to feel that the effort they put into their studies is worthwhile. This then translates into a greater interest in learning and more time dedicated to working on the course.



## tech 34 | Methodology

### **Relearning Methodology**

At TECH we enhance the case method with the best 100% online teaching methodology available: Relearning.

This university is the first in the world to combine case studies with a 100% online learning system based on repetition combining a minimum of 8 different elements in each lesson, which is a real revolution compared to the simple study and analysis of cases.

> The nurse will learn through real cases and by solving complex situations in simulated learning environments. These simulations are developed using state-of-the-art software to facilitate immersive learning.



## Methodology | 35 tech

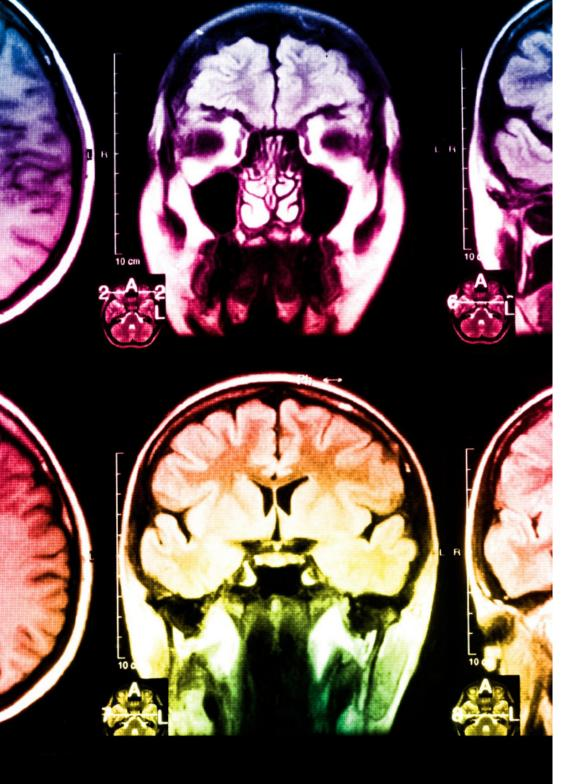
At the forefront of world teaching, the Relearning method has managed to improve the overall satisfaction levels of professionals who complete their studies, with respect to the quality indicators of the best online university (Columbia University).

With this methodology we have trained more than 175,000 nurses with unprecedented success in all specialities regardless of practical workload. Our pedagogical methodology is developed in a highly competitive environment, with a university student body with a strong socioeconomic profile and an average age of 43.5 years old.

Relearning will allow you to learn with less effort and better performance, involving you more in your specialization, developing a critical mindset, defending arguments, and contrasting opinions: a direct equation to success.

In our program, learning is not a linear process, but rather a spiral (learn, unlearn, forget, and relearn). Therefore, we combine each of these elements concentrically.

The overall score obtained by TECH's learning system is 8.01, according to the highest international standards.



## tech 36 | Methodology

This program offers the best educational material, prepared with professionals in mind:



#### **Study Material**

All teaching material is produced by the specialists who teach the course, specifically for the course, so that the teaching content is really specific and precise.

20%

15%

3%

15%

These contents are then adapted in audiovisual format, to create the TECH online working method. All this, with the latest techniques that offer high-quality pieces in each and every one of the materials that are made available to the student.



#### **Nursing Techniques and Procedures on Video**

We introduce you to the latest techniques, to the latest educational advances, to the forefront of current medical techniques. All of this in direct contact with students and explained in detail so as to aid their assimilation and understanding. And best of all, you can watch them as many times as you want.



#### **Interactive Summaries**

The TECH team presents the contents attractively and dynamically in multimedia lessons that include audio, videos, images, diagrams, and concept maps in order to reinforce knowledge.

This exclusive educational system for presenting multimedia content was awarded by Microsoft as a "European Success Story".



### Additional Reading

Recent articles, consensus documents and international guidelines, among others. In TECH's virtual library, students will have access to everything they need to complete their course.

## Methodology | 37 tech



### **Expert-Led Case Studies and Case Analysis**

Effective learning ought to be contextual. Therefore, TECH presents real cases in which the expert will guide students, focusing on and solving the different situations: a clear and direct way to achieve the highest degree of understanding.

20%

3%

7%

17%



### **Testing & Retesting**

We periodically evaluate and re-evaluate students' knowledge throughout the program, through assessment and self-assessment activities and exercises, so that they can see how they are achieving their goals.



#### Classes

There is scientific evidence suggesting that observing third-party experts can be useful.

Learning from an Expert strengthens knowledge and memory, and generates confidence in future difficult decisions.



#### Quick Action Guides

TECH offers the most relevant contents of the course in the form of worksheets or quick action guides. A synthetic, practical, and effective way to help students progress in their learning.

## 07 **Certificate**

The Professional Master's Degree in in Intensive Care Nursing guarantees, in addition to the most rigorous and updated training, access to a Professional Master's Degree issued by TECH Global University.



Successfully complete this program and receive your university degree without travel or laborious paperwork"

## tech 40 | Certificate

This private qualification will allow you to obtain a **Professional Master's Degree diploma in Intensive Care Nursing** endorsed by **TECH Global University**, the world's largest online university.

**TECH Global University** is an official European University publicly recognized by the Government of Andorra (*official bulletin*). Andorra is part of the European Higher Education Area (EHEA) since 2003. The EHEA is an initiative promoted by the European Union that aims to organize the international training framework and harmonize the higher education systems of the member countries of this space. The project promotes common values, the implementation of collaborative tools and strengthening its quality assurance mechanisms to enhance collaboration and mobility among students, researchers and academics. This **TECH Global University** private qualification is a European program of continuing education and professional updating that guarantees the acquisition of competencies in its area of knowledge, providing a high curricular value to the student who completes the program.

Title: Professional Master's Degree in Intensive Care Nursing Modality: online Duration: 12 months Accreditation: 60 ECTS



\*Apostille Convention. In the event that the student wishes to have their paper diploma issued with an apostille, TECH Global University will make the necessary arrangements to obtain it, at an additional cost.

tecn global university **Professional Master's** Degree Intensive Care Nursing » Modality: online » Duration: 12 months » Certificate: TECH Global University » Credits: 60 ECTS » Schedule: at your own pace » Exams: online

## **Professional Master's Degree** Intensive Care Nursing

Endorsed by:



