



Postgraduate Diploma

Renal Transplantation for Nursing

» Modality: online

» Duration: 6 months

» Certificate: TECH Technological University

» Dedication: 16h/week

» Schedule: at your own pace

» Exams: online

We bsite: www.techtitute.com/pk/nursing/postgraduate-diploma/postgraduate-diploma-renal-transplantation-nursing

Index

06

Certificate

p. 30





tech 06 | Introduction

Nursing plays a decisive role in the care of the patient with chronic kidney disease, both from its onset and in later stages. In addition to skills in renal replacement techniques such as the acquisition of specific professional competencies, specific and quality care is required at the different stages of renal disease.

The care of the nephrological patient, including renal function replacement techniques, has made significant advances in recent years, both in Renal Transplantation and in the health care of the nephrological patient, requiring specialized and continuous nursing specialization. Such specialized expertise is rarely found in the usual curriculum specialization, so many nurses are unaware of important aspects of caring for these patients. Specialization in this sense is necessary to guarantee a minimum quality of care.

This Postgraduate Diploma in Renal Transplantation for Nursing contains the most complete and up-to-date scientific program on the market. The most important features of the program include:

- Development of clinical cases presented by experts in the different areas of multidisciplinary knowledge. practical contents, with which they are conceived, gather a scientific and assistance inespecialization on those disciplines that are essential for professional practice.
- · New developments in Renal Transplantation for Nursing.
- Algorithm-based interactive learning system for decision-making in the presented clinical situations.
- With a special emphasis on evidence-based nursing and Renal Transplantation Research Methodologies for Nursing.
- All this will be complemented by theoretical lessons, questions to the expert, debate forums on controversial topics, and individual reflection assignments.
- Content that is accessible from any fixed or portable device with an Internet connection.



Introduction | 07 tech



This Postgraduate Diploma may be the best investment you can make in the selection of a refresher program for two reasons: in addition to updating your knowledge in Renal Transplantion for Nursing, you will obtain a certificate from TECH - Technological University"

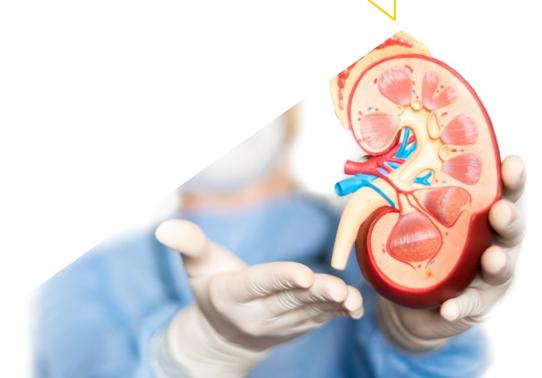
Its teaching staff includes health professionals from the fields of nursing and nephrological medicine, who contribute their work experience to this specialization, as well as renowned specialists belonging to leading scientific societies.

The multimedia content developed with the latest educational technology will provide the professional with situated and contextual learning, i.e., a simulated environment that will provide an immersive training program to train in real situations.

The design of this program is based on Problem Based Learning, by means of which the nursing professional must try to solve the different professional practice situations that arise throughout the course. This will be done with the help of an innovative interactive video system developed by renowned experts in the field of nephrology with extensive teaching experience.

The Postgraduate Diploma allows training in simulated environments, which provide immersive learning programmed to train for real situations.

Includes clinical cases to bring the development of the program as close as possible to the reality of nursing care.







tech 10 | Objectives



General Objectives

- Review the most frequent procedures, techniques and care in routine clinical practice in the approach to the chronic renal patient before and after Renal Transplantation.
- Optimize the quality and care of transplant patients, providing more qualified healthcare professionals.
- Optimize the quality and care of transplanted patients, providing more qualified healthcare professionals.



Specific Objectives

- Acquire basic knowledge on the fundamental aspects of diagnosis, etiology, pathophysiology and prevention of kidney disease.
- Identify the risk factors of kidney disease and its different stages.
- Identify signs and symptoms that indicate pathology of renal origin.
- Gain up-to-date knowledge of the different examination methods in Nephrology.
- Broaden knowledge in the promotion of self-care.
- Acquire knowledge of how to deal with a renal patient in the emergency department.
- Know how renal insufficiency affects the different stages of the drugs administered.
- Know the different techniques for removal of organs from a donor.
- Know how to manage and approach a kidney transplant patient.
- Gain up-to-date knowledge of the diagnostic aspects of death.





Objectives | 11 tech

- Know the diagnostic tests and maintenance of the cadaveric donor.
- · Gain skills in donor interviewing.
- Gain up-to-date knowledge of the nursing care of a transplant recipient.
- Acquire skills in the approach and management of complications in the transplant recipient.
- Know the symptoms of kidney rejection and now how to confront the complications.
- Gain skills in the use of new technologies in caring for a chronic renal patient.
- Describe the different digital didactic resources that we can recommend to a chronic renal patient.
- Acquire skills in the use of new technologies applied to chronic renal patients.
- Develop competencies and skills to empower the chronic renal patient.
- Know the current status and benefits of the use of ICT in the Chronic Kidney Disease procedures.
- Understand and manage the research process in the field of healthcare and renal patients.
- Gain up-to-date knowledge of the Nursing Research design.
- Acquire skills in the different quantitative and qualitative research techniques.
- Describe the different methodologies in care research.
- Broaden knowledge of qualitative research.
- Know the ICT resources used for care research in renal patients.





tech 14 | Course Management

Management



Dr. Molina Fuillerat, Ruth

- Diploma in Nursing from the University of Cadiz, with a extensive experience working in Nephrology Services. Dialysis. Doctor Negrín Hospital (Las Palmas de Gran Canaria), Torrecárdenas Hospital (Almería) y Virgen de las Nieves Hospital y Clínico San Cecilio Hospital, (Granada). Currently wokring in the hemodialysis unit at Campus de la Salud Hospital (Granada) Co-author of the health application Dialysis 24h.
 - 1st prize Hinnovar de Novartis, 2014 edition, Hospital Management Category
 - Accésit Professor Barea Award 2015 "Effect of a support tool on adherence to treatment, anxiety and quality of life of dialysis
 patients".
- Award for the isysCore Foundation, naming Dialysis 24h as the second best app in Spain
- Bandera de Andalucía 2015 for the commitment, dedication and devotion as a nurse in the Dialysis 24h app.
- Albert Jovell Award 2016 Accésit to Diálisis 24h app for "Best initiative that improves patient health outcomes, developed by healthcare professionals, individually or as a team".

Professors

Fraile Bravo, Mercedes

- Diploma in Nursing
- Degree in Social and Cultural Anthropology
- PhD in Nursing
- Associate Professor at University of Extremadura
- Care Coordinator
- Extremadura Health Service

González Lobo, María Ángeles

- Diploma in Nursing
- Specialist Nurse in Surgery and Dialysis
- Member of the Organ Transplant and Kidney Implant Team in Granada
- Virgen de Las Nieves Hospital Granada, Spain



Course Management | 15 tech

Dr. López-González Gila, Juan de Dios

- Degree in Medicine and Surgery
- Nephrology Resident
- Virgen de Las Nieves Hospital Granada, Spain

Pérez Jiménez, María Teresa

- Diploma in Nursing
- Nurse in the Child and Adolescent Psychiatric Unit
- Son Espases University Hospital Mallorca, Spain

Rebollo Rubi, Ana

- Diploma in Nursing
- Nurse in Carlos Haya Hospital Malaga, Spain

Sánchez García, Belén

- Diploma in Nursing
- Nurse in Carlos Haya Hospital Malaga, Spain





tech 18 | Structure and Content

Module 1. Advanced in Kidney Disease

- 1.1. Latest Information on Kidney Disease.
 - 1.1.1. Kidney Structure and Function.
 - 1.1.2. Uremic Toxins.
 - 1.1.3. Hydroelectrolyte Balance and Acid-Base Balance:
 - 1.1.4. Hydration Disorders.
 - 1.1.5. Acid-base Balance Disorders: Acidosis, Alkalosis.
 - 1.1.6. Potassium Disorders: Hyperkalemia, Hypokalemia.
 - 1.1.7. Conceptual Basis of Renal Pathology.
 - 1.1.8. General Apects in Nursing Care of Patients with Renal Pathology.
- 1.2. Prevention of Kidney Failure Advancing.
 - 1.2.1. Definition and Risk Factors of CKD.
 - 1.2.2. Evaluation, Diagnosis and Stratification.
 - 1.2.3. Diagnosis and Management of Proteinuria.
 - 1.2.4. Hygiene and Medication Management of Hypertensive Patients.
 - 1.2.5. Strategies to Promote Self-Care.
 - 1.2.6. Comorbility Management.
 - 1.2.7. Prevention and Progression of CKD in a Diabetic Patient.
- 1.3. Renal Pathologies.
 - 1.3.1. Urinary Function Disorders: Proteinuria, Hematuria, Azoemia, Oliguria.
 - 1.3.2. Nephritis.
 - 1.3.3. Nephrotic Syndrome.
 - 1.3.4. Urinary Infection.
 - 1.3.5. Nephrolithiasis.
 - 1.3.6. Hemolytic Uremic Syndrome and Thrombocytic Thrombocytopenic Purpura.
 - 1.3.7. Primary Glomerulonephritis.
 - 1.3.8. Nephropathies of Systemic Diseases.
 - 1.3.9. Interstitial and Toxic Nephropathies.
 - 1.3.10. Renal Vasculopathies.
 - 1.3.11. Congenital and Hereditary Diseases.
 - 1.3.12. Arterial Hypertension and Organ Repercussions.
 - 1.3.13. Diabetes and the Kidneys.





Structure and Content | 19 tech

- 1.3.14. Pregnancy and the Kidneys.
- 1.3.15. Polycystic Kidney Disease.
- 1.3.16. Types of Kidney Failure and the Associated Complications.
- 1.3.17. General Apects in Nursing Care of Patients with Renal Pathology.
- Methods of Examination in Nephrology.
 - Semiology and Physical Examination.
 - 1.4.2. Inspection.
 - Palpation. 1.4.3.
 - Auscultation.
 - Imaging Techniques. 1.4.5.
 - Intravenous Urography.
 - Renal Arteriography.
 - 1.4.8. Ultrasound.
 - Gammagraphy. 1.4.9.
 - 1.4.10. Urine Study.
 - 1.4.11. Urinary Sediment Analysis.
 - 1.4.12. Evaluation of Renal Function: Urea, Creatinine and Clearance.
 - 1.4.13. Osmolality and Functional Tests.
 - 1.4.14. Renal Biopsy.
 - 1.4.15. Protocol and Technique Procedure.
 - 1.4.16. Renal Patient Management in Emergencies.
- Pharmacokinetics in Kidney Failure.
 - 1.5.1. Absorption.
 - 1.5.2. Distribution.
 - 1.5.3. Metabolism.
 - 1.5.4. Elimination.

 - Dosage Adjustment.

tech 20 | Structure and Content

Module 2. Renal Transplantation

- 2.1. Current Status in Transplantation.
 - 2.1.1. Benefits.
 - 2.1.2. Contraindications.
- 2.2. Inclusion in Transplantion Waiting List.
 - 2.2.1. General Aspects.
 - 2.2.2. Requirements.
- 2.3. Diagnostic Aspects of Death.
 - 2.3.1. Diagnostic Tests
 - 2.3.2. Maintenance of Cadeveric Donor.
- 2.4. Donor Interview.
 - 2.4.1. Interview Sequence.
 - 2.4.2. The Negative Family:
 - 2.4.3. Causes and Strategies.
- 2.5. Kidney Removal.
 - 2.5.1. Surgical Procedure.
- 2.6. Types of Transplant.
 - 2.6.1. Cephalic Death.
 - 2.6.2. Asystole.
 - 2.6.3. Crusader.
 - 2.6.4. Samaritan.
 - 2.6.5. Living Donor Transplantion.
- 2.7. Transplantion Operating Room Protocol.
 - 2.7.1. Performance and Follow-up in the Operating Room.
- 2.8. Nursing Care of Renal Transplant Recipients.
 - 2.8.1. Latest Information on the Specific Nursing Care Required by the Transplant Recipient.
- 2.9. Compication in Renal Transplantion.
 - 2.9.1. Types.
 - 2.9.2. Complication Management and Action.
- 2.10. Medication.
 - 2.10.1. Immunosuppressants.





Structure and Content | 21 tech

- 2.11. Symtoms of Rejection.
 - 2.11.1. General Care.

Module 3. Use of ICT in Chronic Renal Patients

- 3.1. Use of Technology.
 - 3.1.1. Use of Technology Applied to Health.
- 3.2. Communication in the Digital Era.
 - 3.2.1. Social Media.
- 3.3. Active Patient.
 - 3.3.1. Definition.
 - 3.3.2. Features.
 - 3.3.3. Empowerment.
 - 3.3.4. Active Patient Initiatives.
- 3.4. Digital Resources for Chronic Renal Patients.
 - 3.4.1. Blogs.
 - 3.4.2. Didactic Websites.
 - 3.4.3. Health Apps.

Module 4. Research in Renal Patient Care

- 4.1. Research in Renal Patient.
 - 4.1.1. Quantitative Research.
 - 4.1.2. Qualitative Research.
 - 4.1.2.1. Phases and Stages of Qualitative Research.
 - 4.1.2.2. Qualitative Research Techniques.
 - 4.1.2.2.1. Data Analysis
 - 4.1.2.2.2. Reporting.
 - 4.1.3. Resources.
 - 4.1.4. ICTS for Research in Renal Patient Care.



This training provides you with a different way of learning. Our methodology uses a cyclical learning approach: *Re-learning*.

This teaching system is used in the most prestigious medical schools in the world, and major publications such as the **New England Journal of Medicine** have considered it to be one of the most effective.

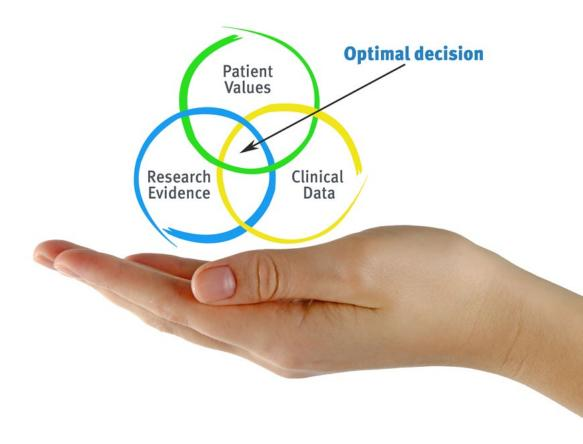


tech 24 | Methodology

At TECH Nursing School we use the Case Method

In a given clinical situation, what would you do? Throughout the program, you will be presented with multiple simulated clinical cases based on real patients, where you will have to investigate, establish hypotheses and, finally, resolve the situation. There is an abundance of scientific evidence on the effectiveness of the method. Nurses learn better, faster, and more sustainably over time.

With TECH, nurses can experience a learning methodology that is shaking the foundations of traditional universities around the world.



According to Dr. Gérvas, the clinical case is the annotated presentation of a patient, or group of patients, which becomes a "case", an example or model that illustrates some peculiar clinical component, either because of its teaching power or because of its uniqueness or rarity. It is essential that the case is based on current professional life, in an attempt to recreate the real conditions in professional nursing practice.



Did you know that this method was developed in 1912 at Harvard for law students? The case method consisted of presenting students with real-life, complex situations for them to make decisions and justify their decisions on how to solve them. In 1924, Harvard adopted it as a standard teaching method"

The effectiveness of the method is justified by four fundamental achievements:

- Nurses who follow this method not only grasp concepts, but also develop their mental capacity by evaluating real situations and applying their knowledge.
- 2. The learning process has a clear focus on practical skills that allow the nursing professional to better integrate knowledge acquisition into the hospital setting or primary care.
- 3. Ideas and concepts are understood more efficiently, given that the example situations are based on real-life.
- **4.** Students like to feel that the effort they put into their studies is worthwhile. This then translates into a greater interest in learning and more time dedicated to working on the university program.





Re-learning Methodology

At TECH we enhance the Harvard case method with the best 100% online teaching methodology available: Re-learning.

Our University is the first in the world to combine the study of clinical cases with a 100% online learning system based on repetition, combining a minimum of 8 different elements in each lesson, which represent a real revolution with respect to simply studying and analyzing cases.

The nurse will learn through real cases and by solving complex situations in simulated learning environments. These simulations are developed using state-of-the-art software to facilitate immersive learning.



Methodology | 27 tech

At the forefront of world teaching, the Re-learning method has managed to improve the overall satisfaction levels of professionals who complete their studies, with respect to the quality indicators of the best Spanish-speaking online university (Columbia University).

With this methodology we have trained more than 175,000 nurses with unprecedented success, in all specialties regardless of from the workload. All this in a highly demanding environment, where the students have a strong socio-economic profile and an average age of 43.5 years.

Re-learning will allow you to learn with less effort and better performance, involving you more in your specialization, developing a critical mindset, defending arguments, and contrasting opinions: a direct equation to success.

In our program, learning is not a linear process, but rather a spiral (we learn, unlearn, forget, and re-learn). Therefore, we combine each of these elements concentrically.

The overall score obtained by our learning system is 8.01, according to the highest international standards

In this program you will have access to the best educational material, prepared with you in mind:



Study Material

All teaching material is produced by the specialists who teach the course, specifically for the course, so that the teaching content is really specific and precise.

This content is then adapted in an audiovisual format that will create our way of working online, with the latest techniques that allow us to offer you high quality in all of the material that we provide you with.



Nursing Techniques and Procedures on Video

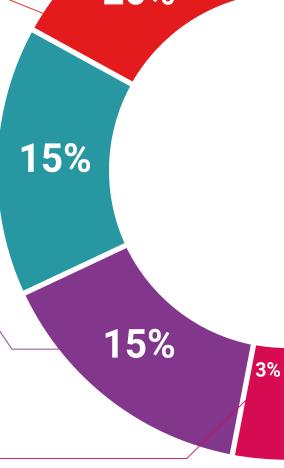
We introduce you to the latest techniques, to the latest educational advances, to the forefront of current nursing procedures and techniques. All this, in first person, with the maximum rigor, explained and detailed for your assimilation and understanding. And best of all, you can watch them as many times as you want.



Interactive Summaries

We present the contents attractively and dynamically in multimedia lessons that include audio, videos, images, diagrams, and concept maps in order to reinforce knowledge.

This unique multimedia content presentation training system was awarded by Microsoft as a "European Success Story".





Additional Reading

Recent articles, consensus documents, international guides. in our virtual library you will have access to everything you need to complete your training.



Testing & Re-Testing

understanding.

We periodically evaluate and re-evaluate your knowledge throughout the program, through assessment and self-assessment activities and exercises: so that you can see how you are achieving your goals.

solving the different situations: a clear and direct way to achieve the highest degree of



Classes

There is scientific evidence suggesting that observing third-party experts can be useful.

Learning from an expert strengthens knowledge and memory, and generates confidence in our difficult future decisions.



Quick Action Guides

We offer you the most relevant contents of the course in the form of worksheets or quick action guides. A synthetic, practical, and effective way to help you progress in your learning.





17%





tech 32 | Certificate

This **Postgraduate Diploma in Renal Transplantation for Nursing** contains the most complete and up-to-date scientific program on the market.

After the student has passed the evaluations, they will receive their corresponding certificate issued by TECH Technological University via tracked delivery.

The certificate issued by **TECH Technological University** will specify the qualification obtained through the Postgraduate Diploma, and meets the requirements commonly demanded by labor exchanges, competitive examinations, and professional career evaluation committees.

Title: Postgraduate Diploma in Renal Transplantion for Nursing

ECTS: 16

Official Number of Hours: 400



future
health confidence people
education information tutors
guarantee accreditation teaching
institutions technology learning
community commitment



Postgraduate Diploma

Renal Transplantation For Nursing

- » Modality: online
- » Duration: 6 months
- » Certificate: TECH Technological University
- » Dedication: 16h/week
- » Schedule: at your own pace
- » Exams: online

