



## Postgraduate Certificate Skin Microbiota in Nursing

» Modality: online» Duration: 6 weeks

» Certificate: TECH Technological University

» Dedication: 16h/week

» Schedule: at your own pace

» Exams: online

Website: www.techtitute.com/pk/nursing/postgraduate-certificate/skin-microbiota-nursing

## Index

 $\begin{array}{c|c} 01 & 02 \\ \hline & & \text{Objectives} \\ \hline & & & \\ \hline & & \\ \hline & & & \\ \hline & &$ 

06 Certificate

p. 32





## tech 06 | Introduction

Numerous pieces of scientific evidence have demonstrated the implication of the skin microbiome in the appearance of various skin pathologies, giving rise to new therapeutic strategies to control and regulate these environments. The study of this ecosystem is a field of rapid scientific progress, and it is universally accepted that to achieve an adequate state of health it is also necessary to have a "healthy" Microbiota.

The human microbiota undergoes changes as a consequence of the influence of multiple factors, diet, lifestyle, pharmacological treatments, etc., generating alterations in this bacterial ecosystem and the anomalous interaction that the organism could have with it is related to certain processes: allergies, acute and chronic intestinal diseases, obesity and metabolic syndrome, neurological diseases, dermatitis and other alterations in the dermis, and even some types of cancer.

This Postgraduate Certificate in Skin Microbiota in Nursing focuses on equipping nurses with the necessary skills on the units related to Skin Microbiota, its Eubiosis and Dysbiosis and related problems. This will make it possible to attend patients with problems of this type, offering them a better-quality therapeutic action, having a much clearer idea of the state of their health.

In the same way, the use of Probiotics and Prebiotics and the growing market launch of new products with very specific strains for skin problems and diseases will also be addressed. All this content will enable nursing professionals to be prepared to offer effective solutions to patients with this type of pathology, knowing how to guide them so that they can recover and maintain their skin microbiota and, consequently, a good state of health.

This Postgraduate Certificate in Skin Microbiota in Nursing contains the most complete and up-to-date scientific program on the market. The most important features include:

- Development of practical cases presented by experts in Skin Microbiota in Nursing
- Its graphic, schematic and eminently practical contents, with which they are conceived, provide a scientific and practical training on those disciplines that are essential for professional practice
- New developments in Skin Microbiota in Nursing
- It contains practical exercises where the self-evaluation process can be carried out to improve learning
- With special emphasis on innovative methodologies in Skin Microbiota in Nursing
- All of this will be complemented by theoretical lessons, questions to the expert, debate forums on controversial topics, and individual reflection assignments
- Content that is accessible from any fixed or portable device with an Internet connection





This Postgraduate Certificate is the best investment you can make in the selection of a refresher program for two reasons: in addition to updating your knowledge in Skin Microbiota in Nursing, you will obtain a degree from TECH Technological University"

The program's teaching staff includes professionals from the fields of medicine and nursing, who bring their work experience to this education, as well as renowned specialists from prestigious reference societies and universities.

The multimedia content, developed with the latest educational technology, will provide the professional with situated and contextual learning, i.e., a simulated environment that will provide immersive training programmed to train in real situations.

This program is designed around Problem-Based Learning, whereby the professional must try to solve the different professional practice situations that arise throughout the program. The professional will be assisted by an innovative interactive video system created by renowned and experienced experts in sports nutrition.

The Postgraduate Certificate allows you to develop through simulated environments, which provide immersive learning environments designed to train for real situations.

This 100% online Postgraduate Certificate will allow you to combine your studies with your professional work while increasing your knowledge in this field.



The main objective of the program is the development of theoretical and practical learning, so that the professional can master in a practical and rigorous way the study of Microbiotics in the daily practice of your profession. In this sense, the Postgraduate Certificate in Skin Microbiota in Nursing responds to the continuous demand of professionals for quality education in this area, which serves as a vehicle to use microbiotic therapy as a means of healing skin diseases and as a preventive tool in maintaining the health of patients of all ages.



## tech 10 | Objectives



## **General Objectives**

- This Postgraduate Programming meets a need of today's society, a quality and up-to-date training that allows the use of microbiological therapy as a preventive or therapeutic tool for the maintenance of health
- Offer a complete and wide vision of the current situation in the area of skin microbiota, in its widest sense, the importance of the balance of this microbiota as a direct effect on our health, with the multiple factors that influence it positively and negatively
- Argue with the backing of scientific evidence how a high degree of importance is currently being given to the Microbiota and its interaction with many non-digestive, autoimmune pathologies or its relationship with the dysregulation of the immune system, the prevention of diseases, and as a support to other medical treatments
- Promote work strategies based on the integral approach of the patient as a reference model, not only focusing on the symptomatology of the specific pathology, but also looking at its interaction with the Microbiota and how it may be influencing it
- Encourage professional stimulation through continuous education and research







## **Specific Objectives**

- Know the physiology of the skin and its microbial composition
- Understand the factors that regulate the type of bacterial flora in the skin: sweat glands, sebaceous glands, desquamation
- Deepen the factors that alter the ecology of the skin and the Microbiota
- Know the cutaneous immune system
- Understand the factors that produce an alteration of the normal cutaneous microbiota (dysbiosis) and alteration of the barrier function
- Know the triggered cutaneous pathologies: Psoriasis (Streptococcus pyogenes), Acne vulgaris, Atopic dermatitis, Rosacea
- Explore in depth the influence of the use from probiotics in the prevention and treatment of different skin diseases
- Delve into the current lines of research



Update your knowledge through the program on Skin Microbiota in Nursing"





## tech 14 | Course Management

#### **Guest Directors**



#### Dr Sánchez Romero, María Isabel

- Area Specialist in the Microbiology Department of the Puerta de Hierro University Hospital, Madrid
- Doctor in Medicine and Surgery from the University of Salamanca (2003) with the qualification of outstanding cum laude
- Degree in Medicine and Surgery from the University of Salamanca
- Medical Specialist in Clinical Microbiology and Parasitology
- Member of the Spanish Society of Infectious Diseases and Clinical Microbiology
- Technical Secretary of the Madrid Society of Clinical Microbiology



#### Dr Portero, María Francisca

- Acting Head of the Microbiology Department of the Puerta de Hierro University Hospital, Madrid
- Doctorate in Medicine from the Autonomous University Madrid
- Degree in Medicine and Surgery from the Autonomous University of Madrid
- Specialist in Clinical Microbiology and Parasitology, Puerta de Hierro University Hospital, Madrid
- Postgraduate in Clinical Management by Gaspar Casal Foundation

#### **Co-Direction**



### Ms. Fernández Montalvo, María Ángeles

- Degree in Biochemistry from the University of Valencia
- Specialist Degree in Nutrition, Dietetics, and Diet Therapy
- Expert in Microbiological Food Analysis
- Expert in Nutrition, Food, and Cancer. Prevention and Treatment
- · Expert in Vegetarian, Clinical, and Sports Nutrition
- Specialist in food intolerances and the study of the intestinal microbiota
- Numerous courses on Intestinal microbiota, methods of analysis, and applications
- Diploma in Natural and Orthomolecular Medicine
- Expert in the current use of Nutricosmetics and Nutraceuticals in general
- Expert in point-of-sale management in Pharmacies and Parapharmacies
- Member of the Spanish Society of Probiotics and Prebiotics (SEPyP)
- · Member of the Spanish Society of Dietetics (SEDCA
- Member of the Spanish Society of Nutrition (SEÑ)

## tech 16 | Course Management

#### **Professors**

#### Ms. Alarcón Cavero, Teresa

- Specialist in the Microbiology Department at the La Princesa University Hospital
- Degree in Biological Sciences with a major in Fundamental Biology from the Complutense University of Madrid
- Master's Degree in Medical Microbiology from the Complutense University of Madrid
- Head of Group 52 of the Research Institute of the La Princesa Hospital

#### Dr Muñoz Algarra, María

- Area Specialist in the Microbiology Department of the Puerta de Hierro Majadahonda University Hospital, Madrid
- Head of Patient Safety of the Microbiology Service in the H.U. Puerto de Hierro Hospital Majadahonda
- Doctorate in Pharmacy from the Complutense University of Madrid
- Degree in Pharmacy from the University of Valencia
- Teaching collaborator at the School of Medicine in the subject of Microbiology at the Autonomous University of Madrid

#### Dr. López Dosil, Marcos

- Specialist Physician of the Microbiology and Parasitology Department of the Hospital de Móstoles
- Degree in Medicine from the University of Santiago de Compostela
- Master's Degree in Infectious Diseases and Antimicrobial Treatment from CEU Cardenal Herrera University
- Master's Degree in Tropical and Health Medicine from the Autonomous University of Madrid
- Expert in Tropical Medicine from the Autonomous University Madrid



#### Anel Pedroche, Jorge

- Facultative Area Specialist. Microbiology Department. Puerta de Hierro University Hospital
- Degree in Pharmacy from the Complutense University of Madrid
- Course in Interactive Sessions on Hospital Antibiotherapy by MSD
- Updating course on infection in hematologic patients by Puerta del Hierro Hospital
- Attendance at the XXII Congress of the Spanish Society of Infectious Diseases and Clinical Microbiology

#### Dr Méndez García, Celia

- Doctorate in Microbiology from the University of Oviedo
- Research at Novartis Laboratories (Boston)

#### Narbona López, Eduardo

- Professor of Pediatrics, University of Granada, Spain
- Neonatal Unit, San Cecilio University Hospital, Madrid

#### Dr Rioseras de Bustos, Beatriz

- Degree in Biology Medicine, University of Oviedo
- Professional Master's Degree in Neuroscience Research. University of Oviedo
- Doctorate from the University of Oviedo. "Streptomyces development: regulation and industrial applications"
- Publications in the field of microbiology
- Participation in various conferences in the field of microbiology
- Immunology Resident at HUCA

#### Ms. Rodríguez Fernández, Carolina

• Degree in Biology from the University of Oviedo

#### Uberos Fernández, José

- Associate Professor of Pediatrics, University of Granada
- Assistant Professor. Faculty of Medicine. University of Granada
- Neonatal Intensive Care Unit Clinical Assistant. San Cecilio Clinical Hospital, Granada (Spain)
- Vocal Bioethics Research Committee of the Province of Granada (Spain)
- Coeditor of the Signs and Symptoms Journal
- Professor Antonio Galdo Award. Society of Pediatrics of Eastern Andalusia. For the article entitled: analysis of nutritional intake in very low birth weight infants and its impact on the severity of bronchopulmonary dysplasia and other comorbidities
- Editor of the Journal of the Pediatric Society of Eastern Andalusia (Bol. SPAO)
- President of the Scientific Committee of the XVIII Congress of Pediatric Societies of Eastern Andalusia, Extremadura, and Western Spain, Granada
- Member of the Organizing Committee of the XIV Congress of the Spanish Society of Adolescent Medicine, Granada
- Member of the Organizing Committee of the XIV Congress of the Spanish Society of Adolescent Medicine
- Spanish Secretary of the XX Congress of Social Pediatrics, Granada

#### Ms. Álvarez García, Verónica

- Degree in Medicine
- Digestive system specialist at the Central Hospital of Asturias (HUCA)

## tech 18 | Course Management

#### Dr Alonso Arias, Rebeca

- Degree in Biology from the University of Oviedo
- Doctorate in Biological Sciences from the Complutense University of Madrid
- Specialist Immunology Physician at the Central University Hospital of Asturias
- Heads the Immunosenescence research group of the Central University Hospital of Asturias Immunology Service
- Numerous publications in international scientific journals
- Research work on the association between the microbiota and the immune system
- 1st National Award for Research in Sports Medicine (2 occasions)

#### Ms. Bueno García, Eva

• Researcher at the Immunology Department of the Central University Hospital of Asturias

#### Fernández Madera, Juan

- Degree in Medicine
- Specialist in Allergology and Clinical Immunology
- Specialist in Sports Medicine

#### Dr. Gabaldon Estevani, Toni

- Dr. in Biology, researcher at Centre for Genomic Regulation | CRG Bioinformatics and Genomics
- ICREA Research Professor and Group Leader of the Comparative Genomics Laboratory
- Co-Founder and Scientific Advisor (CSO) Microomics SL

#### Dr. Solís Sánchez, Gonzalo

• Neonatologist of the Central University Hospital of Asturias (HUCA). Researcher, Associate Professor of the University of Oviedo

#### Dr López López, Aranzazu

- PhD in Biological Sciences. Researcher in IA oral microbiology at FISABIO foundation
- Public Health Research Center of Valencia

#### Ms. Suárez Rodríguez, Marta

- Neonatologist of the Central University Hospital of Asturias (HUCA)
- Researcher and Professor of the Professional Master's Degree in Early Care and the Professional Master's Degree in Critical Care Nursing at the University of Oviedo and other training courses

#### Ms. Verdú López, Patricia

- 2015 2016: Professional Master's Degree in Esthetic and Anti-Aging Medicine at the Complutense University of Madrid
- 2007-2009: acquisition of research proficiency, PhD courses in "Advances in Traumatology, Sports Medicine, and Wound Care", "Advances in Asthma and Allergies" at the University of Las Palmas of Gran Canaria
- 2005 2009: Specialty of Allergology at the University Hospital Dr. Negrín in Las Palmas of Gran Canaria
- 1998 2004: Degree in Medicine from the University of Oviedo

#### Dr Gonzalez Rodríguez, Silvia Pilar

- Doctor of Medicine and Surgery, specialized in Gynecology
- Medical Subdirector
- Research Coordinator and Clinical Chief of the Menopause and Osteoporosis Unit at the Velázquez Medical Cabinet (Madrid)



## Course Management | 19 tech

#### Dr. Lombó Burgos, Felipe

- Doctorate in Biology from the University of Oviedo and full professor at the University of Oviedo
- Research Unit "Biotechnology in Nutraceuticals and Bioactive Compounds-BIONUC"
- Area of Microbiology, Department of Functional Biology. Faculty of Medicine, University of Oviedo

#### López Vázquez, Antonio

- Specialist in Immunology
- Central University Hospital of Asturias

#### Dr Lopez Martinez, Rocio

- Degree in Biochemistry from the University of Murcia
- Professional Master's Degree in Bioinformatics and Biostatistics from the Catalan Open University (UOC) and the University of Barcelona
- Resident Internal Biologist of Clinical Immunology at the Central University Hospital of Asturias

#### Losa Domínguez, Fernando

- Obstetrician- Gynecologist and Maternologist
- Expert in Menopause certified by the AEEM (Spanish Association for the Study of Menopause).
- Expert in Gynecoaesthetics from the University of Barcelona






## tech 22 | Structure and Content

#### Module 1. Skin Microbiota

- 1.1. Skin Physiology. Microbial Composition of the Skin
- 1.2. Factors Regulating the Type of Bacterial Flora on the Skin: Sweat Glands, Sebaceous Glands, Desquamation
  - 1.2.1. Factors that Alter the Ecology of the Skin and the Microbiota
- 1.3. Skin Immune System. Epidermis; Essential Element of our Defences
  - 1.3.1. Elements of the Cutaneous Immune System: Cytosines, Keratinocytes, Dendritic Cells, Lymphocytes, Antimicrobial Peptides
  - 1.3.2. Influence of the cutaneous microbiota on the skin immune system: Staphylococcus Epidermidis, Staphylococcus Aureus
- Alteration of the normal cutaneous microbiota (dysbiosis) and alteration of the barrier function
- 1.5. Triggered Skin Diseases: Psoriasis (Streptococcus pyogenes), Acne vulgaris, Atopic dermatitis, Rosacea
- 1.6. Influence of the use from Probiotics in the Prevention and Treatment of Different Skin Diseases
- 1.7. Current Lines of Research









This academic program offers students a different way of learning. Our methodology uses a cyclical learning approach: Relearning.

This teaching system is used, for example, in the most prestigious medical schools in the world, and major publications such as the New England Journal of Medicine have considered it to be one of the most effective.

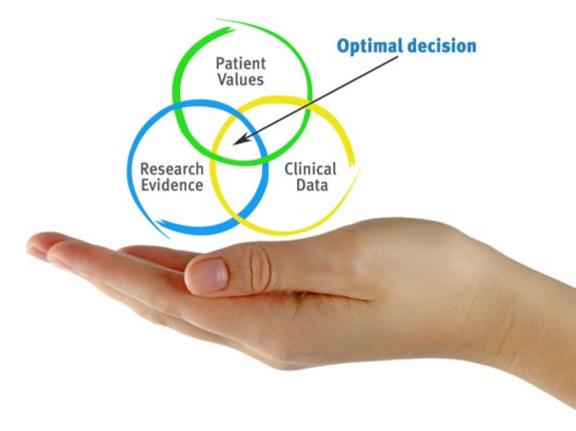


## tech 26 | Methodology

#### At TECH Nursing School we use the Case Method

In a given situation, what should a professional do? Throughout the program, students will face multiple simulated clinical cases, based on real patients, in which they will have to do research, establish hypotheses, and ultimately resolve the situation. There is an abundance of scientific evidence on the effectiveness of the method. Nurses learn better, faster, and more sustainably over time.

With TECH, nurses can experience a learning methodology that is shaking the foundations of traditional universities around the world.



According to Dr. Gérvas, the clinical case is the annotated presentation of a patient, or group of patients, which becomes a "case", an example or model that illustrates some peculiar clinical component, either because of its teaching power or because of its uniqueness or rarity. It is essential that the case is based on current professional life, in an attempt to recreate the real conditions in professional nursing practice.



Did you know that this method was developed in 1912, at Harvard, for law students? The case method consisted of presenting students with real-life, complex situations for them to make decisions and justify their decisions on how to solve them. In 1924, Harvard adopted it as a standard teaching method"

#### The effectiveness of the method is justified by four fundamental achievements:

- 1. Nurses who follow this method not only grasp concepts, but also develop their mental capacity, by evaluating real situations and applying their knowledge.
- 2. The learning process has a clear focus on practical skills that allow the nursing professional to better integrate knowledge acquisition into the hospital setting or primary care.
- 3. Ideas and concepts are understood more efficiently, given that the example situations are based on real-life.
- 4. Students like to feel that the effort they put into their studies is worthwhile. This then translates into a greater interest in learning and more time dedicated to working on the course.






#### **Relearning Methodology**

At TECH we enhance the case method with the best 100% online teaching methodology available: Relearning.

This university is the first in the world to combine case studies with a 100% online learning system based on repetition combining a minimum of 8 different elements in each lesson, which is a real revolution compared to the simple study and analysis of cases.

The nurse will learn through real cases and by solving complex situations in simulated learning environments.

These simulations are developed using state-of-the-art software to facilitate immersive learning.



## Methodology | 29 tech

At the forefront of world teaching, the Relearning method has managed to improve the overall satisfaction levels of professionals who complete their studies, with respect to the quality indicators of the best online university (Columbia University).

With this methodology we have trained more than 175,000 nurses with unprecedented success in all specialities regardless of practical workload. Our pedagogical methodology is developed in a highly competitive environment, with a university student body with a strong socioeconomic profile and an average age of 43.5 years old.

Relearning will allow you to learn with less effort and better performance, involving you more in your specialization, developing a critical mindset, defending arguments, and contrasting opinions: a direct equation to success.

In our program, learning is not a linear process, but rather a spiral (learn, unlearn, forget, and re-learn). Therefore, we combine each of these elements concentrically.

The overall score obtained by TECH's learning system is 8.01, according to the highest international standards.

This program offers the best educational material, prepared with professionals in mind:



#### **Study Material**

All teaching material is produced by the specialists who teach the course, specifically for the course, so that the teaching content is really specific and precise.

These contents are then applied to the audiovisual format, to create the TECH online working method. All this, with the latest techniques that offer high quality pieces in each and every one of the materials that are made available to the student.



#### **Nursing Techniques and Procedures on Video**

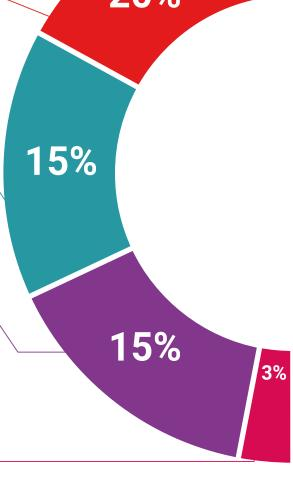
We introduce you to the latest techniques, to the latest educational advances, to the forefront of current medical techniques. All of this in direct contact with students and explained in detail so as to aid their assimilation and understanding. And best of all, you can watch them as many times as you want.



#### **Interactive Summaries**

The TECH team presents the contents attractively and dynamically in multimedia lessons that include audio, videos, images, diagrams, and concept maps in order to reinforce knowledge.

This exclusive educational system for presenting multimedia content was awarded by Microsoft as a "European Success Story".





#### **Additional Reading**

Recent articles, consensus documents and international guidelines, among others. In TECH's virtual library, students will have access to everything they need to complete their course.



# Testing & Retesting redge throughout the



We periodically evaluate and re-evaluate students' knowledge throughout the program, through assessment and self-assessment activities and exercises, so that they can see how they are achieving their goals.

#### Classes



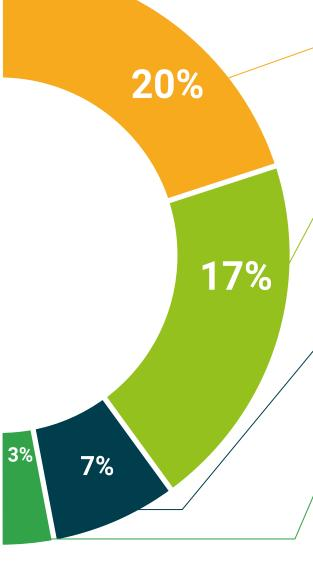
There is scientific evidence suggesting that observing third-party experts can be useful.

Learning from an Expert strengthens knowledge and memory, and generates confidence in future difficult decisions.

#### **Quick Action Guides**



TECH offers the most relevant contents of the course in the form of worksheets or quick action guides. A synthetic, practical, and effective way to help students progress in their learning.







## tech 34 | Certificate

This **Postgraduate Certificate in Skin Microbiota in Nursing** contains the most complete and up-to-date scientific program on the market.

After the student has passed the assessments, they will receive their corresponding **Postgraduate Certificate** issued by **TECH Technological University** via tracked delivery\*.

The diploma issued by **TECH Technological** University will reflect the qualification obtained in the Postgraduate Certificate, and meets the requirements commonly demanded by the job exchanges, and evaluation committees of professional careers.

Title: Postgraduate Certificate in Skin Microbiota in Nursing Official N° of Hours: 150 hours.



r./Ms. \_\_\_\_\_, with identification number \_\_\_\_ For having passed and accredited the following program

#### POSTGRADUATE CERTIFICATE

in

#### Skin Microbiota in Nursing

This is a qualification awarded by this University, equivalent to 150 hours, with a start date of dd/mm/yyyy and an end date of dd/mm/yyyy.

TECH is a Private Institution of Higher Education recognized by the Ministry of Public Education as of June 28, 2018.

June 17, 2020

Tere Guevara Navarro

is qualification must always be accompanied by the university degree issued by the competent authority to practice professionally in each

ue TECH Code: AFWORD23S techtitute.com/certif

<sup>\*</sup>Apostille Convention. In the event that the student wishes to have their paper diploma issued with an apostille, TECH EDUCATION will make the necessary arrangements to obtain it, at an additional cost.

technological university

## Postgraduate Certificate Skin Microbiota in Nursing

- » Modality: online
- » Duration: 6 weeks
- » Certificate: TECH Technological University
- » Dedication: 16h/week
- » Schedule: at your own pace
- » Exams: online

