Postgraduate Certificate Pediatric Cardiopulmonary Resuscitation for Nursing






Postgraduate Certificate Pediatric Cardiopulmonary Resuscitation for Nursing

- » Modality: online
- » Duration: 6 weeks
- » Certificate: TECH Global University
- » Credits: 8 ECTS
- » Schedule: at your own pace
- » Exams: online

Website: www.techtitute.com/us/nursing/postgraduate-certificate/pediatric-cardiopulmonary-resuscitation-nursing

Index



06

Certificate

р. 28

01 Introduction

This program contains the latest advances in the nursing professional's procedures for performing cardiopulmonary resuscitation maneuvers in pediatric patients with skill and precision, according to the latest recommendations of the main international scientific institutions in advanced life support, in addition to addressing advances in emergency techniques and procedures for children.

66

This Postgraduate Certificate addresses the main advances in pediatric cardiopulmonary resuscitation techniques, so that you will be able to deal with a situation of cardiac and respiratory arrest in children with safety and guarantees. Learn how to identify, perform first aid and transfer the pediatric patient to the hospital"

tech 06 | Introduction

The prevalence of cardiorespiratory arrest in children still has room for improvement in industrialized countries. Nursing professionals require specific training in pediatric cardiopulmonary resuscitation (CPR) to deal with these situations, in which there is a sudden, unexpected and potentially reversible interruption of the mechanical activity of the heart and spontaneous breathing.

Through this Postgraduate Certificate, nursing professionals will be able to update the techniques that allow them to identify victims of cardiorespiratory arrest, as well as to apply the procedures learned, performing a substitution of the respiratory and circulatory functions in the case that the patient is unable to perform them by themselves.

In addition, it includes the most relevant topics about the organization of a Pediatric Emergency Department, the triage process of patients according to their severity, their transport, the need for CPR maneuvers, airway management, as well as all the necessary techniques (assisted ventilation, drug administration... etc.) in the various pathological situations that threaten the life of the pediatric patient. The **Postgraduate Certificate in Pediatric Cardiopulmonary Resuscitation for Nursing** contains the most complete and updated scientific program on the market. The most important features of the Postgraduate Certificate are:

- Clinical cases presented by experts in the different specialties. The graphic, schematic, and eminently practical contents with which they are created, provide scientific and practical information on the disciplines that are essential for professional practice.
- Diagnostic and therapeutic novelties on the management of pediatric patients in cardiorespiratory arrest. In addition, it addresses its updated epidemiology and presents it as a basis for establishing guidelines for action by the nursing professional.
- Presentation of procedures, such as airway management, invasive and noninvasive ventilation in the infant patient, routes of drug administration, and updated neonatal resuscitation techniques.
- An algorithm-based interactive learning system for decision-making in the clinical situations presented throughout the course.
- All of this will be complemented by theoretical lessons, questions to the expert, debate forums on controversial topics, and individual reflection assignments.
- Content that is accessible from any fixed or portable device with an Internet connection

Update your knowledge through the through the Postgraduate Certificate of Pediatric Cardiopulmonary Resuscitation for Nursing in a practical way and adapted to your needs"

Introduction | 07 tech

66

This Postgraduate Certificate may be the best investment you can make when choosing an updated program for two reasons: in addition to updating your knowledge in Pediatric Cardiopulmonary Resuscitation for Nursing you will obtain a Postgraduate Certificate from TECH -Technological University"

Forming part of the teaching staff is a group of professionals in the world of pediatric emergencies who bring to this course their work experience, as well as a group of renowned specialists, recognised by esteemed scientific communities.

The multimedia content developed with the latest educational technology will provide the professional with situated and contextual learning, i.e., a simulated environment that will provide immersive training program to train in real situations.

This program is designed around Problem Based Learning, whereby the doctor must try to solve the different professional practice situations that arise during the program. For this reason, you will be assisted by an innovative, interactive video system created by renowned and experienced experts in the field of pediatric infections with extensive teaching experience. This program offers training in simulated environments, which provides an immersive learning experience designed to train for real-life situations

It includes clinical cases to bring the program as close as possible to the reality of care in nursing

02 **Objectives**

The main objective of the program is the development of theoretical and practical learning, so that the nursing professional can master in a practical and rigorous way the approach to the patient in emergency situations and hemodynamic instability.

This updated program will provide you with the skills to act safely in the performance of nursing practice, which will help you grow personally and professionally"

tech 10 | Objectives



General Objective

• Update the latest procedures, as well as the approach to the different techniques and nursing interventions in pediatric cardiopulmonary resuscitation and resuscitation techniques.



Take the opportunity and take the step to get up-to-date on the latest developments in Pediatric Cardiopulmonary Resuscitation for Nursing"



Objectives | 11 tech





Specific Objectives

- Define the equipment required by the Pediatric Emergency Department (PED), its differential Geographical, infrastructure and necessary material
- Explain the basis of triage in the Pediatric Emergency Department, as well as its classification systems
- Describe the different types of pediatric critical patient transport and how both in-hospital and out-of-hospital transport is performed
- Identify the apparently lethal syndromes that can lead to an ED, as well as learn their management, treatment and preventive measures
- Learn to evaluate the critically ill child, as well as its management and action measures
- Muscle measures and protocols for basic pediatric cardiopulmonary resuscitation
- Learn how to use the automatic defibrillator in pediatrics
- know the measures to be taken in the event of airway obstruction by a foreign body
- Review measures and protocols for advanced pediatric cardiopulmonary resuscitation
- Apply airway management
- Learn the basics of mechanical ventilation in pediatrics
- Identify the appropriate infusion routes for cardiovascular resuscitation in pediatrics, as well as the drugs and fluids to be infused
- Identify the types of arrhythmias that may occur during cardiopulmonary resuscitation, as well as their diagnosis and treatment
- Define what neonatal resuscitation consists of
- Evaluate the stabilization, post-resuscitation and neonatal transport processes

03 Course Management

This program includes in its teaching staff health professionals of recognized prestige, who develop their functions in the field of pediatric emergencies, and who pour into this updated program the experience of their work. In addition, recognized specialist members of leading national and international scientific societies participate in its design and preparation.

Learn from leading professionals the latest advances in nursing procedures for cardiorespiratory arrest and the hemodynamically unstable child"

tech 14 | Course Management

Management



Ms. Roldán del Amo, Adela

- University Diploma in Nursing. University School of Nursing Nuestra Señora de los Desamparados of Valencia.
- Specialist Nurse in Pediatric Nursing
- Pediatric Nurse in the Pediatric Hospitalization Unit 9 de Octubre NISA Hospital
- University Professor in: Diploma in Neonatal Nursing and Neonatal Intensive Care CEU Cardenal Herrera University Moncada. Valencia
- University Professor in: First Aid, Cardiopulmonary Resuscitation and Emergency Situations CEU- ardenal Herrera University. Moncada. Valencia

Professors

Ms. Alfaro Ramírez, Concepción

- Diploma in Nursing. Catholic University of Valencia (UCV)
- Specialist Nurse in Pediatric Nursing
- Pediatric Emergency Services Supervisor 9 de Octubre Hospital NISA Valencia
- University Professor in: Diploma in Neonatal Nursing and Neonatal Intensive Care
 CEU– Cardenal Herrera University. Moncada. Valencia
- Professor in Child Nutrition Course at Nisa Hospitals Foundation

Ms. Antón García, Gema

- University Diploma in Nursing (D.U.E.). Alicante University School of Nursing
- Obstetrics Nurse in Elche University General Hospital (Alicante). Clinical Practice Tutor
- Professional experience in childbirth and neonatology

Course Management | 15 tech

Ms. Balboa Navarro, Ana

- Emergency Nurse the General Hospital of Elche (Alicante)
- Specialist Nurse in Pediatric Nursing
- Master's Degree in Nursing Sciences
- Instructor of Basic Life Support and Advanced Cardiovascular Life Support at the Spanish Society of Emergency Medicine and American Heart Association (SEMES-AHA)
- Pediatric and neonatal CPR instructor with the Spanish Group of Pediatric and Neonatal CPR
- Advanced Provider of "International Trauma Life Support" of SEMES-ITLS
- APLS credential (American Academy of Pediatrics and American College of Emergency Physicians)
- Professional teaching experience in University Masters and Postgraduate Courses

Ms. López Ruiz, María Amparo

- Degree in Medicine and Surgery. University of Valencia
- Pediatric Services 9 de Octubre NISA Hospital. Valencia
- Postgraduate course director: Diploma in Neonatal Nursing and Neonatal Intensive Care at CEU Cardenal Herrera– Moncada University (Valencia) and NISA Hospitals Foundation (Valencia)

Ms. Lospitao Gómez, Sara

- Nurse, Intensive Care Medicine Department, Fuenlabrada University Hospital, Madrid
- Cardiac Surgery Post-Surgical Intensive Care Unit (PCU) 12 de Octubre Hospital
- Coronary Intensive Care Unit 12 de Octubre Hospital
- Master's Degree in Critical Care Rey Juan Carlos University I
- Collaborating researcher in the multicenter study entitled

D. Mora Rivero, Jorge

- Degree in Nursing from the University of Alicante
- Master's Degree in Nursing Sciences
- Emergency Nurse at the General University Hospital of Elche (Alicante, Spain) Clinical Practice Tutor
- Professional teaching experience in University Masters and Postgraduate Courses
- Postgraduate Diploma in Primary Care Emergencies
- Degree in Emergency Medical Transportation (SAMU)

04 Structure and Content

The structure of the contents has been designed by a team of professionals knowledgeable about the implications of training in daily the doctor practice in the care of children in emergency cardiovascular situations, aware of the relevance of current training to be able to act in front of the patient and committed to quality teaching through new educational technologies.

The Postgraduate Certificate in Pediatric Cardiopulmonary Resuscitation for Nursing , contains the most complete and updated scientific program on the market"

tech 18 | Structure and Content

Module 1. Health Care Organization for Pediatric Emergencies

- 1.1. Equipment in the Pediatric Emergency Department (PED)
 - 1.1.1. Differential Characteristics of PED.
 - 1.1.2. Infrastructure, Staffing
 - 1.1.3. Material
- 1.2. Triage Therapy in Pediatrics
 - 1.2.1. Definition
 - 1.2.2. Classification Systems
- 1.3. Transport of Critical Pediatric Patient
 - 1.3.1. Intrahospital Transfer.
 - 1.3.2. Neonatal and Pediatric Transportation



Structure and Content | 19 tech

Module 2. Advanced Pediatric and Neonatal Cardiovascular Support

- 2.1. Apparently Lethal Syndromes
 - 2.1.1. Sudden Infant Death
 - 2.1.2. Pediatric Dentistry
 - 2.1.3. Home Monitoring
- 2.2. Recognition and Management of Critically III Children
 - 2.2.1. Epidemiology, Etiology and Prevention of CRP in Childhood
 - 2.2.2. Pediatric Assessment Triangle (PAT) and its Utility
 - 2.2.3. Pediatric ABCDE Evaluation
- 2.3. Basic Pediatric Cardiopulmonary Resuscitation
- 2.4. Advanced Pediatric Cardiopulmonary Resuscitation. Advanced Airway Management.
- 2.5. Basic Concepts of Mechanical Ventilation
- 2.6. Infusion Routes and Drugs.
- 2.7. Pediatric AVS Algorithms and Treatment of Arrhythmias
- 2.8. Neonatal Resuscitation
- 2.9. Post-resuscitation Stabilization and Neonatal Transport



05 **Methodology**

This training provides you with a different way of learning. Our methodology uses a cyclical learning approach: *Re-learning*.

This teaching system is used in the most prestigious medical schools in the world, and major publications such as the **New England Journal of Medicine** have considered it to be one of the most effective.

Discover Re-learning, a system that abandons conventional linear learning, to take you through cyclical teaching systems: a way of learning that has proven to be extremely effective, especially in subjects that require memorization"

tech 22 | Methodology

At TECH Nursing School we use the Case Method

In a given clinical situation, what would you do? Throughout the program, you will be presented with multiple simulated clinical cases based on real patients, where you will have to investigate, establish hypotheses and, finally, resolve the situation. There is abundant scientific evidence on the effectiveness of the method. Nurses learn better, faster, and more sustainably over time.

> With TECH, nurses can experience a learning methodology that is shaking the foundations of traditional universities around the world




According to Dr. Gérvas, the clinical case is the annotated presentation of a patient, or group of patients, which becomes a "case", an example or model that illustrates some peculiar clinical component, either because of its teaching power or because of its uniqueness or rarity. It is essential that the case is based on current professional life, in an attempt to recreate the real conditions in professional nursing practice.

Did you know that this method was developed in 1912 at Harvard for law students? The case method consisted of presenting students with real-life, complex situations for them to make decisions and justify their decisions on how to solve them. In 1924, Harvard adopted it as a standard teaching method"

The effectiveness of the method is justified by four fundamental achievements:

- 1. Nurses who follow this method not only grasp concepts, but also develop their mental capacity by evaluating real situations and applying their knowledge.
- 2. The learning process has a clear focus on practical skills that allow the nursing professional to better integrate knowledge acquisition into the hospital setting or primary care.
- 3. Ideas and concepts are understood more efficiently, given that the example situations are based on real-life.

 Students like to feel that the effort they put into their studies is worthwhile. This then translates into a greater interest in learning and more time dedicated to working on the university program.




tech 24 | Methodology

Re-Learning Methodology

At TECH we enhance the Harvard case method with the best 100% online teaching methodology available: Re-learning.

Our University is the first in the world to combine the study of clinical cases with a 100% online learning system based on repetition, combining a minimum of 8 different elements in each lesson, which represent a real revolution with respect to simply studying and analyzing cases.

The nurse will learn through real cases and by solving complex situations in simulated learning environments. These simulations are developed using state-of-the-art software to facilitate immersive learning



Methodology | 25 tech

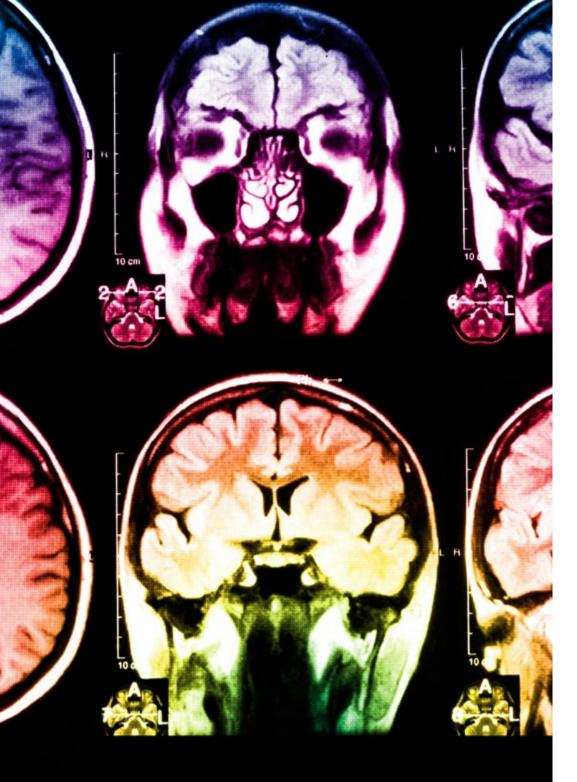
At the forefront of world teaching, the Re-learning method has managed to improve the overall satisfaction levels of professionals who complete their studies, with respect to the quality indicators of the best Spanish-speaking online university (Columbia University).

With this methodology we have trained more than 175,000 nurses with unprecedented success, in all specialties regardless of from the workload. All this in a highly demanding environment, where the students have a strong socio-economic profile and an average age of 43.5 years.

Re-learning will allow you to learn with less effort and better performance, involving you more in your specialization, developing a critical mindset, defending arguments, and contrasting opinions: a direct equation to success

In our program, learning is not a linear process, but rather a spiral (we learn, unlearn, forget, and re-learn). Therefore, we combine each of these elements concentrically.

The overall score obtained by our learning system is 8.01, according to the highest international standards.



tech 26 | Methodology

In this program you will have access to the best educational material, prepared with you in mind:



Study Material

All teaching material is produced by the specialists who teach the course, specifically for the course, so that the teaching content is really specific and precise.

20%

15%

3%

15%

This content is then adapted in an audiovisual format that will create our way of working online, with the latest techniques that allow us to offer you high quality in all of the material that we provide you with.



Nursing Techniques and Procedures on Video

We introduce you to the latest techniques, to the latest educational advances, to the forefront of current nursing procedures and techniques. All this, in first person, with the maximum rigor, explained and detailed for your assimilation and understanding. And best of all, you can watch them as many times as you want.



Interactive Summaries

We present the contents attractively and dynamically in multimedia lessons that include audio, videos, images, diagrams, and concept maps in order to reinforce knowledge.

This unique multimedia content presentation training system was awarded by Microsoft as a "European Success Story".



Additional Reading

Recent articles, consensus documents, international guides. in our virtual library you will have access to everything you need to complete your training.

Methodology | 27 tech



Expert-Led Case Studies and Case Analysis

Effective learning ought to be contextual. Therefore, we will present you with real case developments in which the expert will guide you through focusing on and solving the different situations: a clear and direct way to achieve the highest degree of understanding.

20%

3%

7%

17%



Testing & Re-testing

We periodically evaluate and re-evaluate your knowledge throughout the program, through assessment and self-assessment activities and exercises: so that you can see how you are achieving your goals.



Classes

There is scientific evidence suggesting that observing third-party experts can be useful.

Learning from an expert strengthens knowledge and memory, and generates confidence in our future difficult decisions.



Quick Action Guides

We offer you the most relevant contents of the course in the form of worksheets or quick action guides. A synthetic, practical, and effective way to help you progress in your learning.

06 **Certificate**

The Postgraduate Certificate in Pediatric Cardiopulmonary Resuscitation for Nursing guarantees you, in addition to the most rigorous and updated training, access to a Postgraduate Certificate issued by TECH Global University.



66

Successfully complete this training and receive your diploma without travel or laborious paperwork"

tech 30 | Certificate

This program will allow you to obtain your **Postgraduate Certificate in Pediatric Cardiopulmonary Resuscitation for Nursing** endorsed by **TECH Global University**, the world's largest online university.

TECH Global University is an official European University publicly recognized by the Government of Andorra (*official bulletin*). Andorra is part of the European Higher Education Area (EHEA) since 2003. The EHEA is an initiative promoted by the European Union that aims to organize the international training framework and harmonize the higher education systems of the member countries of this space. The project promotes common values, the implementation of collaborative tools and strengthening its quality assurance mechanisms to enhance collaboration and mobility among students, researchers and academics.

This **TECH Global University** title is a European program of continuing education and professional updating that guarantees the acquisition of competencies in its area of knowledge, providing a high curricular value to the student who completes the program.

Title: Postgraduate Certificate in Pediatric Cardiopulmonary Resuscitation for Nursing Modality: online Duration: 6 weeks Accreditation: 8 ECTS



tecn global university Postgraduate Certificate Pediatric Cardiopulmonary Resuscitation for Nursing » Modality: online » Duration: 6 weeks » Certificate: TECH Global University » Credits: 8 ECTS » Schedule: at your own pace

» Exams: online

Postgraduate Certificate Pediatric Cardiopulmonary Resuscitation for Nursing

