Postgraduate Diploma Nursing in Life Threatening Emergencies in Primary Care



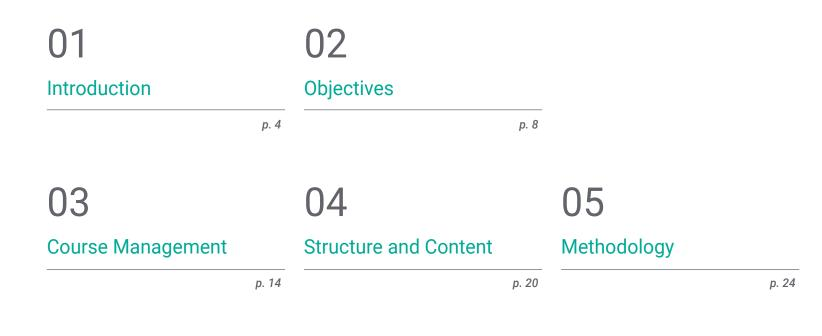


Postgraduate Diploma Nursing in Life Threatening Emergencies in Primary Care

- » Modality: online
- » Duration: 6 months
- » Certificate: TECH Technological University
- » Dedication: 16h/week
- » Schedule: at your own pace
- » Exams: online

Website: www.techtitute.com/us/nursing/postgraduate-diploma/postgraduate-diploma-nursing-life-threatening-emergencies-primary-careed states and the states

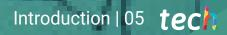
Index



06 Certificate

01 Introduction

Patients seek primary health care services the moment they find themselves in an emergency situation, especially given their proximity to patients' homes. It is imperative for health professionals must have full command of care procedures in the face of vital emergencies. This program allows professionals to expand their knowledge in a practical way that adapts to their needs.



The quality of urgent patient care is conditioned by professionals having up-to-date knowledge of the care they provide. Update on the nursing procedures and care that professionals must provide patients with acute pathology in primary care"

tech 06 | Introduction

Emergency healthcare is an essential element in a health system as quality and ongoing patient care must be guaranteed.

Primary care represents the gateway to the health system and is considered the first level of care. Sometimes patients are received with potentially serious conditions that require immediate and complex action, generally with scarce resources, which makes the role played by nursing personnel and the rest of the health team that responds to emergencies in primary care a key one.

This program in Nursing in Life Threatening Emergencies in Primary Care is intends to provide nursing professionals with an update based on the latest scientific evidence and the experience of recognized professionals in the field of primary care, which offers operating standards in the face of life-threatening emergencies in daily clinical practice that will help them make agile and accurate decisions.

It also addresses organizational aspects in emergency services, staffing and equipment, with emphasis on the differential characteristics of primary care versus specialized care.

This **Postgraduate Diploma in Nursing in Life Threatening Emergencies in Primary Care** contains the most complete and up-to-date scientific program on the market. The most important features include:

- Clinical cases presented by experts on the matter The graphic, schematic, and practical contents with which they are created, provide scientific and practical information on the disciplines that are essential for professional practice
- Diagnostic and therapeutic innovations in treating patients with emergency pathologies of endocrinometabolic, cardiac, respiratory and infectious etiology in primary care settings
- Workshops on nursing techniques: interpreting electrocardiography or ultrasound in emergencies, mechanical ventilation, etc.
- Presentation of practical workshops on procedures diagnosis, and treatment techniques
- An algorithm-based interactive learning system for decision-making in the clinical situations presented throughout the course
- Includes theoretical lectures, questions to the expert, discussion forums on controversial issues and individual reflection papers
- Content that is accessible from any fixed or portable device with an Internet connection

Update your knowledge of urgent pathologies in primary care with this Postgraduate Diploma to improve prognosis and reduce sequelae and complications"

Introduction | 07 tech

Update your knowledge of urgent pathologies in primary care with this Postgraduate Diploma to improve prognosis and reduce sequelae and complications"

The teaching staff includes leading nursing professionals, who contribute their work experience to this refresher program, in addition to other specialist professionals in primary healthcare.

Thanks to its multimedia content developed with the latest educational technology, they will allow the professional a situated and contextual learning, that is to say, a simulated environment that will provide immersiveeducation programmed to learn in real situations.

The program is designed based on Problem-Based Learning, whereby students must try to solve the different professional practice situations that arise throughout the program. To that end, they will be assisted by an innovative, interactive video system created by renowned and experienced experts in primary care emergencies who have extensive teaching experience.

This Postgraduate Diploma offers education in simulated environments, which provides an immersive learning experience designed to prepare for real-life situations.

> It includes clinical cases to bring the program as close as possible to the reality of nursing care.

02 **Objectives**

The program focuses on reviewing the main aspects of managing acute pathology patients in primary care based on scientific evidence and the experience of recognized professionals.



GG This of c

This specialization will give you a sense of confidence when taking decisions and providing care, which will help you grow both personally and professionally"

tech 10 | Objectives



• Update diagnostic and therapeutic procedures for the most frequent urgent and emergency situations that nurses usually deal with in primary care

Take the step to get up to date on the latest developments in nursing in life threatening emergencies in primary care"









Specific objectives

Module 1. Organizational Aspects of the Emergency Department

- Define the structure and organization of emergency services in primary care
- Understand the importance of medical records in the emergency department and understand the most relevant legal and ethical aspects of health care in emergencies in primary care
- Understand the role played by health professionals in primary care emergencies

Module 2. Cardiac Emergencies

- Identify the symptoms of the different types of high-risk syncope
- Define the different conditions that cause chest pain and apply the appropriate protocols in each case
- Recognize the different signs and symptoms typical of ischemic heart disease
- Learn to adequately use comprehensive action plans for the Heart Attack Code
- Apply the specific procedures in acute coronary syndrome and assess the possibility of prehospital fibrinolysis
- Identify the signs and symptoms of patients who come to the primary care center with pericarditis
- Resolve a hypertensive emergency situation using the updated procedure of care

tech 12 | Objectives

Module 3. Advanced Cardiovascular Support and Invasive Techniques in the Emergency Room

- Interpret the main signs to properly analyze an electrocardiogram in urgent and emergency situations in primary care
- Use general procedures and techniques applied to critical patients in emergency situations
- Get up to date on the therapeutic model in atrial fibrillation according to the latest scientific evidence
- Apply up-to-date basic and advanced CPR techniques for all ages
- Demonstrate the correct sequence of transcutaneous pacemaker application
- Define proper use of pulse oximetry and capnography devices

Module 4. Pneumological Emergencies

- Incorporate advances in the appropriate management of patients with congestive heart failure and acute pulmonary edema
- Review the basic concepts of non-invasive mechanical ventilation management
- Correct use of non-invasive mechanical ventilation through the Boussignac CPAP System
- Identify the different vital rhythms to apply the appropriate algorithm for advanced cardiopulmonary resuscitation, according to the latest scientific evidence on advanced cardiovascular support
- Adequately define the different parameters involved in invasive mechanical ventilation

- Get up to date on treatment to resolve an acute decompensation in a dyspneic patient
- Recognize the differential diagnosis between the asthmatic patient, bronchospasm, and exacerbation of chronic obstructive pulmonary disease
- Review the pathophysiology involved in an asthmatic crisis
- Use pharmacological treatment measures in pneumonia
- Identify the main clinical signs and symptoms of pneumothorax
- Identify the signs and symptoms of massive pulmonary embolism
- Differentiate the different levels of health care in a patient with hemoptysis and assess the criteria for hospital referral
- · Identify the concept of a patient that has almost drowned

Module 5. Neurological Emergencies

- Describe the initial management of the main neurological emergencies in out-of-hospital settings
- Learn to adequately use comprehensive action plans for the stroke code
- Differentiate immediate and appropriate action in acute confusional syndrome, headache and seizures
- Recognize and resolve a seizure situation
- Describe the different types of headaches and the appropriate treatment in each case
- Recognize a coma situation without any doubt

Objectives | 13 tech



Module 6. Digestive Emergencies

- Identify the signs and symptoms of the main gastrointestinal tract conditions and their repercussions
- Differentiate the main causes of acute abdomen and manage acute abdominal pain in primary care
- Review the pathophysiology of an intestinal obstruction process
- Express the different manifestations resulting from biliary diseases
- Recognize the specific pathological picture of upper gastrointestinal bleeding
- Use the different complementary tests to diagnose an ingested foreign body

Module 7. Pharmacology in Emergencies

- Manage frequently used medication in emergency medicine and urgent care
- Distinguish between the different types of fluid therapy
- Point out the different drugs used for sedation, pain relief, and relaxation in emergency medicine

03 Course Management

The teaching staff on the program includes leading nursing professionals in the field of intensive care nursing, who pour into this specialization the experience of their work. Additionally, other specialists of recognized prestige have participated in the creation of the contents, completing the program in an interdisciplinary manner.

Learn the latest advances in emergency situations in primary care from leading professionals"

tech 16 | Course Management

International Guest Director

As **National Director of Clinical Innovation** at US Acute Care Solutions, Jesse M. Pines, M.D., is one of the most recognized figures in the **Emergency Medicine and Healthcare Services field**. In fact, his accomplishments include the creation and execution of the first governmental alternative payment model (ED EQUIP, in Maryland) to reduce the total cost of care. In addition, he leads the development and implementation of Telemedicine programs covering a wide variety of specialties, including the ER, Psychiatry and Intensive Care Units, among others.

His extensive experience in **medical leadership**, large database study design and Big Data research has led him to publish over 350 peer-reviewed articles and writing seven books in these areas. His work has been recognized internationally in various reputable media outlets, including TIME Magazine, the Wall Street Journal and Slate Magazine.

His more than two decades of experience have earned him several leadership positions at George Washington University. Among them, he was the **Director** of the Center for Health Innovation and Research, also leading the Research Fellowship program and the Center for Healthcare Quality.

Therefore, throughout his career, Dr. Jesse M. Pines has received multiple awards, both for the articles he has published and for his own work and contribution to the **field of Emergency Medicine**. He is also the **President of the working group on New Models of Professional Practice of the American College of Emergency Physicians (ACEP)**, holding various positions in the ACEP itself as well as in the Society for Academic Emergency Medicine and the American Academy of Emergency Medicine.



Dr. Pines, Jesse M.

- National Director of Clinical Innovation at US Acute Care Solutions, United States
- Emergency Physician at Allegheny Health Network
- Professor of Emergency Medicine at The George Washington University, USA
- Professor of Emergency Medicine at Drexel University
- Director of the Medical Research Fellowship Program at The George Washington University
- Director of the George Washington University Center for Health Research and Innovation
- M.D., Georgetown University
- Master of Business Administration from Georgetown University
- Master's Degree in Clinical Epidemiology from the University of Pennsylvania

Thanks to TECH you will be able to learn with the world's best professionals"

66

tech 18 | Course Management

International Guest Director

Barbara Maliszewski is an outstanding leader in the field of nursing, with extensive experience and an impressive track record in emergency healthcare management. In fact, her tireless work has led her to continually strive for quality improvement in hospital emergency departments.

She has held roles as Senior Director of Nursing at Johns Hopkins Hospital and Johns Hopkins Bayview Medical Center. In this role, she has strategically coordinated the Emergency and Critical Care Transport departments, implementing initiatives that optimize operations and oversee nursing practices. As such, she has been instrumental in developing and implementing programs of excellence in these services, as well as overseeing staff performance management.

In addition to her professional work, Barbara Maliszewski has dedicated her time and effort to collaborate with various associations, including the Emergency Nurses Association, whose primary mission is to promote excellence in Emergency Nursing worldwide. She has also helped to promote the highest standards of quality care and treatment for emergency patients.

Throughout her career, Barbara Maliszewski has been recognized for her professional excellence and contribution to nursing research. In fact, she has participated in numerous presentations and published in renowned nursing journals, addressing key topics such as quality in the emergency department and sex trafficking detection in clinical settings. In addition, her work has had a significant impact on Nursing practice and has contributed to the advancement of emergency medical care internationally.



Dr. Maliszewski, Barbara

- Senior Director of Nursing at Johns Hopkins Hospital and Johns Hopkins Bayview Medical Center
- Deputy Director of Nursing at Johns Hopkins Bayview Medical Center, Department of Emergency Medicine and Critical Care Transport
- Nurse Practitioner at Johns Hopkins Bayview Medical Center, Department of Surgery
- Journal of Clinical Nursing Reviewer
- Master of Science in Nursing, Towson University
- Bachelor of Science in Nursing from the University of Maryland
- Emergency Nurses Association

Thanks to TECH you will be able to learn with the world's best professionals"

66

tech 20 | Course Management

Management



Dr. Roig D'Cunha-Kamath, Francisco Vicente

- Degree in Medicine from the University of Valencia
- Specialist via MIR in Family and Community Medicine
- Assistant Physician of the Emergency Medicine Department at the Clinical University Hospital of Valencia
- Professor of Human Anatomy at the European University of Valencia
- Physician at the Valencia Health and Community Foundation
- Doctor for the ASCIRES group

Professors

Ms. Forés Rivas, Ana

Nurse in the Intensive Care Unit at Dr. Peset University Hospital, Valencia

Dr. Brasó Aznar, José Vicente

- Hospital Emergency Physician
- Associate Professor of Emergency Medicine at the Faculty of Medicine of the University
 of Valencia
- Head of Department Emergency Medicine. Ribera University Hospital



04 Structure and Content

The content has been designed and structured by a team of professionals who recognize the importance of specialization in emergency primary care nursing, who are aware of the relevance of current knowledge to provide quality patient care, and who are committed to teaching through new educational technologies.

This Postgraduate Diploma in Nursing in Life Threatening Emergencies in Primary Care contains the most complete and upto-date scientific program on the market"

tech 24 | Structure and Content

Module 1. Organizational Aspects of the Emergency Department

- 1.1. Organization of the Emergency Department in Primary Care. Adequate Stocking of First Aid Kits
- 1.2. Role of the Healthcare Professional in Primary Care Emergencies
- 1.3. Medicolegal Management Issues in Primary Care Emergency Departments

Module 2. Nursing Response to Cardiac Emergencies

- 2.1. Workshop: Reading and Interpreting an Electrocardiogram
- 2.2. Syncope
- 2.3. Acute Chest Pain
- 2.4. Acute Coronary Syndrome:
 - 2.4.1. Non-ST-Elevation Acute Coronary Syndrome (NSTEACS)
 - 2.4.2. ST-Elevation Acute Coronary Syndrome (STEACS)
 - 2.4.3. The Heart Attack Code
- 2.5. Atrial Fibrillation
- 2.6. Pericarditis
- 2.7. Hypertensive Crisis
- 2.8. Acute Heart Failure
- 2.9. Acute Pulmonary Edema
- 2.10. Shock
- 2.11. Positive Ventilation Workshop: Boussignac CPAP

Module 3. Advanced Cardiovascular Support and Invasive Techniques in the Emergency Room

- 3.1. Basic Vital Support
 - 3.1.1. Basic Life Support with Automatic External Defibrillator
 - 3.1.2. Foreign Object Airway Obstruction
- 3.2. Action in Response to Bradyarrhythmias
- 3.3. Action in Response to Tachyarrhythmias

- 3.4. Advanced Vital Support
 - 3.4.1. Advanced Airway Management
 - 3.4.2. Arrhythmia Treatment
 - 3.4.3. Infusion Routes and Drugs
 - 3.4.4. Rapid Intubation Sequence Workshop
- 3.5. Invasive Procedures and Techniques in the Emergency Department
 - 3.5.1. External Pacemaker
 - 3.5.2. Electrical Cardioversion
 - 3.5.3. Defibrillation in Emergencies
- 3.6. Workshop: Echoscopy Management in the Emergency Department
- 3.7. Basic and Advanced Pediatric Life Support
 - 3.7.1. Basic Pediatric Life Support
 - 3.7.2. Airway and Ventilation in Pediatrics
 - 3.7.3. Infusion Routes and Drugs, Diagnosis and Treatment of Arrhythmias
 - 3.7.4. Neonatal Resuscitation

Module 4. Nursing Response to Pulmonology Emergencies

- 4.1. Acute Dyspnea
- 4.2. Acute Chronic Obstructive Pulmonary Disease (COPD)
- 4.3. Acute Bronchial Asthma
- 4.4. Pneumonia
- 4.5. Pneumothorax
- 4.6. Pulmonary Thromboembolism (PTE)
- 4.7. Hemoptysis
- 4.8. Workshop: Non-Invasive Mechanical Ventilation BiPap



Structure and Content | 25 tech

Module 5. Nursing Response to Neurological Emergencies

- 5.1. Acute Confusional Syndrome
- 5.2. Stroke
- 5.3. Seizures
- 5.4. Headaches
- 5.5. Central Nervous System (CNS) Infections
- 5.6. Coma

Module 6. Nursing Response to Digestive Emergencies

- 6.1. Acute Abdominal Pain
- 6.2. Intestinal Obstruction
- 6.3. Acute Gastroenteritis
- 6.4. Acute Pancreatitis
- 6.5. Acute Biliary Disease
- 6.6. Acute Gastrointestinal Bleeding
- 6.7. Proctology Emergencies

Module 7. Pharmacology in Emergencies

- 7.1. Pain Management
- 7.2. Sedoanalgesia in Emergencies
- 7.3. Adverse Effects to Medications

666 A unique, key, and decisive experience to boost your professional development"

05 **Methodology**

This academic program offers students a different way of learning. Our methodology uses a cyclical learning approach: **Relearning.**

This teaching system is used, for example, in the most prestigious medical schools in the world, and major publications such as the **New England Journal of Medicine** have considered it to be one of the most effective.

Discover Relearning, a system that abandons conventional linear learning, to take you through cyclical teaching systems: a way of learning that has proven to be extremely effective, especially in subjects that require memorization"

tech 28 | Methodology

At TECH Nursing School we use the Case Method

In a given situation, what should a professional do? Throughout the program, students will face multiple simulated clinical cases, based on real patients, in which they will have to do research, establish hypotheses, and ultimately resolve the situation. There is an abundance of scientific evidence on the effectiveness of the method. Nurses learn better, faster, and more sustainably over time.

With TECH, nurses can experience a learning methodology that is shaking the foundations of traditional universities around the world.



According to Dr. Gérvas, the clinical case is the annotated presentation of a patient, or group of patients, which becomes a "case", an example or model that illustrates some peculiar clinical component, either because of its teaching power or because of its uniqueness or rarity. It is essential that the case is based on current professional life, in an attempt to recreate the real conditions in professional nursing practice.

Did you know that this method was developed in 1912, at Harvard, for law students? The case method consisted of presenting students with real-life, complex situations for them to make decisions and justify their decisions on how to solve them. In 1924, Harvard adopted it as a standard teaching method"

The effectiveness of the method is justified by four fundamental achievements:

- 1. Nurses who follow this method not only grasp concepts, but also develop their mental capacity, by evaluating real situations and applying their knowledge.
- 2. The learning process has a clear focus on practical skills that allow the nursing professional to better integrate knowledge acquisition into the hospital setting or primary care.
- 3. Ideas and concepts are understood more efficiently, given that the example situations are based on real-life.
- Students like to feel that the effort they put into their studies is worthwhile. This then translates into a greater interest in learning and more time dedicated to working on the course.



tech 30 | Methodology

Relearning Methodology

At TECH we enhance the case method with the best 100% online teaching methodology available: Relearning.

This university is the first in the world to combine case studies with a 100% online learning system based on repetition combining a minimum of 8 different elements in each lesson, which is a real revolution compared to the simple study and analysis of cases.

> The nurse will learn through real cases and by solving complex situations in simulated learning environments. These simulations are developed using state-of-the-art software to facilitate immersive learning.



Methodology | 31 tech

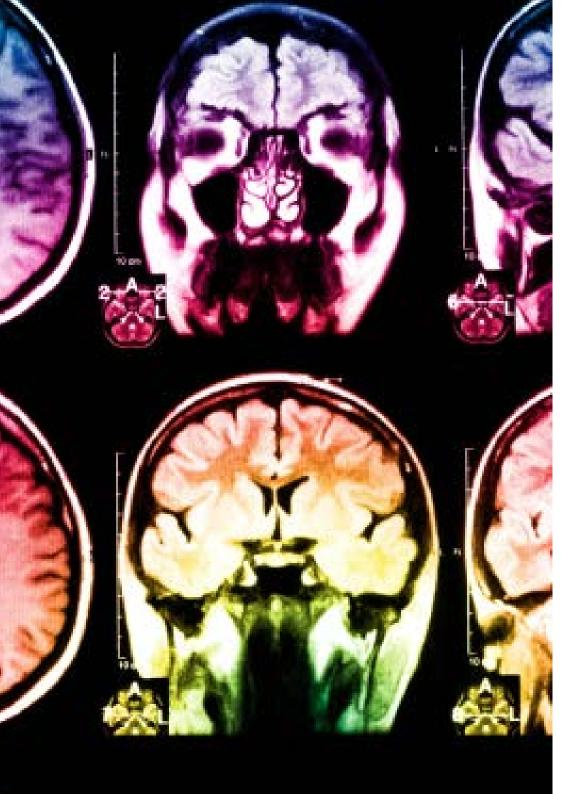
At the forefront of world teaching, the Relearning method has managed to improve the overall satisfaction levels of professionals who complete their studies, with respect to the quality indicators of the best online university (Columbia University).

With this methodology we have trained more than 175,000 nurses with unprecedented success in all specialities regardless of practical workload. Our pedagogical methodology is developed in a highly competitive environment, with a university student body with a strong socioeconomic profile and an average age of 43.5 years old.

Relearning will allow you to learn with less effort and better performance, involving you more in your specialization, developing a critical mindset, defending arguments, and contrasting opinions: a direct equation to success.

In our program, learning is not a linear process, but rather a spiral (learn, unlearn, forget, and re-learn). Therefore, we combine each of these elements concentrically.

The overall score obtained by TECH's learning system is 8.01, according to the highest international standards.



tech 32 | Methodology

This program offers the best educational material, prepared with professionals in mind:



Study Material

All teaching material is produced by the specialists who teach the course, specifically for the course, so that the teaching content is really specific and precise.

20%

15%

3%

15%

These contents are then applied to the audiovisual format, to create the TECH online working method. All this, with the latest techniques that offer high quality pieces in each and every one of the materials that are made available to the student.



Nursing Techniques and Procedures on Video

We introduce you to the latest techniques, to the latest educational advances, to the forefront of current medical techniques. All of this in direct contact with students and explained in detail so as to aid their assimilation and understanding. And best of all, you can watch them as many times as you want.



Interactive Summaries

The TECH team presents the contents attractively and dynamically in multimedia lessons that include audio, videos, images, diagrams, and concept maps in order to reinforce knowledge.

This exclusive educational system for presenting multimedia content was awarded by Microsoft as a "European Success Story".



Additional Reading

Recent articles, consensus documents and international guidelines, among others. In TECH's virtual library, students will have access to everything they need to complete their course.

Methodology | 33 tech



Expert-Led Case Studies and Case Analysis

Effective learning ought to be contextual. Therefore, TECH presents real cases in which the expert will guide students, focusing on and solving the different situations: a clear and direct way to achieve the highest degree of understanding.

20%

3%

7%

17%



Testing & Retesting

We periodically evaluate and re-evaluate students' knowledge throughout the program, through assessment and self-assessment activities and exercises, so that they can see how they are achieving their goals.



Classes

There is scientific evidence suggesting that observing third-party experts can be useful.

Learning from an Expert strengthens knowledge and memory, and generates confidence in future difficult decisions.



Quick Action Guides

TECH offers the most relevant contents of the course in the form of worksheets or quick action guides. A synthetic, practical, and effective way to help students progress in their learning.

06 **Certificate**

The Postgraduate Diploma in Nursing in Life Threatening Emergencies in Primary Care guarantees you, in addition to the most rigorous and up-to-date training, access to a Postgraduate Diploma issued by TECH Technological University.



Successfully complete this program and receive your university degree without travel or laborious paperwork"

tech 36 | Certificate

This **Postgraduate Diploma in Nursing in Life Threatening Emergencies in Primary Care** contains the most complete and up-to-date scientific program on the market.

After the student has passed the assessments, they will receive their corresponding **Postgraduate Diploma** issued by **TECH Technological University** via tracked delivery*.

The diploma issued by **TECH Technological University** will reflect the qualification obtained in the Postgraduate Diploma, and meets the requirements commonly demanded by labor exchanges, competitive examinations, and professional career evaluation committees.

Title: Postgraduate Diploma in Nursing in Life Threatening Emergencies in Primary Care Official N° of hours: 500 h.



*Apostille Convention. In the event that the student wishes to have their paper diploma issued with an apostille, TECH EDUCATION will make the necessary arrangements to obtain it, at an additional cost.

technological university Postgraduate Diploma Nursing in Life Threatening Emergencies in Primary Care » Modality: online » Duration: 6 months » Certificate: TECH Technological University » Dedication: 16h/week » Schedule: at your own pace

» Exams: online

Postgraduate Diploma Nursing in Life Threatening Emergencies in Primary Care

