



Postgraduate Certificate

Non-Invasive Ventilation in a Highly Qualified IRCU for Nursing

» Modality: online

» Duration: 6 weeks

» Certificate: TECH Technological University

» Dedication: 16h/week

» Schedule: at your own pace

» Exams: online

Website: www.techtitute.com/pk/nursing/postgraduate-certificate/non-invasive-ventilation-highly-qualified-ircu-nursing

Index

 $\begin{array}{c|c} 01 & 02 \\ \hline & Dijectives \\ \hline & & & \\ \hline & &$

06 Certificate

p. 28

01 Introduction

IRCUs have experienced rapid growth in recent years, as they play a crucial role in the management of complex respiratory diseases. As a result, the NIMV monitoring strategies employed in these areas have been refined, as well as the care for the patient who requires a tracheostomy when unresponsive to Non-Invasive Mechanical Ventilation. Given the positive impact of these advances in avoiding clinical complications, nurses must identify them in order not to be left behind with respect to the evolution of this field. For this reason, TECH has developed this 100% online program, which provides the professional with this updated knowledge without the obligation of being subject to rigid study schedules.



tech 06 | Introduction

Intermediate Respiratory Care Units (IRCUs) are increasingly accommodating patients requiring Non-Invasive Mechanical Ventilation (NIMV) to prevent respiratory complications. In parallel to this increase, the procedures and techniques used in these areas are constantly developing, with the aim of providing a range of care that contributes to improving the quality of life of hospitalized patients. As a result, nurses working in this health care field must be aware of these advances in order to optimize their professional update.

This is why TECH has created this Postgraduate Certificate, which allows students to explore the most up-to-date aspects of NIMV in the Intermediate Respiratory Care Unit. During 150 intensive hours of study, you will delve into the state-of-the-art strategies for monitoring the effectiveness of respiratory support during polygraphy or delve into the sophisticated nutritional strategies for the patient with prolonged hospitalization in the IRCU, among other issues.

All this, under a 100% online format that will allow students to update their knowledge from any time and place, as long as they have a device with an Internet connection. In the same way, they will enjoy a wide variety of didactic resources, highlighting the explanatory videos, simulations of real cases and interactive summaries. In this way, the professional will enjoy a completely enjoyable and effective study.

This Postgraduate Certificate in Non-Invasive Ventilation in a Highly Qualified IRCU for Nursing contains the most complete and up-to-date program on the market. The most important features include:

- Practical cases presented by specialists in Pulmonology
- The graphic, schematic, and practical contents which provide scientific and practical information on the disciplines that are essential for professional practice
- Practical exercises where the self-assessment process can be carried out to improve learning
- Its special emphasis on innovative methodologies
- Theoretical lessons, questions to the expert, debate forums on controversial topics, and individual reflection assignments
- Content that is accessible from any fixed or portable device with an Internet connection



Thanks to this Postgraduate Certificate, you will identify the updated nutritional strategies to alleviate the needs of the patient with prolonged hospitalization"



Through this program, you will delve into state-of-the-art procedures for monitoring the efficacy of respiratory support during polygraphy"

The program's teaching staff includes professionals from the field who contribute their work experience to this educational program, as well as renowned specialists from leading societies and prestigious universities.

The multimedia content, developed with the latest educational technology, will provide the professional with situated and contextual learning, i.e., a simulated environment that will provide immersive education programmed to learn in real situations.

This program is designed around Problem-Based Learning, whereby the professional must try to solve the different professional practice situations that arise during the academic year For this purpose, the students will be assisted by an innovative interactive video system created by renowned and experienced experts.

Get up to date from the comfort of your own home thanks to the 100% online modality that this program give you.

Optimize your health update through didactic formats such as video or simulation of real cases.







tech 10 | Objectives



General Objectives

- Understand the importance and role of Non Invasive Mechanical Ventilation in the treatment of acute and chronic respiratory pathologies
- Know the updated indications and contraindications for the use of Non Invasive Mechanical Ventilation, as well as the different types of devices and modes of ventilation
- Acquire skills and competences in the monitoring of the patient with Non Invasive Mechanical Ventilation, including the interpretation of the data obtained and the detection and prevention of complications
- Investigate the state-of-the-art technologies used in the telemonitoring of patients with Non Invasive Mechanical Ventilation and the ethical and legal aspects related to their use
- Delve into the main differences in Non Invasive Mechanical Ventilation in Pediatrics
- Delve into the ethical aspects related to the management of patients requiring NIV







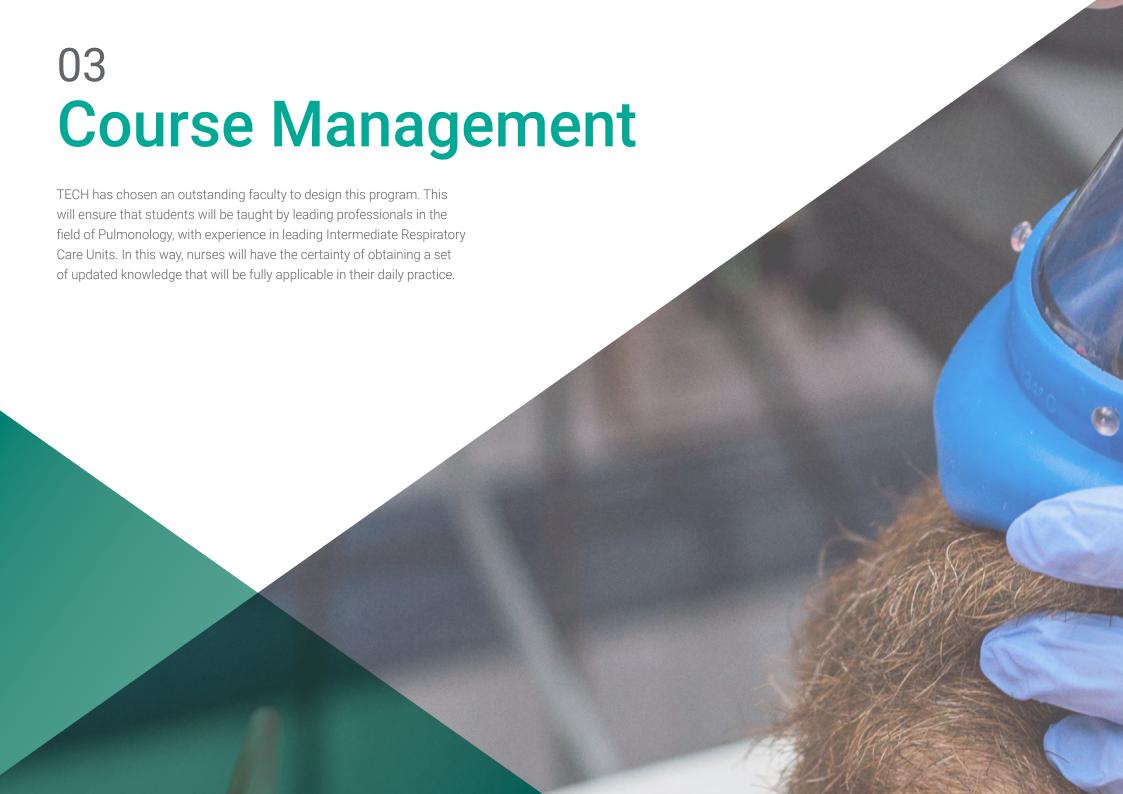
Specific Objectives

- Describe the criteria for performing tracheostomy in patients with prolonged invasive mechanical ventilation
- Identify the state-of-the-art techniques used in weaning from IMV via tracheostomy
- Analyze the usefulness of non-invasive respiratory support in the disconnection of orotracheal intubation
- Delve into the identification of abnormal respiratory patterns, monitoring of respiratory support efficacy, and interpretation of respiratory complications associated with NIV
- Understand the goals and benefits of respiratory physiotherapy in IRCU
- Delve into the use of inotropic and vasodilators and the management of hypotension with fluid therapy



Position yourself as a state-of-theart nurse in just 6 weeks of study"







tech 14 | Course Management

Management



Dr. Landete Rodríguez, Pedro

- Head of the Intermediate Respiratory Care Unit of the Hospital Emergencias Nurse Isabel Zendal
- Co-coordinator of the Basic Ventilation Unit of the Hospital Universitario de La Princesa
- Pulmonologist at the Hospital Universitario de La Princesa
- Pulmonologist at Blue Healthcare
- Researcher in several research groups
- Professor in undergraduate and postgraduate university studies
- Author of scientific numerous publications International journals and participation in book chapters
- Speaker at international medical congresses
- Doctorate Cum Laude by the Autonomous University of Madric

Professors

Dr. Ávalos Pérez-Urrutia, Elena

- Pulmonologist and researcher
- Specialist in Pneumology at the La Princesa University Hospital
- Researcher specialized in Respiratory Sleep Disorders and Non-invasive Mechanical Ventilation
- Teaching collaborator in undergraduate studies in Medicine
- Master's Degree in Medicine, Complutense University of Madrid







tech 18 | Structure and Content

Module 1. Beyond Noninvasive Ventilation in an IRCU Highly Skilled Concepts

- 1.1. Weaning from Invasive Mechanical Ventilation via Tracheostomy in an IRCU
 - 1.1.1. Criteria for the Performance of Tracheostomy in Patients with Prolonged IMV
 - 1.1.2. Preparation of the Patient for Weaning from IMV
 - 1.1.3. Techniques for Weaning IMV through Tracheostomy
 - 1.1.4. Assessment of Tolerance to IMV Weaning via Tracheostomy
 - 1.1.5. Management of Complications during Weaning
- 1.2. Management of Tracheostomy in the IRCU
 - 1.2.1. Selection of the Adequate Tracheostomy Technique for the Patient
 - 1.2.2. Initial Tracheostomy Care in the IRCU
 - 1.2.3. Cannulae Maintenance and Change
 - 1.2.4. Monitoring Complications
 - 1.2.5. Evaluation of the Appropriate Timing of Tracheostomy Withdrawal
 - 1.2.6. Decanulation Protocol
- 1.3. Utility of Noninvasive Respiratory Support in the Disconnection of Orotracheal Intubation
 - 1.3.1. Selection of Patient Candidates for Disconnection
 - 1.3.2. Techniques for Disconnection of Orotracheal Intubation
 - 1.3.3. Evaluation of Tolerance to Noninvasive Respiratory Support During Disconnection
 - 1.3.4. Monitoring and Management of Disconnecting Complications
 - 1.3.5. Evaluation of the Success of Non-Invasive Respiratory Support at Disconnection of Orotracheal Intubation and Patient Follow-up
- 1.4. Management of Secretions and Cough Assistants
 - 1.4.1. Indications
 - 1.4.2. How to Measure Them
 - 1.4.3. Different Devices
 - 1.4.4. Pressure Configuration
 - 145 How to Use It

- 1.5. NIV and Polygraphy, Indications and Interpretation
 - 1.5.1. Indications of Polygraph in Patients with NIV
 - 1.5.2. Interpretation of Polygraphy Results in NIV Patients
 - 1.5.3. Identification of Abnormal Breathing Patterns on Polygraphy During NIMV
 - 1.5.4. Monitoring the Effectiveness of Respiratory Support During Polygraphy
 - 1.5.5. Interpretation of the Respiratory Complications Associated with NIMV in Polygraphy
- .6. Physiotherapy in an IRCU
 - 1.6.1. Objectives and Benefits of Respiratory Physiotherapy in the IRCU
 - 1.6.2. Respiratory Physiotherapy Techniques used in the IRCU
 - 1.6.3. Physiotherapy in the Prevention and Treatment of Respiratory Complications in the IRCU
 - 1.6.4. Evaluation and Monitoring of Patient Progress with Respiratory Physiotherapy in the IRCU
 - Multidisciplinary Collaboration in the Implementation of Respiratory Physical Therapy in the IRCU
- 1.7. Management of Shock and Other Commonly Used Drugs in IRCU
 - 1.7.1. Types of Shock and their management in IRCUs
 - 1.7.2. Indications and Dosage of Vasopressors in the Management of Shock in IRCU
 - 1.7.3. Use of Inotropics and Vasodilators in the management of Shock in IRCUs
 - 1.7.4. Management of Hypotension in the IRCU with Fluid Therapy
 - 1.7.5. Monitoring of Hemodynamic and Patient Response to Drugs Used in the Management of Shock in the IRCU
- 1.8. Study of Swallowing Alterations
 - 1.8.1. Prolonged Orotracheal Intubation
 - 1.8.2. Tracheostomy
 - 1.8.3. Ineffective Swallowing



Structure and Content | 19 tech

- 1.9. Nutritional Study in Patients with Prolonged Admission to the IRCU
 - 1.9.1. Nutritional Assessment in IRCU Patients
 - 1.9.2. Assessing Nutritional Status and Energy Needs
 - 1.9.3. Nutritional Strategies in Patients with Prolonged Admission to the IRCU
 - 1.9.4. Monitoring of Nutritional Support and Necessary Adjustments in IRCU Patients
 - 1.9.5. Prevention and Management of Nutritional Complications in Patients with Prolonged Admission to the IRCU
- 1.10. Unstable Patient Management
 - 1.10.1. Management of Rapid Atrial Fibrillation
 - 1.10.2. Management of Supraventricular Tachycardia
 - 1.10.3. Management of Cardiorespiratory Arrest
 - 1.10.4. Orotracheal Intubation
 - 1.10.5. Sedation in NIV

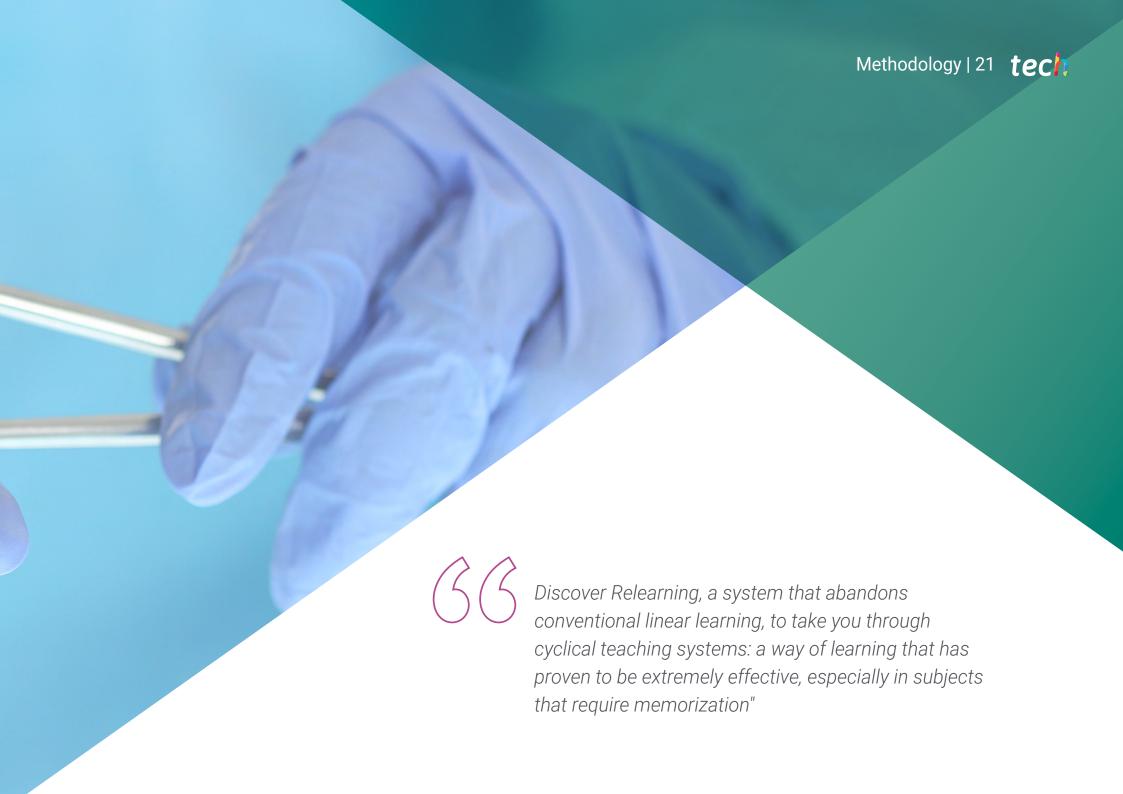


With the Relearning method, you will avoid spending long hours studying and will be able to focus on the most important concepts in an efficient way"



This academic program offers students a different way of learning. Our methodology uses a cyclical learning approach: **Relearning.**

This teaching system is used, for example, in the most prestigious medical schools in the world, and major publications such as the **New England Journal of Medicine** have considered it to be one of the most effective.

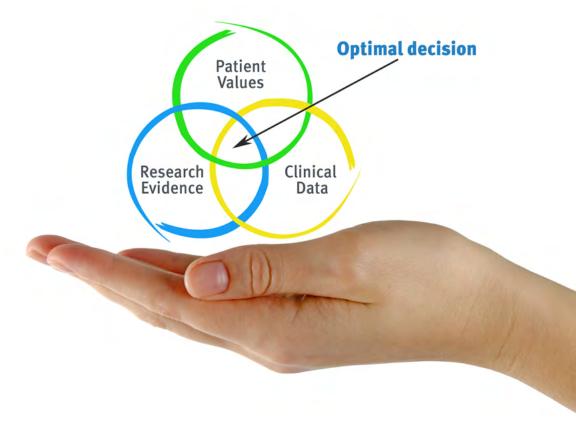


tech 22 | Methodology

At TECH Nursing School we use the Case Method

In a given situation, what should a professional do? Throughout the program, students will face multiple simulated clinical cases, based on real patients, in which they will have to do research, establish hypotheses, and ultimately resolve the situation. There is an abundance of scientific evidence on the effectiveness of the method. Nurses learn better, faster, and more sustainably over time.

With TECH, nurses can experience a learning methodology that is shaking the foundations of traditional universities around the world.



According to Dr. Gérvas, the clinical case is the annotated presentation of a patient, or group of patients, which becomes a "case", an example or model that illustrates some peculiar clinical component, either because of its teaching power or because of its uniqueness or rarity. It is essential that the case is based on current professional life, in an attempt to recreate the real conditions in professional nursing practice.



Did you know that this method was developed in 1912, at Harvard, for law students? The case method consisted of presenting students with real-life, complex situations for them to make decisions and justify their decisions on how to solve them. In 1924, Harvard adopted it as a standard teaching method"

The effectiveness of the method is justified by four fundamental achievements:

- Nurses who follow this method not only grasp concepts, but also develop their mental capacity, by evaluating real situations and applying their knowledge.
- 2. The learning process has a clear focus on practical skills that allow the nursing professional to better integrate knowledge acquisition into the hospital setting or primary care.
- 3. Ideas and concepts are understood more efficiently, given that the example situations are based on real-life.
- **4.** Students like to feel that the effort they put into their studies is worthwhile. This then translates into a greater interest in learning and more time dedicated to working on the course.





Relearning Methodology

At TECH we enhance the case method with the best 100% online teaching methodology available: Relearning.

This university is the first in the world to combine case studies with a 100% online learning system based on repetition combining a minimum of 8 different elements in each lesson, which is a real revolution compared to the simple study and analysis of cases.

The nurse will learn through real cases and by solving complex situations in simulated learning environments.

These simulations are developed using state-of-the-art software to facilitate immersive learning.



Methodology | 25 tech

At the forefront of world teaching, the Relearning method has managed to improve the overall satisfaction levels of professionals who complete their studies, with respect to the quality indicators of the best online university (Columbia University).

With this methodology we have trained more than 175,000 nurses with unprecedented success in all specialities regardless of practical workload. Our pedagogical methodology is developed in a highly competitive environment, with a university student body with a strong socioeconomic profile and an average age of 43.5 years old.

Relearning will allow you to learn with less effort and better performance, involving you more in your specialization, developing a critical mindset, defending arguments, and contrasting opinions: a direct equation to success.

In our program, learning is not a linear process, but rather a spiral (learn, unlearn, forget, and re-learn). Therefore, we combine each of these elements concentrically.

The overall score obtained by TECH's learning system is 8.01, according to the highest international standards.

tech 26 | Methodology

This program offers the best educational material, prepared with professionals in mind:



Study Material

All teaching material is produced by the specialists who teach the course, specifically for the course, so that the teaching content is really specific and precise.

These contents are then applied to the audiovisual format, to create the TECH online working method. All this, with the latest techniques that offer high quality pieces in each and every one of the materials that are made available to the student.



Nursing Techniques and Procedures on Video

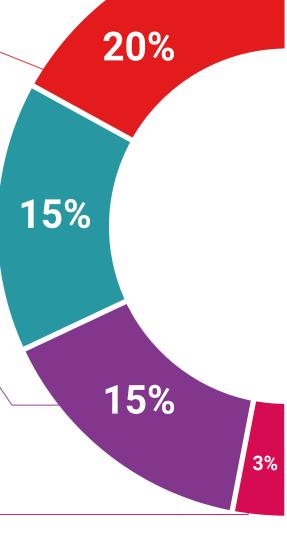
We introduce you to the latest techniques, to the latest educational advances, to the forefront of current medical techniques. All of this in direct contact with students and explained in detail so as to aid their assimilation and understanding. And best of all, you can watch them as many times as you want.



Interactive Summaries

The TECH team presents the contents attractively and dynamically in multimedia lessons that include audio, videos, images, diagrams, and concept maps in order to reinforce knowledge.

This exclusive educational system for presenting multimedia content was awarded by Microsoft as a "European Success Story".





Additional Reading

Recent articles, consensus documents and international guidelines, among others. In TECH's virtual library, students will have access to everything they need to complete their course.



Expert-Led Case Studies and Case Analysis

Effective learning ought to be contextual. Therefore, TECH presents real cases in which the expert will guide students, focusing on and solving the different situations: a clear and direct way to achieve the highest degree of understanding.



Testing & Retesting

We periodically evaluate and re-evaluate students' knowledge throughout the program, through assessment and self-assessment activities and exercises, so that they can see how they are achieving their goals.



Classes

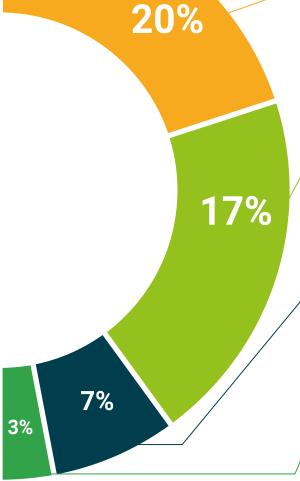
There is scientific evidence suggesting that observing third-party experts can be useful.

Learning from an Expert strengthens knowledge and memory, and generates confidence in future difficult decisions.



Quick Action Guides

TECH offers the most relevant contents of the course in the form of worksheets or quick action guides. A synthetic, practical, and effective way to help students progress in their learning.







tech 30 | Certificate

This Postgraduate Certificate in Non-Invasive Ventilation in a Highly Qualified IRCU for Nursing contains the most complete and up-to-date scientific on the market.

After the student has passed the assessments, they will receive their corresponding **Postgraduate Certificate** issued by **TECH Technological University** via tracked delivery*.

The certificate issued by **TECH Technological University** will reflect the qualification obtained in the Postgraduate Certificate, and meets the requirements commonly demanded by labor exchanges, competitive examinations, and professional career evaluation committees.

Title: Postgraduate Certificate in Non-Invasive Ventilation in a Highly Qualified IRCU for Nursing

Official No of Hours: 150 h.



^{*}Apostille Convention. In the event that the student wishes to have their paper certificate issued with an apostille, TECH EDUCATION will make the necessary arrangements to obtain it, at an additional cost.

health confidence people

education information tutors
guarantee accreditation teaching
institutions technology learning



Postgraduate Certificate

Non-Invasive Ventilation in a Highly Qualified IRCU for Nursing

- » Modality: online
- » Duration: 6 weeks
- » Certificate: TECH Technological University
- » Dedication: 16h/week
- » Schedule: at your own pace
- » Exams: online

