



Big Data in Medicine: Massive Medical Data Processing

» Modality: online

» Duration: 6 weeks

» Certificate: TECH Global University

» Credits: 6 ECTS

» Schedule: at your own pace

» Exams: online

Website: www.techtitute.com/us/nursing/postgraduate-certificate/big-data-medicine-massive-medical-data-processing

## Index

 $\begin{array}{c|c} 01 & 02 \\ \hline & Dijectives \\ \hline & & & \\ \hline & &$ 

06 Certificate

p. 28

# 01 Introduction

The large volumes of data stored in clinical centers worldwide can be compared using Big Data. This tool makes it possible to reproduce patterns of evolution in patients with similar characteristics and even to record the side effects of pharmacological products in millions of patients. ICTs and e-Health have arrived to optimize patient care and the role of these advances in the medical area is key to improving many procedures and quality of life. In order to face the current challenges around technology applied to medicine, tomorrow's nurses need to be able to master the latest tools and techniques. TECH offers this program so that nursing graduates will be able to streamline health care, in response to the high demand in their labor market.

ays a central role in regulating wases and phosphatases that in

Mitosis

depolymenzation

Mitosc chromosome segregation

(CPC) are primarily localized to the inner centromore sister kinetochores, whereas many of its key functional calized to the outer kinetochore interface with microtubule.

I branch involves CENP-C, which binds to CENP-A and also with the Mis 12 complex. The Mis 12 complex then interacts with microtubule of the Ndc80 complex, a key microtubule-binding protein at kinetochores. The Ndc80 complex is the core player in forming kinetochore-microtubule interactions, but requires additional interactions with the Ska complex.

This diagram portrays events prior to stable kinetochore attachment to microtubules, biorientation, relief of the spindle assembly checkpoint, and anaphase progression.

After chromosome biorientation, PP1, PP2A directly dephosphorylate CDK1 and AURKB substrates. Moreover PP2A is a negative regulator of PLK1 and PP1 counteracts Mps1 signaling at the kinetochore As a result of dephosphorylation, PP1 and PP stabilize KMT attachment for anaphar

PPP1R7

End-on RIE28

of Chromosome

KNL1

66

With this Postgraduate Certificate you will be able to master data processing through comprehensive learning in just 6 weeks"

## tech 06 | Introduction

Digital systems in medicine have enabled much more effective early prevention, diagnosis and short- and long-term follow-up than conventional ones. Examples include mobile telemedicine applications, *wearables* devices, Big Data, clinical decision support systems and IoT. Additionally, the pandemic reflected the need for these tools to bring patients and professionals closer together and, at times, to enable this relationship telematically, reducing waiting times and collapse in clinical centers.

Given the importance of having experts trained in massive data collection techniques, as well as in their special characteristics in terms of preprocessing and treatment, professionals are looking for a much more specific specialization in this area. For this reason, TECH has developed a program that focuses on the improvement and innovation of health care systems through Big Data. This is a unique opportunity for the student, as with it he will be able to acquire the knowledge of the contribution of Big Data in the interpretation of results and medical and pharmacological advances, in just 6 weeks.

Moreover, to provide this complete and rigorous program, TECH has a team of professionals who, in this case, are experts in genomics and genetic studies based on Big Data. Thanks to the experience of these teachers, students will not only have reliable theoretical content, but will also be able to guide their clinical practice with the example of specialists already experienced in the field.

This Postgraduate Certificate in Big Data in Medicine: Massive Medical Data Processing contains the most complete and up-to-date scientific program on the market. The most important features include:

- The development of practical cases presented by experts in the massive medical processing databases
- The graphic, schematic, and practical contents with which they are created, provide Scientific information on the disciplines that are essential for professional practice
- The practical exercises where the self-evaluation process can be carried out to improve learning
- Its special emphasis on innovative methodologies
- Theoretical lessons, questions to the expert, debate forums on controversial topics, and individual reflection assignments
- Content that is accessible from any fixed or portable device with an Internet connection



Sign up for this Postgraduate Certificate to discover the use of Machine Learning algorithms in public health and the advantages it offers"



Thanks to TECH, you will delve into the study of omic sciences to understand Big Data as the key to the registration of molecules in the organism"

The program's teaching staff includes professionals from the sector who contribute their work experience to this educational program, as well as renowned specialists from leading societies and prestigious universities.

Its multimedia content, developed with the latest educational technology, will allow the professional a situated and contextual learning, that is, a simulated environment that will provide an immersive training programmed to train in real situations.

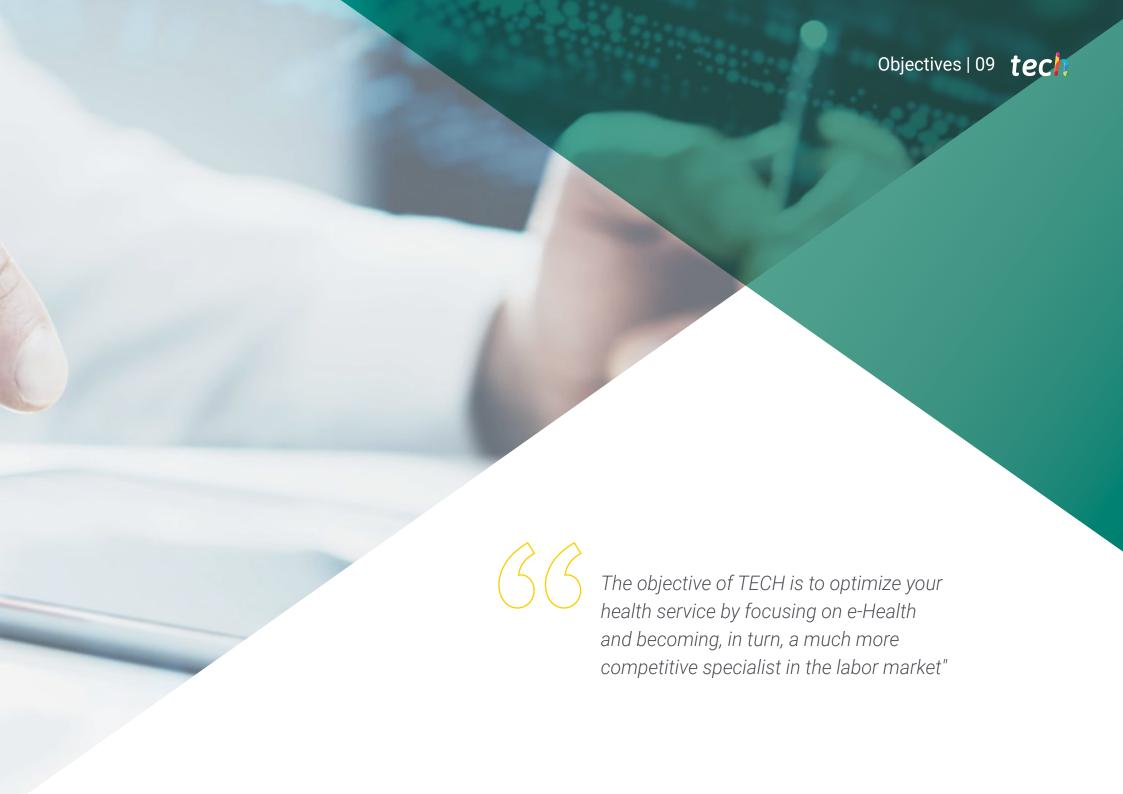
The design of this program focuses on Problem-Based Learning, in which the professional will have to try to solve the different professional practice situations that will arise throughout the academic course. For this purpose, the student will be assisted by an innovative interactive video system created by renowned experts.

Enroll now to master repositories such as Gene Ontology and KEGG and their intervention towards the optimization of health and social care.

A program that will allow you to specialize in Big Data without having to do without other obligations in both your personal and professional life.





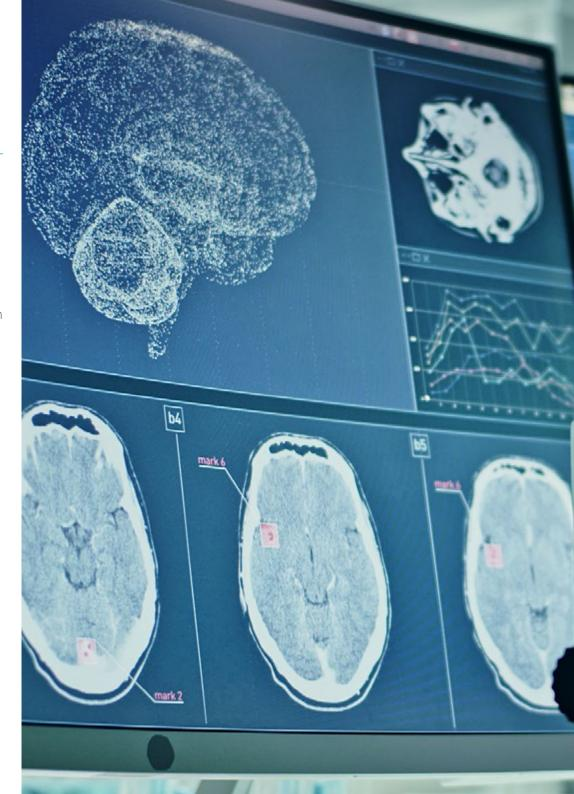


## tech 10 | Objectives



## **General Objectives**

- Develop key concepts of medicine that serve as a vehicle to understand clinical medicine
- Determine the major diseases affecting the human body classified by apparatus or systems, structuring each module into a clear outline of pathophysiology, diagnosis, and treatment
- Determine how to obtain metrics and tools for healthcare management
- Understand the basics of basic and translational scientific methodology
- Examine the ethical and best practice principles governing the different types of research in health sciences
- Develop the fundamental concepts of databases
- Determine the importance of medical databases
- Delve into the most important techniques in research
- Identify the opportunities offered by the IoT in the field of eHealth
- Provide specialized knowledge of the technologies and methodologies used in the design, development and assessment of telemedicine systems
- Determine the different types and applications of telemedicine
- Delve into the most common ethical aspects and regulatory frameworks of telemedicine







## **Specific Objectives**

- Gain specialized knowledge of massive data acquisition techniques in biomedicine
- Analyze the importance of data preprocessing in Big Data
- Determine the differences between the data derived from different massive data collection techniques, as well as their special characteristics in terms of preprocessing and handling
- Provide ways of interpreting results from massive data analysis
- Examine the applications and future trends in the field of Big Data in biomedical research and public health



Enroll now in this Postgraduate Certificate to project your career path and focus on the benefits of data analysis in medicine"





## tech 14 | Course Management

## Management



## Ms. Sirera Pérez, Ángela

- Biomedical Engineer expert in Nuclear Medicine and Exoskeleton Design
- Designer of specific parts for 3D printing at Technadi
- Technician in the Nuclear Medicine area of the University Clinic of Navarra
- Degree in Biomedical Engineering from the University of Navarra
- MBA and Leadership in Health care and Medical Technology Companies








## tech 18 | Structure and Content

#### Module 1. Big Data in Medicine: Massive Medical Data Processing

- 1.1. Big Data in Biomedical Research
  - 1.1.1. Data Generation in Biomedicine
  - 1.1.2. High Performance (High-throughput technology)
  - 1.1 3. Uses of High-Throughput Data. Hypotheses in the Age of Big Data
- 1.2. Data Pre-Processing in Big Data
  - 1.2.1. Data Pre-Processing
  - 1.2.2. Methods and Approaches
  - 1.2.3. Problems with Data Pre-Processing in Big Data
- 1.3. Structural Genomics
  - 1.3.1. Sequencing the Human Genome
  - 1.3.2. Sequencing vs Chips
  - 1.3.3. Variant Discovery
- 1.4. Functional Genomics
  - 1.4.1. Functional Notation
  - 1.4.2. Mutation Risk Predictors
  - 1.4.3. Association Studies in Genomics
- 1.5. Transcriptomics
  - 1.5.1. Techniques to Obtain Massive Data in Transcriptomics: RNA-seq
  - 1.5.2. Data Normalization in Transcriptomics
  - 1.5.3. Differential Expression Studies
- 1.6. Interactomics and Epigenomics
  - 1.6.1. The Role of Cromatine in Gene Expression
  - 1.6.2. High-Throughput Studies in Interactomics
  - 1.6.3. High-Throughput Studies in Epigenetics
- 1.7. Proteomics
  - 1.7.1. Analysis of Mass Spectrometry Data
  - 1.7.2. Post-Translational Modifications Study
  - 1.7.3. Quantitative Proteomics





## Structure and Content | 19 tech

- 1.8. Enrichment and Clustering Techniques
  - 1.8.1. Contextualizing Results
  - 1.8.2. Clustering Algorithms in Omics Techniques
  - 1.8.3. Repositories for Enrichment: Gene Ontology and KEGG
- 1.9. Applying Big Data to Public Health
  - 1.9.1. Discovery of New Biomarkers and Therapeutic Targets
  - 1.9.2. Risk Predictors
  - 1.9.3. Personalized Medicine
- 1.10. Big Data Applied to Medicine
  - 1.10.1. Potential for Diagnostic and Preventive Assistance
  - 1.10.2. Use of Machine Learning Algorithms in Public Health
  - 1.10.3. The Problem of Privacy



Thanks to TECH, you will analyze the role of chromatin in gene expression and master the field of study of interactomics and epigenomics"



This academic program offers students a different way of learning. Our methodology uses a cyclical learning approach: **Relearning.** 

This teaching system is used, for example, in the most prestigious medical schools in the world, and major publications such as the **New England Journal of Medicine** have considered it to be one of the most effective.




## tech 22 | Methodology

#### At TECH Nursing School we use the Case Method

In a given situation, what should a professional do? Throughout the program, students will face multiple simulated clinical cases, based on real patients, in which they will have to do research, establish hypotheses, and ultimately resolve the situation. There is an abundance of scientific evidence on the effectiveness of the method. Nurses learn better, faster, and more sustainably over time.

With TECH, nurses can experience a learning methodology that is shaking the foundations of traditional universities around the world.



According to Dr. Gérvas, the clinical case is the annotated presentation of a patient, or group of patients, which becomes a "case", an example or model that illustrates some peculiar clinical component, either because of its teaching power or because of its uniqueness or rarity. It is essential that the case is based on current professional life, in an attempt to recreate the real conditions in professional nursing practice.



Did you know that this method was developed in 1912, at Harvard, for law students? The case method consisted of presenting students with real-life, complex situations for them to make decisions and justify their decisions on how to solve them. In 1924, Harvard adopted it as a standard teaching method"

#### The effectiveness of the method is justified by four fundamental achievements:

- Nurses who follow this method not only grasp concepts, but also develop their mental capacity, by evaluating real situations and applying their knowledge.
- 2. The learning process has a clear focus on practical skills that allow the nursing professional to better integrate knowledge acquisition into the hospital setting or primary care.
- 3. Ideas and concepts are understood more efficiently, given that the example situations are based on real-life.
- **4.** Students like to feel that the effort they put into their studies is worthwhile. This then translates into a greater interest in learning and more time dedicated to working on the course.





### Relearning Methodology

At TECH we enhance the case method with the best 100% online teaching methodology available: Relearning.

This university is the first in the world to combine case studies with a 100% online learning system based on repetition combining a minimum of 8 different elements in each lesson, which is a real revolution compared to the simple study and analysis of cases.

The nurse will learn through real cases and by solving complex situations in simulated learning environments.

These simulations are developed using state-of-the-art software to facilitate immersive learning.



## Methodology | 25 tech

At the forefront of world teaching, the Relearning method has managed to improve the overall satisfaction levels of professionals who complete their studies, with respect to the quality indicators of the best online university (Columbia University).

With this methodology we have trained more than 175,000 nurses with unprecedented success in all specialities regardless of practical workload. Our pedagogical methodology is developed in a highly competitive environment, with a university student body with a strong socioeconomic profile and an average age of 43.5 years old.

Relearning will allow you to learn with less effort and better performance, involving you more in your specialization, developing a critical mindset, defending arguments, and contrasting opinions: a direct equation to success.

In our program, learning is not a linear process, but rather a spiral (learn, unlearn, forget, and re-learn). Therefore, we combine each of these elements concentrically.

The overall score obtained by TECH's learning system is 8.01, according to the highest international standards.

This program offers the best educational material, prepared with professionals in mind:



#### **Study Material**

All teaching material is produced by the specialists who teach the course, specifically for the course, so that the teaching content is really specific and precise.

These contents are then applied to the audiovisual format, to create the TECH online working method. All this, with the latest techniques that offer high quality pieces in each and every one of the materials that are made available to the student.



#### **Nursing Techniques and Procedures on Video**

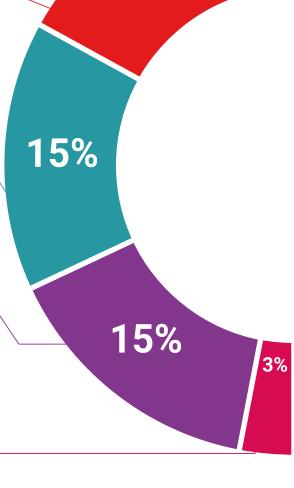
We introduce you to the latest techniques, to the latest educational advances, to the forefront of current medical techniques. All of this in direct contact with students and explained in detail so as to aid their assimilation and understanding. And best of all, you can watch them as many times as you want.



#### **Interactive Summaries**

The TECH team presents the contents attractively and dynamically in multimedia lessons that include audio, videos, images, diagrams, and concept maps in order to reinforce knowledge.

This exclusive educational system for presenting multimedia content was awarded by Microsoft as a "European Success Story".





#### **Additional Reading**

Recent articles, consensus documents and international guidelines, among others. In TECH's virtual library, students will have access to everything they need to complete their course.



Effective learning ought to be contextual. Therefore, TECH presents real cases in which the expert will guide students, focusing on and solving the different situations: a clear and direct way to achieve the highest degree of understanding.



#### **Testing & Retesting**

We periodically evaluate and re-evaluate students' knowledge throughout the program, through assessment and self-assessment activities and exercises, so that they can see how they are achieving their goals.



#### Classes

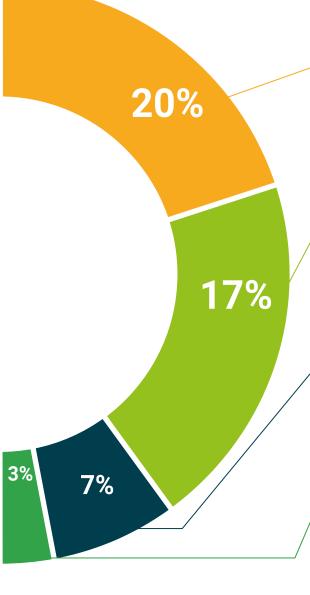
There is scientific evidence suggesting that observing third-party experts can be useful.

Learning from an Expert strengthens knowledge and memory, and generates confidence in future difficult decisions.



#### **Quick Action Guides**

TECH offers the most relevant contents of the course in the form of worksheets or quick action guides. A synthetic, practical, and effective way to help students progress in their learning.







## tech 30 | Certificate

This program will allow you to obtain your **Postgraduate Certificate in Big Data in Medicine: Medical Mass Data Processing** endorsed by **TECH Global University**, the world's largest online university.

**TECH Global University** is an official European University publicly recognized by the Government of Andorra (*official bulletin*). Andorra is part of the European Higher Education Area (EHEA) since 2003. The EHEA is an initiative promoted by the European Union that aims to organize the international training framework and harmonize the higher education systems of the member countries of this space. The project promotes common values, the implementation of collaborative tools and strengthening its quality assurance mechanisms to enhance collaboration and mobility among students, researchers and academics.

This **TECH Global University** title is a European program of continuing education and professional updating that guarantees the acquisition of competencies in its area of knowledge, providing a high curricular value to the student who completes the program.

Title: Postgraduate Certificate in Big Data in Medicine: Medical Mass Data Processing

Modality: online

Duration: 6 weeks

Accreditation: 6 ECTS



Mr./Ms. \_\_\_\_\_\_ with identification document \_\_\_\_\_ has successfully passed and obtained the title of:

## Postgraduate Certificate in Big Data in Medicine: Medical Mass Data Processing

This is a program of 180 hours of duration equivalent to 6 ECTS, with a start date of dd/mm/yyyy and an end date of dd/mm/yyyy.

TECH Global University is a university officially recognized by the Government of Andorra on the 31st of January of 2024, which belongs to the European Higher Education Area (EHEA).

In Andorra la Vella, on the 28th of February of 2024



<sup>\*</sup>Apostille Convention. In the event that the student wishes to have their paper diploma issued with an apostille, TECH Global University will make the necessary arrangements to obtain it, at an additional cost.

health confidence people
health information tutors
education information teaching
guarantee accreditation teaching
institutions technology learning



# Postgraduate Certificate Big Data in Medicine: Massive Medical Data Processing

- » Modality: online
- » Duration: 6 weeks
- » Certificate: TECH Global University
- » Credits: 6 ECTS
- » Schedule: at your own pace
- » Exams: online



