





# Professional Master's Degree

Thoracic Oncology

Course Modality: Online
Duration: 12 months

Certificate: TECH Technological University

Official N° of hours: 1,500 h.

Website: www.techtitute.com/pk/medicine/professional-master-degree/master-thoracic-oncology

# Index

| 01           |       | 02                |       |                       |       |
|--------------|-------|-------------------|-------|-----------------------|-------|
| Introduction |       | Objectives        |       |                       |       |
|              | p. 4  |                   | p. 8  |                       |       |
| 03           |       | 04                |       | 05                    |       |
| Skills       |       | Course Management |       | Structure and Content |       |
|              | p. 14 |                   | p. 18 |                       | p. 32 |
|              |       | 06                |       | 07                    |       |
|              |       | Methodology       |       | Certificate           |       |
|              |       |                   | p. 38 |                       | p. 46 |





# tech 06 | Introduction

Nowadays, talking about oncology means talking about "multidisciplinary teams", about advances in fields of science that are increasingly involved, and this, apart from being interesting, requires continuous specialization that is often difficult to acquire in other training programs or congresses since they are oriented to a very specific area and related to a single specialty. In fact, one of the skills that TECH aims for students to achieve with this Professional Master's Degree is to have a broad and clear vision of oncology, and to use the comparison of scientific advances in each area as a tool that will allow them to advance in knowledge.

The Professional Master's Degree in Thoracic Oncology will allow you to acquire knowledge that will be extremely useful in your daily work based on critical work, a simple exposition and an effective methodology. For this purpose, TECH offers you a faculty of professors who are in the first division in the management of Cancer, and many leaders at international level, who have prepared in depth each topic from their vision and with the simplicity required to explain the subject to another specialist. Moreover, always bearing in mind that the ultimate goal of the program is that the knowledge can be acquired by any physician interested in thoracic tumors.

Finally, and with this eagerness to understand that knowledge, when it flows and nourishes all branches, allows great advances to be achieved, this program will help increase the potential of graduates thanks to the collaboration with other professionals and the revolutionary E-Learning methodology.

This **Professional Master's Degree in Thoracic Oncology** contains the most complete and up-to-date scientific program on the market. The most important features include:

- Development of more than 75 clinical cases presented by experts in Thoracic Oncology.
- The graphic, schematic, and practical contents with which they are created provide scientific and practical information on the disciplines that are essential for professional practice
- Diagnostic-therapeutic developments on assessment, diagnosis, and intervention in Thoracic Oncology
- It contains practical exercises where the self-assessment process can be carried out to improve learning
- Iconography of clinical and diagnostic imaging tests
- An algorithm-based interactive learning system for decision-making in the clinical situations presented throughout the course
- With special emphasis on evidence-based medicine and research methodologies in Thoracic Oncology
- All of this will be complemented by theoretical lessons, questions to the expert, debate forums on controversial topics, and individual reflection assignments
- Content that is accessible from any fixed or portable device with an internet connection





This Professional Master's Degree may be the best investment you can make when selecting a refresher program, for two reasons: in addition to updating your knowledge in Thoracic Oncology, you will obtain a qualification endorsed by TECH Technological University"

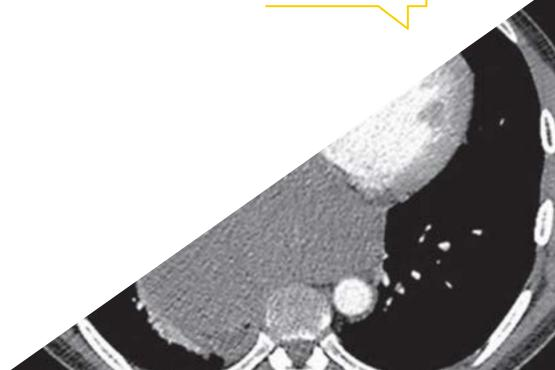
The teaching staff includes professionals from the field of Thoracic Oncology, who bring their experience to this training program, as well as renowned specialists from leading scientific societies

Thanks to its multimedia content developed with the latest educational technology, it will allow the professional a situated and contextual learning, that is to say, a simulated environment that will provide an immersive learning programmed to train in real situations.

This program is designed around Problem-Based Learning, whereby the physician must try to solve the different professional practice situations that arise throughout the program. For this purpose, the physician will be assisted by an innovative interactive video system developed by renowned experts in the field of Thoracic Oncology with extensive teaching experience.

This program offers training in simulated environments, which provides an immersive learning experience designed to train for real-life situations.

It includes clinical cases to bring the program's degree as close as possible to the reality of medical care.







# tech 10 | Objectives



# **General Objective**

 Create a global and up-to-date vision of Thoracic Oncology and all its aspects, allowing the student to acquire useful knowledge and at the same time, generate interest in expanding the information and discovering its application in their daily practice



This refresher program will generate a sense of confidence when practicing Thoracic Oncology, and will help you grow professionally"



# **Specific Objectives**

# Module 1. Etiology, Prevention and Screening

- Analyze the effectiveness of different tests proposed for lung cancer screening: lowresolution helical computed tomography, chest radiography and sputum cytology in the early diagnosis of lung cancer
- Define the potential of other screening tests and estimate the population susceptible to be screened for lung cancer
- Update knowledge in the molecular biology of cancer, especially in relation to the concept of genetic heterogeneity, circulating biomarkers and tissue molecular markers

# Module 2. Translational Oncology

- Provide and expand knowledge on immunotherapy, as an example of a clear scientific advance in translational research, and one of the most promising lines of research in cancer treatment
- Create a global and updated vision of the exposed topics that will allow the student to acquire useful knowledge and at the same time, generate interest in expanding the information and discovering its application in their daily practice
- Define the potential of other screening tests and estimate the population susceptible to be screened for lung cancer

## Module 3. Diagnosis and Staging

- Review the performance and usefulness of each of the tests used in the diagnosis of thoracic tumors
- Describe the usefulness and performance of PET/CT with F18-FDG in the diagnosis, staging, treatment control and monitoring of thoracic tumors

- Learn more about thoracic MRI since it provides very complete anatomical information that can be fundamental for the patient's treatment, in addition to a functional assessment, and on many occasions its tissue characterization
- Review of available diagnostic tests for the assessment of cardiopulmonary reserve, necessary for the identification of patients at high risk of developing perioperative complications and significant long-term functional limitation after resection surgery
- Review the changes proposed for the new edition of the TNM, which imply a more accurate tumor staging

# Module 4. Basis of Treatment in Thoracic Oncology

- Describe the evolution of current minimally invasive surgical techniques that allow complex surgeries to be performed with small incisions, preserving as much tissue as possible and with an accelerated recovery with less discomfort
- Explain the basis of thoracic radiotherapy, as well as the different techniques available and their efficacy in order to understand their place in the management of thoracic tumors
- Describe the new design of personalized clinical trials given the evidence that selective drugs have therapeutic benefits in molecularly defined subgroups of patients
- Interpret the impact of mutations on drug selection
- Assess the efficacy and safety aspects of the different therapeutic options
- Explain the different surgical options for the management of secondary lesions and their indications, which may, in turn, condition patient management

# Module 5. Localized and Locally Advanced Stage Non-Small Cell Lung Carcinoma

- Update of knowledge on disseminated stage non-small cell lung cancer in different topics that, due to their topicality and importance, represent major changes for the clinical practice of any specialist in thoracic tumors
- Describe the therapeutic algorithm for the management of each of the thoracic tumors and in the different stages
- Discuss the growing understanding of the molecular biology and immunology of lung tumors and how they are modifying the diagnostic and therapeutic approach

### Module 6. Disseminated Stage Non-Small Cell Lung Carcinoma

- Present the latest advances in translational research with practical implications in the management of metastatic non-small cell lung cancer
- Discuss the current landscape of lung cancer immunotherapy, combinations in clinical development, strategies for dose selection and trial design, clinical pharmacology and regulatory considerations
- Determine the positioning of each agent for the treatment of lung cancer
- Construct an appropriate treatment plan for a patient with a thoracic tumor at each stage
- Develop an appropriate treatment plan for patients with non-small cell lung cancer (NSCLC) that has progressed after initial treatment
- Design a treatment plan for a patient with small cell lung cancer (SCLC)
- Develop an appropriate treatment plan for a patient with SCLC that has progressed after initial treatment

# tech 12 | Objectives

# Module 7. Microcytic Carcinoma of the Lung and Neuroendocrine Tumors

- Help improve the diagnosis and management of lower incidence tumors such as neuroendocrine tumors, mesothelioma, thymoma or tumors of the posterior mediastinum and thoracic wall
- Assess the various therapeutic options available for first and subsequent lines of treatment in SCLC and neuroendocrine tumors
- Explain the cell biology and genetics of low and intermediate grade neuroendocrine tumors
- Identify the role of peptide receptor radionuclide therapy in the treatment of neuroendocrine lung tumors

# Module 8. Tumors of the Pleura, Mediastinum and Thoracic Wall

- Analyze the multidisciplinary treatment of pulmonary mesothelioma and future treatment options
- Define the prognostic value of the anatomopathological classification of thymomas
- Update on multidisciplinary thymoma treatment and future treatment options
- Discuss the role of surgery in posterior mediastinal tumors
- Delve into the diagnosis and treatment of thoracic wall tumors
- Update on the treatment of secondary pulmonary metastases





# Module 9. Collaboration in the Management of Oncology Patients

- Explain the "Enhanced Support Care strategy", developed by the Christie NHS Trust, to better adapt patient care to the changing landscape of cancer
- Raise awareness of how excellent care must be continuous and move towards integrated care models together with other specialists and, in particular, with primary health care
- Improve the way of giving bad news to patients since, although there are as many ways of doing it as there are doctors and patients, there are some guidelines for the doctor to do it in the best way possible
- Describe the vision of the emergency physician and how the detection of frequenters is a sign that can help improve the organizational model
- Learn the new therapeutic arsenal for the management of the main comorbidities of patients with thoracic tumors and know the therapeutic objectives in order to avoid poor control, therapeutic interactions or overtreatment
- Assess the impact of age on patient prognosis and treatment outcomes

# Module 10. From Clinical Management to Networking

- Explain the different online platforms available that can help us to follow up patients and create a professional network.
- Learn the basics of decision support systems that streamline decision-making in complex contexts
- Describe the virtues of Big Data for the detection of relationships between variables that can help us in the knowledge and for multiple purposes



Skills After passing the assessments of the Professional Master's Degree in Thoracic Oncology, the physician will have acquired the professional skills necessary for a quality and up-to-date practice based on the latest scientific evidence. Name Time. Date Peel Here Room No. Doctor. Instruction



# tech 16 | Skills



# **General Skills**

- Possess and understand knowledge that provides a basis or opportunity to be original in the development and/or application of ideas, often in a research context
- Know how to apply acquired knowledge and problem-solving skills in new or unfamiliar environments within broader (or multidisciplinary) contexts related to the area of study
- Be able to integrate knowledge and face the complexity of making judgments based on incomplete or limited information, including reflections on the social and ethical responsibilities linked to the application of their knowledge and judgments
- Gain knowledge about how to communicate conclusions -and the ultimate knowledge and rationale behind them- to specialized and non-specialized audiences in a clear and unambiguous manner
- Acquire the learning skills that will enable to continue studying in a manner that will be largely self-managed or autonomous



Make the most of this opportunity and take the step to get up to date on the latest developments in Thoracic Oncology"







# **Specific Skills**

- Describe the advances made in the field of Thoracic Oncology in detail and their applications in routine clinical practice
- Identify the pathological processes in thoracic oncologic diseases and know their main characteristics
- Describe the main characteristics of oncologic lung disease and incorporate the advances established in recent years
- Incorporate new knowledge and approaches to oncologic lung disease
- Perform a comprehensive approach to thoracic oncologic pathology based on current advances in the field of thoracic oncology
- Perform an in-depth approach to localized and metastatic pulmonary pathology based on current knowledge
- Improve knowledge of pleural, mediastinal and thoracic wall tumors
- Identify the main elements of overlap between medical oncology and radiation oncology in lung tumor pathology
- Incorporate thoracic oncologic pathology management techniques at a technical level in the diagnostic-therapeutic process, as well as in patient monitoring
- Value research and the incorporation of technological advances as the only way to progress in Thoracic Oncology
- Describe current advances and new perspectives that open new avenues of development within Thoracic Oncology
- Incorporate new technologies into daily practice, knowing their advances, limitations and future potential





# Management



# Dr. Oruezábal Moreno, Mauro Javier

- Head of the medical Oncology Service at La Paz University Hospital since 2017
- Research Fellow at University of Southampton (2016-present)
- Master's Degree in Bioinformatics and biostatistics UOC-UB (2016-ongoing)
- Master's Degree in bioinformatic analysis by the Pablo de Olavide University (2015-2016)
- Doctor of Medicine from the Complutense University of Madrid. Outstanding Cum Laude Qualification (2002)
- Member of the Spanish Society of Medical Oncology and GECP Group (Spanish Spanish Group of Lung)
- Specialist (MIR) in Medical Oncology, University Hospital San Carlos of Madrid (2000)
- Degree in Medicine and Surgery, University of Navarra (1995)



# Dr. Villar Álvarez, Felipe

- Associate Physician of Pulmonology, Jiménez Díaz Foundation University Hospital, Madrid (2008-present)
- Director of the Editorial Committee of the Respiratory Pathology Journal of Neumomadrid
- Researcher of the CIBER network of Respiratory Diseases (CIBERES) belonging to Group 04
- Member of the Madrid Society of Pulmonology and Thoracic Surgery (Neumomadrid), the Spanish Society of Pulmonology and Thoracic Surgery (SEPAR) and the European Respiratory Society (ERS)
- Master's Degree in Clinical Unit Management. Murcia University. (2013-2015)
- Doctor of Medicine from the Complutense University Madrid (2011). Outstanding Cum Laude Qualification. Best Doctoral Thesis Award in Pulmonology and Thoracic Surgery 2010-2011 by the Madrid Society of Pulmonology and Thoracic Surgery (Neumomadrid)
- Specialist (MIR) in Pulmonology. Gregorio Marañón General University Hospital, Madrid (2008)
- Degree in Medicine from the University of Salamanca (2001)



# Dr. Muguruza, Ignacio

- Head of Department, Quirónsalud Public Hospitals, Madrid (2011-present)
- Surgeon certified in robotic surgery
- Associate Professor of Medicine Rey Juan Carlos University of Madric
- Director Integrated Research Project (IIP) of Thoracic Oncology of the Spanish Society of Pulmonology and Thoracic Surgery (SEPAR) (2017-present)
- Secretary Integrated Research Project (IIP) Thoracic Oncology SEPAR (2011-present)
- Secretary Thoracic Oncology Area National Society of Pulmonology and Thoracic Surgery (SEPAR) (2009-2013)
- Deputy Director of the Editorial Committee of the Respiratory Pathology Journal of Neumomadrid
- Member of the National Commission of Thoracic Surgery, Ministry of Health (2006-2012)
- Pneumomadrid Oncology Area Coordinator (2000-2004)
- PhD in Medicine from the University of Alcalá de Henares. Outstanding Cum Laude Qualification (2003)
- Lung transplant program Ramón y Cajal Hospital (1998-2005)
- Associate Physician in Thoracic Surgery Ramón y Cajal University Hospital (1999-2011)
- Specialist (MIR) in Thoracic Surgery, Ramón y Cajal University Hospital, Madrid (1998)
- Degree in Medicine and Surgery, Autonomous University of Madrid (1992)

# tech 22 | Course Management

# **Professors**

# Dr. Aguado de la Rosa, Carlos

- Degree in Medicine and Surgery
- Medical Oncology Department
- Associate Physician of the Medical Oncology Department of the San Carlos Clinical Hospital

### Dr. Ahechu Garayoa, Patricia

· Clinical University of Navarra, Resident

#### Dr. Astudillo González, Aurora

- Degree in Medicine and Surgery
- Anatomical Pathology Service
- Associate Professor at the University of Oviedo linked to the Central University Hospital of Asturias (HUCA)
- Scientific Director of the Principality of Asturias Biobank. Spain

# Dr. Alcázar Peral, Andrés

- Degree in Medicine and Surgery
- Radiodiagnostic Service, Jiménez Díaz Foundation. Madrid, Spain

# Dr. Alonso Gordoa, Teresa

- Degree in Medicine and Surgery
- Medical Oncology Department, Ramón y Cajal University Hospital. Madrid, Spain

# Dr. Arnedillo Muñoz, Aurelio

- Degree in Medicine and Surgery
- Clinical Management Unit of Pulmonology, Allergy and Thoracic Surgery, Puerta del Mar University Hospital. Cádiz, Spain

# Dr. Artal Cortés, Ángel

- Degree in Medicine and Surgery
- Medical Oncology Department, Miguel Servet University Hospital. Zaragoza. Spain

### Dr. Ballesteros Burgues, Javier

• Degree in Medicine and Surgery, University Hospital of Arganda. Madrid, Spain

# Dr. Barrios Barreto, Deisy

- Degree in Medicine and Surgery
- Pulmonology Department, Ramón y Cajal University Hospital. Madrid, Spain

### Dr. Barreiro Portela, Esther

- Degree in Medicine and Surgery
- Pulmonology Department, Del Mar Hospital. Barcelona, Spain

# Dr. Benavides Mañas, Pedro Daniel

- Degree in Medicine and Surgery
- Pulmonology Department, 12 de Octubre University Hospital. Madrid, Spain

# Dr. Bernabé Barrios, María José

- Degree in Medicine and Surgery
- Pulmonology Department, San Carlos University Clinical Hospital. Madrid, Spain

# Dr. Bellido Reyes, Yuri Anthony

- Degree in Medicine and Surgery
- Thoracic Surgery Department, Villalba General Hospital

# Dr. Botella Romero, Francisco

- Degree in Medicine and Surgery
- Head of Endocrinology and Nutrition Department
- Integrated Care Management. Albacete, Spain

#### Dr. Burón Fernández, María del Rosario

- Degree in Medicine and Surgery
- Internal Medicine Department, Infanta Cristina University Hospital, Madrid

### Dr. Cabañero Sánchez, Alberto

- Degree in Medicine and Surgery
- Thoracic Surgery Department, Ramón y Cajal University Hospital. Madrid, Spain

# Dr. Cabrer Gonzalez, Miguel Luís

- Degree in Medicine and Surgery
- Head of IT
- Senior Engineer of Computer Science

# Dr. Call Caja, Sergi

- Degree in Medicine and Surgery
- Thoracic Surgery Department, Mútua Terrassa University Hospital. Barcelona, Spain

#### Dr. Calles Blanco, Antonio

- Degree in Medicine and Surgery
- Department of Medical Oncology, Gregorio Marañón General University Hospital.
   Madrid, Spain

### Dr. Casal Rubio, Joaquín

- Degree in Medicine and Surgery
- Head of the Medical Oncology Department, Álvaro Cunqueiro Hospital Vigo University Hospital Complex, Spain

# Dr. Carrillo, Esteban

- Degree in Medicine and Surgery
- Antares Consulting

# Dr. Carrión Galindo, Rafael

- Degree in Medicine and Surgery
- Medical Oncology Department, Arganda University Hospital. Madrid, Spain

### Dr. Cobo Dols, Manuel

- Degree in Medicine and Surgery
- Medical Oncology Department, Carlos Haya University Hospital. Málaga, Spain

# Dr. Couñago Lorenzo, Felipe

- Degree in Medicine and Surgery
- Radiation Oncology Service, Quirón Salud-Pozuelo University Hospital. Madrid, Spain

# Dr. Couselo, María Luz

- Degree in Medicine and Surgery
- Department of Radiation Oncology, Gómez Ulla University Hospital. Madrid, Spain

# tech 24 | Course Management

#### Dr. De Olaiz Navarro, Beatriz

- Degree in Medicine and Surgery
- Thoracic Surgery Department, Getafe University Hospital. Madrid, Spain

# Dr. Díaz Agero, Prudencio

- Degree in Medicine and Surgery
- Thoracic Surgery Department, La Paz University Hospital. Madrid, Spain

#### Dr. Disdier Vicente, Carlos

- Pulmonologist in the Pulmonology Department of the Valladolid University Clinical Hospital
- Degree in Medicine and Surgery

# Dr. Domine Gómez, Manuel

- Degree in Medicine and Surgery
- Associate Head of Medical Oncology, Jiménez Díaz Foundation. Madrid, Spain

# Dr. Dujovne Lindenbaum, Paula

• Specialist Area Physician, Alcorcón Foundation University Hospital

# Dr. Esteban González, Emilio

- Degree in Medicine and Surgery
- Head of the Medical Oncology Department of HUCA
- Associate Professor in the Medicine Department at the University of Oviedo

# Dr. Felip Font, Enriqueta

- Degree in Medicine and Surgery
- Medical Oncology Department
- · Head of Thoracic Tumors Unit
- Vall d'Hebron Institute of Oncology. Barcelona, Spain

# Dr. Fernández Calvo, Ovidio

- Degree in Medicine and Surgery
- Medical Oncology Department, Vigo University Hospital Complex. Vigo, Spain

### Dr. Fernández Aceñero, María Jesús

- Head of the Pathology Section at the Madrid Clinical Hospital
- Head of the Anatomical Pathology Department at the Gregorio Marañón General University Hospital
- Doctor in Medicine and Anatomical Pathology from the Autonomous University of Madrid

#### Dr. Fernández Gómez Escolar, Pablo

- Degree in Medicine and Surgery
- Department of Thoracic Surgery, Jiménez Díaz Foundation

# Dr. Firvida Pérez, José Luis

- Degree in Medicine and Surgery
- Medical Oncology Department, Orense University Hospital Complex. Orense, Spain

# Dr. Flandes Aldeyturriaga, Javier

• Pulmonology Department, Príncipe de Asturias University Hospital

# Dr. Forcén Vicente de Vera, Elena

- Degree in Medicine and Surgery
- Pulmonology Department, San Carlos University Clinical Hospital. Madrid, Spain

# Dr. Gallardo Madueño, Guillermo

- Degree in Medicine and Surgery
- Radiodiagnostic Service, Jiménez Díaz Foundation. Madrid, Spain

# Dr. Gajate Borau, Pablo

- Degree in Medicine and Surgery
- Medical Oncology Department, Ramón y Cajal University Hospital. Madrid, Spain

#### Dr. Gámez García, Antonio Pablo

- Degree in Medicine and Surgery
- Head of the Thoracic Surgery Service of the Lung Transplant Unit, 12 de Octubre University Hospital. Madrid, Spain

### Dr. García Baquero, María Teresa

- Degree in Medicine and Surgery from the University of Extremadura
- Former Regional Coordinator of Palliative Care of the Community of Madrid. Spain

# Dr. García Campelo, María Rosario

- Degree in Medicine and Surgery
- Medical Oncology Department, La Coruña University Hospital. Spain

# Dr. García García, Yolanda

- Degree in Medicine and Surgery
- Medical Oncology Department
- Parc Taulí University Hospital. Barcelona, Spain
- Research and Innovation Institute Parc Taulí I3PT

# Dr. García-Foncillas López, Jesús

- Degree in Medicine and Surgery
- Head of the Department of Medical Oncology, Jiménez Díaz Foundation. Madrid, Spain

#### Dr. García Castaño, Almudena

- Degree in Medicine and Surgery
- Medical Oncology Department, Marques de Valdecilla University Hospital. Santander, Spain

#### Dr. García Fernández, José Luís

- Degree in Medicine and Surgery
- Thoracic Surgery Department, La Princesa University Hospital, Madrid.
- MD Anderson Cancer Center Madrid

#### Dr. García Salmones, Mercedes

- Degree in Medicine and Surgery
- Department of Pulmonology, Rey Juan Carlos University Hospital. Madrid, Spain

# Dr. Garrido López, Pilar

- Degree in Medicine and Surgery
- Head of Medical Oncology Section, Ramón y Cajal University Hospital, Madrid

# Dr. Girón Girón, Carlos

- Degree in Medicine and Surgery
- Medical Oncology Department, Burgos University Hospital. Burgos, Spain

# Dr. Godoy Mayoral, Raúl

- Degree in Medicine and Surgery
- Pulmonology Department, Albacete University Hospital Complex. Castilla la Mancha, Spain

# tech 26 | Course Management

#### Dr. Gómez de Antonio. David

- Degree in Medicine and Surgery
- Thoracic Surgery Department, Puerta de Hierro University Hospital. Madrid, Spain

#### Dr. Gómez García, Rosa María

- Degree in Medicine and Surgery
- Pulmonology Department, Ramón y Cajal University Hospital. Madrid, Spain

#### Dr. Gómez Martínez, Ana

- Degree in Medicine and Surgery
- Department of Thoracic Surgery, San Carlos Clinical University Hospital. Madrid, Spain

## Dr. Gómez Sancho, Marcos

- Degree in Medicine and Surgery
- Former Director of the Palliative Medicine Unit, Gran Canaria Dr. Negrin University Hospital. Spain

# Dr. González Aragoneses, Federico

- Degree in Medicine and Surgery
- Head of Service, Gregorio Marañón General University Hospital, Madrid

# Dr. González Larriba, Jose Luis

- Degree in Medicine and Surgery
- Medical Oncology Department, San Carlos University Clinical Hospital. Madrid, Spain
- Director of the Medical Oncology Area of the IMO Group

# Dr. Grande Pulido, Enrique

- Degree in Medicine and Surgery
- Medical Oncology Service
- MD Anderson Madrid Cancer Center

# Dr. Guerra Gutíerrez, Félix

- Degree in Medicine and Surgery
- Head of Radiodiagnosis Department, General Hospital of Villalva. Madrid, Spain

### Dr. Hernando Trancho, Florentino

- Degree in Medicine and Surgery
- Head of Thoracic Surgery Department, San Carlos University Clinical Hospital

### Dr. Hernández Marín, Berta

- Degree in Medicine and Surgery
- Medical Oncology Service, Navarra Hospital Complex. Navarra, Spain

# Dr. Hidalgo Molina, Antonio

- Degree in Medicine and Surgery
- Clinical Management Unit of Pulmonology, Allergy and Thoracic Surgery, Puerta del Mar University Hospital. Cádiz, Spain

# Dr. Hoyos Mejía, Lukas

• Area Specialist, Puerta de Hierro University Hospital. Majadahonda

# Dr. Jarabo Sarceda, José Ramón

• Thoracic Surgery Department, San Carlos Clinical Hospital, Madrid, Spain

#### Dr. Jiménez Hiscock, Luís

- Degree in Medicine and Surgery
- Thoracic Surgery Department, HM University Hospital. Madrid, Spain

#### Dr. Jiménez Merchán, Rafael

- Degree in Medicine and Surgery
- Head of Thoracic Surgery Department, Virgen Macarena Hospital, Sevilla

#### Dr. Jiménez Ruiz, Carlos

- Degree in Medicine and Surgery
- Head of the Specialized Unit on Smoking of the Community of Madrid

### Dr. Jover Díaz, Raquel

- Degree in Medicine and Surgery
- Department of Nuclear Medicine, Rey Juan Carlos University Hospital. Madrid, Spain

# Dr. Juan Vidal, Óscar

- Degree in Medicine and Surgery
- Medical Oncology Department, La Fe University Hospital. Valencia, Spain

# Dr. Karachaliou, Niki

- Degree in Medicine and Surgery
- Director, Translational Research Program, Quirón Dexeus University Hospital. Barcelona, Spain

# Dr. Lázaro Quintela, Martín

- Degree in Medicine and Surgery
- Medical Oncology Department, Vigo University Hospital Complex. Vigo, Spain

# Dr. López Carrizosa, Concha

- Degree in Medicine and Surgery
- Department of Radiation Oncology, Gómez Ulla Military Hospital. Madrid, Spain

### Dr. López Ramírez, María Escarlata

- Degree in Medicine and Surgery
- Head of Radiation Oncology Department, Jiménez Díaz Foundation. Madrid, Spain

# Dr. Lladó Garriga, Laura

• Specialist Area Physician, Bellvitge University Hospital

# Dr. Marcos Rodríguez, Jorge Rojas

- Degree in Medicine and Surgery
- Department of Internal Medicine, Rey Juan Carlos University Hospital. Madrid, Spain

# Dr. Marrón Fernández, Carmen

- Degree in Medicine and Surgery
- Thoracic Surgery Department, 12 de Octubre University Hospital. Madrid, Spain

# Dr. Martín de San Pablo Sánchez, Alejandro

- Degree in Medicine and Surgery
- Department of Pulmonology, Rey Juan Carlos University Hospital. Madrid, Spain

# tech 28 | Course Management

### Dr. Martinez Muñiz, Francisco de Borja

• Pulmonology Department, Príncipe de Asturias University Hospital

### Dr. Matilla González, José María

- Degree in Medicine and Surgery
- Thoracic Surgery Department, Valladolid Clinical University Hospital. Spain

# Dr. Mejías Estevez, Manuel

- Degree in Medicine and Surgery
- Clinical Management Unit Oncology and Palliative Care, Jerez Hospital. Cádiz, Spain

# Dr. Mielgo Rubio, Xabier

- Degree in Medicine and Surgery
- Medical Oncology Department, Alcorcón University Foundation Hospital. Madrid, Spain

# Dr. Molins López-Rodó, Laureano

- Degree in Medicine and Surgery
- Thoracic Surgery Service, Teknon Medical Center of Barcelona, Spain.

# Dr. Moral Chacón, Beatriz

- Degree in Medicine and Surgery
- Pulmonology Department, San Carlos University Clinical Hospital. Madrid, Spain

# Dr. Moreno Basalobre, Ramón

- Degree in Medicine and Surgery
- Head of Thoracic Oncology Service, La Princesa Hospital in Madrid and MD Anderson Cancer Center Hospital

# Dr. Moreno Mata, Nicolás

- Degree in Medicine and Surgery
- Head of Thoracic Surgery Department, Ramón y Cajal University Hospital, Madrid

# Dr. Muñoz de la Espada, Víctor Díaz

- Degree in Medicine and Surgery
- Medical Oncology Department, Arganda University Hospital. Madrid, Spain

### Dr. Muñoz Molina, Gemma María

- Degree in Medicine and Surgery
- Thoracic Surgery Department, Ramón y Cajal University Hospital. Madrid, Spain

#### Dr. Navío Martín, María Pilar

- Degree in Medicine and Surgery
- Pulmonology Department, Ramón y Cajal University Hospital. Madrid, Spain
- Coordinator of the Pneumomadrid Techniques and Oncology Group

# Dr. Olivas Varela, José Ángel

- Sub-Director Technologies and Information Systems Department
- College of Computer Science
- University of Castilla La Mancha

# Dr. Palacios Miras, Carmelo

- Degree in Medicine and Surgery
- Radiodiagnostic Service, Jiménez Díaz Foundation. Madrid, Spain

# Dr. Palomar Coloma, Virginia

- Degree in Medicine and Surgery
- Medical Oncology Department
- Associate Physician of the Medical Oncology Department of the San Carlos Clinical Hospital

#### Dr. Paramio Gonzalez, Jesús

- Degree in Medicine and Surgery
- CIEMAT Molecular Oncology Department. 12 de Octubre Research Institute Madrid, Spain

#### Dr. Peñalver Pascual, Rafael

- Degree in Medicine and Surgery
- Department of Thoracic Surgery, Gregorio Marañón General University Hospital.
   Madrid, Spain

# Dr. Perdices Ramírez, Javier

- Degree in Medicine and Surgery
- Senior Telecommunications Engineer

# Dr. Perez Martínez, David

- Degree in Medicine and Surgery
- Head of the Neurology Department, 12 de Octubre University Hospital. Madrid, Spain

# Dr. Pérez Rojo, Raquel

- Degree in Medicine and Surgery
- Pulmonology Department, Móstoles University Hospital. Madrid, Spain

# Dr. Pérez Warnisher, María Teresa

- Degree in Medicine and Surgery
- Pulmonology Department, Villalba General Hospital. Madrid, Spain

# Dr. Ponce Aix, Santiago

- Degree in Medicine and Surgery
- Medical Oncology Department, 12 de Octubre University Hospital. Madrid, Spain

# Dr. Puente Maestú, Luis

- Degree in Medicine and Surgery
- Department of Pulmonology, Gregorio Marañón General University Hospital. Madrid, Spain

# Dr. Puente Muñoz, Ana Isabel

- Degree in Medicine and Surgery
- Clinical Neurophysiology Service, Red Cross Hospital. Madrid, Spain

# Dr. Rajas Naranjo, Olga

- Degree in Medicine and Surgery
- Department of Pulmonology, La Princesa University Hospital. Madrid, Spain

# Dr. Ramí Porta, Ramón

- Degree in Medicine and Surgery
- Thoracic Surgery Department, Mútua Terrassa University Hospital. Barcelona, Spain

# Dr. Rico Oses, Mikel

- Degree in Medicine and Surgery
- Department of Radiation Oncology, Navarra Hospital Complex. Navarra, Spain

# tech 30 | Course Management

#### Dr. Rincón García, David

- Degree in Medicine and Surgery
- Department of Thoracic Surgery, Jiménez Díaz Foundation. Madrid, Spain

# Dr. Rodríguez de Dios, Nuria

- Degree in Medicine and Surgery
- Department of Radiation Oncology, Parc de Salut Hospital. Barcelona

# Dr. Rodríguez Pérez, Aurora

- Degree in Medicine and Surgery
- Head of Radiation Oncology Department, Ruber International Hospital. Madrid, Spain

#### Dr. Roiz Andino, Honan

- Degree in Medicine and Surgery
- Emergency Department, Príncipe de Asturias University Hospital, Alcalá de Henares.
   Madrid, Spain

# Dr. Rueda Fernández, Daniel

- Degree in Biochemistry
- Hereditary Cancer Laboratory. Biochemistry Service
- 12 de Octubre University Hospital. Madrid, Spain

# Dr. Ruíz, Eva

• Account and Research Director, Ipsos Healthcare

# Dr. Saldaña Garrido, David

- Degree in Medicine and Surgery
- Thoracic Surgery Department, Ramón y Cajal University Hospital. Madrid, Spain

# Dr. Salgado Aranda, Sergio

- Degree in Medicine and Surgery
- Pulmonology Department, Sureste University Hospital. Madrid, Spain

# Dr. Samper Orts, Pilar

- Degree in Medicine and Surgery
- Department of Radiation Oncology, Rey Juan Carlos University Hospital. Madrid, Spain

#### Dr. Sánchez Rubio, Javier

• Pharmacy Service, University Hospital of Getafe. Madrid, Spain

# Dr. Segrelles Calvo, Gonzalo

- Degree in Medicine and Surgery
- Department of Pulmonology, Rey Juan Carlos University Hospital. Madrid, Spain

# Dr. Simón Adiego, Carlos

- Degree in Medicine and Surgery
- Department of Thoracic Surgery, Gregorio Marañón General University Hospital.
   Madrid, Spain

# Dr. Sotoca Ruíz, Amalia

- Degree in Medicine and Surgery
- Radiation Oncology Department, Ruber International Hospital. Madrid, Spain

# Dr. Torres Rivas, Hector Enrique

- Degree in Medicine and Surgery
- Department of Anatomical Pathology, Asturias Central University Hospital, Spain

# Dr. Tuero Ojanguren, Carlota

• Clinical University of Navarra, Resident

# Dr. Vallejo Ocaña, Carmen

- Degree in Medicine and Surgery
- Department of Radiation Oncology, Ramón y Cajal University Hospital. Madrid, Spain

# Dr. Vega López, Laura

- General Surgery Specialist at the Fundación Alcorcón University Hospital
- Degree in Medicine and Surgery from the Complutense University of Madrid
- Specialist in General and Digestive System Surgery at the Fundación Alcorcón University Hospital
- Master's Degree in Clinical Management, Medical and Healthcare Administration at TECH Technological University
- Specialist Degree in Digital Teaching for Medicine from TECH Technological University
- Specialist Degree in Leadership and Management Skills in Health at CEU University
- Specialist Degree in Medical Quality Management in CEU University
- Spanish Association of Surgeons (AEC)
- Member of the Spanish Association of Coloproctology (AECP)

# Dr. Velastegui Ordoñez, Alejandro

- Degree in Medicine and Surgery
- Gregorio Marañón University Hospital. Madrid, Spain
- San Carlos Clinical University Hospital Madrid, Spain

# Dr. Villena Garrido, Victoria

- Degree in Medicine and Surgery
- Pulmonology Department, 12 de Octubre University Hospital. Madrid, Spain

#### Dr. Vicente Antunes, Sara Isabel

- Degree in Medicine and Surgery
- Department of Thoracic surgery, Rey Juan Carlos University Hospital. Madrid, Spain

### Dr. Weber Sánchez, Luis Alejandro

- Faculty of Bioethics
- Anahuac University, Naucalpan de Juárez. Mexico City, Mexico

### Dr. Yebra Yebra, Miguel

- Degree in Medicine and Surgery
- Department of Internal Medicine, Rey Juan Carlos University Hospital. Madrid, Spain

# Dr. Zapatero Gaviria, José

- Degree in Medicine and Surgery
- Head of the Thoracic Surgery Department at the Fundación Jiménez Díaz University Hospital





# tech 34 | Structure and Content

# Module 1. Etiology, Prevention and Screening

- 1.1. Risk Factors and Prevention
  - 1.1.1. Risk factors
  - 1.1.2. Lung Cancer and Other Respiratory Diseases (COPD, OSAHS)
  - 1.1.3. Smoking Cessation
- 1.2. Solitary Pulmonary Nodule
  - 1.2.1. Definition and Etiology. Estimation of Malignancy
  - 1.2.2. Diagnostic Techniques in the Study of Solitary Pulmonary Nodules
  - 1.2.3. Sequential Evaluation. Management Algorithm
- 1.3. Screening
  - 1.3.1. Screening. Algorithm of Action
  - 1.3.2. Implementation of Screening in the Healthcare System

# Module 2. Translational Oncology

- 2.1. Molecular Biology
  - 2.1.1. Molecular Mechanisms of Cancer
  - 2.1.2. Tumor Immunology: Basis of Cancer Immunotherapy
  - 2.1.3. Microenvironment Reprogramming in Lung Cancer
- 2.2. Translational Oncology
  - 2.2.1. Understanding the New Technology: Next Generation Sequence (NGS) in Clinical Practice
  - 2.2.2. Therapeutic Targets in NSCLC
  - 2.2.3. Liquid Biopsies in NSCLC: The Future Is Here
  - 2.2.4. Role of the Biobank in Clinical Research

# Module 3. Diagnosis and Staging

- 3.1. Clinical Diagnosis. Serum Markers
  - 3.1.1. Clinical Diagnosis
  - 3.1.2. Paraneoplastic Syndromes
  - 3.1.3. Serum Markers
- 3.2. Imaging Techniques
  - 3.2.1. Chest X-ray
  - 3.2.2. Computed Tomography (CT)
  - 3.2.3. Thoracic Ultrasound Scan



- 3.2.4. Magnetic Resonance Imaging (MRI) in the Assessment of Thoracic Tumors
- 3.2.5. Positron Emission Tomography (PET)
- 3.3. Cytohistological Studies
  - 3.3.1. Classification and Anatomopathological Study
  - 3.3.2. Non-Invasive Methods: Sputum Cytology
  - 3.3.3. Non-Surgical Invasive Bronchoscopic Techniques: Standard Bronchoscopy, Ultrasound (EBUS-EUS), Electromagnetic Navigation and Others.
  - 3.3.4. Transthoracic Non-Surgical Invasive Techniques: FNP, CNB, Thoracentesis and Pleural Biopsy
  - 3.3.5. The Role of the Interventional Pathologist in the Diagnosis of Advanced Stage Lung Cancer
  - 3.3.6. Invasive Staging in Lung Cancer
- 3.4. Functional and Staging Assessment
  - 3.4.1. Preoperative Study of Surgical Risk
  - 3.4.2. The Eighth Edition of TNM Classification of Lung Cancer

## Module 4. Basis of Treatment in Thoracic Oncology

- 4.1. Basis and Experience of Surgical Treatment
  - 4.1.1. Video-Assisted Thoracic Surgery. General aspects
  - 4.1.2. Robotic Surgery in the Treatment of Lung Cancer and Other Thoracic Tumors
  - 4.1.3. Approach Routes to the Thorax
  - 4.1.4. Lobectomy in the Treatment of Thoracic Tumors. Indications and Technique
  - 4.1.5. Minor Resections in the Treatment of Thoracic Tumors
  - 4.1.6. Pneumonectomy
  - 4.1.7. Bronchoplastic Resections
  - 4.1.8. Angioplastic Resections
  - 4.1.9. Tracheal and Carinal Resection in Lung Cancer and Tracheal Tumors
  - 4.1.10. Lymphadenectomy

- 4.2. Basis and Experience of Surgical Treatment
  - 4.2.1. Evolution of Radiotherapy Treatment in Thoracic Tumors: from 3D-conformal radiotherapy to IMRT/VMAT
  - 4.2.2. Stereotactic Radiotherapy
  - 4.2.3. Pulmonary Brachytherapy
  - 4.2.4. Proton Therapy for Locally Advanced Disease
- 4.3. Clinical trials in the Era of Personalized Oncology
  - 4.3.1. Clinical Trials: Definitions, Examples, and Interpretation of the Literature
  - 4.3.2. How to Design a Clinical Trial in Lung Cancer
  - 4.3.3. Real World Data Studies: Generating Knowledge

# **Module 5.** Localized and Locally Advanced Stage Non-Small Cell Lung Carcinoma

- 5.1. Early-stage NSCLC (I-II)
  - 5.1.1. Surgical Algorithm: Technique Selection
  - 5.1.2. Non-Surgical Algorithm: Stereotactic Radiotherapy (SRT)
  - 5.1.3. Current Best Practice for Adjuvant Radiotherapy
  - 5.1.4. Current Best Practice for Adjuvant Chemotherapy
- 5.2. NSCLC in Advanced Stage (IIIA-IIIB)
  - 5.2.1. Management of Stage IIIA NSCLC
  - 5.2.2. Management of Stage IIIB NSCLC
  - 5.2.3. Radical Radiotherapy in Stage III NSCLC
  - 5.2.4. Concurrent and Sequential Chemotherapy Options in Stage III NSCLC
  - 5.2.5. Toxicity of Radiochemotherapy
- 5.3. Tumor Pancoast
  - 5.3.1. Diagnosis and Evaluation of Upper Lobe Tumors
  - 5.3.2. Surgical Approach to Sulcus Tumors
  - 5.3.3. Multidisciplinary Management of Upper Lobe Tumors

# tech 36 | Structure and Content

# Module 6. Disseminated Stage Non-Small Cell Lung Carcinoma

- 6.1. NSCLC in Metastatic Stage. Targeted Therapy in the Treatment of NSCLC
  - 6.1.1. Differentiation between the Treatment of Squamous Carcinoma and Adenocarcinoma of the Lung
  - 6.1.2. Therapeutic Algorithm for NSCLC
- 6.2. Angiogenic and Targeted Therapy in the Treatment of NSCLC
  - 6.2.1. Angiogenic Therapies in the Management of NSCLC
  - 6.2.2. Targeted Therapy for EGFR-Positive Advanced Disease
  - 6.2.3. Rebiopsy Recommendations After Progression to EGFR-TKIs
  - 6.2.4. Management of EGFR-Resistant Disease
  - 6.2.5. EML4 / ALK, ROS-1: Therapeutic Implications
  - 6.2.6. Mechanisms of Resistance to ALK Inhibitors
  - 6.2.7. Potential and Progress in KRAS, HER2, BRAF, PI3K, MET, TRK and RET Selection

#### 6.3 Immunotherapy and Lung Cancer

- 6.3.1. PDL1 Are PDL1 Tests Interchangeable?
- 6.3.2. Clinical Experience and Current Recommendations for Immunotherapy
- 6.3.3. Immunotherapy in Patients with PD-L1-Negative NSCLC
- 6.3.4. Immunotherapy Beyond Immune-Control Inhibitors
- 6.3.5. The Role of Immunotherapy in Small Cell Lung Cancer and Other Thoracic Tumors
- 6.3.6. Monitoring and Management of Immune-Related Adverse Events
- 6.4. Oligometastatic Disease
  - 6.4.1. Management of Oligometastatic Disease
  - 6.4.2. Role of Surgery in Oligometastatic Disease
  - 6.4.3. Stereotactic Radiotherapy in Extracranial Oligometastatic Disease
  - 6.4.4. Fractionated Stereotactic Radiotherapy in Oligometastatic Brain Tumors

# Module 7. Microcytic Carcinoma of the Lung and Neuroendocrine Tumors

- 7.1. Microcytic Carcinoma of the Lung
  - 7.1.1. Multidisciplinary Management of Localized Disease
  - 7.1.2. Role of Radiotherapy in Microcytic Lung Carcinoma of the Lung
  - 7.1.3. Management of Disseminated Disease
  - 7.1.4. Prophylactic Cranial Radiotherapy (PCR) in Microcytic Lung Carcinoma of the Lung
- 7.2. Neuroendocrine Tumors of the Lung
  - 7.2.1. Molecular Biology Approach to Lung Neuroendocrine Tumors of Low and Intermediate Grade
  - 7.2.2. Clinical Management Algorithm for Bronchial Carcinoid Tumors
  - 7.2.3. Surgical Treatment for Pulmonary Neuroendocrine Tumors

# Module 8. Tumors of the Pleura, Mediastinum and Thoracic Wall

- 8.1. Malignant Mesothelioma
  - 8.1.1. Role of Surgery in Malignant Mesothelioma and Other Pleural Tumors
  - 8.1.2. Role of Radiotherapy in Malignant Mesothelioma
  - 8.1.3. Advanced Malignant Mesothelioma Treatment
- 3.2. Mediastinal Tumors
  - 8.2.1. Prognostic and Predictive Value of the Pathologic Classification of Thymomas
  - 8.2.2. Role of Surgery in the Treatment of Mediastinal Tumors
  - 8.2.3. Role of Radiotherapy in Thymoma
  - 8.2.4. Multidisciplinary Approach in Advanced Thymoma
  - 8.2.5. New Treatments for Malignant Thymoma
- 3.3. Thoracic Wall Tumors
  - 8.3.1. Clinic and Diagnosis of Primitive Thoracic Wall Tumors
  - 8.3.2. Surgical Treatment for Primitive Thoracic Wall Tumors

- 8.4. Treatment of Pulmonary Metastases from Other Tumors
  - 8.4.1. Indications for Surgical Treatment of Pulmonary Metastases from Other Tumors
  - 8.4.2. Surgical Technique in the Treatment of Pulmonary Metastases from Other Tumors
  - 8.4.3. Fractionated Stereotactic Radiotherapy of Pulmonary Metastases from Other Tumors
- 8.5. Relapses and Second Tumors
  - 8.5.1. Detection of Relapses and Second Tumors
  - 8.5.2. Treatment of Relapses and Second Tumors

### Module 9. Collaboration in the Management of Oncology Patients

- 9.1. Palliative Management
  - 9.1.1. Palliative Care: from Pre-Oncology Assessment to End-of-Life Care
  - 9.1.2. Informed Consent: Are We Really Informing Our Patients?
  - 9.1.3. Palliative Management of Symptoms in Lung Cancer
  - 9.1.4. Endoscopic Palliative Treatments
  - 9.1.5. Surgical Palliative Treatments
  - 9.1.6. Why do Lung Cancer Present to the Emergency Department and How Can Outcomes Be Improved?
- 9.2. Emergencies and Comorbidities
  - 9.2.1. Palliative Radiotherapy in Brain Metastases, Spinal Cord Compression, Vena Cava Syndrome and Hemoptysis
  - 9.2.2. Acute Management of the Patient with a Thoracic Tumor
  - 9.2.3. Management of Respiratory Comorbidities
  - 9.2.4. Management of Infectious Comorbidities
  - 9.2.5. Management of Cardiovascular Comorbidities
  - 9.2.6. Management of Neurologic Comorbidities
  - 9.2.7. Management of Endocrinological Comorbidities
  - 9.2.8. Management of Nutritional Comorbidities
  - 9.2.9. Lung Cancer in the Elderly
  - 9.2.10. Outpatient Care of Patients with Thoracic Oncological Pathology
  - 9.2.11. Prescription of Physical Exercise in the Oncologic Patient. Prehabilitation

### Module 10. From Clinical Management to Networking

- 10.1. Clinical Management in a Thoracic Tumor Unit
  - 10.1.1. Basis of Clinical Management
  - 10.1.2. Members and Functions of a Multidisciplinary Team
  - 10.1.3. Decision-Making in a Multidisciplinary Committee
- 10.2. Improving Networking
  - 10.2.1. Technological Platforms for Patient Monitoring and Control
  - 10.2.2. The Collaborative Online World
  - 10.2.3. Decision support Systems in Oncology Based on Artificial Intelligence
  - 10.2.4. Use of Big Data in Thoracic Oncology



A unique, key, and decisive training experience to boost your professional development"



## tech 40 | Methodology

### At TECH we use the Case Method

What should a professional do in a given situation? Throughout the program, students will face multiple simulated clinical cases, based on real patients, in which they will have to do research, establish hypotheses, and ultimately resolve the situation. There is an abundance of scientific evidence on the effectiveness of the method. Specialists learn better, faster, and more sustainably over time.

With TECH you will experience a way of learning that is shaking the foundations of traditional universities around the world.



According to Dr. Gérvas, the clinical case is the annotated presentation of a patient, or group of patients, which becomes a "case", an example or model that illustrates some peculiar clinical component, either because of its teaching power or because of its uniqueness or rarity. It is essential that the case is based on current professional life, trying to recreate the real conditions in the physician's professional practice.



Did you know that this method was developed in 1912, at Harvard, for law students? The case method consisted of presenting students with real-life, complex situations for them to make decisions and justify their decisions on how to solve them. In 1924, Harvard adopted it as a standard teaching method"

### The effectiveness of the method is justified by four fundamental achievements:

- Students who follow this method not only achieve the assimilation of concepts, but also a development of their mental capacity, through exercises that evaluate real situations and the application of knowledge.
- 2. Learning is solidly translated into practical skills that allow the student to better integrate into the real world.
- 3. Ideas and concepts are understood more efficiently, given that the example situations are based on real-life.
- 4. Students like to feel that the effort they put into their studies is worthwhile. This then translates into a greater interest in learning and more time dedicated to working on the course.





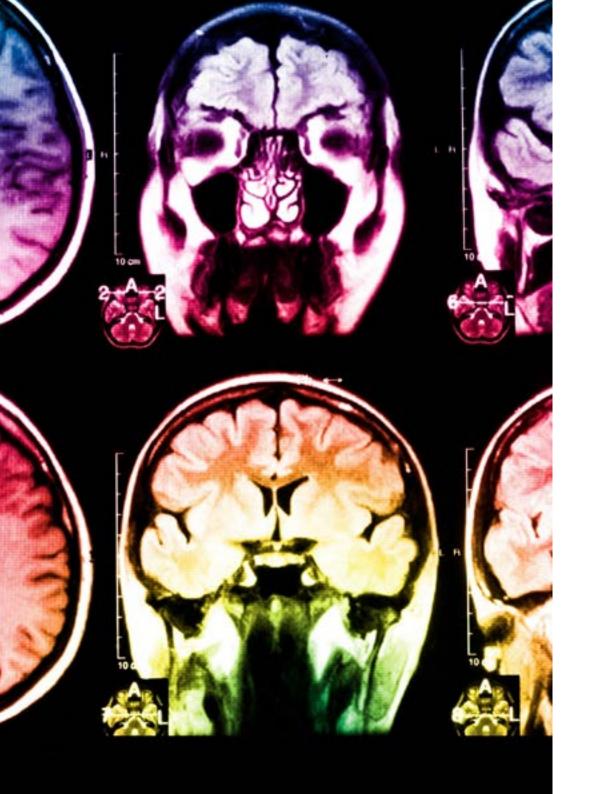
### **Relearning Methodology**

At TECH we enhance the case method with the best 100% online teaching methodology available: Relearning.

This university is the first in the world to combine the study of clinical cases with a 100% online learning system based on repetition, combining a minimum of 8 different elements in each lesson, a real revolution with respect to the mere study and analysis of cases.

Professionals will learn through real cases and by resolving complex situations in simulated learning environments. These simulations are developed using state-of-the-art software to facilitate immersive learning.





### Methodology | 43 tech

At the forefront of world teaching, the Relearning method has managed to improve the overall satisfaction levels of professionals who complete their studies, with respect to the quality indicators of the best online university (Columbia University).

With this methodology, more than 250,000 physicians have been trained with unprecedented success in all clinical specialties regardless of surgical load. Our pedagogical methodology is developed in a highly competitive environment, with a university student body with a strong socioeconomic profile and an average age of 43.5 years old.

Relearning will allow you to learn with less effort and better performance, involving you more in your specialization, developing a critical mindset, defending arguments, and contrasting opinions: a direct equation to success.

In our program, learning is not a linear process, but rather a spiral (learn, unlearn, forget, and re-learn). Therefore, we combine each of these elements concentrically.

The overall score obtained by TECH's learning system is 8.01, according to the highest international standards.

## tech 44 | Methodology

This program offers the best educational material, prepared with professionals in mind:



### **Study Material**

All teaching material is produced by the specialists who teach the course, specifically for the course, so that the teaching content is highly specific and precise.

These contents are then applied to the audiovisual format, to create the TECH online working method. All this, with the latest techniques that offer high quality pieces in each and every one of the materials that are made available to the student.



### **Surgical Techniques and Procedures on Video**

TECH introduces students to the latest techniques, the latest educational advances and to the forefront of current medical techniques. All of this in direct contact with students and explained in detail so as to aid their assimilation and understanding. And best of all, you can watch the videos as many times as you like.



#### **Interactive Summaries**

The TECH team presents the contents attractively and dynamically in multimedia lessons that include audio, videos, images, diagrams, and concept maps in order to reinforce knowledge.

This exclusive educational system for presenting multimedia content was awarded by Microsoft as a "European Success Story".





### **Additional Reading**

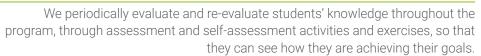
Recent articles, consensus documents and international guidelines, among others. In TECH's virtual library, students will have access to everything they need to complete their course.

Expert-Led Case Studies and Case Analysis

Effective learning ought to be contextual. Therefore, TECH presents real cases in which the expert will guide students, focusing on and solving the different situations: a clear



**Testing & Retesting** 



and direct way to achieve the highest degree of understanding.



Classes

There is scientific evidence on the usefulness of learning by observing experts.

The system known as Learning from an Expert strengthens knowledge and memory, and generates confidence in future difficult decisions.



**Quick Action Guides** 

TECH offers the most relevant contents of the course in the form of worksheets or quick action guides. A synthetic, practical, and effective way to help students progress in their learning.



17% 7%





## tech 48 | Certificate

This **Professional Master's Degree in Thoracic Oncology** contains the most omplete and updated scientific program on the market.

After the student has passed the assessments, they will receive their corresponding **Professional Master's Degree** issued by **TECH Technological University** via tracked delivery\*.

The certificate issued by **TECH Technological University** will reflect the qualification obtained in the Professional Master's Degree, and meets the requirements commonly demanded by labor exchanges, competitive examinations, and professional career evaluation committees.




Title: Professional Master's Degree in Thoracic Oncology

Official No of hours: 1,500 h.

Endorsed by: Spanish Society of Medical Oncology and the Madrid Society of Pulmonology and Thoracic Surgery.







# **Professional Master's** Degree

Thoracic Oncology

Course Modality: Online

Duration: 12 months

Certificate: TECH Technological University

Official N° of hours: 1,500 h.

