



# Professional Master's Degree

# Therapeutic Yoga

» Modality: online

» Duration: 12 months

» Certificate: TECH Technological University

» Schedule: at your own pace

» Exams: online

Website: www.techtitute.com/us/medicine/professional-master-degree/master-therapeutic-yoga

# Index

01		02			
Introduction		Objectives			
	p. 4		p. 8		
03		04		05	
Skills		Course Management		Structure and Content	
	p. 14		p. 18		p. 22
		06		07	
		Methodology		Certificate	
			p. 32		p. 40

# 01 Introduction

In recent years, there has been a boom in the practice of yoga around the world, due to the health benefits, including reduced anxiety, improved flexibility or increased lung capacity. However, not all poses that are practised in this activity are suitable for all pathologies, which is why a medical professional with extensive knowledge in this field is key in recommending certain exercises according to the characteristics of each patient. That is why this program was created: to provide the most up-todate information on the clinical approach through yoga, the latest developments in the design of sessions and the asanas used. All in a 100% online format with comprehensive content that can be accessed 24 hours a day.



# tech 06 | Introduction

Sport and health have always gone hand in hand, however, if this practice is not properly supervised, it can produce new pathologies or fail to improve existing ones. Among the most demanded activity in recent years in gyms is yoga. Its proven physical and psychological benefits, and the wide range of ages of people who can practice it have caused a boom, which goes beyond the trend to consolidate as a daily activity to complement traditional medicine.

Therefore, in the case of lower back pain, asthma, obesity or anxiety disorders, the medical professional can use their extensive knowledge to prescribe the practice of therapeutic yoga, taking into account the most relevant exercises and postures according to the disease suffered by each patient. For this reason, TECH has designed this Professional Master's Degree, where students can find the latest and most relevant information about Therapeutic Yoga.

To do this, students will have a syllabus that has been prepared by a specialized teaching team, which, over the course of 12 months, will provide an in-depth study of biomechanics, kinesiotherapy, the effects on the health of people who practice yoga, as well as its integration in patients with disabilities or chronic health problems. In addition, case study simulations will be very useful for the professional, who will be able to integrate them into their usual clinical practice.

Medical professionals have an excellent opportunity to update their knowledge comfortably, with content they can access whenever and wherever they wish. You will only need an electronic device with an Internet connection to view the innovative teaching resources that have been designed for this Professional Master's Degree. With no classroom attendance or fixed class schedules, students have a program that allows them to balance their professional and/or personal responsibilities with a quality education.

This **Professional Master's Degree in Therapeutic Yoga** contains the most complete and up-to-date scientific program on the market. The most important features include:

- Case studies presented by Yoga experts
- The graphic, schematic, and practical contents with which they are created, provide scientific and practical information on the disciplines that are essential for professional practice
- Practical exercises where self-assessment can be used to improve learning
- Its special emphasis on innovative methodologies
- Theoretical lessons, questions to the expert, debate forums on controversial topics, and individual reflection assignments
- Content that is accessible from any fixed or portable device with an Internet connection



Update your knowledge on the benefits of Therapeutic Yoga in patients with anxiety or hypertension"



Multimedia resources will lead you into the latest techniques in the management of the obese patient through yoga"

The program's teaching staff includes professionals from the sector who contribute their work experience to this educational program, as well as renowned specialists from leading societies and prestigious universities.

The multimedia content, developed with the latest educational technology, will provide the professional with situated and contextual learning, i.e., a simulated environment that will provide immersive education programmed to learn in real situations.

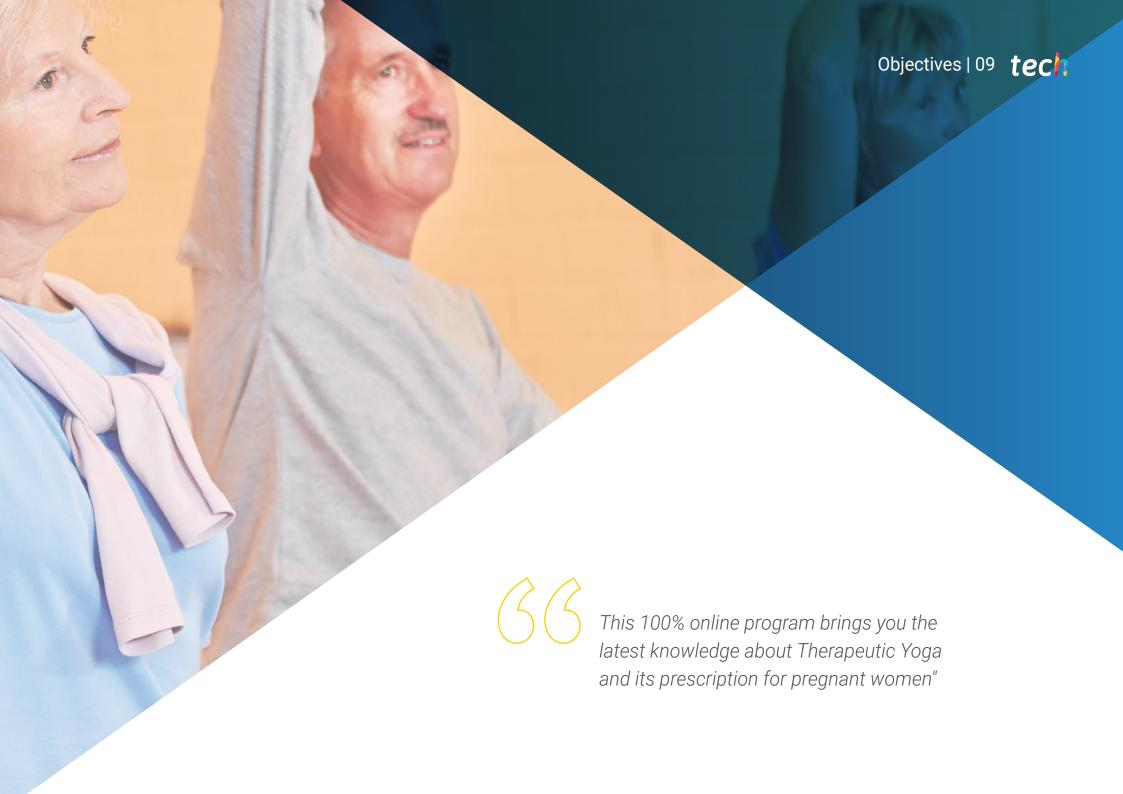
This program is designed around Problem-Based Learning, whereby professionals must try to solve the different professional practice situations that arise during the academic year. For this purpose, the student will be assisted by an innovative interactive video system created by renowned and experienced experts

No attendance, no classes with fixed schedules. Access the most advanced knowledge about asanas and poses whenever you want.

This is an academic option that brings you closer to the latest trends in the design of Therapeutic Yoga sessions.







# tech 10 | Objectives

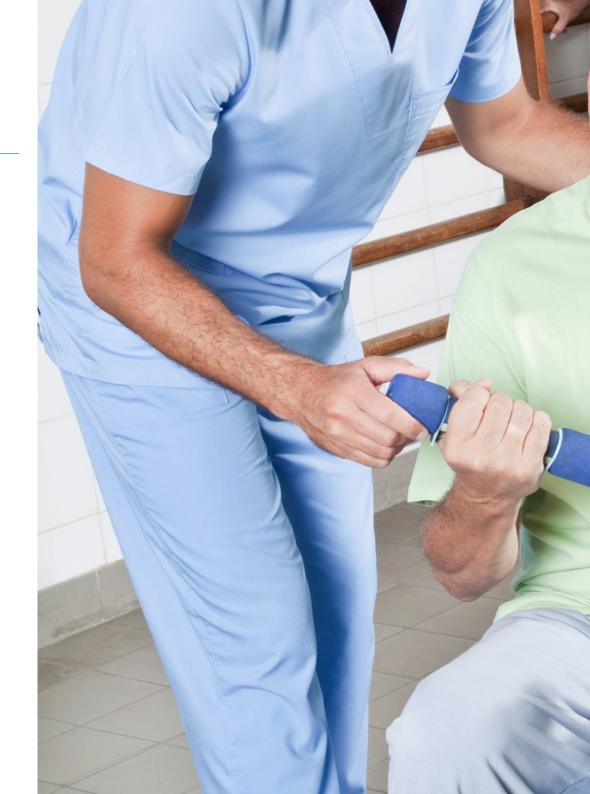


# **General Objectives**

- Incorporate the knowledge and skills that are necessary for the correct development and application of Therapeutic Yoga techniques from a clinical point of view
- Create a yoga program designed and based on scientific evidence



Learn about the latest studies of patients with paraplegia or spina bifida treated with Therapeutic Yoga"







### **Specific Objectives**

#### Module 1. Structure of the Locomotor System

- Manage the different anatomical concepts: axes, planes and anatomical position
- Differentiate the different elements that make up the locomotor apparatus
- See the functioning processes of the integrated active and passive locomotor apparatus

#### Module 2. Spinal Column, Instability and Injuries

- \* Assess intrinsic and extrinsic factors that may precipitate the onset of spinal cord injury
- Formulate functional diagnoses that correlate the user's condition with the pathophysiological limitations
- Design physiotherapy intervention protocols adapted to the injured anatomical region and sport performed
- Educate the patient and other collaborators in the detection and assessment of risks

#### Module 3. Global Postural Re-Education and Injuries

- Learn a global, causal and individualized method of assessment, diagnosis and treatment
- Innovate biomechanical and pathophysiological notions of the patient
- Provide a structured method of manual therapy that allows both morphological and symptomatic pathologies to be addressed

# tech 12 | Objectives

#### Module 4. Biomechanics and Kinesiotherapy

- Analyze the benefits of Therapeutic Yoga
- Acquire knowledge that allows to favor the correct evolution of patients with spinal problems and other health alterations derived from a weakening of the Core
- Recover and improve the psychomotor coordination of people, as well as the prevention and promotion of the user's health
- Describe practical postural techniques in health education for healthy patients to improve their quality of life
- Identify those locomotor system problems that have greater indications towards exercises based on Therapeutic Yoga
- \* Describe the exercise patterns that act more specifically on each joint
- Identify the general problems of the locomotor system that require a different approach

#### Module 5. Diagnostic Assessment and Counseling

- \* Review body kinematics based on the interaction of the different myofascial chains
- Make diagnoses based on the involvement of muscle chains according to the GDS and Mezieres technique
- Assimilate the theoretical and practical knowledge necessary for postural assessment and the evaluation of joint and myofascial chains
- \* Apply the knowledge acquired in the modification of exercises according to clinical profiles
- Prevent injuries and promote postural hygiene in the daily clinical practice of health professionals
- \* Establish a critical analysis of Yoga based on scientific evidence

#### Module 6. Application of Asana Techniques and their Integration

- Describe the steps to follow in applying the different disciplines according to the clinical profile of the patient
- Develop effective application skills to the different techniques of daily clinical practice
- \* Incorporate into professional use procedures of awareness to the field of Therapeutic Yoga
- Encourage the use of Yoga research and other postural disciplines as a field of action

#### Module 7. Neurophysiological Principles of Relaxation and Meditation

- Promote the empowerment of the user to train and to take physical exercise activities in an autonomous and responsible manner
- Teach meditation techniques that allow the patient to prevent states of anxiety and agitation and to treat possible states of emotional disturbance
- Design customized worksheets and exercise prescriptions

#### Module 8. Yoga in The Human Life Cycle

- Understand the different concepts of Yoga applied in the different evolutionary stages of human beings (childhood, adulthood, old age)
- Sensitize children to exercise in leisure and free time activities through education
- Provide the professional with tools for working with Yoga in childhood
- Apply the knowledge acquired in specific clinical cases through the various teaching methodologies employed



#### Module 9. Clinical Approach

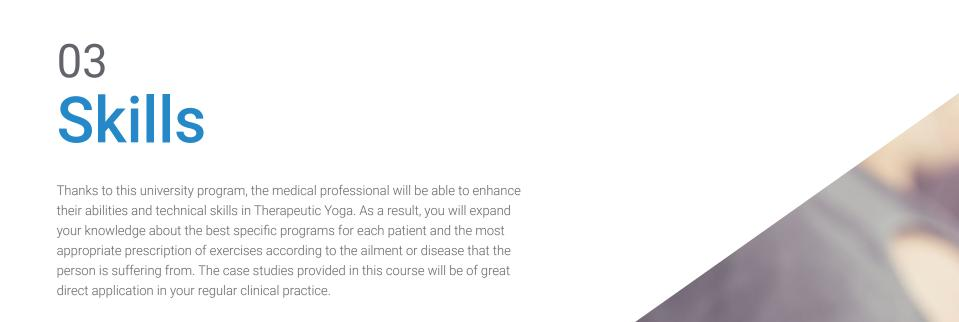
- Determine the injuries caused by Yoga as a common discipline when practiced inappropriately
- Identify the sources of documentation for a correct praxis in certain clinical situations that occur frequently in health care
- Optimize the existing resources in the field of clinical health for the correct diagnosis and treatment of pathologies
- Recognize, select the information and the adequate methodology for a correct health education of the patient once the case has been treated: general recommendations, treatment, etc

#### Module 10. Mental Relaxation

- Know the historical basis of relaxation training
- Delve into the influence of relaxation on the body
- Know the different therapeutic interventions of relaxation

#### Module 11. Mindfulness

- Delve into the origin of Mindfulness
- Knowing the different models of Mindfulness
- Delve into mindfulness techniques
- Further study of postural techniques for the practice of Mindfulness
- Know the fields of application of Mindfulness





# tech 16 | Skills



#### **General Skills**

- \* Apply Therapeutic Yoga from a clinical point of view in patient care
- Create specific programs for each patient according to their ailments and characteristics



You are presented with a 100% online program that allows you to get up to date in Therapeutic Yoga without neglecting your professional responsibilities"







# Specific Skills

- Improve patients' psychomotor coordination
- Know the benefits of Therapeutic Yoga and apply them in your treatments
- Inform healthy patients about the most appropriate postural techniques to avoid pathologies
- Apply yoga techniques according to the age of the patients
- Apply Therapeutic Yoga as a complementary tool to certain treatments
- Know the possible injuries that yoga can cause if done incorrectly
- Teach patients proper meditation techniques





#### **International Guest Director**

As the Director of Teachers and Head of Instructor Training at the Integral Yoga Institute in New York, Dianne Galliano is positioned as one of the most important figures in the field internationally. Her academic focus has been mainly therapeutic yoga, with more than 6,000 documented hours of teaching and continuing education.

As such, she has been tutoring, developing protocols and training criteria and providing continuing education to the instructors of the Integral Yoga Institute. She balances this work with her role as a therapist and instructor at other institutions such as The 14TH Street Y, Integral Yoga Institute Wellness Spa or the Educational Alliance: Center for Balanced Living.

Her work also extends to **creating and directing yoga programs**, developing exercises and evaluating the challenges that may arise. She has worked throughout her career with many different profiles of people, including older and middle-aged men and women, prenatal and postnatal individuals, young adults and even war veterans with a range of physical and mental health issues.

For each of them she performs careful and personalized work, having treated people with osteoporosis, recovering from heart surgery or post-breast cancer, vertigo, back pain, Irritable Bowel Syndrome and obesity. She has several certifications, highlighting the E-RYT 500 by Yoga Alliance, Basic Life Support (BLS) by the American Health Training and Certified Exercise Instructor by the Somatic Movement Center.



# Ms. Galliano, Dianne

- · Yoga Therapy Instructor at The 14TH Street Y
- · Yoga Therapist at Integral Yoga Institute Wellness Spa in New York City
- · Therapeutic Instructor at Educational Alliance: Center for Balanced Living
- B.A. in Elementary Education from the State University of New York
- · Master's Degree in Yoga Therapy from the University of Maryland



# tech 22 | Course Management

#### Management



### Ms. Escalona García, Zoraida

- Vice president of the Spanish Association of Therapeutic Yoga
- Founder of the Air Core method (classes that combine TRX and Functional Training with Yoga)
- Trainer in Yoga Therapy
- Degree in Biological Sciences from the Autonomous University of Madrid.
- Course in Teacher of: Ashtanga Yoga Progressive, FisiomYoga, Myofascial Yoga, Yoga and Cancer
- Course in Floor Pilates Instructor
- Course in Phytotherapy and Nutrition
- Meditation Teacher Course

#### **Professors**

#### Ms. Salvador Crespo, Inmaculada

- Coordinator of the European Yoga Institute
- Professor of Yoga and Meditation at IEY
- Specialist in Integral Yoga and Meditation
- Specialist in Vinyasa Yoga and Power Yoga
- Specialist in Therapeutic Yoga

#### Mr. Ferrer, Ricardo

- Director of the European Yoga Institute
- Director of the Center of Light School
- Director of the National School of Evolutionary Reiki
- Instructor of Hot Yoga at the Center of Light
- Power Yoga Instructor Trainer
- Yoga Instructor Trainer
- Ashtanga Yoga and Progressive Yoga Trainer
- Tai Chi and Chi Kung Instructor
- Body Intelligence Yoga Instructor
- Sup Yoga Instructor

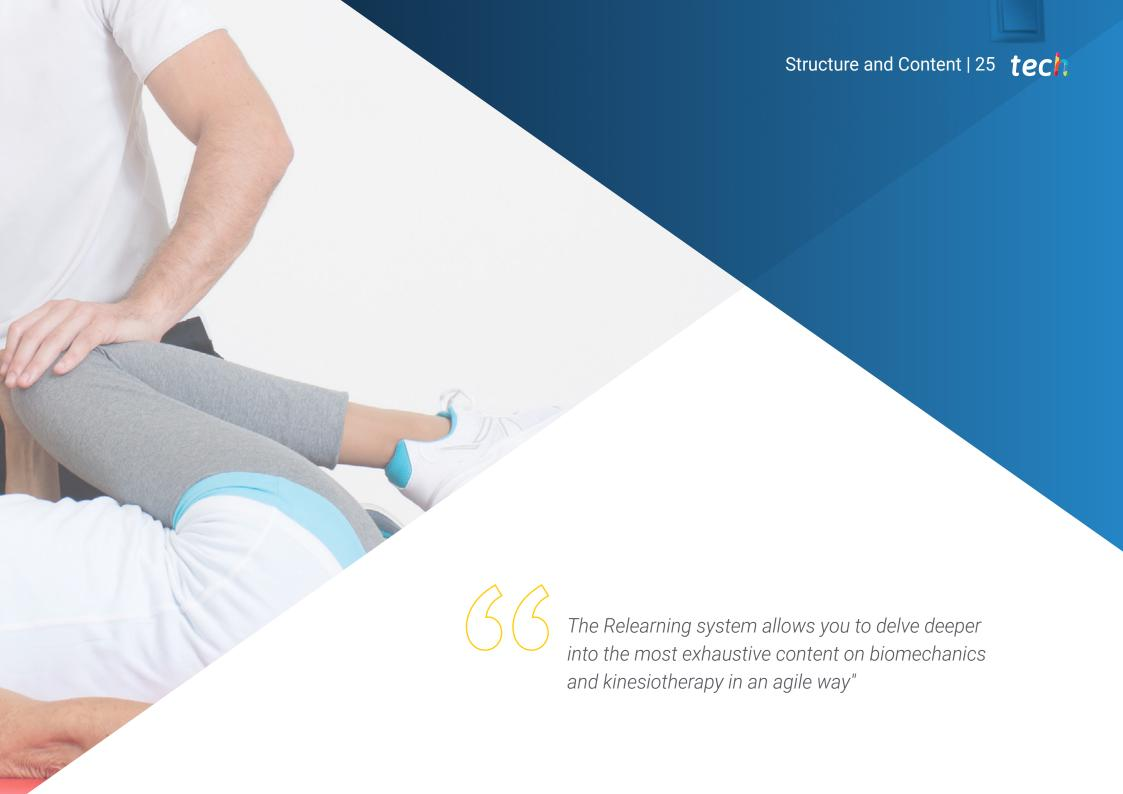
#### Ms. Villalba. Vanessa

- Director and Instructor of the Satnam Yoga Center
- Vinyasa Yoga Teacher
- Special Yoga Instructor
- Yoga instructor for children and families

#### Ms. Bermejo Busto, Aránzazu

- Translator of the Yoga for Children with Autism and Special Needs Module with Louise Goldberg
- Online Yogaespecial Yoga Teacher Trainer
- Collaborator and Yoga trainer for the Spanish Yogaespecial Association, Modern
  Teachings Company, Om Shree Om School, SatNam Center, the Cercedilla Sports Center,
  among others
- Yoga and Meditation Teacher and Coordinator of Wellness courses
- Yoga classes in individual sessions to children with disabilities and special needs through the Respirávila Association
- · Organizer and creator of yogic trips to India
- Former director of the Yamunadeva Center
- Gestalt and Systemic Therapist at the Yamunadeva Center
- Master's Degree in Conscious Breathing at the IRC
- Nada Yoga Course with the Nada Yoga Brazil School, in collaboration with Nada Yoga School of Rishikesh
- Course of the Playtherapy Method, of therapeutic accompaniment with Playmobil
- Online Yoga course with Louise Goldberg from the Yoga Center of Deerfield Beach, Florida





### tech 26 | Structure and Content

#### Module 1. Structure of the Locomotor System

- 1.1. Anatomical Position, Axes and Planes
- 1.2. Bone
- 1.3. Joints
  - 1.3.1. Etiology
  - 1.3.2. Synarthrosis
  - 1.3.3. Amphiarthrosis
  - 1.3.4. Diarthrosis
- 1.4. Cartilage
- 1.5. Tendons and Ligaments
- 1.6. Skeletal Muscle
- 1.7. Development of the Musculoskeletal System
- 1.8. Components of the Musculoskeletal System
- 1.9. Nervous Control of Skeletal Muscles
- 1.10. Muscle Contraction
  - 1.10.1. Functioning of Muscle Contraction
  - 1.10.2. Type of Muscle Contraction
  - 1.10.3. Muscle Bioenergetics

#### Module 2. Spinal Column, Instability and Injuries

- 2.1. Conceptual Aspects of the Movement Control System and its Dysfunctions in the Lumbopelvic and Cervico-Scapular Regions
- 2.2. Muscle Dysfunction
- 2.3. Proprioceptive Dysfunctions and Neuroplastic Changes at the CNS Level
- 2.4. Dysfunctions in Precision, Dissociation and Movement Quality
- 2.5. Association between Motor Control Dysfunctions and Sports Injuries
- 2.6. Lumbopelvic Rhythm and Lumbar Instability Tests
- 2.7. Analysis of Movement Control by Observation
- 2.8. Muscle Activation Patterns Assessment Test and Muscle Endurance Test
- 2.9. Sensorimotor Test
- 2.10. Integration and Clinical Reasoning

#### Module 3. Global Postural Re-Education and Injuries

- 3.1. Risk Factors and Their Role in Posture
  - 3.1.1. Intrinsic Factors
  - 3.1.2. Extrinsic Factors
- 3.2. Athlete Assessment
  - 3.2.1. Static Assessment
  - 3.2.2. Dynamic Assessment
- 3.3. Assessment of Injury Movement
- 3.4. Treatment of Dysfunctions through the GPR Concept
- 3.5. Concepts on Neuropedagogy
- 3.6. Learning Phases
- 3.7. Squat Movement Integration

#### Module 4. Biomechanics and Kinesiotherapy

- 4.1. New Trends and Method Contextualization
  - 4.1.1. Analysis From the Scientific Perspective and Evidence
- 4.2. Biomedical Basis
  - 4.2.1. Biomechanics. Principles and Basis
    - 4.2.1.1. Basic Concepts of the Locomotor System
    - 4.2.1.2. Range of Movement (ROM)
  - 4.2.2. Fundamentals of Exercise Physiology
    - 4.2.2.1. Energy Pathways and Thresholds
    - 4.2.2.2. Muscle and Nerve Structure
    - 4.2.2.3. Cardiovascular Response
  - 4.2.3. Postural Physiology
  - 4.2.4. Functional and Mechanical Anatomy of the Spine
- 4.3. Kinesiological and Biomechanical Fundamentals of Exercise
  - 4.3.1. Muscle Chains
    - 4.3.1.1. Muscles and Their Properties
    - 4.3.2.2. Proprioceptive System

- 4.3.2. Relationship Between the Locomotor System, Chains
  - 4.3.2.1. Muscle Chains and Acupoints, an Approach from Oriental Medicine
  - 4.3.2.2. Main Channel and Secondary Channel Concepts
  - 4.3.2.3. Concept of Acupoint
  - 4.3.2.4. YANG: To Move Away, To Abduct. Pathways of Yang Channels
  - 4.3.2.5. YIN: To Bring Closer, To Adduct. Paths of Yin Channels
- 4.3.3. Conditions
- 4.4. Yoga From the Osteopathic Viewpoint
  - 4.4.1. What is Osteopathy?
    - 4.4.1.1. Osteopathy and Yoga
  - 4.4.2. Movement
    - 4.4.2.1. Diaphragmatic Lung Movement
    - 4.4.2.2. Cardiac Movement
    - 4.4.2.3. Cranial Sacral Movement
    - 4.4.2.4. Visceral Movement
    - 4.4.2.5. Liver Visceral Movement
    - 4.4.2.6. Kidney Visceral Movement
    - 4.4.2.7. Stomach Visceral Movement
    - 4.4.2.8. Visceral Movement of the Intestine
    - 4.4.2.9. Global Movement
- 4.5. Methods for the Assessment of Core Stability of the CORE
  - 4.5.1. Healthy Training of the Lumbo-Abdominal Musculature (CORE)
  - 4.5.2. Introduction
  - 4.5.3. The Role of the CORE Musculature in Spinal Stabilization Capability
  - 4.5.4. Proposal for Training the Abdominal Musculature: Progressions in Integration of Stabilization and Lumbo-Pelvic Control (PIECLB)
  - 4.5.5. Passive Stabilization Subsystem
  - 4.5.6. Active Stabilization Subsystem
  - 4.5.7. Control Subsystem
  - 4.5.8. Practical Proposals for the Design of Progressions in Integration of Stabilization and Lumbo-Pelvic Control (PIECLB)

- 4.6. Body Kinematics based on the Interaction of the Different Myofascial Chains
  - 4.6.1. Relationship Between Locomotor System, Acupoint and Acupuncture Channel
  - 4.6.2. Concepts
    - 4.6.2.1. Main Channel and Secondary Channel
    - 4.6.2.2. Concept of Acupuncture Point
    - 4.6.2.3. Points "su ancients"
    - 4.6.2.4. Other points located between hands and elbows, and feet and knees
- 4.7. Muscle and Joint Chains. Relationship to Postural Health
  - 4.7.1. GDS
  - 4.7.2. Attitudes in Relation to Personality
  - 4.7.3. Attitudes in Relation to the Way of Relating
- 4.8. Benefits of Isometric Exercises on Human Health
  - 4.8.1. Definition
  - 4.8.2. Benefits
  - 4.8.3. Contraindications and Adaptations
  - 4.8.4. Complementing Posturology

#### Module 5. Diagnostic Assessment and Counseling

- 5.1. Medical History
  - 5.1.1. Medical History
  - 5.1.2. Clinical Parameters
- 5.2. Areas in which Therapeutic Yoga can Be Prescribed
  - 5.2.1. Introduction
  - 5.2.1.1. Musculoskeletal
  - 5.2.2. Problems
    - 5.2.2.1. Cardiovascular Problems
    - 5.2.2.2. Musculoskeletal Problems
    - 5.2.2.3. Digestive Problems

### tech 28 | Structure and Content

5.3.	(Anthropometry, Kinesiological and Osteopathic Assessment)					
	•	Introduction				
	5.3.2.	Exploration of the Movement				
	5.3.3.	Kinesiological Testing				
		5.3.3.1. What Happens With Hypo- or Hypertonic Muscles?				
	5.3.4.	Pulsology and Herald Points				
		5.3.4.1. Exploration of the Pulses				
	5.3.5.	Pulsological Tones				
5.4.	Basic F	Principles to be Considered when Implementing Physical Activity Programs				
	5.4.1.	Introduction				
		5.4.1.1. Duration and Frequency				
		5.4.1.2. Rate of Progression				
		5.4.1.3. After Continuous Incision				
5.5.	Theory	and Fundamental Bases of Learning and Motor Development Applied to Yoga				
	5.5.1.	Motor Development				
		5.5.1.1. Motor Learning				
		5.5.1.2. Maturation				
	5.5.2.	Biological Age:				
	5.5.3.	Factors That Impact Growth				
	5.5.4.	Theoretical Framework				
	5.5.5.	Conclusions				
5.6.	Teachir	ng Methodology				
	5.6.1.	Teaching Aspects				
		5.6.1.1. Before the Beginning of Each Class				
		5.6.1.2. Class Dynamics				
		5.6.1.3. Professional Competence				
	5.6.2.	Aspects of Space				
	5.6.3.	Participant Aspects				

5.7. Application in Daily Life: Lifestyles and Patient Health Education 5.7.1. Introduction Basic Concepts Orientations 5.7.4. Tips for Health Education and Care **Module 6.** Application of Asana Techniques and their Integration 6.1. Technical-Methodological Basis. Basic Exercises and Progressions 6.1.1. Origin and Meaning of the Asanas 6.1.2. Creation of the Environment and Preliminaries 6.1.3. Warm-Up Phase 6.1.3.1. Classic Sun Salutation 6.1.3.2. Psychophysical Gymnastics 6.1.4. Warm-Up Phase 6.2. Exercise Planning and Prescription 6.2.1. Introduction Exercises for Activation of Craniosacral Movement 6.2.2. Prescription for Hip and Spine 6.2.4. Kidney/Bladder Channel 6.2.5. Liver/Gallbladder Channel

6.2.6. Stomach/Pancreas/Spleen Channel

6.3.1.2. Open Fetal Posture

6.3. Application of Asanas and Postures 6.3.1. Main Asanas

6.3.1.1. Janyasana

6.2.7. Lung Channel/Large Intestine and Fire Element

6.3.1.3. Setu Bandha Asana: The Bridge 6.3.1.4. Paschimottanasana: The Clamp

6.3.1.5. Ardha-Matsyendrasana or Half Pose of the Lord Fish (Twisting)

## Structure and Content | 29 tech

- 6.3.1.6. Sarvangasana or Posture on the Shoulders (The Candle)
- 6.3.1.7. Legs Up Posture
- 6.3.1.8. Halasana or Plow Posture
- 6.3.1.9. Matsyasana or Fish Posture
- 6.3.1.10. Bhujangasana: The Cobra
- 6.3.1.11. Sphinx
- 6.3.1.12. Dhanurasana: The Bow
- 6.3.1.13. Arch or Ardha Dhanurasan
- 6.3.1.14. Balasana: The Child
- 6.3.1.15. Vrikshasana: The Tree
- 6.3.1.16. Trikonasana: Triangle
- 6.3.2. Meditation
- 6.3.3 Final Guided Relaxation
- 6.4. Principles and Criteria for the Construction of a Session
  - 6.4.1. Establishment of Activities and Techniques
  - 6.4.2. Methodology in the Development of Therapeutic Yoga
  - 6.4.3. Intervention and Dynamization of the Session
    - 6.4.3.1. Basic Aspects of the Session
    - 6.4.3.2. Session Structure
    - 6.4.3.3. Management and Development of the Session
- 6.5. Designing a Therapeutic Yoga Session. Managing and Stimulating Individual and Group Sessions
  - 6.5.1. Introduction
  - 6.5.2 General Guidelines
  - 6.5.3. Modification of Asanas

#### Module 7. Neurophysiological Principles of Relaxation and Meditation

- 7.1. The Neurophysiology of Brain Activity
  - 7.1.1. What is Neurophysiology?
  - 7.1.2. Brain Waves
  - 7.1.3. Enhancement of Yoga in Human Neurophysiology
  - 7.1.4. Conclusions

- 7.2. Western Relaxation Techniques (Mezieres, Vittoz, Benson, Jacobson, Schultz)
  - 7.2.1. Introduction
  - 7.2.2. Manifestations of Relaxation
  - 7.2.3. Most Commonly Used Western Relaxation Techniques
    - 7.2.3.1. Progressive Relaxation
    - 7.2.3.2. Psychosensory Relaxation
    - 7.2.3.3. Visualization Techniques
- 7.3. Most Used Oriental Relaxation Techniques. (Transcendental Mediation, Maharishi Mahesh Yogui, Paramahansa Yogananda, Osho)
  - 7.3.1. Maharishi Mahesh Yogi's Transcendental Mediation (TM)
  - 7.3.2. Paramahansa Yogananda
  - 7.3.3. Osho
- 7.4. Breathing Control, Pranayamas, Bandhas
  - 7.4.1. Breathing, Pranayama and Bandhas
    - 7.4.1.1. The Bandhas
  - 7.4.2. Breathing Work
- 7.5. Prana. Nadis. Kundalini and Mudras
  - 7.5.1. Introduction
  - 7.5.2. Prana
  - 7.5.3. Types of Prana
  - 7.5.4. Nadis
  - 7.5.5. Kundalini
  - 7.5.6. Mudras
    - 7.5.6.1. Gyan Mudra
    - 7.5.6.2. Shuni Mudra
    - 7.5.6.3. Surya Mudra
    - 7.5.6.4. Buddhi Mudra
    - 7.5.6.5. "Expansion of The Planets"
    - 7.5.6.6. Mudra of the Christ
    - 7.5.6.7. Padlock of Venus
    - 7.5.6.8. Bear Lock

## tech 30 | Structure and Content

		7.5.6.9. Prayer Mudra			
		7.5.6.10. Buddha Mudra			
		7.5.6.11. Beggar's Mudra			
		7.5.6.12. Other Mudras			
7.6.	Energy and the Five Elements				
	7.6.1.	What is Energy?			
		7.6.1.1. Energy in Living Beings			
		7.6.1.2. Behavior of Energy in the Entire Cosmos or Universe			
		7.6.1.3. The Bing-Bang: The Origin of the Cosmos			
	7.6.2.	The Yin and Yang: The Dual Behavior of Energy			
		7.6.2.1. Characteristics of Yin and Yang			
		7.6.2.2. Elementary Principles of the Theory of Yin-Yang			
	7.6.3.	A Complete Cycle in Five Phases: The Five Elements			
		7.6.3.1. Formation and Evolution of the Earth, its Phases and Relationship to the Five Elements			
	7.6.4.	The five Elements, Behavior and Relationship Between Them: The "Law of Generation" and the "Law of Control"			
		7.6.4.1. Law of Generation			
		7.6.4.2. Law of Dominance or Control			
7.7.	Synchrony Chakras - Asana - Pranayama Bandha: Energy Circulation				
	7.7.1.	Introduction			
	7.7.2.	Synchronization Through Yoga			
	7.7.3.	Example of Practical Application of Yoga Synchronization			
	7.7.4.	Variables Affecting the Energetic Plane. Seasons			
	7.7.5.	Stations and Principles of Ayurveda			
	7.7.6.	Variables Affecting the Three Planes			
	7.7.7.	Light and Energy			

#### Module 8. Yoga in The Human Life Cycle

- 8.1. Application in Different Stages of the Human Life Cycle
  - 8.1.1. Infancy and Yoga
    - 8.1.1.1. Preconceptions of Yoga for Children
    - 8.1.1.2. The Adult as Mediator
    - 8.1.1.3. The Setting and the Preliminaries
    - 8.1.1.4. Proposed Classroom
  - 8.1.2. Women and Yoga
    - 8.1.2.1. Yoga and Pregnancy
    - 8.1.2.2. Yoga after Childbirth
  - 8.1.3. Elderly and Yoga
    - 8.1.3.1. Foundation
    - 8.1.3.2. Biomechanical Aspects to be Taken into Account
    - 8.1.3.3. Some Recommended Postures for the Elderly
- 8.2. Integration of Patients with Health Problems and Disabilities
  - 8.2.1. Introduction
  - 8.2.2. Objectives
  - 8.2.3. Basic Aspects
  - 8.2.4. Yoga and Disability and Yoga and Cerebral Palsy
    - 8.2.4.1. Background
    - 8.2.4.2. Theory
    - 8.2.4.3. Tests
  - 8.2.5. Functional Adaptations of Yoga to Disability
    - 8.2.5.1. Blind
    - 8.2.5.2. Hearing Loss or Cophosis
    - 8.2.5.3. Mute
    - 8.2.5.4. Down Syndrome
    - 8.2.5.5. Motor Disability
  - 8.2.6. Giberish: Concept and Development

8.3.	Kriyas 8.3.1. 8.3.2. 8.3.3. 8.3.4.	8.3.4.1. Kriya for Working with Blood Circulation 8.3.4.2. Kriya to Adjust Body Heat, Improve Digestion and Lose Weight			
0.4	TI I	8.3.4.3. Kriya To Overcome Fatigue			
8.4.	The Importance of the PROP in Methodological Adaptation 8.4.1. Introduction				
		What is a PROP?			
		Types of PROP in Therapeutic Yoga			
Mod	lule 9. (	Clinical Approach			
9.1.	Before	Starting			
	9.1.1.	Objectives			
	9.1.2.	Yogic Hygiene			
		9.1.2.1. DHAUTI or Cleansing of the Stomach			
		9.1.2.2. NETI or Nasal Cleansing			
		9.1.2.3. NAUILI or Colon Cleansing			
		Hepatic Purification			
	9.1.4.	Before Performing a Kriya			
9.2.		Locomotor System			
	9.2.1.	Introduction			
		Flexibility of the Spine			
	9.2.3.	Alterations of the Spine			
	9.2.4.	Fibromyalgia			
	9.2.5.	Sprain			

9.2.6. Osteoarthritis9.2.7. Paraplegia

9.3.	Neurology				
	9.3.1.	Vertigo			
		9.3.1.1. Asana Gorakhajaali			
		9.3.1.2. Transfer from Posture to Kaani Paava Asana			
		9.3.1.3. Other Natural Therapies			
	9.3.2.	Migraines			
		9.3.2.1. Etiopathogenesis			
		9.3.2.2. Nutritional Supplementation			
		9.3.2.3. Other Aspects to Take Into Account			
		9.3.2.4. Kriya 1			
		9.3.2.5. Kriya 2			
9.4.	Cardiovascular Problems				
	9.4.1.	Arterial Hypertension			
		9.4.1.1. First Kriya			
		9.4.1.2. Second Kriya			
	9.4.2.	Arterial Hypotension			
		9.4.2.1. Kriya			
9.5.	Genito-Urinary System				
	9.5.1.	Affection of the Muscle Chains			
	9.5.2.	Etiopathogenesis and Complementary Treatment			
	9.5.3.	Specific Kriya			
	9.5.4.	Sat Kriya			
9.6.	Digesti	ve System			
	9.6.1.	Constipation			
		9.6.1.1. Etiopathogenesis and Complementary Treatment			
		9.6.1.2. Affectation of Muscle Chains			
		9.6.1.3. Specific Kriya			
	9.6.2.	Irritable Bowel			
		9.6.2.1. Etiopathogenesis			
		9.6.2.2. Affection of Muscle Chains			
		9.6.2.3. Performance			

## tech 32 | Structure and Content

9.7.	Mental	Health			
	9.7.1.	Depression			
	9.7.2.	Anxiety			
9.8.	Respiratory System				
	9.8.1.	Introduction			
	9.8.2.	Kriya			
		9.8.2.1. Meditation			
		9.8.2.2. Head Turns			
		9.8.2.3. Sufi Turns			
		9.8.2.4. Lateral Stretches			
		9.8.2.5. Spinal Flexions			
		9.8.2.6. Yogamudra, Raising Arms			
9.9. (	Other Cas	ses Susceptible to Yoga Intervention			
	9.9.1.	Introduction			
	9.9.2.	Thyroid Disfunction			
		9.9.2.1. Hypothyroidism			
		9.9.2.2. Hyperthyroidism			
		9.9.2.3. Yoga in Thyroid Dysfunction			
		9.9.2.4. Wahe Guruu Kriya (Trikuti Kriya)			
	9.9.3.	Addictive Behaviors			
		9.9.3.1. Approach to Addictions from a Meditation Kriya			
	9.9.4.	Neurocardiogenic Syncope			
	9.9.5.	Pulmonary Hypertension			
	9.9.6.	Chronic Pain in Pediatrics			
	9.9.7.	Other Mentions			

#### Module 10. Mental Relaxation

- 10.1. Historical Keys in Relaxation Training
- 10.2. Discoveries in the Relationship Between Stress and Muscle Tension
- 10.3. Influence of Imagination on the Organism
- 10.4. Psychotherapeutic Intervention with Mental Relaxation: Systematic Desensitization (J. Wolpe, 1948)
- 10.5. Psychotherapeutic Intervention with Mental Relaxation: Covert Conditioning (Cautioning)
- 10.6. Psychotherapeutic Intervention with Mental Relaxation: Sophrology (A. Caycedo, 1960)
- 10.7. Edmund Jacobson's Progressive Relaxation (1901)
- 10.8. Schultz's Autogenous Relaxation (1901)
- 10.9. Creative Relaxation by Dr. Eugenio Herrero (1950)
- 10.10. Chromatic Relaxation by R. Aguado (1990)
- 10.11. Differences and Similarities of Mental Relaxation and Clinical Hypnosis
- 10.12. SDF (Selective Dissociation Focusing)

#### Module 11. Mindfulness

- 11.1. From the Origin Meditation
  - 11.1.1. Definition What is Meditation?
    - 11.1.1. Meditation as a State of Consciousness
    - 11.1.1.2. Meditation as a Technique to Develop Consciousness
- 11.2. What is Mindfulness?
  - 11.2.1. The Beginnings
  - 11.2.2. What is Mindfulness?
  - 11.2.3. Benefits and Scientific Evidence
  - 11.2.4. Formal and Informal Practice
  - 11.2.5. Mindfulness Exercise for Today

## Structure and Content | 33 tech

1	1	.3.	Attitu	ides	in	Min	dful	lness

- 11.3.1. Don't Judge
- 11.3.2. Patience
- 11.3.3. Beginner's Mind
- 11.3.4. Trust
- 11.3.5. No Effort
- 11.3.6. Acceptance
- 11.3.7. Release

#### 11.4. Compassion and Self-Compassion

- 11.4.1. Introduction
- 11.4.2. Compassion
- 11.4.3. Self-Compassion

#### 11.5. Directing Attention

- 11.5.1. Find a Comfortable Posture
- 11.5.2. Focus on Your Breathing
- 11.5.3. Feel Your Body
- 11.5.4. Allows Entry to Feelings and Emotions
- 11.5.5. Stop Fighting Your Thoughts

#### 11.6. Fields of Application

- 11.6.1. Mindfulness in the West
- 11.6.2. Mindfulness in Companies
- 11.6.3. Mindfulness in the Educational Context
- 11.6.4. Mindfulness in the Sports Context
- 11.6.5. Mindfulness and Health

#### 11.7. Mindfulness for Children

- 11.7.1. Application and Benefits of Mindfulness in the Child Population
- 11.7.2. The Role of the Mindfulness Mentor or Companion for Children

#### 11.8. Mindfulness and ADHD

- 11.8.1. Justifying the Use of Mindfulness in Patients with ADHD
- 11.8.2. A Mindfulness Program for ADHD
- 11.9. Stress, Anxiety and Mindfulness
  - 11.9.1. Stress and Anxiety in the Society of the 21st Century
  - 11.9.2. Mindfulness as a Technique to Decrease Stress and Anxiety
  - 11.9.3. Mindfulness-Based Stress Reduction Program (REBAP)
- 11.10. Mindfulness and Impulse Disorder Related Disorders
  - 11.10.1. Mindfulness and Addictions
    - 11.10.1.1. The Addict Patient
    - 11.10.1.2. How Can Mindfulness Help?
  - 11.10.2. Mindfulness and Obsessive Compulsive Disorder
- 11.11. Mindfulness and Eating Disorders
  - 11.11.1. The Complexity of Eating Disorders
  - 11.11.2. Benefits of Using Mindfulness
- 11.12. Mindfulness in Psychotherapy: Cognitive Therapy based on Mindfulness
  - 11.12.1. Introduction and Fundamental Objectives
  - 11.12.2. Intervention Protocol
- 11.13. Mindfulness in Psychotherapy: Acceptance and Commitment Therapy
  - 11.13.1. Relational Frame Theory (RFT)
  - 11.13.2. Experiential Avoidant Disorder (EAD)
  - 11.13.3. Acceptance and Commitment Therapy Research
- 11.14. Mindfulness in Psychotherapy: Dialectical Behavioral Therapy
  - 11.14.1. Dialectical Behavioral Therapy and Borderline Personality Disorder
  - 11.14.2. The Three Fundamentals of Dialectical Behavior Therapy
  - 11.14.3. Treatment





# tech 36 | Methodology

#### At TECH we use the Case Method

What should a professional do in a given situation? Throughout the program, students will face multiple simulated clinical cases, based on real patients, in which they will have to do research, establish hypotheses, and ultimately resolve the situation. There is an abundance of scientific evidence on the effectiveness of the method. Specialists learn better, faster, and more sustainably over time.

With TECH you will experience a way of learning that is shaking the foundations of traditional universities around the world.



According to Dr. Gérvas, the clinical case is the annotated presentation of a patient, or group of patients, which becomes a "case", an example or model that illustrates some peculiar clinical component, either because of its teaching power or because of its uniqueness or rarity. It is essential that the case is based on current professional life, trying to recreate the real conditions in the physician's professional practice.



Did you know that this method was developed in 1912, at Harvard, for law students? The case method consisted of presenting students with real-life, complex situations for them to make decisions and justify their decisions on how to solve them. In 1924, Harvard adopted it as a standard teaching method"

#### The effectiveness of the method is justified by four fundamental achievements:

- Students who follow this method not only achieve the assimilation of concepts, but also a development of their mental capacity, through exercises that evaluate real situations and the application of knowledge.
- 2. Learning is solidly translated into practical skills that allow the student to better integrate into the real world.
- 3. Ideas and concepts are understood more efficiently, given that the example situations are based on real-life.
- 4. Students like to feel that the effort they put into their studies is worthwhile. This then translates into a greater interest in learning and more time dedicated to working on the course.



#### Relearning Methodology

At TECH we enhance the case method with the best 100% online teaching methodology available: Relearning.

This university is the first in the world to combine the study of clinical cases with a 100% online learning system based on repetition, combining a minimum of 8 different elements in each lesson, a real revolution with respect to the mere study and analysis of cases.

Professionals will learn through real cases and by resolving complex situations in simulated learning environments. These simulations are developed using state-of-the-art software to facilitate immersive learning.



## Methodology | 39 tech

At the forefront of world teaching, the Relearning method has managed to improve the overall satisfaction levels of professionals who complete their studies, with respect to the quality indicators of the best online university (Columbia University).

With this methodology, more than 250,000 physicians have been trained with unprecedented success in all clinical specialties regardless of surgical load. Our pedagogical methodology is developed in a highly competitive environment, with a university student body with a strong socioeconomic profile and an average age of 43.5 years old.

Relearning will allow you to learn with less effort and better performance, involving you more in your specialization, developing a critical mindset, defending arguments, and contrasting opinions: a direct equation to success.

In our program, learning is not a linear process, but rather a spiral (learn, unlearn, forget, and re-learn). Therefore, we combine each of these elements concentrically.

The overall score obtained by TECH's learning system is 8.01, according to the highest international standards.

# tech 40 | Methodology

This program offers the best educational material, prepared with professionals in mind:



#### **Study Material**

All teaching material is produced by the specialists who teach the course, specifically for the course, so that the teaching content is highly specific and precise.

These contents are then applied to the audiovisual format, to create the TECH online working method. All this, with the latest techniques that offer high quality pieces in each and every one of the materials that are made available to the student.



#### **Surgical Techniques and Procedures on Video**

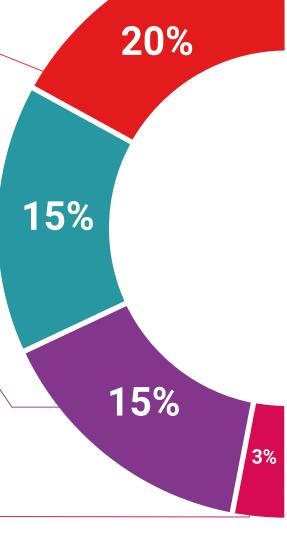
TECH introduces students to the latest techniques, the latest educational advances and to the forefront of current medical techniques. All of this in direct contact with students and explained in detail so as to aid their assimilation and understanding. And best of all, you can watch the videos as many times as you like.



#### **Interactive Summaries**

The TECH team presents the contents attractively and dynamically in multimedia lessons that include audio, videos, images, diagrams, and concept maps in order to reinforce knowledge.

This exclusive educational system for presenting multimedia content was awarded by Microsoft as a "European Success Story".





#### **Additional Reading**

Recent articles, consensus documents and international guidelines, among others. In TECH's virtual library, students will have access to everything they need to complete their course.

#### **Expert-Led Case Studies and Case Analysis**

Effective learning ought to be contextual. Therefore, TECH presents real cases in which the expert will guide students, focusing on and solving the different situations: a clear and direct way to achieve the highest degree of understanding.



#### **Testing & Retesting**

We periodically evaluate and re-evaluate students' knowledge throughout the program, through assessment and self-assessment activities and exercises, so that they can see how they are achieving their goals.



#### Classes

There is scientific evidence on the usefulness of learning by observing experts.

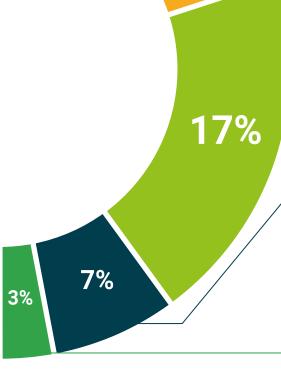
The system known as Learning from an Expert strengthens knowledge and memory, and generates confidence in future difficult decisions.



#### **Quick Action Guides**

TECH offers the most relevant contents of the course in the form of worksheets or quick action guides. A synthetic, practical, and effective way to help students progress in their learning.









## tech 44 | Certificate

This **Professional Master's Degree in Therapeutic Yoga** contains the most complete and up-to-date scientific program on the market.

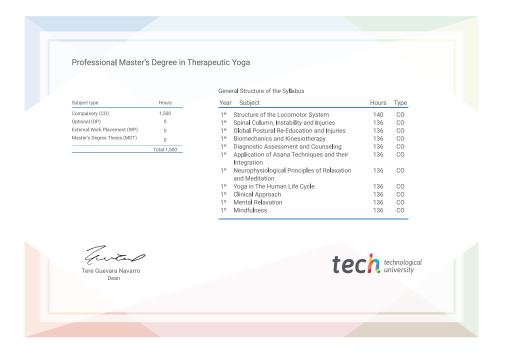
After the student has passed the assessments, they will receive their corresponding **Professional Master's Degree** issued by **TECH Technological University** via tracked delivery\*.

The diploma issued by **TECH Technological University** will reflect the qualification obtained in the Professional Master's Degree, and meets the requirements commonly demanded by labor exchanges, competitive examinations, and professional career evaluation committees.

Title: Professional Master's Degree in Therapeutic Yoga

Official No of hours: 1,500 h.





<sup>\*</sup>Apostille Convention. In the event that the student wishes to have their paper diploma issued with an apostille, TECH EDUCATION will make the necessary arrangements to obtain it, at an additional cost.



# **Professional Master's** Degree

Therapeutic Yoga

- » Modality: online
- » Duration: 12 months
- » Certificate: TECH Technological University
- Schedule: at your own pace
- » Exams: online

