



Postgraduate Diploma

Ventilatory Techniques and Parameters in NIV

» Modality: online

» Duration: 6 months

» Certificate: TECH Global University

» Schedule: at your own pace

» Exams: online

We b site: www.techtitute.com/us/medicine/postgraduate-diploma/postgraduate-diploma-ventilatory-techniques-parameters-nival and the site of the control of

Index

> 06 Certificate

> > p. 30





tech 06 | Introduction

Non-Invasive Mechanical Ventilation has emerged as a highly utilized medical strategy to save the lives of patients with respiratory difficulties without resorting to aggressive methods that generate complications and prolong hospital stays. As a result, techniques and adjustments to ventilatory parameters have significantly evolved in recent years, aiming to effectively adapt NIV to each patient's needs and preserve their overall well-being. Consequently, neurologists who wish to stay current in their field are obligated to have an in-depth understanding of all the recent advancements in this area.

For this reason, TECH has spearheaded the development of this program, which provides specialists with a comprehensive update on Non-Invasive Mechanical Ventilation techniques and parameters. Throughout this academic period, you will explore the latest developments in adjusting various types of ventilatory parameters and ventilation strategies such as pressure support, volume-controlled, and high-frequency ventilation. You will also delve into sophisticated methods for assessing patient tolerance and adaptation to NIV.

Since this Postgraduate Diploma features a revolutionary 100% online methodology, students can manage their own time as they see fit to achieve a thoroughly effective medical update. Moreover, students will have access to a range of educational materials presented in cutting-edge formats like video, interactive summaries, or real-case simulations. This allows students to choose the study resources that best suit their individual academic needs.

This Postgraduate Diploma in Ventilatory Techniques and Parameters in NIV contains the most complete and up-to-date scientific program on the market. The most important features include:

- The development of case studies presented by experts in Non-Invasive Mechanical Ventilation
- The graphic, schematic, and practical contents with which they are created, provide scientific and practical information on the disciplines that are essential for professional practice
- Practical exercises where self-assessment can be used to improve learning.
- Its special emphasis on innovative methodologies
- Theoretical lessons, questions to the expert, debate forums on controversial topics, and individual reflection assignments
- Content that is accessible from any fixed or portable device with an Internet connection



Learn, through this certificate, the state-of-the-art methods for assessing patient tolerance and adaptation to administered NIV"

Introduction | 07 tech



Update yourself at your own pace of study thanks to the revolutionary Relearning system offered by TECH Universidad Tecnológica"

The program's teaching staff includes professionals from the sector who contribute their work experience to this educational program, as well as renowned specialists from leading societies and prestigious universities.

The multimedia content, developed with the latest educational technology, will provide the professional with situated and contextual learning, i.e., a simulated environment that will provide immersive education programmed to learn in real situations.

This program is designed around Problem-Based Learning, whereby the professional must try to solve the different professional practice situations that arise during the academic year This will be done with the help of an innovative system of interactive videos made by renowned experts.

Delve into recent advances in the use of CPAP and BiPAP in various critical clinical settings.

Enjoy the most up-to-date educational content available in state-of-the-art multimedia formats to optimize your study.







tech 10 | Objectives



General Objectives

- Understand the importance and role of Non-Invasive Mechanical Ventilation in the treatment of acute and chronic respiratory pathologies
- Acquire knowledge of the updated indications and contraindications for the use of Non-Invasive Mechanical Ventilation, as well as the different types of devices and ventilation modes
- Develop skills and competencies in monitoring patients with Non-Invasive Mechanical Ventilation, including data interpretation and the detection and prevention of complications
- Explore cutting-edge technologies used in the telemonitoring of patients with Non-Invasive Mechanical Ventilation and the ethical and legal aspects related to its use
- Delve into the key differences in Non-Invasive Mechanical Ventilation in Pediatrics
- Delve your understanding of the ethical aspects related to the management of patients requiring NIV



In just 6 months, you will incorporate the most cutting-edge NIV techniques into your medical practice"





Specific Objectives

Module 1. Ventilatory Mechanics

- Gain in-depth knowledge of respiratory control mechanisms and blood pH regulation, as well as ventilatory responses in situations of hypoxia, hypercapnia, and acidosis, and the interaction between the respiratory system and the central nervous system
- Delve into the forces acting on the lungs during ventilation and the relationship between respiratory mechanics and respiratory muscle effort
- Explore different lung volumes and capacities, their alterations in respiratory diseases, and the interpretation of spirometric values and their limitations
- Understand the concept of compliance and resistance of the respiratory system, including measurement and influencing factors, as well as alterations in respiratory diseases
- Deepen your understanding of ventilation-perfusion relationships, advanced methods for detecting abnormalities in respiratory diseases, and therapeutic strategies to improve these relationships

Module 2. Non-Invasive Mechanical Ventilation and Adjustment of Ventilatory Parameters in Non-Invasive Mechanical Ventilation

- Define and clarify the terminology and basic concepts of NIV
- Describe the different ventilation modes used in NIV, including spontaneous, assisted, and controlled modes
- Identify the different types of interfaces used in NIV, explaining their selection and adjustment
- Explore the various alarms and patient safety measures in NIV
- Identify suitable patients for NIV and explain parameter initiation and adjustment strategies based on patient progress

Module 3. Non-Invasive Respiratory Support Techniques

- Understand the principles and mechanics of continuous positive pressure in the airway, positive pressure in the airway, pressure support ventilation, volumecontrolled ventilation, and high-flow nasal cannula (HFNC)
- Identify the indications for using each of these ventilation modalities and know how to adjust the necessary parameters
- Compare different ventilation modalities to choose the most suitable one for each patient
- Gain in-depth knowledge of the utility of high-frequency ventilation and other innovative ventilation modes






International Guest Director

With a relevant trajectory in the field of Pulmonology and Clinical Research, Dr. Maxime Patout distinguishes himself as an internationally renowned physician and scientist. As such, his involvement and contribution have led him to position himself as Clinical Director in Public Assistance in prestigious hospitals in Paris, standing out for his leadership in the management of Complex Respiratory Diseases. With this, it is worth mentioning his work as Coordinator of the Department of Functional Explorations of Breathing, Exercise and Dyspnea at the famous Hospital de la Pitié-Salpêtrière.

In the field of Clinical Research, Dr. Patout has made valuable contributions in leading areas such as Chronic Obstructive Pulmonary Disease, Lung Cancer and Respiratory Physiology. Accordingly, in his role as a Research Fellow at Guy's and St Thomas' NHS Foundation Trust, he has conducted groundbreaking studies that have expanded and improved the treatment options available to patients.

In this line, his versatility and leadership as a physician give him a vast experience in fields such as Biology, Physiology and Pharmacology of Circulation and Respiration. Therefore, he stands out as a renowned specialist in the Pulmonary and Systemic Diseases unit. In addition, his recognized competence in the Anti-Infectious Chemotherapy unit also places him as an outstanding reference in the field, being a regular advisor to future health professionals.

For all these reasons, his outstanding expertise in the field of Pulmonology has led him to be an active member of prestigious international organizations such as the European Respiratory Society and the French-Language Society of Pneumology, where he continues to contribute to scientific progress. So much so, that he shows an active participation in symposiums that enhance his medical excellence and constant updating in his field.



Dr. Patout, Maxime

- Clinical Director in Public Care at the Salpêtrière Hospital, Paris, France
- Clinical Research Fellow at Guy's and St Thomas' NHS Foundation Trust
- Coordinator of the Breathing, Exercise and Dyspnea Functional Examination Service at the Pitié-Salpêtrière Hospital
- Doctor of Medicine, University of Rouen
- Master's Degree in Biology, Physiology and Pharmacology of the Circulation and Respiration at the University of Paris
- University Expert in Pulmonary and Systemic Diseases from the University of Lille
- University Expert in Anti-infectious Chemotherapy, University of Rouen
- Medical Specialist in Pulmonology from the University of Rouen
- Member of: European Respiratory Society, French-language Society of Pneumology



Management



Dr. Landete Rodríguez, Pedro

- Co-coordinator of the Basic Ventilation Department at La Princesa University Hospita
- Pulmonologist at La Princesa University Hospital
- Pulmonologist at Blue Healthcare
- Researcher in several research groups
- Professor in undergraduate and postgraduate university studies
- Author of numerous scientific publications in international journals and participant in several book chapters
- Speaker at international medical congresses
- Doctor Cum Laude by the Autonomous University of Madrid



Course Management | 17 tech

Professors

Dr. Rodríguez Jerez, Francisco

- * Coordinator of the Intermediate Respiratory Care Unit at the Hospital Universitario Clínico San Cecilio
- * Coordinator of the Non-Invasive Mechanical Ventilation Unit at the Hospital Universitario Central de Asturias
- Senior Specialist of the Pulmonology Service at the Hospital Universitario Clínico San Cecilio
- * Teacher in undergraduate studies related to Health Sciences
- Coordinator of the NIV and IRCU Skills Course at the Hospital Universitario Clínico San Cecilio
- Member of the Sleep and Ventilation Working Group of the Spanish Society of Pulmonology and Thoracic Surgery
- Reviewer for the Respiratory Care and BRNreview journals

Dr. Corral Blanco, Marta

- Pulmonologist at the Hospital Universitario 12 de Octubre
- Author of numerous scientific articles and several book chapters
- * Speaker at numerous Pulmonology Congresses
- Course on Integral Care for Chronic Obstructive Pulmonary Disease by the Complutense University of Madrid

Dr. Ferrer Espinos, Santos

- Assistant in the Pulmonology Service at the Respiratory Care Unit of the Hospital Clínico Universitario de Valencia
- Member of the Emerging Non-Invasive Mechanical Ventilation and Respiratory Care Group of SEPAR
- Master's Degree in Biomedical Research from the University of Valencia





tech 20 | Structure and Content

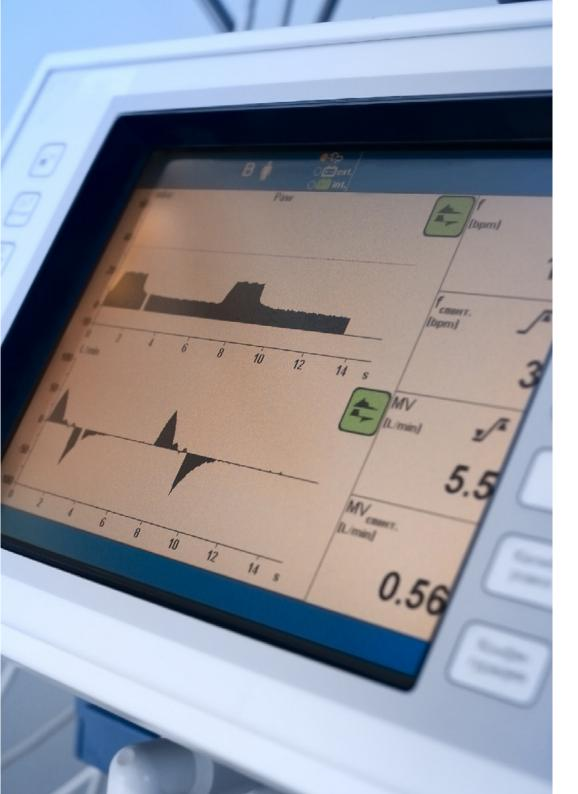
Module 1. Ventilatory Mechanics

- 1.1. Anatomy and Physiology of the Respiratory System
 - 1.1.1. Structure and function of the lungs and their relationship to the rib cage
 - 1.1.2. Mechanics of Pulmonary Ventilation
 - 1.1.3. Gas exchange at the alveolar level
- 1.2. Ventilation Control and pH Regulation
 - 1.2.1. Respiratory Control Mechanisms (chemoreceptors, baroreceptors, etc.)
 - 1.2.2. Regulation of Blood pH and Its Relationship to Ventilation
 - 1.2.3. Ventilatory Responses in Hypoxia, Hypercapnia, and Acidosis
 - 1.2.4. Interaction between the Respiratory System and the Central Nervous System
- 1.3. Transpulmonary Pressure and Respiratory Mechanics
 - Forces Acting on the Lungs During Ventilation (atmospheric pressure, intrapleural pressure, etc.)
 - 1.3.2. Lung Protective Mechanisms Against Overdistension and Collapse
 - 1.3.3. Respiratory Mechanics in Pathological Conditions (emphysema, pulmonary fibrosis, etc.)
 - 1.3.4. Relationship between Respiratory Mechanics and Respiratory Muscle Effort
- 1.4. Tidal Volume, Minute Volume, and Vital Capacity
 - 1.4.1. Definition and Measurement of Different Lung Volumes and Capacities
 - 1.4.2. Alterations in Lung Volumes and Capacities in Respiratory Diseases
 - 1.4.3. Interpretation of Spirometric Values and Their Limitations
- 1.5. Compliance and Resistance of the Respiratory System
 - 1.5.1. Concept
 - 1.5.2. Measurement
 - 1.5.3. Influencing Factors
 - 1.5.4. Alterations in Respiratory Diseases
- 1.6. Types of Breathing (Spontaneous, Assisted, and Controlled)
 - 1.6.1. Definition and Characteristics of Different Types of Breathing
 - 1.6.2. Assessment of Patient Response to Mechanical Ventilation
- 1.7. Ventilation-perfusion ratio
 - 1.7.1. Definition and Physiology of Ventilation-Perfusion Ratio
 - 1.7.2. Alterations in Ventilation-Perfusion Ratio in Respiratory Diseases
 - 1.7.3. Methods for Evaluating Ventilation-Perfusion Ratio
 - 1.7.4. Therapeutic Strategies to Improve Ventilation-Perfusion Ratio

- 1.8. Oxygenation and Gas Transport
 - 1.8.1. Alterations in Oxygenation and Gas Transport in Respiratory Diseases
 - 1.8.2. Assessment in Oxygenation and Gas Transport in clinical practice
 - 1.8.3. Treatment of Hypoxemia and Hypercapnia in Respiratory Patients
 - 1.8.4. Complications of Hypoxemia and Hypercapnia Treatment
- 1.9. Effects of Mechanical Ventilation on Respiratory Physiology
 - 1.9.1. Physiology of Mechanical Ventilation
- 1.10. Changes in Ventilatory Mechanics During Non-Invasive Mechanical Ventilation
 - 1.10.1. Lung Injuries Associated with Mechanical Ventilation
 - 1.10.2. Optimizing Mechanical Ventilation to Improve Respiratory Physiology

Module 2. Non-Invasive Mechanical Ventilation and Adjustment of Ventilatory Parameters in Non-Invasive Mechanical Ventilation

- 2.1. NIV
 - 2.1.1. Terminology in NIV
 - 2.1.2. What Each Parameter Used in NIV Measures
- 2.2. Indications and Contraindications
 - 2.2.1. Indications in Acute Hypoxemic Respiratory Failure
 - 2.2.2. Indications in Acute Global/Hypercapnic Respiratory Failure
 - 2.2.3. Indications in Chronic Respiratory Failure
 - 2.2.4. Other Indications for NIV
- 2.3. Ventilatory Modes
 - 2.3.1. Spontaneous Mode
 - 2.3.2. Assisted Mode
 - 2.3.3. Controlled Mode
- 2.4. Interfaces: Types, Selection, and Adjustment
 - 2.4.1. Face Mask
 - 2.4.2. Nasal Mask
 - 2.4.3. Oral Interface
 - 2.4.4. Oro-Nasal Interface
 - 2.4.5. Helmet



Structure and Content | 21 tech

- 2.5. Ventilatory Parameters: Pressure, Volume, Flow, and Ti/Ttot
 - 2.5.1. Adjustment of Inspiratory and Expiratory Pressure
 - 2.5.2. Adjustment of Respiratory Rate
 - 2.5.3. Adjustment of Ti/Ttot
 - 2.5.4. Adjustment of PEEP
 - 2.5.5. Adjustment of FiO2
- 2.6. Respiratory Cycles and Trigger
 - 2.6.1. Adjustment of Trigger and Ventilator Sensitivity
 - 2.6.2. Adjustment of Tidal Volume and Inspiratory Time
 - 2.6.3. Adjustment of Inspiratory and Expiratory Flow
- 2.7. Patient-Ventilator Synchronization
 - 2.7.2. Auto-Trigger
 - 2.7.3. Ineffective Inspiratory Efforts
 - 2.7.4. Inspiratory Time Mismatch Between Patient and Ventilator
 - 2.7.5. Double Trigger
- 2.8. Alarms and Patient Safety
 - 2.8.1. Types of Alarms
 - 2.8.2. Alarm Management
 - 2.8.3. Patient Security.
 - 2.8.4. Evaluation of NIV Effectiveness
- 2.9. Patient Selection and Initiation Strategies
 - 2.9.1. Patient Profile
 - 2.9.2. Initial Parameters for Acute Patients on NIV
 - 2.9.3. Initial Parameters for Chronic Patients
 - 2.9.4. Parameter Adjustment Based on Progress
- 2.10. Evaluation of Patient Tolerance and Adaptation to Non-Invasive Mechanical Ventilation
 - 2.10.1. Criteria for a Good Clinical Response
 - 2.10.2. Criteria for a Poor Clinical Response
 - 2.10.3. Adjustments to Improve Tolerance
 - 2.10.4. Tips for Enhancing Adaptation

tech 22 | Structure and Content

Module 3. Non-Invasive Respiratory Support Techniques

- 3.1. Assessment of the Required Ventilatory Support Level
 - 3.1.1. Assessment of Clinical Indication
 - 3.1.2. Interpretation of Arterial Blood Gas
 - 3.1.3. Assessment of Respiratory Mechanics
 - 3.1.4. Determination of the Required Ventilatory Support Level
 - 3.1.5. Changing Ventilatory Modality
- 3.2. Continuous Positive Airway Pressure (CPAP)
 - 3.2.1. CPAP principles and mechanics
 - 3.2.2. Comparison of CPAP with Other Ventilatory Modalities
 - 3.2.3. Adjustment of CPAP parameters
 - 3.2.4. Monitoring and Management of CPAP Complications
- 3.3. Positive Airway Pressure (BiPAP)
 - 3.3.1. Principles and Mechanics of BiPAP
 - 3.3.2. Indications for BiPAP Use
 - 3.3.3. Adjusting BiPAP Parameters
 - 3.3.4. Monitoring and Management of BiPAP Complications
 - 3.3.5. Comparison of BiPAP with Other Ventilatory Modalities
- 3.4. Pressure Support Ventilation
 - 3.4.1. Conventional (PSV)
 - 3.4.2. Proportional (PPSV)
 - 3.4.3. Adaptive (ASV)
 - 3.4.4. Intelligent Adaptive (iVAPS)
- 3.5. Volume-Controlled Ventilation
 - 3.5.1. Principles and Mechanics of Volume NIV
 - 3.5.2. Indications for Volume NIV Use
 - 3.5.3. Adjusting Volume Mode Parameters
 - 3.5.4. Monitoring and Management of Complications in Volume Mode
 - 3.5.5. Comparison of Volume Mode with Other Ventilatory Modalities

- 3.6. High-Flow Nasal Cannula (HFNC)
 - 3.6.1. Principles and Mechanics of HFNC
 - 3.6.2. Indications for HFNC Use
 - 3.6.3. Adjusting HFNC Parameters
 - 3.6.4. Monitoring and Management of HFNC Complications
 - 3.6.5. Comparison of HFNC with Other Ventilatory Modalities
- 3.7. Combined Ventilation (Positive Pressure (CPAP/BiPAP) + HFNC)
 - 3.7.1. Principles and Mechanics of Combined Therapy
 - 3.7.2. Indications for Combined Therapy Use
 - 3.7.3. Starting Combined Therapy, Simultaneously or Staggered
 - 3.7.4. Adjusting Parameters for Combined Therapy
 - 3.7.5. Monitoring and Management of Complications in Combined Therapy
 - 3.7.6. Comparison of Combined Therapy with Other Ventilatory Modalities
- 3.8. High-Frequency Ventilation
 - 3.8.1. Indications for High-Frequency NIV Use
 - 3.8.2. Adjusting Parameters
 - 3.8.3. Utility in Acute Patients
 - 3.8.4. Utility in Chronic Patients
 - 3.8.5. Monitoring and Management of Complications
 - 3.8.6. Comparison with Other Ventilatory Modalities
- 3.9. Others Ventilatory Modes
 - 3.9.1. Pressure Support Ventilation with Mandatory Flow Control (MFC)
 - 3.9.2. High-Velocity Nasal Cannula Ventilation
 - 3.9.3. Other Innovative Ventilatory Modes
- 3.10. Humidification and Temperature Adjustment in NIV
 - 3.10.1. Importance of Adequate Humidification and Temperature in NIV
 - 3.10.2. Types of Humidification Systems in NIV
 - 3.10.3. Indications for Adding a Humidifier in Acute Patients
 - 3.10.4. Indications for Humidifier Use in Chronic Patients
 - 3.10.5. Methods for Monitoring Humidification in NIV
 - 3.10.6. Temperature Adjustment in NIV
 - 3.10.7. Monitoring and Management of Complications Related to Humidification and Temperature in NIV

Structure and Content | 23 tech



Update your professional profile in a dynamic and highly effective manner through educational resources such as interactive summaries or real-life case simulations"







tech 26 | Methodology

At TECH we use the Case Method

What should a professional do in a given situation? Throughout the program, students will face multiple simulated clinical cases, based on real patients, in which they will have to do research, establish hypotheses, and ultimately resolve the situation. There is an abundance of scientific evidence on the effectiveness of the method. Specialists learn better, faster, and more sustainably over time.

With TECH you will experience a way of learning that is shaking the foundations of traditional universities around the world.



According to Dr. Gérvas, the clinical case is the annotated presentation of a patient, or group of patients, which becomes a "case", an example or model that illustrates some peculiar clinical component, either because of its teaching power or because of its uniqueness or rarity. It is essential that the case is based on current professional life, trying to recreate the real conditions in the physician's professional practice.



Did you know that this method was developed in 1912, at Harvard, for law students? The case method consisted of presenting students with real-life, complex situations for them to make decisions and justify their decisions on how to solve them. In 1924, Harvard adopted it as a standard teaching method"

The effectiveness of the method is justified by four fundamental achievements:

- Students who follow this method not only achieve the assimilation of concepts, but also a development of their mental capacity, through exercises that evaluate real situations and the application of knowledge.
- 2. Learning is solidly translated into practical skills that allow the student to better integrate into the real world.
- 3. Ideas and concepts are understood more efficiently, given that the example situations are based on real-life.
- 4. Students like to feel that the effort they put into their studies is worthwhile. This then translates into a greater interest in learning and more time dedicated to working on the course.





Relearning Methodology

At TECH we enhance the case method with the best 100% online teaching methodology available: Relearning.

This university is the first in the world to combine the study of clinical cases with a 100% online learning system based on repetition, combining a minimum of 8 different elements in each lesson, a real revolution with respect to the mere study and analysis of cases.

Professionals will learn through real cases and by resolving complex situations in simulated learning environments. These simulations are developed using state-of-the-art software to facilitate immersive learning.



Methodology | 29 tech

At the forefront of world teaching, the Relearning method has managed to improve the overall satisfaction levels of professionals who complete their studies, with respect to the quality indicators of the best online university (Columbia University).

With this methodology, more than 250,000 physicians have been trained with unprecedented success in all clinical specialties regardless of surgical load. Our pedagogical methodology is developed in a highly competitive environment, with a university student body with a strong socioeconomic profile and an average age of 43.5 years old.

Relearning will allow you to learn with less effort and better performance, involving you more in your specialization, developing a critical mindset, defending arguments, and contrasting opinions: a direct equation to success.

In our program, learning is not a linear process, but rather a spiral (learn, unlearn, forget, and re-learn). Therefore, we combine each of these elements concentrically.

The overall score obtained by TECH's learning system is 8.01, according to the highest international standards.

This program offers the best educational material, prepared with professionals in mind:



Study Material

All teaching material is produced by the specialists who teach the course, specifically for the course, so that the teaching content is highly specific and precise.

These contents are then applied to the audiovisual format, to create the TECH online working method. All this, with the latest techniques that offer high quality pieces in each and every one of the materials that are made available to the student.



Surgical Techniques and Procedures on Video

TECH introduces students to the latest techniques, the latest educational advances and to the forefront of current medical techniques. All of this in direct contact with students and explained in detail so as to aid their assimilation and understanding. And best of all, you can watch the videos as many times as you like.



Interactive Summaries

The TECH team presents the contents attractively and dynamically in multimedia lessons that include audio, videos, images, diagrams, and concept maps in order to reinforce knowledge.

This exclusive educational system for presenting multimedia content was awarded by Microsoft as a "European Success Story".





Additional Reading

Recent articles, consensus documents and international guidelines, among others. In TECH's virtual library, students will have access to everything they need to complete their course.

Expert-Led Case Studies and Case Analysis

Effective learning ought to be contextual. Therefore, TECH presents real cases in which the expert will guide students, focusing on and solving the different situations: a clear and direct way to achieve the highest degree of understanding.



Testing & Retesting

We periodically evaluate and re-evaluate students' knowledge throughout the program, through assessment and self-assessment activities and exercises, so that they can see how they are achieving their goals.



Classes

There is scientific evidence on the usefulness of learning by observing experts.

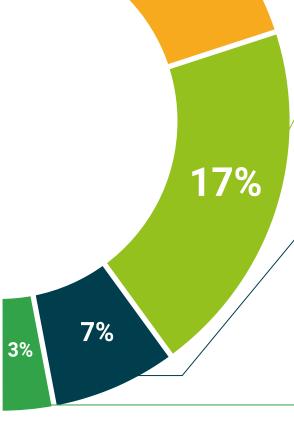
The system known as Learning from an Expert strengthens knowledge and memory, and generates confidence in future difficult decisions.



Quick Action Guides

TECH offers the most relevant contents of the course in the form of worksheets or quick action guides. A synthetic, practical, and effective way to help students progress in their learning.









tech 34 | Certificate

This program will allow you to obtain your **Postgraduate Diploma in Ventilatory Techniques and Parameters in NIV** endorsed by **TECH Global University**, the world's largest online university.

TECH Global University is an official European University publicly recognized by the Government of Andorra (*official bulletin*). Andorra is part of the European Higher Education Area (EHEA) since 2003. The EHEA is an initiative promoted by the European Union that aims to organize the international training framework and harmonize the higher education systems of the member countries of this space. The project promotes common values, the implementation of collaborative tools and strengthening its quality assurance mechanisms to enhance collaboration and mobility among students, researchers and academics.

This **TECH Global University** title is a European program of continuing education and professional updating that guarantees the acquisition of competencies in its area of knowledge, providing a high curricular value to the student who completes the program.

Title: Postgraduate Diploma in Ventilatory Techniques and Parameters in NIV

Modality: online

Duration: 6 months

Accreditation: 18 ECTS



Mr./Ms. _____, with identification document _____ has successfully passed and obtained the title of:

Postgraduate Diploma in Ventilatory Techniques and Parameters in NIV

This is a program of 450 hours of duration equivalent to 18 ECTS, with a start date of dd/mm/yyyy and an end date of dd/mm/yyyy.

TECH Global University is a university officially recognized by the Government of Andorra on the 31st of January of 2024, which belongs to the European Higher Education Area (EHEA).

In Andorra la Vella, on the 28th of February of 2024



^{*}Apostille Convention. In the event that the student wishes to have their paper diploma issued with an apostille, TECH Global University will make the necessary arrangements to obtain it, at an additional cost.

health confidence people

leducation information tutors
guarantee accreditation teaching
institutions technology learning



Postgraduate Diploma Ventilatory Techniques and Parameters in NIV

- » Modality: online
- » Duration: 6 months
- » Certificate: TECH Global University
- » Schedule: at your own pace
- » Exams: online

