



Special Patients and Organ Donation in Emergency Services

» Modality: online

» Duration: 6 months

» Certificate: TECH Global University

» Credits: 6 ECTS

» Schedule: at your own pace

» Exams: online

Website: www.techtitute.com/us/medicine/postgraduate-diploma/postgraduate-diploma-special-pacients-organ-donation-emergency-services

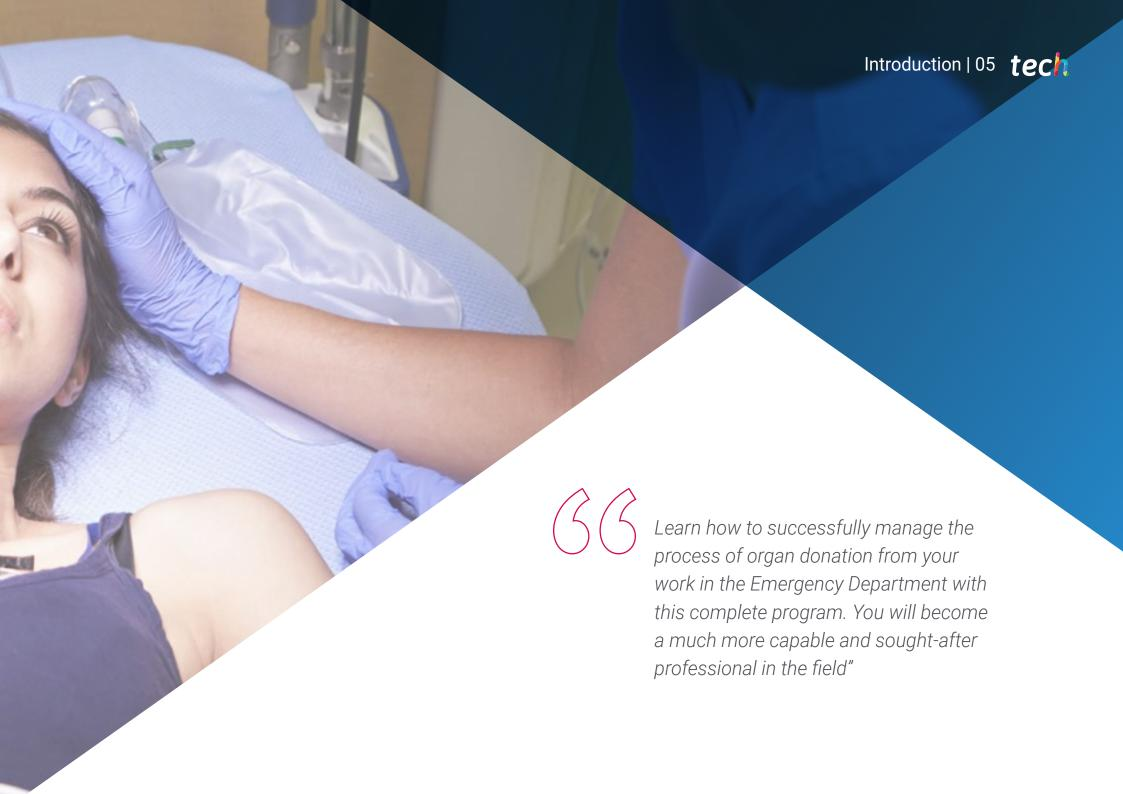
Index

 $\begin{array}{c|c} 01 & 02 \\ \hline & Dijectives \\ \hline & 03 \\ \hline & Course Management \\ \hline & & P. 12 \\ \hline \end{array}$

06 Certificate

p. 28





tech 06 | Introduction

The work of emergency medicine professionals is undoubtedly diverse and hardly monotonous. These physicians might deal with everything from the simplest issues to serious clinical problems that require extensive treatment. This is what justifies the continuous demand for updated training by emergency physicians, as they need to know how to act and adapt to the different cases they may have to face.

In this sense, one of the aspects that most concerns these professionals is the correct treatment during end-of-life and organ donation processes, as it is a crucial aspect of their work and its correct management can save lives. Aware of this, TECH professionals have designed this comprehensive Postgraduate Diploma program, which aims to instruct professionals to know how to act in cases of potential donor identification and referral.

The aim of specialization in this field is to carry out an exhaustive review of the current professions in organ donation and to update the concepts of end-of-life care and donation in the emergency department. All this will make emergency physicians much better prepared to act in situations of this type and to do so in a more effective way, always looking after the interests of their patients.

Moreover, this Postgraduate Diploma program will also address how to handle special needs patients in hospital and out-of-hospital emergencies. In order to go deeper into this, the teaching team will provide students with all their practical experience in identifying these cases, as well as the latest tools that facilitate efficient communication with them and make it possible to understand their needs and respond to them appropriately.

All this specialized knowledge in dealing with patients of various kinds in Emergency Medicine will result in medical professionals being much more well-rounded and prepared to act in any situation that may arise so they can provide optimal solutions.

It should be noted that this is an online Postgraduate Certificate program, so students do no have to commute or adhere to fixed schedules. On the contrary, the program is totally flexible, so students only need a computer or mobile device with an Internet connection to be able to take this Postgraduate Diploma at their own accord, so they can satisfactorily balance it with the rest of their daily obligations.

This Postgraduate Diploma in Special Patients and Organ Donation in Emergency Services contains the most complete and up-to-date scientific program on the market. The most important features include:

- Numerous practical cases presented in form of In Focus videos and clinical videos made by experts in Emergency Medicine
- The graphic, schematic, and practical contents with which they are created, provide scientific and practical information on the disciplines that are essential for professional practice
- Practical activity presentations on procedures and techniques
- An algorithm-based interactive learning system for decision-making in the clinical situations presented throughout the course
- Action protocols and clinical practice guidelines which cover the most important latest developments in this specialist area
- All of this will be complemented by theoretical lessons, questions to the expert, debate forums on controversial topics, and individual reflection assignments
- Its special emphasis on evidence-based medicine and research methodologies in dealing with patients requiring Emergency services
- Content that is accessible from any fixed or portable device with an Internet connection



Only with adequate education will you learn the best way to successfully treat emergency patients"



This Postgraduate Diploma is the best investment you can make when selecting a refresher program, for two reasons: in addition to updating your knowledge as a medical professional, you will obtain a certificate from TECH"

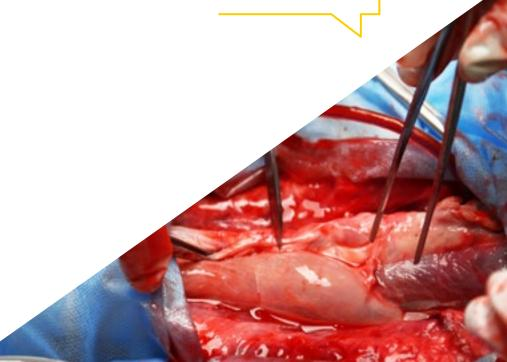
The teaching staff includes medical professionals who bring their experience to this training program, as well as renowned specialists from leading societies and prestigious universities.

The multimedia content, developed with the latest educational technology, will provide the professional with situated and contextual learning, i.e., a simulated environment that will provide immersive learning programmed to train in real situations.

This program is designed around Problem-Based Learning, whereby the professional must try to solve the different professional practice situations that arise throughout the program. For this, students will have the help of an innovative, interactive video system made by recognized and extensively experienced experts in Special Patients and Organ Donation in Emergency Services.

You will learn through a large amount of highly effective content in multimedia format adapted to your requirements.

With this Postgraduate Diploma, you will learn to understand the requirements of your patients with special needs and respond to them in an optimal way.







tech 10 | Objectives



General Objective

 Prepare professionals in this field to be able to face two types of critical situations in hospital emergencies: the end-of-life process and corresponding organ donation; and the treatment of patients with special needs. All this will make it possible that, upon completing the program, physicians will be fully prepared to successfully face these situations, knowing how to give an optimal response while considering the interests of their patients



If your goal is to give a boost to your career and fulfill your professional objectives then do not hesitate, this program is for you"





Module 1. Current Challenges in Modern Emergency Department Management

- Understand the general aspects of emergency department management and its evolution as a response to health care needs
- Develop specific aspects of emergency department organization in pandemic situations
- Acquire tools for the development of fundamental aspects of an emergency department: assistance, research and teaching
- Define general aspects of the inter-service relationship in emergency patient care and integrating the emergency department with the rest of the hospital
- Define and recognize the importance of quality of care in the emergency department, its objectives and indicators
- Define and recognize the importance of patient safety as a guide for all healthcare actions and develop guiding protocols Acquire knowledge for the development of multidisciplinary groups in patient safety in the emergency department
- Understand the humanization of health processes in the emergency department
- Gain deeper knowledge of the protocols and attention given in gender violence cases
- Deepen general knowledge and practical tools in biosafety
- * Review medical-legal and bioethical aspects of emergency care

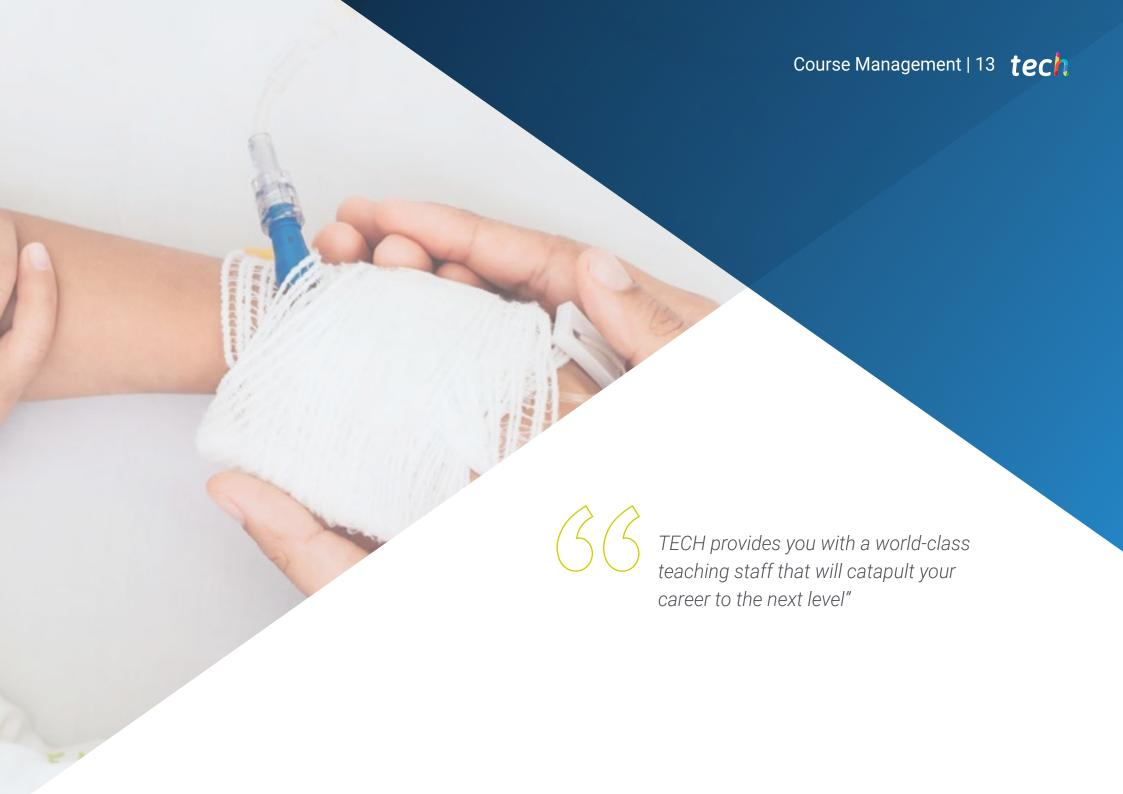
Module 2. New Technologies in Emergency Services

- * Acquire general knowledge of new technologies and artificial intelligence
- Know the potential scenarios for the application of new technologies in the emergency department: catastrophes and pandemic situations
- Gain deeper knowledge of the tools for adequate diagnostic tests in the emergency department
- Use new technologies in the emergency department
- Use new technologies for patient information in the emergency department

Module 3. Special Needs Patients

- Review general aspects of special needs patients
- Use tools and their development
- * Know specific protocols in the urgent care of special needs patients
- Obtain the necessary knowledge on the importance of accompanying special needs patients
- Recognize and manage complications in the care of these patients





International Guest Director

Dr. Ugo Ezenkwele is an eminent expert in the field of emergency medicine and managerial leadership in healthcare. His extensive experience in healthcare is coupled with his clinical and academic management skills. In this regard, his deep medical knowledge has led him to become **Head of Emergency Medicine at Mount Sinai Queens**. With his arrival in the position, innovative programs such as the ED Observation Unit, ED Geriatric Certification, Telemedicine, Emergency Management and Disaster Preparedness were launched to improve performance and patient experience.

In 2021, Dr. Ezenkwele received recognition for his outstanding work with the Crains New York award for Notable Black Leader and Executive. He has also earned numerous prestigious recognitions such as the Vituity Award in Executive Leadership, the National Medical Association's Service Excellence Award and the Visionary Educator Award from the Academic Society of Emergency Medicine.

His excellent management skills have led him to assume leadership roles in major medical organizations, serving as president of the National Medical Association's Section of Emergency Medicine and vice president of the Society for Academic Emergency Medicine's Academy of Diversity and Inclusion in Emergency Medicine. In both positions, he worked to implement policy changes with the goal of positively impacting the next generation of physician leaders and the communities they serve. In addition, he is an advisor to the American College of Emergency Physicians (ACEP) and an oral examiner for the American Board of Emergency Medicine (ABEM), responsibilities that demonstrate his commitment to continuous improvement in medical practice and his dedication to training skilled physicians.



Dr. Ezenkwele, Ugo

- Head of the Department of Emergency Medicine at Mount Sinai Queens, Astoria
- Attending Physician at Woodhull Medical and Mental Health Center an NYU Langone Affiliate Hospital
- Vice Chair of Emergency Medicine at Woodhull Medical and Mental Health Center an NYU Langone Affiliate Hospital
- Physician Liaison for Clinical Faculty Recruitment NYULMC Clinical Affairs Department
- M.D. from Johns Hopkins University
- MPH International Health Johns Hopkins University
- BS in Biology Johns Hopkins University
- Vituity Wes Curry Award for Executive Leadership
- Crains New York Business Notable Black Leader & Health Executive
- Excellence in Leadership Woodhull Medical and Mental Health Center
- National Medical Association's Emergency Medicine Section Leadership Award
- National Medical Association Excellence in Service Award (2013 and 2014)
- President of the American College of Emergency Physicians (ACEP) Diversity, Equity and Inclusion Committee
- ABEM Oral Board Examiner



Thanks to TECH you will be able to learn with the world's best professionals"

Management



Dr. Torres Santos-Olmo, Rosario María

- · Area Specialist in the Adult Emergency Department at La Paz Hospital, Madrid
- Degree in Medicine and Surgery
- PhD in Medicine and Surgery
- · Specialist in Family and Community Medicine
- · Master's Degree in Palliative Care and Supportive Neoplastic Patients Care
- Life Support Instructor (BLS, ALS, ILS, ATLS)
- · Master's Degree in Palliative Care and Supportive Neoplastic Patient Care
- · Master's Degree in Patient Safety and Health Risk Management
- · Clinical Collaborator at the Autonomous University of Madrid



Dr. Rivera Núñez, María Angélica

- · Assistant Coordinator of the Emergency Department, La Paz University Hospital, Madrid
- * Surgeon at Universidad de Chile, Santiago de Chile
- · PhD in Medicine and Surgery from the Autonomous University of Madrid
- · Specialist in Internal Medicine from the Catholic Pontificia University, Chile
- Certificate in Emergency Medicine
- ${}^{\textstyle \star}$ Specialist Physician in Emergency Medicine at La Paz University Hospital, Madrid

Professors

Dr. Cancelliere, Nataly

- HULP Emergency Department Deputy
- Doctor in Medicine, Autonomous University, Madrid
- Master's Degree in Emergency Medicine SEMES
- Allergy Specialist La Paz University Hospital, Madrid, Spain
- Surgeon Physician, Luis Razetti School of Medicine
- * Venezuela Central University, homologated to Degree in Medical Sciences in Spain

Dr. González Viñolis, Manuel

- HULP Emergency Department Attendant
- * Degree in Medicine and Surgery from La Laguna University
- Master's Degree in Clinical Unit Management from the University of Murcia

Mr. Rubio Bolivar, Javier

- HULP Simulation Technician
- CEASEC Simulation Technician

Dr. Martínez Zarza, Ana María

- Quality and Teaching Coordinator in the HULP Emergency Department
- Graduate in Medicine and Surgery from the University of Valladolid
- PhD in Medicine and Surgery from the Autonomous University of Madrid
- Master's Degree in Medical and Clinical Management from the National University of Distance Education, Spain
- Medical Surgical Emergencies Expert
- HULP Emergency Department Attending Physician

Dr. Maroun Eid, Charbel

- Attending Emergency Physician at HULP
- Degree in Medicine and Surgery from Gallegos Rómulo University
- * Master's Degree in Cardiovascular Risk Prevention from Alcalá University

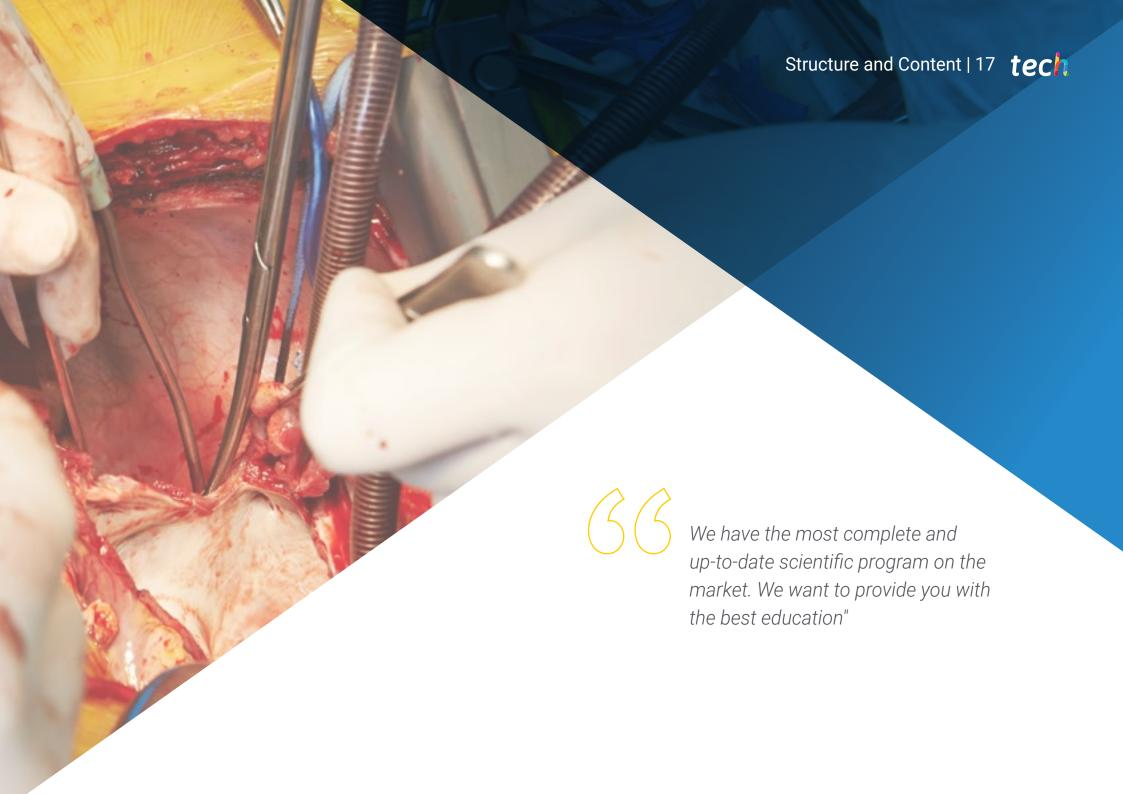
Dr. Martín Quirós, Alejandro

- HULP Emergency Department Attending Physician
- Degree in Medicine and Surgery from the University of Cadiz
- * PhD from Universidad Autónoma de Madrid within the Program in Medicine

Dr. Mayayo Alvira, Rosa

- Head of the Toxicology Unit in the HULP Emergency Department
- Degree in Medicine from Rovira i Virgili University
- * HULP Emergency Department Attending Physician





tech 18 | Structure and Content

Module 1. Current Challenges in Modern Emergency Department Management

- 1.1. Basic Advanced Concepts in Emergency Medicine
 - 1.1.1. Management Challenges in Times of Pandemics
 - 1.1.2. Quality Challenges in the Emergency Department1.1.2.1. Quality Care in the Emergency Department Indicators
 - 1.1.3. Patient Safety Challenges in the Emergency Department1.1.3.1. Clinical Safety in the Emergency Department Indicators
 - 1.1.4. Biosafety in Emergency Medicine and Emergency Care
 - 1.1.5. Integrating the Emergency Department into the Rest of the Hospital
 - 1.1.6. Emergency Services and the Problem of Gender Violence
 - 1.1.7. Clinical Research in the Emergency Department: Is It Possible?
 - 1.1.8. Teaching in the Emergency Department: Beyond Assistance
 - 1.1.9. Humanizing Management in Emergency Departments

Module 2. Donation Process in Emergency Services. Concept of End-of-Life Care in Emergency Departments

- 2.2. Concept of Donation in Emergency Departments
 - 2.2.1. Anticipated Wishes
 - 2.2.2. Order Not to Initiate CPR Maneuvers
 - 2.2.3. Pre-interview in the Emergency Department
 - 2.2.4. Emergency Coordination Transplant Team
 - 2.2.5. The Role of the Family in the Donation Process in Emergency Services





Structure and Content | 19 tech

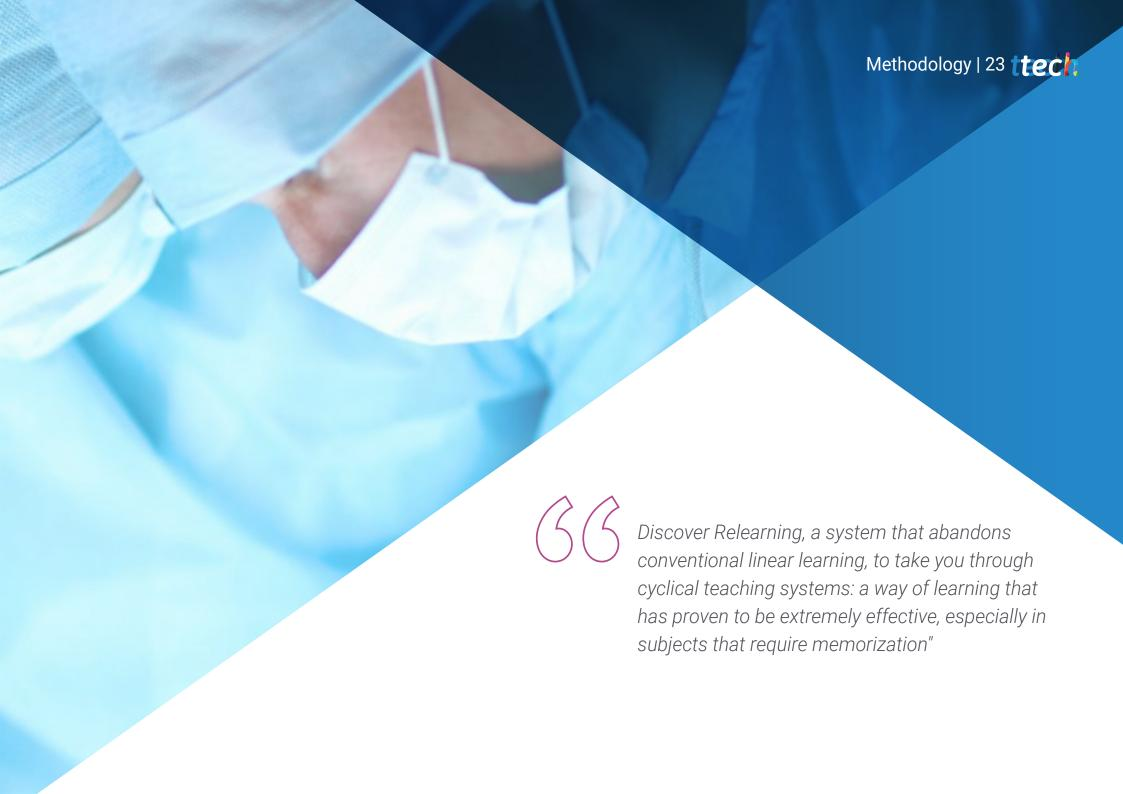
Module 3. Special Needs Patients

- 3.1. General Management
 - 3.1.1. Specific Management According to Special Needs
 - 3.1.2. Specific Protocols and Tool Use
 - 3.1.3. The Importance of Accompanying Special Needs Patients
 - 3.1.4. Health Personnel Training
 - 3.1.5. Ethical and Legal Aspects Concerning Special Needs Patients
 - 3.1.6. Complications in Management
 - 3.1.7. Integrating Special Needs Patient Associations into the Emergency Department
 - 3.1.8. The Role Family Plays in Special Needs Patients in the Emergency Department



This program will be the starting point to take your career to the next level"





tech 24 | Methodology

At TECH we use the Case Method

What should a professional do in a given situation? Throughout the program, students will face multiple simulated clinical cases, based on real patients, in which they will have to do research, establish hypotheses, and ultimately resolve the situation. There is an abundance of scientific evidence on the effectiveness of the method. Specialists learn better, faster, and more sustainably over time.

With TECH you will experience a way of learning that is shaking the foundations of traditional universities around the world.



According to Dr. Gérvas, the clinical case is the annotated presentation of a patient, or group of patients, which becomes a "case", an example or model that illustrates some peculiar clinical component, either because of its teaching power or because of its uniqueness or rarity. It is essential that the case is based on current professional life, trying to recreate the real conditions in the physician's professional practice.



Did you know that this method was developed in 1912, at Harvard, for law students? The case method consisted of presenting students with real-life, complex situations for them to make decisions and justify their decisions on how to solve them. In 1924, Harvard adopted it as a standard teaching method"

The effectiveness of the method is justified by four fundamental achievements:

- Students who follow this method not only achieve the assimilation of concepts, but also a development of their mental capacity, through exercises that evaluate real situations and the application of knowledge.
- 2. Learning is solidly translated into practical skills that allow the student to better integrate into the real world.
- 3. Ideas and concepts are understood more efficiently, given that the example situations are based on real-life.
- Students like to feel that the effort they put into their studies is worthwhile.
 This then translates into a greater interest in learning and more time dedicated to working on the course.





Relearning Methodology

At TECH we enhance the case method with the best 100% online teaching methodology available: Relearning.

This university is the first in the world to combine the study of clinical cases with a 100% online learning system based on repetition, combining a minimum of 8 different elements in each lesson, a real revolution with respect to the mere study and analysis of cases.

Professionals will learn through real cases and by resolving complex situations in simulated learning environments. These simulations are developed using state-of-the-art software to facilitate immersive learning.



Methodology | 27 tech

At the forefront of world teaching, the Relearning method has managed to improve the overall satisfaction levels of professionals who complete their studies, with respect to the quality indicators of the best online university (Columbia University).

With this methodology, more than 250,000 physicians have been trained with unprecedented success in all clinical specialties regardless of surgical load. Our pedagogical methodology is developed in a highly competitive environment, with a university student body with a strong socioeconomic profile and an average age of 43.5 years old.

Relearning will allow you to learn with less effort and better performance, involving you more in your specialization, developing a critical mindset, defending arguments, and contrasting opinions: a direct equation to success.

In our program, learning is not a linear process, but rather a spiral (learn, unlearn, forget, and re-learn). Therefore, we combine each of these elements concentrically.

The overall score obtained by TECH's learning system is 8.01, according to the highest international standards.

tech 28 | Methodology

This program offers the best educational material, prepared with professionals in mind:



Study Material

All teaching material is produced by the specialists who teach the course, specifically for the course, so that the teaching content is highly specific and precise.

These contents are then adapted in audiovisual format, to create the TECH online working method. All this, with the latest techniques that offer high-quality pieces in each and every one of the materials that are made available to the student.



Surgical Techniques and Procedures on Video

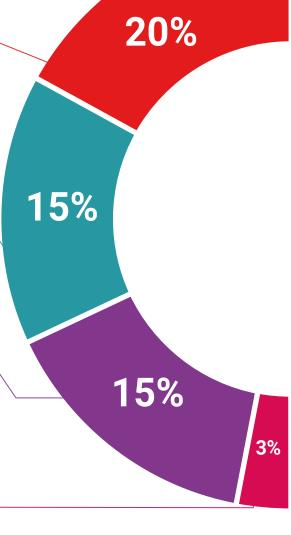
TECH introduces students to the latest techniques, the latest educational advances and to the forefront of current medical techniques. All of this in direct contact with students and explained in detail so as to aid their assimilation and understanding. And best of all, you can watch the videos as many times as you like.



Interactive Summaries

The TECH team presents the contents attractively and dynamically in multimedia lessons that include audio, videos, images, diagrams, and concept maps in order to reinforce knowledge.

This exclusive educational system for presenting multimedia content was awarded by Microsoft as a "European Success Story".





Additional Reading

Recent articles, consensus documents and international guidelines, among others. In TECH's virtual library, students will have access to everything they need to complete their course.

Expert-Led Case Studies and Case Analysis

Effective learning ought to be contextual. Therefore, TECH presents real cases in which the expert will guide students, focusing on and solving the different situations: a clear and direct way to achieve the highest degree of understanding.



Testing & Retesting

We periodically evaluate and re-evaluate students' knowledge throughout the program, through assessment and self-assessment activities and exercises, so that they can see how they are achieving their goals.



Classes

There is scientific evidence on the usefulness of learning by observing experts.

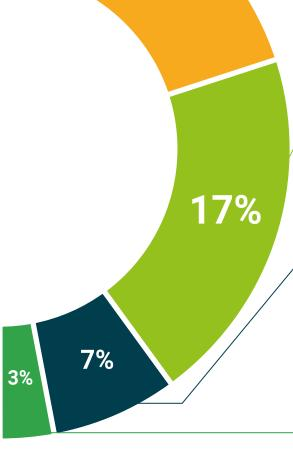
The system known as Learning from an Expert strengthens knowledge and memory, and generates confidence in future difficult decisions.



Ouick Action Guides

TECH offers the most relevant contents of the course in the form of worksheets or quick action guides. A synthetic, practical, and effective way to help students progress in their learning.









tech 30 | Certificate

This program will allow you to obtain your **Postgraduate Diploma in Special Patients and Organ Donation in Emergency Services** endorsed by **TECH Global University**, the world's largest online university.

TECH Global University is an official European University publicly recognized by the Government of Andorra (*official bulletin*). Andorra is part of the European Higher Education Area (EHEA) since 2003. The EHEA is an initiative promoted by the European Union that aims to organize the international training framework and harmonize the higher education systems of the member countries of this space. The project promotes common values, the implementation of collaborative tools and strengthening its quality assurance mechanisms to enhance collaboration and mobility among students, researchers and academics.

This **TECH Global University** title is a European program of continuing education and professional updating that guarantees the acquisition of competencies in its area of knowledge, providing a high curricular value to the student who completes the program.

Title: Postgraduate Diploma in Special Patients and Organ Donation in Emergency Services

Modality: online

Duration: 6 months

Credits: 6 ECTS



Mr./Ms. _____, with identification document _____ has successfully passed and obtained the title of:

Postgraduate Diploma in Special Patients and Organ Donation in Emergency Services

This is a program of 450 hours of duration equivalent to 6 ECTS, with a start date of dd/mm/yyyy and an end date of dd/mm/yyyy.

TECH Global University is a university officially recognized by the Government of Andorra on the 31st of January of 2024, which belongs to the European Higher Education Area (EHEA).

In Andorra la Vella, on the 28th of February of 2024



^{*}Apostille Convention. In the event that the student wishes to have their paper diploma issued with an apostille, TECH Global University will make the necessary arrangements to obtain it, at an additional cost.

health

guarantee

technology

technology

Postgraduate Diploma

Special Patients and Organ Donation in Emergency Services

- » Modality: online
- » Duration: 6 months
- » Certificate: TECH Global University
- » Credits: 6 ECTS
- » Schedule: at your own pace
- » Exams: online

