Postgraduate Diploma Pathologies and Respiratory Rehabilitation for Physicians



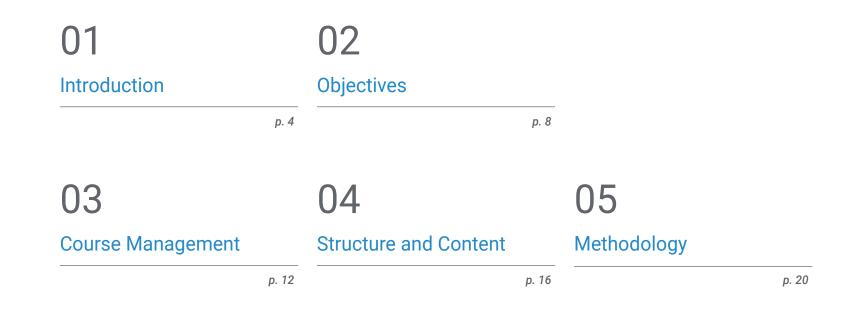


# **Postgraduate Diploma** Pathologies and Respiratory Rehabilitation for Physicians

- » Modality: online
- » Duration: 6 months
- » Certificate: TECH Technological University
- » Dedication: 16h/week
- » Schedule: at your own pace
- » Exams: online

Website: www.techtitute.com/in/medicine/postgraduate-diploma/postgraduate-diploma-pathologies-respiratory-rehabilitation-physicians

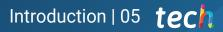
# Index



06 Certificate

# 01 Introduction

Respiratory rehabilitation allows physicians to approach the different pulmonary pathologies with the most innovative techniques, providing great benefits to patients. That is why obtaining in-depth understanding in this field allows them to carry out their work with more confidence in complex situations. With this preparatory program, TECH aims to improve the training of our students, thanks to the involvement of a team of experts in the field.



GG

Educating physicians in respiratory rehabilitation will improve the health of patients with pulmonary disorders"

# tech 06 | Introduction

Respiratory rehabilitation allows for the management and maintenance of the health of people with chronic respiratory disease, either because they remain symptomatic or because they continue to have diminished function despite medical treatment. Therefore, specialization in this field is essential, as it can be a fundamental and necessary complement to improve patients' health.

Respiratory physiotherapy techniques focus on the pathophysiology of the respiratory system, both medical and surgical, requiring a demanding knowledge of the respiratory system and the existing techniques for its treatment, healing and stabilization. It is considered one of the therapeutic pillars in the management of patients with lung diseases, whether obstructive or restrictive, chronic or acute.

Furthermore, it must be taken into account that the increase in the incidence of the respiratory pathologies shown in this Postgraduate Diploma has a considerable impact on the quality of life of the patients who suffer from them, which is why it is so important to study them. Likewise, this incidence also affects health systems, with a high social and economic cost in terms of days of hospitalization, sick leave and early death.

The Postgraduate Diploma has been designed teaching staff who specialize in Respiratory Physiotherapy, who contribute both their practical experience from their day-to-day work in practice, as well as their extensive experience in teaching at a national and international level. In addition, it has the advantage of being a 100% online training, so the student can decide from where to study and at what time. This way, you will be able to flexibly self-direct your study hours. This **Postgraduate Diploma in Pathologies and Respiratory Rehabilitation for Physicians** contains the most complete and up-to-date scientific program on the market. The most important features of the program include:

- Clinical cases presented by experts in Respiratory Physiotherapy.
- The graphic, schematic, and eminently practical contents with which they are created provide scientific and practical information on the disciplines that are essential for professional practice.
- \* The presentation of practical workshops on procedures and techniques.
- An algorithm-based interactive learning system for decision-making in the clinical situations presented throughout the course.
- Action protocols and clinical practice guidelines, which cover the most important and latest developments in this specialist area.
- Theoretical lessons, questions to the expert, debate forums on controversial topics, and individual reflection assignments.
- Special emphasis on test-based medicine and research methodologies.
- Content that is accessible from any fixed or portable device with an Internet connection.

This program is the best investment you can make when studying a specialist course to update your knowledge in Respiratory Physiotherapy"

## Introduction | 07 tech

Join our community of students and learn about the main developments in respiratory rehabilitation so that you can more confidently care for your patients"

The teaching staff includes a team of prestigious urologists, who bring their experience to this training program, as well as renowned specialists from leading scientific societies.

The multimedia content, developed with the latest educational technology, will provide the professional with situated and contextual learning, i.e., a simulated environment that will provide an immersive training experience designed to train for real-life situations.

This program is designed around Problem Based Learning, whereby the physician must try to solve the different professional practice situations that arise during the academic year. For this reason, you will be assisted by an innovative, interactive video system created by renowned and experienced experts in respiratory rehabilitation who also have extensive teaching experience. This 100% online Postgraduate Certificate will allow you to study from anywhere in the world. All you need is a computer or mobile device with an internet connection

Our innovative teaching methodology will allow you to study as if you were dealing with real cases, and therefore increasing your training

# 02 **Objectives**

The **Postgraduate Diploma in Pathologies and Respiratory Rehabilitation for Physicians** is aimed at facilitating the medical professional's performance with the latest advances and most innovative treatments in the sector. Its objective is to take you through an educational course that will allow you to acquire the most updated knowledge for the most advanced and competitive praxis in this field.

111111

66

With a real practical objective, this course will allow you to achieve your training goals by boosting your CV to a higher level of excellence"

# tech 10 | Objectives



## **General Objectives**

- Promote specialist knowledge of respiratory physiotherapy
- Gain knowledge of how to manage physiotherapy in different patients with respiratory pathologies
- Have knowledge of the pathophysiology and advanced exploration of the respiratory system
- Execute, direct and coordinate the Respiratory Physiotherapy intervention plan for each patient



## Specific Objectives

### Module 1.

- Gain in-depth knowledge of obstructive respiratory pathology
- Develop the capacity for a correct diagnosis
- Manage respiratory techniques

### Module 2.

- Gain in-depth knowledge of the physiopathological characteristics for its correct exploration
- Apply the most effective treatment for restrictive pathologies
- Better understand the difference between all restrictive pathologies and their therapeutic approach

### Module 3.

- In-depth study of the causes of COPD
- Managing COPD pathology
- Use the different techniques for a correct assessment
- Manage the different respiratory trainings
- In-depth knowledge of the different rehabilitation programs for respiratory diseases

# Objectives | 11 tech





Highly specialized objectives in a training course created to train the best professionals in Respiratory Physiotherapy"

# 03 Course Management

The materials in the course have been created by a team of leading professionals in Respiratory Physiotherapy, who work in the main reference hospitals, bringing to the program the experience they have gained in their jobs throughout their careers.

GG

The best professionals in this area have joined forces to offer you the most specialized and up-todate knowledge in the field"

# tech 14 | Course Management

## Management



## García Coronado, Luis Pablo

- Physiotherapist at La Paz University Hospital
- \* Supervisor of the Physiotherapy Department at La Paz University Hospital.
- Specialist in sports Physiotherapy, Re-training, electrotherapy, Pilates and Therapeutic exercise.
- Director at Fisioespaña C. B.
- Director at Fisioganas S.L.
- Director at Pilates Wellness & Beauty S.L.

## Course Management | 15 tech

## Teachers

### Dr. Macías Gaspar María José

- Physiotherapist at Beata Maria Ana Hospital since 20216. Physiotherapy in hospitalized patients, neurological patients and patients with surgeries and traumatic injuries. Internship tutor for students of the European University.
- Physiotherapist at La Paz University Hospital since 2018.
- Physiotherapy in Pediatrics: On the ward, in rooms, in neonates and ICU, Physiotherapy in patients hospitalized in ICU, AER, patients with surgeries and traumatic injuries, and patients with traumatologic injuries.
- Diploma in Physiotherapy with specialization in Pediatric Physical Therapy and Manual Therapy in Traumatology and Orthopedics.
- Master's Degree in Pediatric Physiotherapy at CEU San Pablo in Madrid
- Master's Degree in Osteopathy at the D. François Ricard School of Osteopathy in Madrid
- Teaching, assistance and management functions. Clinical reasoning adapted to each individual.
- Expert in Respiratory and Cardiac Physiotherapy.

### Álvarez Gonzalo, Verónica

- Physiotherapist at La Paz University Hospital. Children's Hospital. In the field of Pediatric Rehabilitation.
- Diploma in Physiotherapy. Pontific University Comillas, Madrid.
- Guadarrama Hospital (Health of the Community of Madrid). Neurorehabilitation in medium-stay patients.
- El Vellón Balompié Football Club. Sports physiotherapy.
- Physiotherapy and Rehabilitation (FISIONORTE)

### Peroy Badal, Renata

- Physiotherapist in charge of Respiratory Rehabilitation for COPD patients. Virgen de la Torre hospital.
- Respiratory physiotherapy in critical patients admitted to the ICU and in pre- and postoperative patients undergoing abdominal surgery discharged from the inpatient unit.
- Respiratory physiotherapy in adult and pediatric patients with spinal cord injuries and different neuromuscular pathologies associated with respiratory disorders
- Degree in Physiotherapy: 1996-1999 Gimbernat University School of Nursing and Physiotherapy (Autonomous University of Barcelona)
- Graduate in Physiotherapy: 2013-2014 Complutense University of Madrid with the dissertation "Health Education in Respiratory Rehabilitation in COPD in primary care".
- Official Master's Degree in Respiratory and Cardiac Physiotherapy: 2015-2016. ONCE University School of Physiotherapy (Complutense University of Madrid)
- D.U EN KINESITHERAPIE RESPIRATORIE ET CARDIOVASCULAIRE: 2007-2008. Université Claude Bernard-Iyon with the article "Education before upper abdominal surgery: patient-physiotherapist co-construction of a therapy booklet".

# 04 Structure and Content

The structure of the syllabus has been designed by a team of professionals who understand the implications of medical training in the approach to patient care, who are aware of the relevance of current training and are committed to quality teaching through new educational technologies.

Structure and Content | 17 tech

A very complete syllabus that will take you gradually through each and every one of the lessons that the Respiratory Physiotherapy professional needs. With an added bonus: the commitment to excellence that characterizes us"

# tech 18 | Structure and Content

### Module 1. Obstructive Pathologies

- 1.1. Introduction to Obstructive Respiratory Pathology
  - 1.1.1. Theoretical Framework
  - 1.1.2. Clinical Characteristics
- 1.2. Chronic Bronchitis
  - 1.2.1. Concept. Phenotype Pathophysiological Manifestations
  - 1.2.2. Exploration
  - 1.2.3. Treatment
- 1.3. Emphysema
  - 1.3.1. Concept. Phenotype Pathophysiological Characteristics
  - 1.3.2. Exploration
  - 1.3.3. Treatment
- 1.4. Atelectasis
  - 1.4.1. Pathophysiological Characteristics
  - 1.4.2. Exploration
  - 1.4.3. Treatment
- 1.5. Bronchiectasis
  - 1.5.1. Pathophysiological Manifestations
  - 1.5.2. Exploration
  - 1.5.3. Treatment
- 1.6. Bronquial Asthma.
  - 1.6.1. Pathophysiological Characteristics
  - 1.6.2. Differential Diagnosis
  - 1.6.3. Asthmatic Crisis and Self-Management
  - 1.6.4. Exploration and Treatment
- 1.7. Cystic Fibrosis
  - 1.7.1. Clinical Characteristics
  - 1.7.2. Exploration
  - 1.7.3. Treatment
- 1.8. Aging of the Respiratory System Biological Changes in Aging and Their Consequences
- 1.9. Treatment of Chronic Patients and Flare-ups

## Module 2. Obstructive Pathology

- 2.1. Introduction to Obstructive Pathology
  - 2.1.1. Theoretical Framework
  - 2.1.2. Clinical Characteristics
- 2.2. Alterations of the Thoracic Cage
  - 2.2.1. Chest Morphology
  - 2.2.2. Respiratory Pattern and Thoracic-Abdominal Movement
  - 2.2.3. Types of Alterations
- 2.3. Diaphragm and Respiratory Muscles Diseases
  - 2.3.1. Pathophysiological Characteristics
  - 2.3.2. Exploration
  - 2.3.3. Treatment
- 2.4. Pleural Effusion
  - 2.4.1. Pathophysiological Manifestations
  - 2.4.2. Exploration
  - 2.4.3. Treatment
- 2.5. Pneumothorax
  - 2.5.1. Clinical Characteristics
  - 2.5.2. Exploration
  - 2.5.3. Treatment
- 2.6. Diffuse Infectious Diseases (Tuberculosis, Abscess, Pneumonia)
  - 2.6.1. Clinical Characteristics
  - 2.6.2. Exploration
  - 2.6.3. Treatment
- 2.7. Idiopathic Pulmonary Fibrosis
  - 2.7.1. Pathophysiological Characteristics
  - 2.7.2. Exploration
  - 2.7.3. Treatment

## Structure and Content | 19 tech

- 2.8. Sarcoidosis and Pneumoconiosis
  - 2.8.1. Pathophysiological Manifestations
  - 2.8.2. Exploration
  - 2.8.3. Treatment
- 2.9. Neuromuscular Diseases
  - 2.9.1. Clinical Characteristics
  - 2.9.2. Exploration
  - 2.9.3. Treatment

# **Module 3.** Pathophysiological Consequences of COPD Pulmonary Restriction and Respiratory Rehabilitation


- 3.1. Prevalence of COPD and Chronic Respiratory Diseases
  - 3.1.1. Prevalence of COPD in Spain
  - 3.1.2. Prevalence of COPD Globally
- 3.2. COPD
  - 3.2.1. COPD Definition
  - 3.2.2. COPD Treatment
- 3.3. Respiratory Rehabilitation
  - 3.3.1. Definition of Respiratory Rehabilitation
  - 3.3.2. Components of Respiratory Rehabilitation
- 3.4. Assessment of the Respiratory Patient Before, During and After Respiratory Rehabilitation
  - 3.4.1. Dyspnea Evaluation
  - 3.4.2. Assessment of Exercise Tolerance
  - 3.4.3. Assessment of Respiratory Muscle Strength
- 3.5. Exercise Training
  - 3.5.1. Overload
  - 3.5.2. Specificity
  - 3.5.3. Adaptation

- 3.6. Aerobic Training
  - 3.6.1. Parts of the Aerobic Training Session
  - 3.6.2. The Fiit Principle
  - 3.6.3. How Training Should be Conducted
- 3.7. Muscle Strengthening
  - 3.7.1. Assessment of Peripheral Musculature
  - 3.7.2. How Training Should be Conducted
- 3.8. Respiratory Muscle Training
  - 3.8.1. Devices for Strengthening the Respiratory Musculature
  - 3.8.2. How Training Should be Conducted
- 3.9. Physical Activity
  - 3.9.1. Physical Exercise Evaluation
  - 3.9.2. Physical Activity Adherence
- 3.10. Respiratory Rehabilitation Programs in Respiratory Diseases other than COPD
  - 3.10.1. Programs in Pulmonary Fibrosis
  - 3.10.2. Bronchiectasis Programs

# 05 **Methodology**

This training program provides you with a different way of learning. Our methodology uses a cyclical learning approach: *Re-learning*.

This teaching system is used in the most prestigious medical schools in the world, and major publications such as the **New England Journal of Medicine** have considered it to be one of the most effective.



Discover Re-learning, a system that abandons conventional linear learning, to take you through cyclical teaching systems: a way of learning that has proven to be extremely effective, especially in subjects that require memorization"

## tech 22 | Methodology

## At TECH we use the Case Method

In a given situation, what would you do? Throughout the program, you will be presented with multiple simulated clinical cases based on real patients, where you will have to investigate, establish hypotheses and, finally, resolve the situation. There is abundant scientific evidence on the effectiveness of the method. Specialists learn better, faster, and more sustainably over time.

With TECH you can experience a way of learning that is shaking the foundations of traditional universities around the world



According to Dr. Gérvas, the clinical case is the annotated presentation of a patient, or group of patients, which becomes a "case", an example or model that illustrates some peculiar clinical component, either because of its teaching potential or because of its uniqueness or rarity. It is essential that the case is based on current professional life, trying to recreate the real conditions in professional medical practice.

Did you know that this method was developed in 1912 at Harvard for law students? The case method consisted of presenting students with real-life, complex situations for them to make decisions and justify their decisions on how to solve them. In 1924, Harvard adopted it as a standard teaching method"

The effectiveness of the method is justified by four fundamental achievements:

1. Students who follow this method not only grasp concepts, but also develop their mental capacity by evaluating real situations and applying their knowledge.

2. The learning process has a clear focus on practical skills that allow the student to better integrate into the real world.

3. Ideas and concepts are understood more efficiently, given that the example situations are based on real-life.

 Students like to feel that the effort they put into their studies is worthwhile. This then translates into a greater interest in learning and more time dedicated to working on the course.



# tech 24 | Methodology

## **Re-learning Methodology**

At TECH we enhance the Harvard case method with the best 100% online teaching methodology available: Re-learning.

Our University is the first in the world to combine the study of clinical cases with a 100% online learning system based on repetition, combining a minimum of 8 different elements in each lesson, which represent a real revolution with respect to simply studying and analyzing cases.

The physician will learn through real cases and by solving complex situations in simulated learning environments. These simulations are developed using state-of-theart software to facilitate immersive learning



## Methodology | 25 tech

At the forefront of world teaching, the Re-learning method has managed to improve the overall satisfaction levels of professionals who complete their studies, with respect to the quality indicators of the best Spanish-speaking online university (Columbia University).

With this methodology we have trained more than 250,000 physicians with unprecedented success, in all clinical specialties regardless of the surgical load. All this in a highly demanding environment, where the students have a strong socioeconomic profile and an average age of 43.5 years.

Re-learning will allow you to learn with less effort and better performance, involving you more in your specialization, developing a critical mindset, defending arguments, and contrasting opinions: a direct equation to success

In our program, learning is not a linear process, but rather a spiral (we learn, unlearn, forget, and re-learn). Therefore, we combine each of these elements concentrically.

The overall score obtained by our learning system is 8.01, according to the highest international standards.



# tech 26 | Methodology

In this program you will have access to the best educational material, prepared with you in mind:



#### **Study Material**

All the teaching materials are specifically created for the course, by specialists who teach on the course, so that the teaching content is highly specific and precise.

This content is then adapted in an audiovisual format that will create our way of working online, with the latest techniques that allow us to offer you high quality in all of the material that we provide you with.

20%

15%

3%

15%



#### Latest Techniques and Procedures on Video

We introduce you to the latest techniques, to the latest educational advances, to the forefront of current medical techniques. All this, in first person, with the maximum rigor, explained and detailed for your assimilation and understanding. And best of all, you can watch them as many times as you want.



#### **Interactive Summaries**

We present the contents attractively and dynamically in multimedia lessons that include audio, videos, images, diagrams, and concept maps in order to reinforce knowledge.

This unique multimedia content presentation training system was awarded by Microsoft as a "European Success Story".



#### Additional Reading

Recent articles, consensus documents, international guides. in our virtual library you will have access to everything you need to complete your training.

## Methodology | 27 tech



#### **Expert-Led Case Studies and Case Analysis**

Effective learning ought to be contextual. Therefore, we will present you with real case developments in which the expert will guide you through focusing on and solving the different situations: a clear and direct way to achieve the highest degree of understanding.

20%

7%

3%

17%



#### **Testing & Re-Testing**

We periodically evaluate and re-evaluate your knowledge throughout the program, through assessment and self-assessment activities and exercises: so that you can see how you are achieving your goals.



#### Classes

There is scientific evidence suggesting that observing third-party experts can be useful.

Learning from an expert strengthens knowledge and memory and generates confidence in our future difficult decisions.



#### Quick Action Guides

We offer you the most relevant contents of the course in the form of worksheets or quick action guides. A synthetic, practical, and effective way to help you progress in your learning.

# 06 **Certificate**

The Postgraduate Diploma in Pathologies and Respiratory Rehabilitation for Physiciansguarantees, in addition to the most rigorous and up-to-date training, access to a Postgraduate Diploma issued by **TECH Technological University**.



5 Successfully cor and receive your

Successfully complete this specialization and receive your university qualification without travel or laborious paperwork"

# tech 30 | Certificate

This **Postgraduate Diploma in Pathologies and Respiratory Rehabilitation for Physicians** contains the most complete and up-to-date scientific program on the market.

After the student has passed the evaluations, they will receive their corresponding **Postgraduate Diploma** issued by **TECH Technological University** via tracked delivery\*.

The certificate issued by **TECH Technological University** will specify the qualification obtained through the Postgraduate Diploma, and meets the requirements commonly demanded by labor exchanges, competitive examinations, and professional career evaluation committees.

Title: Postgraduate Diploma in Pathologies and Respiratory Rehabilitation for Physicians

Official Number of Hours: 450



\*Apostille Convention. In the event that the student wishes to have their paper certificate issued with an apostille, TECH EDUCATION will make the necessary arrangements to obtain it, at an additional cost.

technological university Postgraduate Diploma Pathologies and Respiratory Rehabilitation for Physicians » Modality: online » Duration: 6 months » Certificate: TECH Technological University » Dedication: 16h/week » Schedule: at your own pace

» Exams: online

Postgraduate Diploma Pathologies and Respiratory Rehabilitation for Physicians

