



New Developments in Hemorrhagic Disorders from Physiology to Treatment

» Modality: online

» Duration: 6 months

» Certificate: TECH Global University

» Credits: 20 ECTS

» Schedule: at your own pace

» Exams: online

We bsite: www.techtitute.com/us/medicine/postgraduate-diploma/posgraduate-diploma-new-developments-hemorrahagic-disorders-physiology-treatment with the contract of the cont

# Index

02 Introduction Objectives p. 4 p. 8 05 03 **Structure and Content** Methodology **Course Management** p. 18 p. 24 p. 12 06 Certificate

p. 32





### tech 06 | Introduction

Scientific medical advances in the last 10 years have made it easier to change the notion that hematology is confined to mere hematometry, so this teaching program aims to focus the professional development of specialists in the many areas of the specialty (hematologic oncology, genetics, immunotherapy, cardiovascular risks, blood transfusions, bone marrow transplants, anticoagulants, anemias, artificial blood .... ) so that excellent care is provided to hematology patients based on access to the most recent and innovative medical advances.

At present, the specialty of hematology is a pioneer in innovation in diagnosis and treatment and it should be noted that hematologists are leaders in the clinical application of immunotherapy in the fight against the different blood cancers.

Different scientific societies around the world that deal with this specialty strive to rapidly incorporate the results of biomedical research into clinical practice, especially the treatment of hematological malignancies (blood cancers), but also iron deficiency and anemias, the administration of direct-acting oral anticoagulants-DOACs, bone marrow transplants and, in the long-term, research focused on obtaining artificial blood, with the ultimate aim of ensuring that healthcare managers include these techniques in the services provided by national healthcare systems as soon as possible.

This Postgraduate Diploma in New Developments in Hemorrhagic Disorders from Physiology to Treatment endorses the latest advances in research and the highest scientific evidence, with a robust and didactic format program that positions it as a teaching product of the highest scientific rigor at international level, aimed at health professionals who in their daily clinical practice face a the care of patients or populations with hemorrhagic diseases. In addition, the program is based on a multidisciplinary approach to its subjects, which allows training and professional development in different areas.

The teaching resources of this program have been designed by experts and specialists in hematology, including a series of masterclasses given by a world leading expert in the area, which guarantees that the physician will find up-to-date and rigorous information in the content. It should also be noted that, as this is an online program, it will not be necessary to attend classes in person or to travel to an educational center, as it can be carried out with a device with an Internet connection.

This Postgraduate Diploma in New Developments in Hemorrhagic Disorders from Physiology to Treatment contains the most complete and up-to-date scientific program on the market. The most important features of the program include:

- Clinical symptoms cases presented by experts in hematology.
- The graphic, schematic, and eminently practical contents with which they are created provide scientific and practical information on the disciplines that are essential for professional.
- Diagnostictherapeutic developments on assessment, diagnosis, and treatment in hematology patients..
- Practical exercises where the self-assessment process can be carried out to improve learning.
- The Iconography of clinical and diagnostic imaging tests.
- An algorithm-based interactive learning system for decision-making in the clinical situations presented throughout the course..
- With special emphasis on evidence-based medicine and research methodologies in hematology.
- Theoretical lessons, questions to the expert, debate forums on controversial topics, and individual reflection assignments.
- Content that is accessible from any, fixed or portable device with an Internet connection..



With the Postgraduate Diploma in New Developments in Hemorrhagic Disorders from Physiology to Treatment you have the opportunity to update your knowledge in a comfortable way"

### Introduction | 07 tech



This training may be the best investment you can make in the selection of a refresher program for two reasons: in addition to updating your knowledge in New Developments in Hemorrhagic Disorders from Physiology to Treatment, you will obtain a Postgraduate Diploma from TECH Global University"

The teaching body is made up of respected and renowned professionals with extensive experience in healthcare, teaching, and research, who have work in many countries where these diseases are prevalent.

The methodological design of this Postgraduate Diploma, developed by a multidisciplinary team of e-learning experts, integrates the latest advances in educational technology for the creation of numerous multimedia educational tools allow the professional, based primarily on the problem-based learning method, to address real problems in their daily clinical practice, which will allow them to advance by acquiring knowledge and developing skills that will impact their future professional work.

It should be noted in this Postgraduate Diploma that each of the contents generated, as well as the videos, self-evaluations, clinical cases and exams, have been thoroughly reviewed, updated, and integrated by the team of experts that make up the faculty, to ensure that the learning process is orderly and instructive in order to achieve the program's objectives.

This Postgraduate Diploma offers training in simulated environments, which provides an immersive learning experience designed to train for real-life situations.

It includes clinical cases to bring the program's degree as close as possible to the reality of care in medicine.







### tech 10 | Objectives



### **General Objectives**

 Update the specialist's knowledge through the latest scientific evidence in the diagnosis and treatment of hematological diseases, in order to develop measures to prevent, diagnose, treat, and rehabilitate hematological diseases, with a multidisciplinary and integrative approach that supports medical care with the highest quality standards for managing and monitoring hematology patients..



Don't miss the opportunity and get up to date on advances in hemorrhagic disorders to incorporate them into your daily medical practice"







### **Specific Objectives**

- Provide students with advanced, in-depth, up-to-date, and multidisciplinary information that allows them to comprehensively approach the hematological health/disease process, ensuring proper treatment and the use of all appropriate therapeutic procedures.
- Provide training and practical/theoretical improvement that will ensure a reliable clinical diagnosis supported by the efficient use of diagnostic methods.
- Explain the complex pathophysiologic and etiopathogenic interrelationships in the mechanisms of hematologic disease onset.
- Emphasize the role of the rational use of diagnostic technologies when studying these patients.
- Describe the most important elements of the absorption, transportation, distribution, metabolism, and excretion of drugs used to treat these diseases.
- Address, in detail and depth, the most up-to-date scientific evidence on the mechanisms of action, adverse effects, dosage, and use of drugs to treat these diseases.
- Explain the pathophysiological and pathogenic interrelationships between each of these diseases in morbidity and mortality.
- Discuss the importance of a comprehensive and integrated care approach among all specialties involved in caring for these patients.
- An in-depth look at the most innovative and developing alternatives offered when caring for these patients.





#### **International Guest Director**

Dr. Joseph Hai Oved is a pediatric hemato-oncology specialist at Memorial Sloane Kettering Cancer Center, considered one of the best cancer centers in the world. His work focuses on stem cell and bone marrow transplantation, as well as cell therapies, to treat non-cancerous diseases. His work in the field of transplantation to patients with difficult-to-treat immune dysfunctions or inherited immune deficiencies, as well as those with bone marrow failure syndromes, is particularly noteworthy.

His research is prolific in the hemato-oncology area, seeking new ways to personalize transplantation to achieve a precise cure with minimal side effects. He has studied in depth the effects of the different techniques used to manipulate donated stem cells, extracting or adding specific cells of interest. He has also analyzed how exposure to different conditioning agents (chemotherapies or other drugs used to prepare the body for transplantation) affect outcomes. His work has advanced the identification of biomarkers to more accurately predict transplant outcomes.

Joseph is a member of several national and international groups in bone marrow transplantation, hematology and immunology. He serves on committees of many of these organizations, where they discuss potential future therapies, clinical trials and efforts to further advance the field of pediatric transplantation and cellular therapies worldwide.

All his scientific contribution places him as a reference in his field, receiving several awards. These include two fellowships awarded by the Howard Hughes Medical Institute, one of the largest privately funded organizations for biological and medical research in the United States. He also received a fellowship in immunology from the Weizmann Institute of Science, considered one of the most advanced multidisciplinary research institutions in the world.




### Dr. Hai Oved, Joseph

- · Pediatrician specialized in hemato-oncology at the MSK Cancer Center New York
- · Member of the Scientific Advisory Board of Emendo Biotherapeutics.
- · Managing Partner of New World Health, LLC
- · Observer on the board of BioTrace Medical Inc.
- · Pediatrician specializing in hemato-oncology at Children's Hospital of Philadelphia
- M.D. from NYU School of Medicine
- · Fellowship in pediatric hemato-oncology at Children's Hospital of Philadelphia
- · Residency in Pediatrics at New York Presbyterian Weill Cornell Medical College



### tech 16 | Course Management

#### **Guest Director**



### Dr. Joaquín Martínez-López

- Head of the Hematology Department at the 12 de Octubre Hospital, Madrid.
- PhD in Medicine from the Complutense University of Madrid.
- Hematology Medical Specialist
- Director of the translational research group and the early clinical trials unit in hematology at 12 de Octubre Hospital.
- 140 publications in international scientific journals.
- President of AltumSequencing.

#### **Professors**

#### Dr. Carreño Gómez-Tarragona, Gonzalo

- \* Specialist physician at the 12 de Octubre University Hospital.
- Degree in Medicine. Autonomous University of Madrid. 2013.
- TECH Master's Degree in Hematopoietic Transplantation. University of Valencia. 2019
- Cytology Course in Myelodysplasia. Del Mar Hospital. 2017.
- Teaching collaborator for the following subjects: Hematology and Hemotherapy,
  Degree of Medicine (Complutense University of Madrid); and Advances in Vascular
  Function, Degree of Medicine (Autonomous University of Madrid).
- Participation in the Clinical Research Ethics Committee at the 12 de Octubre University Hospital. 2019.
- Participation in national and international conferences.
- Distinction as Best Scientific Communication. VII National Research Conference for Undergraduate Students in Health Sciences. Complutense University of Madrid. 2013

#### Dr. Sánchez Pina, José María

- Attending Physician in the area of hospitalization and hematopoietic transplantation. Member of the cell therapy group. Since 2017
- Degree in Medicine. University of Alcalá. 2006-2012
- TECH Master's Degree in Hematopoietic Transplantation, 4th edition, University of Valencia
- Resident intern of Hematology and Hemotherapy at 12 de Octubre University Hospital in Madrid. 2013-2017
- Teaching collaborator in the TECH Master's Degree in Translational Medicine. The Complutense University of Madrid; and TECH Master's Degree in Organ and Tissue Transplants. European University of Madrid



### Course Management | 17 tech

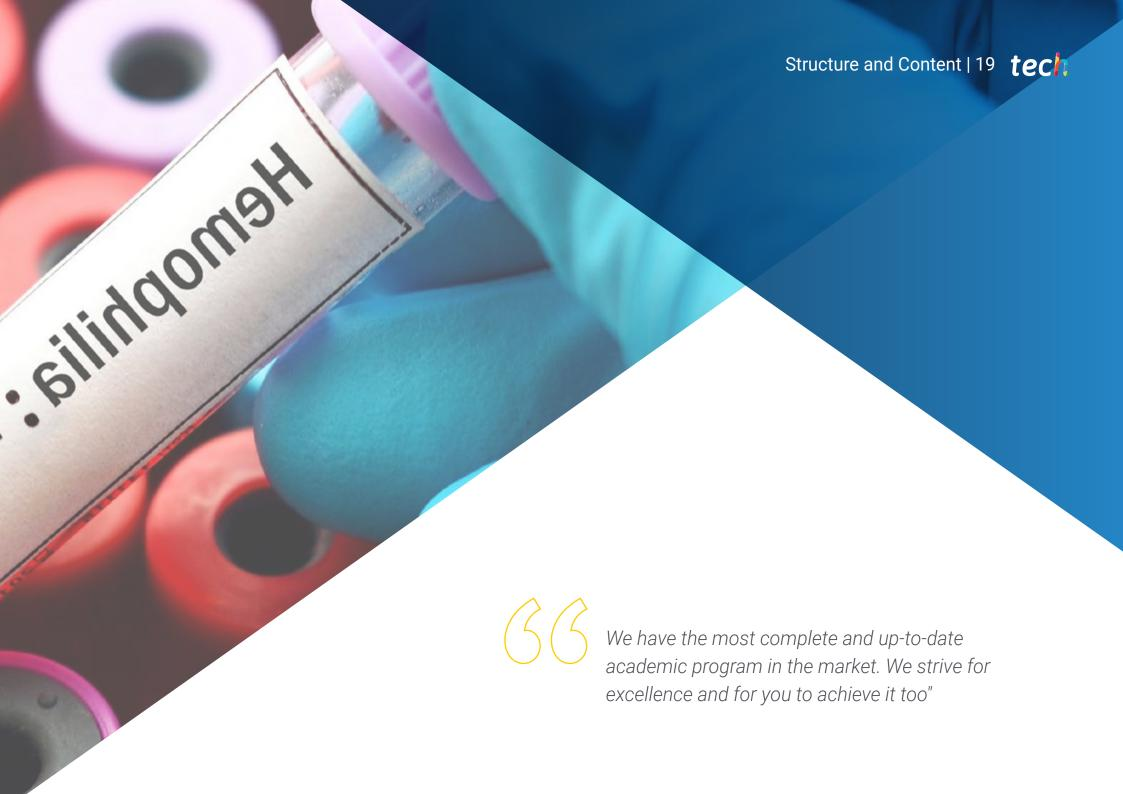
#### Dr. Rodríguez Rodríguez, Mario

- Specialist in Thrombophilia and Hemostasis consultation and in basic and special coagulation laboratory at the 12 de Octubre University Hospital. Since June 2017
- Graduate in Medicine and Surgery from the Complutense University of Madrid.
   Class of 2006 2012
- Hematology on-call duty as an attending physician (FEA). Since June 2017.
- Resident Medical Intern in Hematology and Hemotherapy at the 12 de Octubre University Hospital (21/05/2013 21/05/2017)
- Participation in quality work for ENAC accreditation in the coagulation laboratory at the 12 de Octubre University Hospital
- \* Usability study/evaluation of the cobas t711 coagulometer, Roche Diagnostics
- Participation in the following publications: "Evaluation of The MD Anderson Tumor Score for Diffuse Large B-cell Lymphomain the Rituximab Era", "Clinical course and risk factors for mortality from COVID-19 inpatients with haematological malignancies" and "Thrombosis and antiphospholipid antibodies in patients with SARS-COV-2 infection (COVID-19)", among others

#### Dr. Paciello Coronel, María Liz

- Specialist in Hematology and Hemotherapy. 12 de Octubre University Hospital. Since 2008
- Graduate in Medicine and Surgery. National University of Asunción, Paraguay
- Collaborator in clinical trials as principal investigator and sub-investigator





### tech 20 | Structure and Content

#### Module 1. Current Events in Hemostasis Physiology

- 1.1. Update on the Biopathology of Hemostasis Types:
  - 1.1.1. Primary Hemostasis.
  - 1.1.2. Secondary Hemostasis.
- 1.2. Advances in Vascular Endothelium Biology and Functions:
  - 1.2.1. Vascular Endothelium Biology.
  - 1.2.2. Vascular Endothelium Functions.
  - 1.2.3. Main Vascular Endothelial Mediators.
  - 1.2.4. Endothelial Dysfunction.
- 1.3. Platelets and their Role in Coagulation: Recent Discoveries:
  - 1.3.1. Platelet Formation.
  - 1.3.2. Platelet Functions and Mediators.
  - 1.3.3. Platelets in Hemostasis.
- 1.4. Plasma Factors and the Coagulation Cascade: From Research to the Clinic.
  - 1.4.1. Synthesis and Structure of Coagulation Factors.
  - 1.4.2. Functions of Plasma Coagulation Factors in the Coagulation Cascade.
  - 1.4.3. Coagulation Factor Deficiency.
- 1.5. Cofactors Necessary for Blood Coagulation:
  - 1.5.1. Vitamin K and Coagulation.
  - 1.5.2. Prekallikrein.
  - 1.3.3. High Molecular Weight Cininogen.
  - 1.4.4. Von Willebrand Factor.
- 1.6. Physiological Inhibitors of Coagulation:
  - 1.6.1. Antithrombin.
  - 1.6.2. Protein C-Protein S System.
  - 1.6.3. Antitrypsins.
  - 1.6.4. Antiplasmins.
  - 1.6.5. Other Coagulation Inhibitor Proteins.
- 1.7. Current Events in Pregnancy and Hemostasis:
  - 1.7.1. Hemostasis Changes during Pregnancy.
  - 1.7.2. Fibrinolysis Changes during Pregnancy.





### Structure and Content | 21 tech

- 1.8. New Developments in Hemostasis in Hepatic Insufficiency and Renal Insufficiency:
  - 1.8.1. Acute Hepatic Insufficiency and Hemostatic Disorders.
  - 1.8.2. Chronic Hepatic Insufficiency and Hemostatic Disorders.
  - 1.8.3. Hemostasis in Chronic Kidney Disease.
  - 1.8.4. Hemostasis in Patients with Renal Function Replacement Treatment.

#### Module 2. Update on Coagulation, Thrombosis, and Fibrinolysis Tests

- 2.1. Primary and Secondary Hemostasis Evaluation Tests:
  - 2.1.1. Tests to Assess the Role of the Vascular Endothelium.
  - 2.1.2. Tests to Assess the Role of Platelets in Hemostasis.
  - 2. 1.3. Tests that Assess the Role of Coagulation Factors in the Enzymatic Cascade.
- 2.2. Interpretation of Prothrombin, Thrombin, and Activated Thromboplastin Times:
  - 2.2.1. Prothrombin Time Interpretation.
  - 2.2.2. Thrombin Time Interpretation.
  - 2.2.3. Interpretation of Activated Thromboplastin Time.
- 2.3. Usefulness of Thromboelastography: Its Current Role.
  - 2.3.1. Definition.
  - 2.3.2. Use.
  - 2.3.3. Interpretation.
- 2.4. Fibrinolysis Tests: The Mediators of Tissue Reperfusion.
  - 2.4.1. Tests that Assess Fibrinolysis.
  - 2.4.2. Uses.
  - 2.4.3. Interpretation.
- 2.5. Diagnosis of Hemophilia: Traditional and the Latest Techniques.
  - 2.5.1. Types of Hemophilia.
  - 2.5.2. Tests to Diagnose Hemophilia.
- 2.6. Monitoring Coagulation in Patients with Critical Hemorrhagic Disorders:
  - 2.6.1. Hemostasis in Critically III Patients.
  - 2.6.2. Tests for Monitoring Hemorrhagic Disorders in Critically III Patients.
- 2.7. Laboratory Monitoring of Patients on Oral Anticoagulants:
  - 2.7.1. Traditional and New Oral Anticoagulants.
  - 2.7.2. Evidence for Monitoring Patients on Direct Oral Anticoagulants.

### tech 22 | Structure and Content

- 2.8. Laboratory Monitoring in Patients Treated with Heparins:
  - 2.8.1. Heparins in Anticoagulant Treatment.
  - 2.8.2. Tests for Monitoring Heparin Treatment.

#### Module 3. New Developments in Major Hemorrahagic Disorders

- 3.1. Vascular Hemorrhagic Disorders:
  - 3.1.1. Definition.
  - 3.1.2. Epidemiology.
  - 3.1.3. Clinical Manifestations
  - 3.1.4. Diagnostic Difficulties.
  - 3.1.5. Treatment Developments.
- 3.2. Platelet Hemorrhagic Disorders:
  - 3.2.1. Definition.
  - 3.2.2. Epidemiology and Etiology.
  - 3.2.3. Clinical Manifestations
  - 3.2.4. Diagnostic Complexities.
  - 3.2.5. New Treatment Approaches.
- 3.3. Hemophilias
  - 3.3.1. Definition.
  - 3.3.2. Epidemiology.
  - 3.3.3. Clinical Manifestations
  - 3.3.4. Diagnosis
  - 3.3.5. Treatment and Current Issues in Electrical Therapy.
- 3.4. Von Willebrand Disease: Diagnostic and Therapeutic Challenge
  - 3.4.1. Definition.
  - 3.4.2. Epidemiology.
  - 3.4.3. Clinical Manifestations
  - 3.4.4. Diagnosis by Screening Tests.
  - 3.4.5. Treatment
- 3.5. Hemorrhagic Disorders due to Vitamin K Deficiency:
  - 3.5.1. Definition.
  - 3.5.2. Epidemiology.

- 3.5.3. Clinical Manifestations
- 3.5.4. Etiological Diagnosis.
- 3.5.5. Treatment Plans.
- 3.6. Hemorrhagic Disorders due to Excess Anticoagulants:
  - 3.6.1. Definition.
  - 3.6.2. Epidemiology
  - 3.6.3. Clinical Manifestations
  - 3.6.4. Diagnostic Tests.
  - 3.6.5. Treatment Complexities.
- 3. 7. Acquired Hemorrhagic Disorders:
  - 3.7.1. Definition.
  - 3.7.2. Epidemiology.
  - 3.7.3. Clinical Manifestations
  - 3.7.4. Diagnosis: The Role of Necessary Tests.
  - 3.7.5. Treatment
- 3.8. Disseminated Intravascular Coagulation: Recent Findings.
  - 3.8.1. Definition.
  - 3.8.2. Epidemiology and Etiology.
  - 3.8.3. Clinical Manifestations
  - 3.8.4. Use of Diagnostic Tests.
  - 3.8.5. Treatment Alternatives.

#### Module 4. Update on Antihemorrhagics

- 4.1. Antihemorrhagic Drugs
  - 4.1.1. Definitions.
  - 4.1.2. Main Drugs.
  - 4.1.3. Mechanism of Action.
  - 4.1.4. Main Indications.
- 4.2. Use of Vitamin K in Hemorrhagic Disorders.
  - 4.2.1. Indication of Vitamin K in Hemorrhagic Disorders.
  - 4.2.2. Pharmacokinetics and Pharmacodynamics.
  - 4.2.3. Presentation and Dosage.



### Structure and Content | 23 tech

- Coagulation Factor Concentrate:
  - 4.3.1. Treatment Indications.
  - 4.3.2. Pharmacokinetics and Pharmacodynamics.
  - 4.3.3. Presentation and Dosage.
- Use of Fresh Frozen Plasma and Protamine Sulfate:
  - 4.4.1. Treatment Indications.
  - 4.4.2. Pharmacokinetics and Pharmacodynamics.
  - 4.4.3. Presentation and Dosage.
- Latest Recommendations for the Use of Platelets:
  - 4.5.1. Treatment Indications.
  - 4.5.2. Pharmacokinetics and Pharmacodynamics.
  - 4.5.3. Presentation and Dosage.
- Platelet Aggregation Inhibitors: The Reality of Use.
  - 4.6.1. Treatment Indications.
  - 4.6.2. Pharmacokinetics and Pharmacodynamics.
  - 4.6.3. Presentation and Dosage.
- 4.7. Capillary Protective and Hemostatic Vasoconstrictor Drugs:
  - 4.7.1. Treatment Indications.
  - 4.7.2. Pharmacokinetics and Pharmacodynamics.
  - 4.7.3. Presentation and Dosage.
- 4.8. Antifibrinolytics
  - 4.8.1. Treatment Indications.
  - 4.8.2. Pharmacokinetics and Pharmacodynamics.
  - 4.8.3. Presentation and Dosage.



A unique, key, and decisive Training experience to boos Training experience to boost your professional development"





### tech 26 | Methodology

#### At TECH we use the Case Method

What should a professional do in a given situation? Throughout the program students will be presented with multiple Clinical symptoms simulated cases based on real patients in which they will have to investigate, establish hypotheses and, finally, resolve the situation. There is abundant scientific evidence on the effectiveness of the method. Specialists learn better, faster, and more sustainably over time.

With TECH you can experience a way of learning that is shaking the foundations of traditional universities around the world.



According to Dr. Gérvas, the clinical case is the annotated presentation of a patient, or group of patients, which becomes a "case", an example or model that illustrates some peculiar clinical component, either because of its teaching potential or because of its uniqueness or rarity. It is essential that the case is based on current professional life, trying to recreate the real conditions in the physician's professional practice.



Did you know that this method was developed in 1912 at Harvard for law students? The case method consisted of presenting students with real-life, complex situations for them to make decisions and justify their decisions on how to solve them. In 1924, Harvard adopted it as a standard teaching method"

#### The effectiveness of the method is justified by four fundamental achievements:

- Students who follow this method not only grasp concepts, but also develop their mental capacity by evaluating real situations and applying their knowledge.
- 2. The learning process has a clear focus on practical skills that allow the student to better integrate into the real world.
- 3. Ideas and concepts are understood more efficiently, given that the example situations are based on real-life.
- 4. Students like to feel that the effort they put into their studies is worthwhile. This then translates into a greater interest in learning and more time dedicated to working on the course.





### Re-Learning Methodology

At TECH we enhance the Harvard case method with the best 100% online teaching methodology available: Re-learning.

This University is the first in the world to combine the study of clinical cases with a 100% online learning system based on repetition, combining a minimum of 8 different elements in each lesson, a real revolution with respect to the simple study and analysis of cases.

Professionals will learn through real cases and by resolving complex situations in simulated learning environments. These simulations are developed using state-of-the-art software to facilitate immersive learning.



### Methodology | 29 tech

At the forefront of world teaching, the Re-learning method has managed to improve the overall satisfaction levels of professionals who complete their studies, with respect to the quality indicators of the best Spanish-speaking online university (Columbia University).

Over 250,000 physicians have been trained using this methodology, with unprecedented success in all clinical specialties regardless of surgical load. This teaching methodology is developed in a highly demanding environment, with a university student body of high socio-economic profile and an average age of 43.5 years.

Re-learning will allow you to learn with less effort and better performance, involving you more in your specialization, developing a critical mindset, defending arguments, and contrasting opinions: a direct equation to success.

In our program, learning is not a linear process, but rather a spiral (learn, unlearn, forget, and re-learn). Therefore, we combine each of these elements concentrically.

The overall score obtained by TECH's learning system is 8.01, according to the highest international standards.

In this program you will have access to the best educational material, prepared with you in mind:



#### **Study Material**

All teaching material is produced specifically for the course by the specialists who teach the course, so that the teaching content is highly specific and precise.

This content is then adapted in an audiovisual format that will create our way of working online, with the latest techniques that allow us to offer you high quality in all of the material that we provide you with.



#### **Latest Techniques and Procedures on Video**

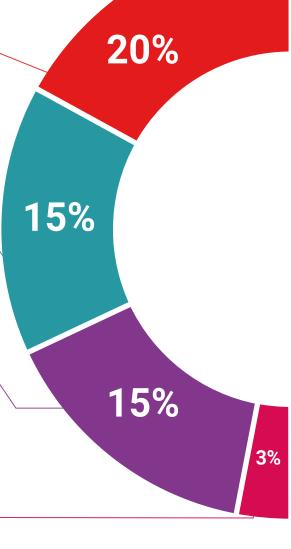
We introduce you to the latest techniques, to the latest educational advances, to the forefront of current medical techniques. All this, in first person, with the maximum rigor, explained and detailed for your assimilation and understanding. And best of all, you can watch them as many times as you want.



#### **Interactive Summaries**

We present the contents attractively and dynamically in multimedia lessons that include audio, videos, images, diagrams, and concept maps in order to reinforce knowledge.

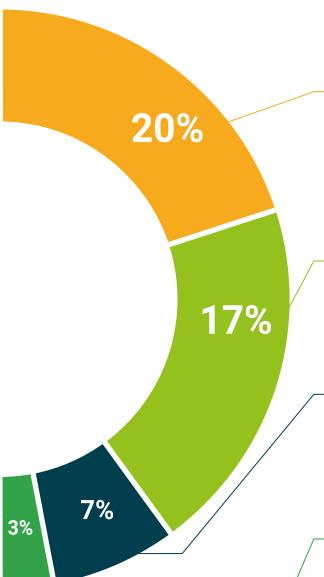
This unique multimedia content presentation training system was awarded by Microsoft as a "European Success Story".





#### **Additional Reading**

Recent articles, consensus documents, international guides. in our virtual library you will have access to everything you need to complete your training.



#### **Expert-Led Case Studies and Case Analysis**

Effective learning ought to be contextual. Therefore, we will present you with real case developments in which the expert will guide you through focusing on and solving the different situations: a clear and direct way to achieve the highest degree of understanding.



#### **Testing & Re-Testing**

We periodically evaluate and re-evaluate your knowledge throughout the program, through assessment and self-assessment activities and exercises: so that you can see how you are achieving your goals.



#### Classes

There is scientific evidence suggesting that observing third-party experts can be useful.





#### **Quick Action Guides**

We offer you the most relevant contents of the course in the form of worksheets or quick action guides. A synthetic, practical, and effective way to help you progress in your learning.







### tech 34 | Certificate

This program will allow you to obtain your **Postgraduate Diploma in New Developments in Hemorrhagic Disorders from Physiology to Treatment** endorsed by **TECH Global University**, the world's largest online university.

**TECH Global University** is an official European University publicly recognized by the Government of Andorra (*official bulletin*). Andorra is part of the European Higher Education Area (EHEA) since 2003. The EHEA is an initiative promoted by the European Union that aims to organize the international training framework and harmonize the higher education systems of the member countries of this space. The project promotes common values, the implementation of collaborative tools and strengthening its quality assurance mechanisms to enhance collaboration and mobility among students, researchers and academics.

This **TECH Global University** title is a European program of continuing education and professional updating that guarantees the acquisition of competencies in its area of knowledge, providing a high curricular value to the student who completes the program.

Title: Postgraduate Diploma in New Developments in Hemorrhagic Disorders from Physiology to Treatment

Modality: online

Duration: 6 months

Accreditation: 20 ECTS



Mr./Ms. \_\_\_\_\_, with identification document \_\_\_\_\_ has successfully passed and obtained the title of:

### Postgraduate Diploma in New Developments in Hemorrhagic Disorders from Physiology to Treatment

This is a program of 500 hours of duration equivalent to 20 ECTS, with a start date of dd/mm/yyyy and an end date of dd/mm/yyyy.

TECH Global University is a university officially recognized by the Government of Andorra on the 31st of January of 2024, which belongs to the European Higher Education Area (EHEA).

In Andorra la Vella, on the 28th of February of 2024





## Postgraduate Diploma

New Developments in Hemorrhagic Disorders from Physiology to Treatment

- » Modality: online
- » Duration: 6 months
- » Certificate: TECH Global University
- » Credits: 20 ECTS
- » Schedule: at your own pace
- » Exams: online

