



### Postgraduate Diploma

### Frequent Pathologies in Pediatrics

» Modality: online

» Duration: 6 months

» Certificate: TECH Global University

» Credits: 16 ECTS

» Schedule: at your own pace

» Exams: online

Website: www.techtitute.com/us/medicine/postgraduate-diploma/postgraduate-diploma-frequent-pathologies-pediatrics

# Index

 $\begin{array}{c|c} 01 & 02 \\ \hline & \\ \hline \\ 03 & 04 \\ \hline \\ \hline \\ Structure and Content \\ \hline \\ \hline \\ p. 12 & \\ \hline \end{array}$ 





### tech 06 | Introduction

Although the most frequent pathologies in pediatric consultation are usually related to infections, there is a wide range of diseases that also occur quite frequently, such as allergies, podiatric disorders, decreased visual acuity, etc. This is due to the fact that the child's immune system is immature, which makes it more difficult to fight the different conditions that it may be forced to face. In this type of cases, determining the origin of the symptoms is fundamental to establish specialized therapeutic guidelines, since, in some cases, infants are unable to express exactly what is happening to them.

For this reason, and with the aim of enabling professionals in the pediatric field to update their practice in order to offer innovative and comprehensive health care, TECH has developed a complete program in which you can find the most innovative information on the clinical approach to common pathologies in children's consultations. This is a 6-month academic experience during which you will delve into the latest advances related to rheumatology, as well as allergies and the most accurate diagnostic tests for early identification. You will also work intensively on perfecting your skills in the management of diseases affecting the locomotor and visual systems, concluding with a thorough review of new developments in urology and nephrology in children.

The students will have the support of a teaching team versed in the area, which, in addition to providing support during the program, has actively participated in the design of the entire theoretical, practical and additional content. Thanks to this, it is possible to guarantee a qualification of the highest level in which, in addition to the syllabus and real clinical cases, the specialist will be able to find multidisciplinary material to deepen in a personalized way in the different sections. All compacted in a convenient and flexible 100% online format, so that you can access the update of your practice from wherever you want and through any device with an Internet connection.

This **Postgraduate Diploma in Frequent Pathologies in Pediatrics** contains the most complete and up-to-date scientific program on the market. The most important features include:

- The development of case studies presented by experts in Pediatrics and Primary Care
- Graphic, schematic, and practical contents with which they are created, provide scientific and practical information on the disciplines that are essential for professional practice
- Practical exercises where the self-assessment process can be carried out to improve learning
- Its special emphasis on innovative methodologies
- Theoretical lessons, questions for experts, discussion forums on controversial issues and individual reflection work
- Content that is accessible from any fixed or portable device with an Internet connection



You will work intensively on perfecting your diagnostic and therapeutic skills for an up-to-date approach to the different rheumatologic pathologies in infants"



Osteoarticular infections are infrequent in the pediatric practice, however, the physician must know the latest techniques for their management, something that you will be able to acquire with this program"

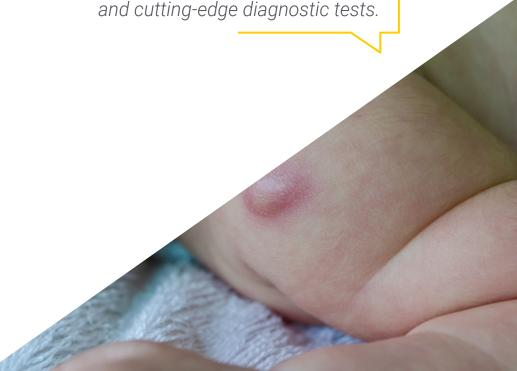
The program's teaching staff includes professionals from the sector who bring to this training the experience of their work, as well as recognized specialists from prestigious reference societies and universities.

The multimedia content, developed with the latest educational technology, will provide the professional with situated and contextual learning, i.e., a simulated environment that will provide immersive training programmed to train in real situations.

This program is designed around Problem-Based Learning, whereby professionals must try to solve the different professional practice situations that arise throughout the program. For this purpose, the students will be assisted by an innovative interactive video system created by renowned experts.

You will have access to 400 hours of the best theoretical, practical and additional content, which has been compacted in a convenient, accessible and flexible 100% online format.

The perfect program to update you on the different allergies that can affect pediatric patients, as well as on the most accurate and cutting-edge diagnostic tests.







### tech 10 | Objectives



### **General Objectives**

- Provide the specialists with the most complete and updated information on the clinical approach of the most frequent pathologies in the pediatric practice
- Update the clinical practice of the graduate based on the most advanced and innovative diagnostic and therapeutic techniques and strategies of the current medical sector



TECH always designs its programs so that the different graduates who access them exceed by far all of their objectives, even the most ambitious ones"





#### Module 1. Osteomyoarticular System and Rheumatology

- Identify possible alterations in the locomotor system in children
- Establish the most appropriate corrective treatment in the case of an established pathology
- Identify the causes of back pain and lower limb pain
- · Identify walking abnormalities by thorough examination of the feet
- Apply corrective methods to reduce walking abnormalities
- Describe the main rheumatological alterations that can occur in childhood
- Establish a differential diagnosis with other non-rheumatological pathologies
- Apply appropriate treatment according to the etiological agent causing the infection

#### Module 2. Hematology, Immunology and Infectious Diseases

- Describe the fundamental characteristics of infectious diseases in childhood which could be difficult to diagnose
- Describe the action to be taken in the event of detecting a fever without focus
- Use complementary tests and consult other specialists with the aim of establishing a definitive diagnosis
- Establish the appropriate treatment for the existing infectious pathology

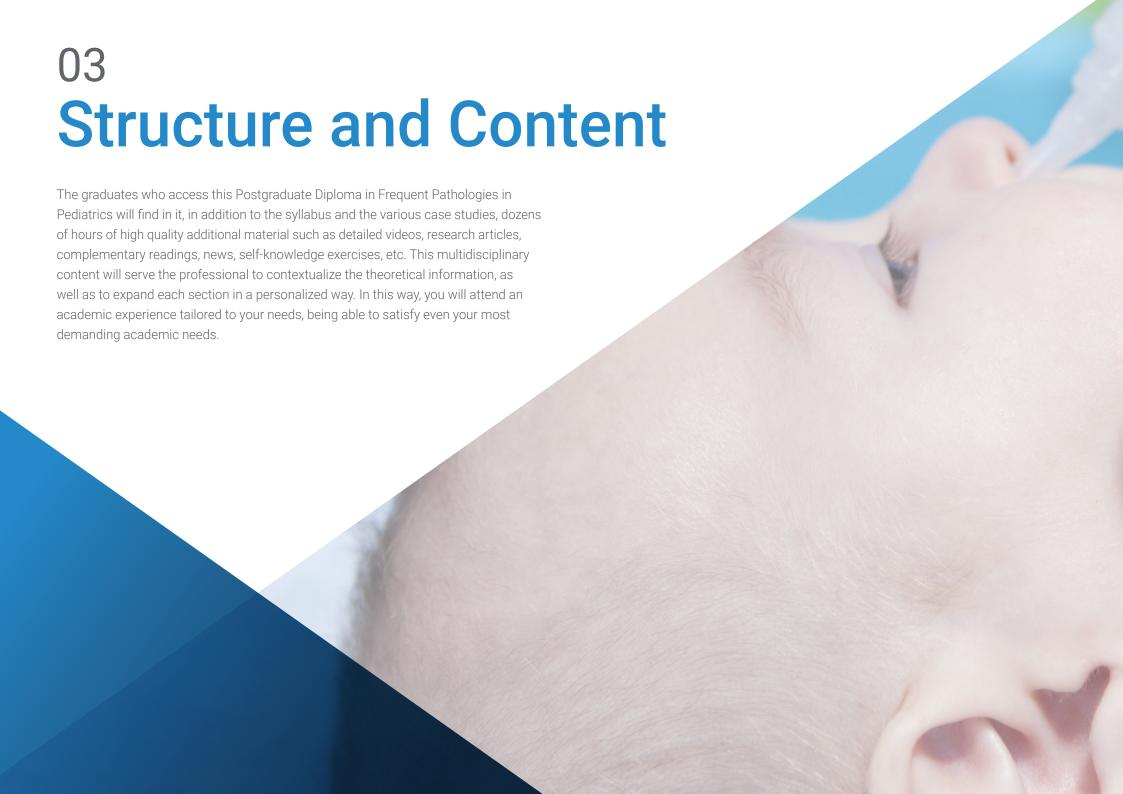
#### Module 3. Dermatology and Ophthalmology

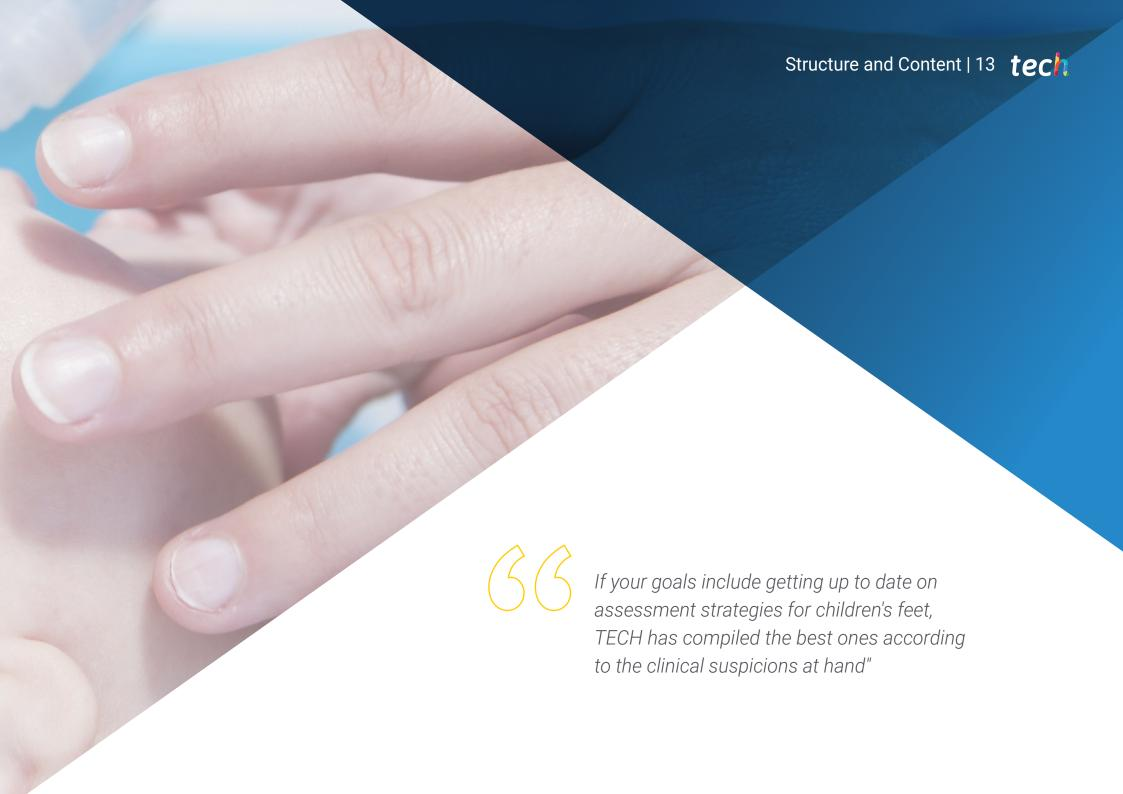
- Describe the etiology and basic characteristics of certain dermatological alterations in childhood
- Implement treatment plans in the case of alterations such as eczema or acne
- Identify possible related illnesses and their etiology
- Explain the course of action in cases of infectious or parasitic dermatoses

- Describe the main food allergies and how to establish an appropriate diagnosis
- Implement treatment and dietary plans with the aim of avoiding acute allergic reactions in children with allergies
- Describe the different diagnostic tests as well as how to prepare for them and possible complications that could arise
- Describe the action to be taken in case of urticaria and avoid the onset of angioedema by implementing appropriate therapeutic measures
- Describe ocular examination in children and the normal parameters
- Detect ophthalmologic processes of infectious origin and establish an adequate treatment
- Establish an adequate diagnosis in case of strabismus and apply the necessary corrective measures
- Identify other ophthalmologic pathologies which require surgical and/or specialist care

#### Module 4. Genital Urology Nephrology

- Identify the possible alterations of the urinary tract, as well as malformations of the renal system
- Describe the course of action in case of a urinary infection according to the age of the child and their individual characteristics
- Identify the cause of hematuria in childhood in order to establish a proper diagnosis and implement the correct treatment





### tech 14 | Structure and Content

#### Module 1. Osteomyoarticular System and Rheumatology

- 1.1. Study of the Child with Arthralgia or Arthritis
- 1.2. Juvenile Rheumatoid Arthritis
- 1.3. Septic Arthritis
- 1.4. Osteomyelitis
- 1.5. Most Common Orthopedic Diseases in Childhood
- 1.6. Assessment of Children's Feet
- 1.7. Hip Pathology by Age
- 1.8. Podiatry and Walking Disorders
- 1.9. Pediatric Systemic Lupus Erythematosus Erythematosus
- 1.10. Juvenile Spondyloarthropathies

#### Module 2. Hematology, Immunology and Infectious Diseases

- 2.1. Congenital Immunodeficiencies
- 2.2. Drug and Food Allergies in Childhood
- 2.3. Anemias
- 2.4. Leukaemias
- 2.5. Hemorrhagic and Coagulation Disorders
- 2.6. The Newborn of a Mother with HIV
- 2.7. Exanthematous Diseases
- 2.8. Febrile Syndrome without Focus
- 2.9. Whooping Cough and Pertussis Syndrome
- 2.10. Sepsis-Septic Shock

#### Module 3. Dermatology and Ophthalmology

- 3.1. Cutaneous Viral and Bacterial Infections
- 3.2. Cutaneous Mycosis in Childhood
- 3.3. Pediculosis in Childhood
- 3.4. Eczema Atopic Dermatitis
- 3.5. Acne
- 3.6. Skin Alterations of the Hair and Nails





### Structure and Content | 15 tech

- 3.7. Visual Control in Children
- 3.8. Visual Sharpness Amblyopia Strabismus. Diagnosis. Treatment Focus According to the Clinical Conditions
- 3.9. Conjunctivitis and Blepharitis Red Eye: Differential Diagnosis. Therapeutic Approach
- 3.10. Eyelids and Tear System: Ptosis Malformations. Tear Obstruction

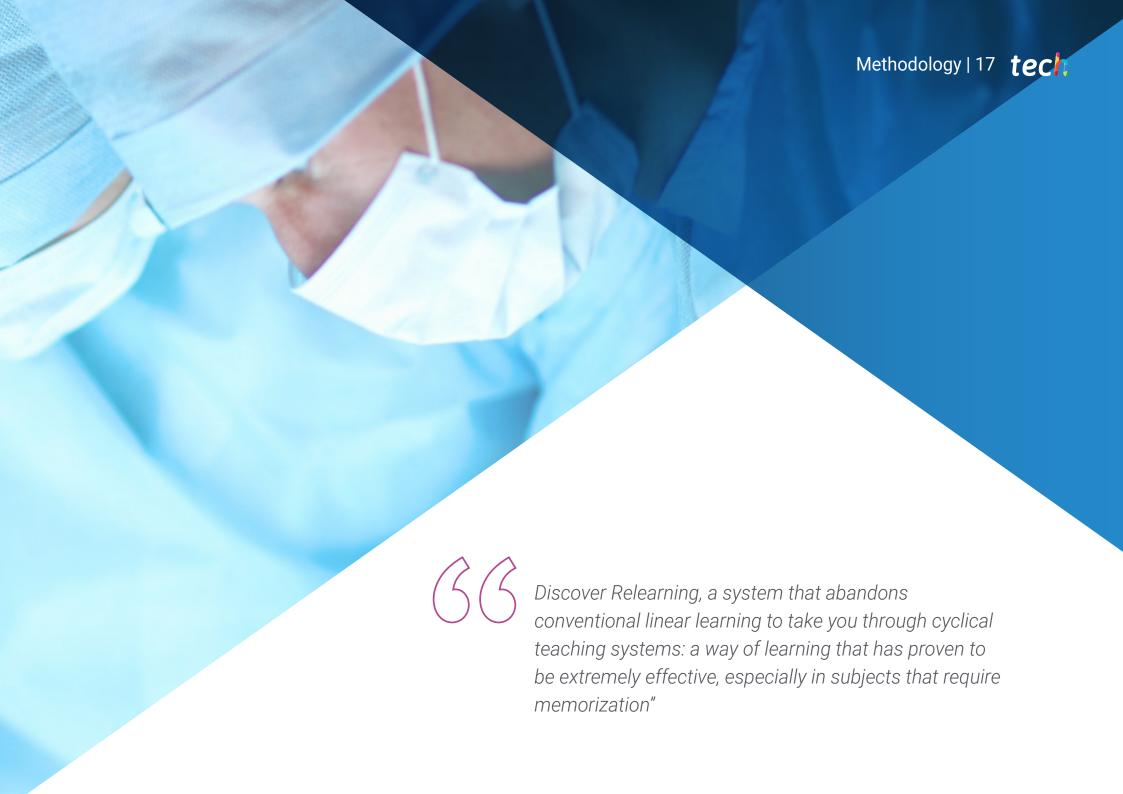
#### Module 4. Genital Urology Nephrology

- 4.1. Urinary Infections
- 4.2. Infantile Vulvovaginitis
- 4.3. Cryptorchidism
- 4.4. Ambiguous Genitalia and Genital Malformations
- 4.5. Hematuria
- 4.6. Nephritic Syndrome and Glomerulonephritis
- 4.7. Nephrotic Syndrome
- 4.8. Polycystic Kidneys
- 4.9. Hypospadias and Urethral Diseases in Childhood
- 4.10. Chronic Kidney Disease in Childhood



A program with which you will stand out in your clinical center for the innovative and updated practice for the approach of the main pediatric pathologies in the current context"





### tech 18 | Methodology

#### At TECH we use the Case Method

What should a professional do in a given situation? Throughout the program, students will face multiple simulated clinical cases, based on real patients, in which they will have to do research, establish hypotheses, and ultimately resolve the situation. There is an abundance of scientific evidence on the effectiveness of the method. Specialists learn better, faster, and more sustainably over time.

With TECH you will experience a way of learning that is shaking the foundations of traditional universities around the world.



According to Dr. Gérvas, the clinical case is the annotated presentation of a patient, or group of patients, which becomes a "case", an example or model that illustrates some peculiar clinical component, either because of its teaching power or because of its uniqueness or rarity. It is essential that the case is based on current professional life, trying to recreate the real conditions in the physician's professional practice.



Did you know that this method was developed in 1912, at Harvard, for law students? The case method consisted of presenting students with real-life, complex situations for them to make decisions and justify their decisions on how to solve them. In 1924, Harvard adopted it as a standard teaching method"

#### The effectiveness of the method is justified by four fundamental achievements:

- Students who follow this method not only achieve the assimilation of concepts, but also a development of their mental capacity, through exercises that evaluate real situations and the application of knowledge.
- 2. Learning is solidly translated into practical skills that allow the student to better integrate into the real world.
- 3. Ideas and concepts are understood more efficiently, given that the example situations are based on real-life.
- 4. Students like to feel that the effort they put into their studies is worthwhile. This then translates into a greater interest in learning and more time dedicated to working on the course.





### Relearning Methodology

At TECH we enhance the case method with the best 100% online teaching methodology available: Relearning.

This university is the first in the world to combine the study of clinical cases with a 100% online learning system based on repetition, combining a minimum of 8 different elements in each lesson, a real revolution with respect to the mere study and analysis of cases.

Professionals will learn through real cases and by resolving complex situations in simulated learning environments. These simulations are developed using state-of-the-art software to facilitate immersive learning.



### Methodology | 21 tech

At the forefront of world teaching, the Relearning method has managed to improve the overall satisfaction levels of professionals who complete their studies, with respect to the quality indicators of the best online university (Columbia University).

With this methodology, more than 250,000 physicians have been trained with unprecedented success in all clinical specialties regardless of surgical load. Our pedagogical methodology is developed in a highly competitive environment, with a university student body with a strong socioeconomic profile and an average age of 43.5 years old.

Relearning will allow you to learn with less effort and better performance, involving you more in your specialization, developing a critical mindset, defending arguments, and contrasting opinions: a direct equation to success.

In our program, learning is not a linear process, but rather a spiral (learn, unlearn, forget, and re-learn). Therefore, we combine each of these elements concentrically.

The overall score obtained by TECH's learning system is 8.01, according to the highest international standards.

### tech 22 | Methodology

This program offers the best educational material, prepared with professionals in mind:



#### **Study Material**

All teaching material is produced by the specialists who teach the course, specifically for the course, so that the teaching content is highly specific and precise.

These contents are then applied to the audiovisual format, to create the TECH online working method. All this, with the latest techniques that offer high quality pieces in each and every one of the materials that are made available to the student.



#### **Surgical Techniques and Procedures on Video**

TECH introduces students to the latest techniques, the latest educational advances and to the forefront of current medical techniques. All of this in direct contact with students and explained in detail so as to aid their assimilation and understanding. And best of all, you can watch the videos as many times as you like.



#### **Interactive Summaries**

The TECH team presents the contents attractively and dynamically in multimedia lessons that include audio, videos, images, diagrams, and concept maps in order to reinforce knowledge.

This exclusive educational system for presenting multimedia content was awarded by Microsoft as a "European Success Story".





#### **Additional Reading**

Recent articles, consensus documents and international guidelines, among others. In TECH's virtual library, students will have access to everything they need to complete their course.

#### **Expert-Led Case Studies and Case Analysis**

Effective learning ought to be contextual. Therefore, TECH presents real cases in which the expert will guide students, focusing on and solving the different situations: a clear and direct way to achieve the highest degree of understanding.



#### **Testing & Retesting**

We periodically evaluate and re-evaluate students' knowledge throughout the program, through assessment and self-assessment activities and exercises, so that they can see how they are achieving their goals.



#### Classes

There is scientific evidence on the usefulness of learning by observing experts.

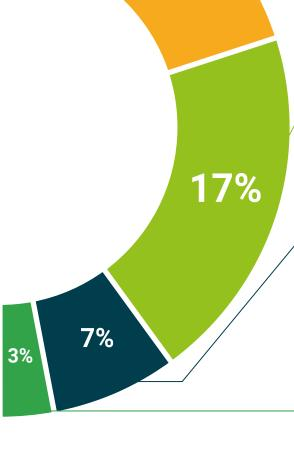
The system known as Learning from an Expert strengthens knowledge and memory, and generates confidence in future difficult decisions.



#### **Quick Action Guides**

TECH offers the most relevant contents of the course in the form of worksheets or quick action guides. A synthetic, practical, and effective way to help students progress in their learning.









### tech 26 | Certificate

This private qualification will allow you to obtain a **Postgraduate Diploma in Frequent Pathologies in Pediatrics** endorsed by **TECH Global University**, the world's largest online university.

**TECH Global University** is an official European University publicly recognized by the Government of Andorra (*official bulletin*). Andorra is part of the European Higher Education Area (EHEA) since 2003. The EHEA is an initiative promoted by the European Union that aims to organize the international training framework and harmonize the higher education systems of the member countries of this space. The project promotes common values, the implementation of collaborative tools and strengthening its quality assurance mechanisms to enhance collaboration and mobility among students, researchers and academics.

This **TECH Global University** private qualification is a European program of continuing education and professional updating that guarantees the acquisition of competencies in its area of knowledge, providing a high curricular value to the student who completes the program.

Title: Postgraduate Diploma in Frequent Pathologies in Pediatrics

Modality: online

Duration: 6 months

Accreditation: 16 ECTS



Mr./Ms. \_\_\_\_\_, with identification document \_\_\_\_\_\_ has successfully passed and obtained the title of:

### Postgraduate Diploma in Frequent Pathologies in Pediatrics

This is a private qualification of 480 hours of duration equivalent to 16 ECTS, with a start date of dd/mm/yyyy and an end date of dd/mm/yyyy6

TECH Global University is a university officially recognized by the Government of Andorra on the 31st of January of 2024, which belongs to the European Higher Education Area (EHEA).

In Andorra la Vella, on the 28th of February of 2024



health confidence people information tutors guarantee accreditation teaching institutions technology learning



## Postgraduate Diploma

Frequent Pathologies in Pediatrics

- » Modality: online
- » Duration: 6 months
- » Certificate: TECH Global University
- » Credits: 16 ECTS
- » Schedule: at your own pace
- » Exams: online

