Postgraduate Diploma Dermoaesthetic and Facial Medicine



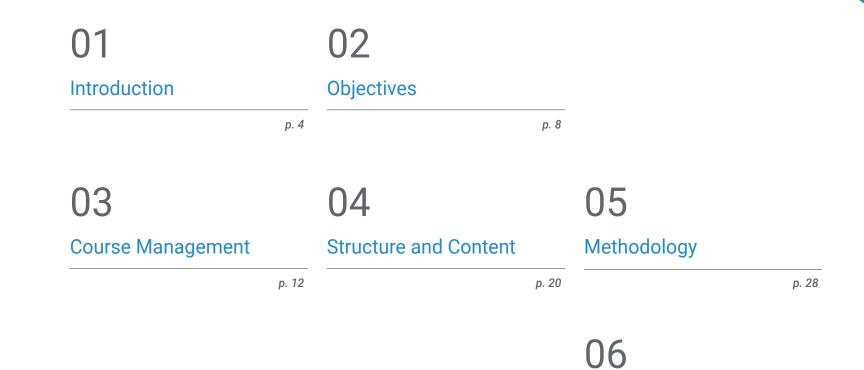


Postgraduate Diploma Dermoaesthetic and Facial Medicine

- » Modality: online
- » Duration: 6 months.
- » Certificate: TECH Global University
- » Credits: 24 ECTS
- » Schedule: at your own pace
- » Exams: online

Website: www.techtitute.com/us/medicine/postgraduate-diploma/postgraduate-diploma-dermoaesthetic-facial-medicine

Index



р. 36

Certificate

01 Introduction

Dermoaesthetic and Facial Medicine helps patients to attack the effects that time has produced on their face and rejuvenate their skin. Many people today are opting for treatments to improve their image and, therefore, it is important that professionals in this field expand their knowledge with training like this.



A comprehensive program that will help you keep up-to-date with the latest techniques in Dermoaesthetic and Facial Medicine"

tech 06 | Introduction

The importance of beauty, both feminine and masculine, is booming in recent years. Therefore, it is not surprising that many people, despite not having any type of disease, decide to undergo surgery or cosmetic treatments to improve their image.

The aging process represents a combination of intrinsic factors such as tissue atrophy and extrinsic factors such as solar radiation or gravity.

Understanding the biology of aging is crucial to understanding the approach to all the processes involved in Aesthetic, Regenerative, and *Anti-Aging* Medicine. Identifying these biological changes of aging, analyzing genes and the functions of diagnostic methods contribute to the immersion across disciplines and areas of expertise.

The Postgraduate Diploma in Dermoaesthetic and Facial Medicine is a postgraduate course designed to acquire a scientific training created to provide the physician with the necessary knowledge to implement the specialization in his professional life. It brings an added balance to working life and opens a door to a growing demand for healthcare.

Unlike other programs, it offers comprehensive, in-depth and focused professional development in each fundamental area of Dermoaesthetic and Facial Medicine with the objective of restoring, improving, beautifying and perfecting physical appearance and prolonging patient's lives, improving their quality of life and controling, delaying and even preventing the loss of physical and mental faculties. And, consequently, the development of diseases related to aging, loss of youth and vitality by applying the new concepts of Dermoaesthetic and Facial Medicine. All this for a better prescription and optimization of the results of anti-aging treatments by applying knowledge from the different related specialties.

This **Postgraduate Diploma in Dermoaesthetic and Facial Medicine** contains the most complete and up-to-date educational program on the market. The most important features of the program include:

- Development of case studies presented by experts in Dermoaesthetic and Facial Medicine.
- The graphic, schematic, and practical contents with which they are created, provide scientific and practical information on the disciplines that are essential for professional practice.
- Developments in Dermoaesthetic and Facial Medicine
- Practical exercises where self-assessment can be used to improve learning.
- Special emphasis on innovative methodologies in Dermoaesthetic and Facial Medicine.
- Theoretical lessons, questions to the expert, debate forums on controversial topics, and individual reflection assignments
- Content that is accessible from any fixed or portable device with an internet connection



Expand your knowledge through this Postgraduate Diploma in Dermoaesthetic and Facial Medicine that will allow you to specialize until you achieve excellence in this field"

Introduction | 07 tech

66

This Postgraduate Diploma is the best investment you can make when choosing a refresher program, for two reasons: in addition to updating your knowledge in Dermoaesthetic and Facial Medicine, you will obtain a Postgraduate Diploma from the largest digital university in the world, TECH Global University"

The teaching staff includes professionals from the field of Dermoaesthetic and Facial Medicine, who bring their experience to this training program, as well as renowned specialists from leading societies and prestigious universities.

The multimedia content, developed with the latest educational technology, will provide the professional with situated and contextual learning, i.e., a simulated environment that will provide an immersive program designed to learn in real situations.

This program is designed around Problem-Based Learning, whereby the physician must try to solve the different professional practice situations that arise throughout the program. For this purpose, the professor will be assisted by an innovative interactive video system created by renowned and experienced experts in the field of Dermoaesthetic and Facial Medicine.

Do not hesitate to take this educational program with us. You will find the best teaching material with virtual lessons.

This 100% online Postgraduate Diploma will allow you to balance your studies with your professional work while expanding your knowledge in this field.

02 **Objectives**

The Postgraduate Diploma in Dermoaesthetic and Facial Medicine is aimed at facilitating the performance of the professional dedicated to teaching the latest advances and the most innovative treatments in the sector.

Thanks to this program you will be able to specialize in Dermoaesthetic and Facial Medicine and learn about the latest advances in the field"

tech 10 | Objectives

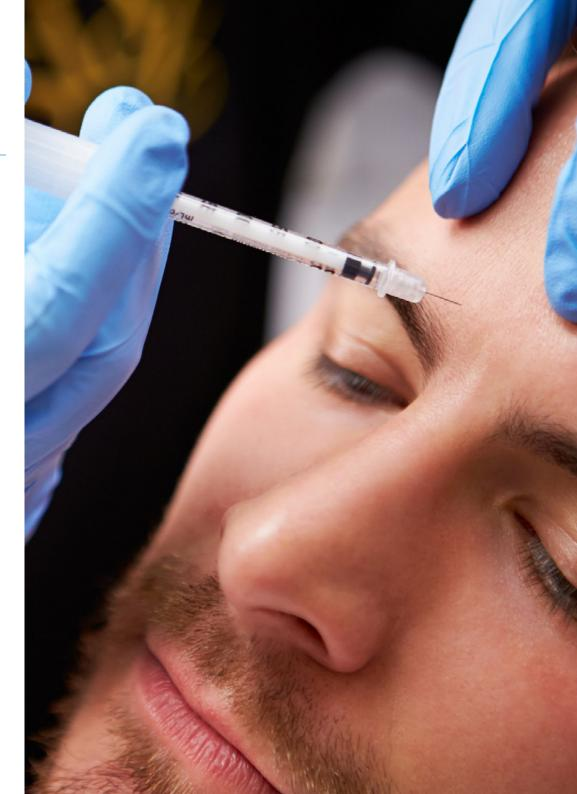


General Objectives

- Impart knowledge of all anti-aging modalities and aesthetic treatments, incorporating the necessary tools to carry out this specialty in their daily practice
- Learn how to control, delay and prevent the existing aging process today



Make the most of this opportunity and take the step to get up-to-date on the latest developments in Dermoaesthetic and Facial Medicine"



Objectives | 11 tech



Specific Objectives

Module 1. Basic principals of aesthetic medicine

- Know how to identify the biological changes in aging, the analysis of genes and the functions of diagnostic methods
- Learn how to manage the mechanisms of action of topical treatments, *peelings*, the annotation of cosmetic evaluations and various measurement methods
- Define and analyze in a global way the structures and functions of each area and open opportunities for new treatments
- Study the physics of ultrasound, since it is a dependent medical procedure where the specialist will have to manipulate the ultrasound equipment to determine the ultrasound characteristics of the lesion
- Study the classification of the different lesions that can be identified
- Analyze changes in monitoring the evolution of diseases, as well as tissue involvement, localization, size, characterization and differentiation between benign and malignant lesions
- Identify the possible complications from filler materials

Module 2. Peelings. Dermocosmetics

- Learn to use the different types of *peeling* in the treatment of rejuvenation and certain skin disorders in an effective way, highlighting the knowledge of the most used active ingredients and their mechanisms of action
- Identify suitable patients for treatment, prepare the skin prior to treatment, conduct effective monitoring and prescribe a suitable *Post Peel treatment*, depending on the usual after-effects of each chemical agent or a combination of chemical agents
- Understand the possible adverse effects of *peeling* and their treatments

Module 3. Applications of Botulinum Toxin in Dermatology and Aesthetics. Regenerative Medicine for Aesthetic Purposes

- Get up to date on the types of authorized botulinum toxin, the precise knowledge of the action mechanisms of each one and the detailed instructions for each anatomical area
- * Know the therapeutic application of the factors that intervene in biological processes
- Know the therapeutic application of the factors that intervene in biological processes

Module 4. Facial Implants in Aesthetics

- Learn how to use temporary filler materials
- Gain insight into the correction of volume defects associated with tissue atrophy secondary to aging
- Be up to date on filler materials to create a comprehensive rejuvenation protocol that works with absolute safety by knowing their components and short- and long-term side effects

03 Course Management

The program includes in its teaching staff reference experts in Aesthetic Medicine, who pour into this training the experience of their work. Additionally, other recognized experts participate in its design and preparation, completing the program in an interdisciplinary manner.

The leading experts in Dermoaesthetic Medicine have joined forces to share with you all their knowledge in this field"

tech 14 | Course Management

Address



Dr. Mosquera González, Margarita

- Medical Director of the Integral Aesthetic Medicine Department. C&M Clinic. Rivas. Madrid
- · Specialist in the Preventive Medicine Unit at the Fundación Alcorcón University Hospita
- Specialist in Aesthetic and Antiaging Medicine

Course Management | 15 tech



Dr. Lacosta Esclapez, Pilar

- Head of the Lipedema Unit Aesthetic Medicine Department Viamed Hospitals
- Head of the Department of Oncological Aesthetic Medicine at the Plastic Surgery Clinic of Dr. Granado Tiogonce
- Head of the Unit of Quality of Life of the Oncology Patient
- · Aesthetic Physician at Nuestra Señora de La Paloma Hospital
- Aesthetic Physician at Pilar Lacosta Clinic
- Medical Director of the Center for Dependency Sergesa
- · Director of the oncological aesthetic medicine unit at Dr. Granado's clinic in Pozuelo de Alarcón
- Medical Director of Dr. Pilar Lacosta en Boadilla del Monte
- Some societies to which she belongs, Member of the Board of Directors of the group of experts in aesthetic medicine in oncological patients (GEMEON), SEMNO (Spanish Society of Nutrition and Orthomolecular Medicine), SEME (Spanish Society of Aesthetic Oncological Medicine).

tech 16 | Course Management

Professors

Dr. Esteban Herrero, Margarita

- Medical Director of the aesthetic medical center Clinic Dra. Esteban
- Specialist in Aesthetic Medicine and Director of the Aesthetic Clinic
- President of the group of experts in oncological aesthetic medicine (GEMEON).
- Member of the Spanish Society of Aesthetics Medicine (SEME)

Dr. Del Cura Allende, Gorka

- * Medical Specialist in Radiology. Radiodiagnosis Service at Galdakao-Usansolo Hospital
- Simple radiology studies, abdominal, thyroid and cervical, testicular, musculoskeletal/soft tissue scans
- Breast diagnosis (mammography and breast and axillary ultrasound).

Dr. Ibáñez Castresana, Ricardo

- Lawyer specialized in Medical Health Law
- Founder of the law firm "IURISVOX".
- Member of the Arbitration Court of Commerce of Vizcaya, as expert arbitrator.
- Legal advisor in the Consumer Affairs Directorate of the Government.
- Selection of staff for the Municipal Consumer Information Offices (OMIC)
- Legal advisor to the Spanish Commission for Refugee Aid.

Ms. Arnaiz Urrez, Celia

- Psychologist in charge of HR in HUFA
- Psychologist in charge of Human Resources at the University Hospital Fundación Alcorcón. Madrid
- Clinical Simulation Instructor. Center for Medical Simulation of Harvard-MIT
- HR Director at TCP
- Head of the Training and Recruitment Unit of the Alcorcón University Hospital Foundation
- Specialization in Clinical Psychology and Work Psychology. International Coach Federation
- Development of emotional competencies in periods of health crises due to Ebola and Covid.
- Participatory strategies to optimize the selection of team leaders
- Impact of Soft Skils Competency Training
- The Return on Investment (ROI) of Soft Skills Training Implementing a Healthy Organization
- Study of the skills of the Humanized Leader
- Elaboration of a dictionary of skills for healthcare organizations.
- Development of new roles, or how to promote a new paradigm in chronic care with professionals as the driving force for change.
- Validity of the welcoming processes in the integration of the person incorporated to the organization.
- Collaboration in the *adaptation of clinical psychometric tests* (UCM) and development of *personality tests* (TP-10) in the selection of police scales. DGP-Ministry of the Interior

Course Management | 17 tech

Dr. Franco Vidal, Amalia

- Coordinator of Quality and Innovation in the Health Service of the Principality of Asturias.
- Specialist in Preventive Medicine and Public Health. La Paz University Hospital. Madrid
- Medical Director of Primary Care
- Evaluator in the European Union Project of Rare Disease Units for the "European Reference Networks for Rare and Low Prevalence Complex Diseases".
- Management Development Program. Talentia 360.

Dr. Ugarte López, Nuria

- * Director of the Aesthetic Medical Center Dra. Nuria Ugarte
- Expert in quality of life and medical-aesthetic care of the oncology patient
- Member of the Board of Directors of the Group of Experts in Aesthetic Medicine in Oncology Patients (GEMEON).
- Member of the Spanish Society of Aesthetic Medicine Spanish Society of Aesthetic Medicine (SEME) and Riojan Society of Aesthetic Medicine (SRME).

Dr. De Toledo Heras, María

- * Specialist in Neurology. Neurology Department, La Princesa University Hospital
- Head of the Epilepsy Unit. Neurology Department, La Princesa University Hospital Madrid
- * Specialist in Neurology. Doce de Octubre University Hospital
- Specialty in cognitive disorders and dementias
- PhD in Neurosciences

Dr. Chicón García, Jesús

- Medical Director Chez Jolie Clinic
- Medical Director JEISAMED Clinics
- Medical Director Salutae
- Master's Degree in Aesthetic Medicine and Hospital Nutrition
- * European Expert in Quality Management. Spanish Quality Agency
- European Expert in Research, Development, and Innovation. Spanish Quality Agency

Del Cura Rodríguez, José Luis

- * Head of the Radiodiagnosis the Department of the Donostia University Hospital
- Head of Section of the Radiodiagnostic Service of the Hospital de Basurto. Vizcaya
- * Head of Radiology Department, University Hospital Donostia OSI Donostialdea.
- President of the Spanish Ultrasound Society (SEUS)
- Former President of the Spanish Society of Radiology SERAM

tech 18 | Course Management

Dr. Del Diego Salas, Jorge

- * Assistant General Director of Health Promotion and Prevention, Ministry of Health
- National Coordinator of the Vaccine Network of the Spanish Society of Preventive Medicine, Public Health and Health Management.
- Head of the Support Unit of the General Directorate of Public Health of the Ministry of Health
- Former Director of the International Epidemiological Alerts and Consulting Service ASISA
- WHO International Consultant for the Ebola outbreak in West Africa
- PAHO/WHO International Consultant in the regional Dengue program for the Americas.
- Member of the ECDC EPIET program
- Head of the vaccine network and member of the Board of Directors of the Spanish Society of Preventive Medicine, Public Health and Hygiene.

Ms. Díaz Martín, María Margarita

- Nurse of the Preventive Medicine Unit, Fundación Alcorcón University Hospital.
- Expert in Surgical Area Nursing, Anesthesia and Resuscitation
- Teaching activity on procedures related to infection control, hospital hygiene, hand hygiene, use of antiseptics and disinfectants
- Trajectory as a Principal Tutor of Clinical Internships with Undergraduate Nursing Students

Ms. Vicente Sánchez, Gema María

- * Medical Specialist in Internal Medicine and Public Health at HUFA
- Clinical Management of the Patient with Systemic and Autoimmune Disease



Course management | 19 tech

Dr. Alonso García, Marcos

- Public Health Technician, Government of the Community of Madrid
- Specialist in the Preventive Medicine Unit of the University Hospital Fundación Alcorcón.

Dr. Roces Menéndez, Ana

- Medical Director of Merz Pharma for Spain and Portugal.
- Medical Director of Merz Center of Excellence Aesthetic Medicine Clinic
- Specialist in Aesthetic, Cosmetic and Antiaging Medicine
- Master in Pharmaceutical Marketing

Dr. Sans Durán, Cristina

- Degree in Medicine and Surgery
- Emergency Physician in the 112 Emergency Department
- Aesthetic and Cosmetic Physician
- PhD on Nutrition and Obesity

04 Structure and Content

The syllabus has been designed by the best professionals in Dermoaesthetic and Facial Medicine, with extensive experience and excellent standing in the profession, backed by a large volume of cases reviewed, studied and diagnosed, with extensive knowledge of new teaching technologies.

This Postgraduate Diploma in Dermoaesthetic and Facial Medicine, contains the most complete and up-to-date scientific program on the market"

tech 22 | Structure and Content

Module 1. Basic Principals of Aesthetic Medicine

- 1.1. Introduction and perception of beauty
 - 1.1.1. History
 - 1.1.2. Proportions and Elements of Facial Analysis
 - 1.1.3. General and specific facial references
- 1.2. Anatomical changes: aging
 - 1.2.1. Aging: a dynamic process
 - 1.2.2. Lesions Associated to aging. Changes in facial structures: bony and soft tissue
 - 1.2.3. Changes to the ligaments, muscles and skin
- 1.3. Theories of aging
 - 1.3.1. Molecular theory and oxidative stress
 - 1.3.2. Theories on Intrinsic aging
 - 1.3.3. Theories on Extrinsic aging
 - 1.3.4. Telomere shortening. Genes associated with longevity and aging
- 1.4. Cosmetic assessment
 - 1.4.1. Aging assessment scales
 - 1.4.2. Clinical Visual Scale
 - 1.4.3. Diagnostic imaging methods
 - 1.4.4. Skin Parameters: Moisturisation, Elasticity, Colour, Oil Production, Desquamation
- 1.5. Topical treatments (general)
 - 1.5.1. Global assessment of treatment tools
 - 1.5.2. Managing Loss of Volume. Problems and solutions
 - 1.5.3. Addressing Loss of Flaccidity. Surgical and Non-Surgical Problems and Solutions
 - 1.5.4. Managing dyschromia and texture. Problems and solutions
 - 1.5.5. Managing dynamic wrinkles

- 1.6. Diagnostic Imaging Introduction to ultrasound skin imaging.
 - 1.6.1. Basic Principles of Ultrasound
 - 1.6.2. Structure Recognition
 - 1.6.3. Artefacts
 - 1.6.4. Dermis and Epidermis
 - 1.6.5. Subcutaneous Tissue. Vessels and Other Structures
 - 1.6.6. Facial Anatomical Structures
 - 1.6.6.1. Ultrasound of the Periocular Area
 - 1.6.6.2. Ultrasound of the Nasal Region
 - 1.6.6.3. Ultrasound of the Lips
 - 1.6.6.4. Scalp Ultrasound
 - 1.6.7. Skin aging. Identification of Solar Elastosis
- 1.7. Psychological Assessment of the Patient in Aesthetic Medicine
 - 1.7.1. Psychological Disorders Related to Body Image
 - 1.7.2. Psychological Approach to the Patient in Esthetic Medicine
 - 1.7.3. Therapeutic Approach
- 1.8. Preventing Infection When Practising Aesthetic Medicine
 - 1.8.1. Use of Antiseptics in Aesthetic Medicine Consultations
 - 1.8.2. Hand Hygiene
 - 1.8.3. Use of Disinfectants in Aesthetic Medicine Consultations
 - 1.8.4. Sanitary Waste Management
- 1.9. Medical-Legal Aspects in Aesthetic Medicine
 - 1.9.1. Civil and Criminal Medical Liability
 - 1.9.2. Liability Insurance
 - 1.9.3. Regulations for Opening a Health Care Center
 - 1.9.4. Informed Consent in the Practice of Aesthetic Medicine1.9.4.1. Preparation Guidelines1.9.4.2. Generic Models
- 1.10. Quality Management in the Practice of Aesthetic Medicine
 - 1.10.1. Quality Improvement Cycle
 - 1.10.2. What is a Quality Management System?
 - 1.10.3. ISO 9001 Quality Management System: 2015. How to accredit an Aesthetic Medicine clinic?



Structure and Content | 23 tech

Module 2. Peelings. Dermocosmetics

- 2.1. General Aspects
 - 2.1.1. History Definition
 - 2.1.2. Skin Structure
 - 2.1.3. Types of Peeling and Common Indications and Other Indications
 - 2.1.4. Patient Selection: The Importance of the Medical History
 - 2.1.5. Correct Diagnosis: Wood's Light and Dermatoscope
 - 2.1.6. Informed Consent Form
- 2.2. Advance Preparation
 - 2.2.1. Skin Preparation: General Skin Care and Home Treatment
 - 2.2.2. Antiherpetic Prophylaxis
 - 2.2.3. Preanesthetic Assessment Indications
- 2.3. Superficial Peeling
 - 2.3.1. Types of Very Superficial and Superficial Peeling
 - 2.3.2. Mechanism of Action
 - 2.3.3. Indications for Superficial Peeling
 - 2.3.4. Contraindications
 - 2.3.5. Procedure
- 2.4. Medium Peeling
 - 2.4.1. Types of Medium Peeling
 - 2.4.2. Mechanism of Action
 - 2.4.3. Indications for Medium Peeling
 - 2.4.4. Contraindications
 - 2.4.5. Procedure
- 2.5. Deep Peeling
 - 2.5.1. Introduction to Deep Peeling
 - 2.5.2. Deep Peeling Patient Selection
 - 2.5.3. Deep Phenol Peeling
 - 2.5.4. Outpatient Phenol Peeling
 - 2.5.5. Procedure
- 2.6. Post Peeling Care. Adverse Effects and their Treatment
 - 2.6.1. General Recommendations and Specific Post Peeling Care
 - 2.6.2. Adverse Effects and their Treatment

tech 24 | Structure and Content

- 2.7. Introduction to Dermocosmetics
 - 2.7.1. Skin Types
 - 2.7.2. What is a Cosmetic?
 - 2.7.3. Ingredients in a Cosmetic Product
 - 2.7.4. Cosmetic Forms
 - 2.7.5. Mechanisms of Absorption of Cosmetics
- 2.8. General Cosmetic Skin Care
 - 2.8.1. Hygiene
 - 2.8.2. Hydration
 - 2.8.3. Depigmenting agents
 - 2.8.4. Photoprotection
- 2.9. Specific Cosmetic Care
 - 2.9.1. Aging
 - 2.9.2. Acne
 - 2.9.3. Other Alterations: Rosacea
- 2.10. Magistral Formulation in Cosmetics

Module 3. Applications of Botulinum Toxin in Dermatology and Esthetics. Regenerative Medicine for Esthetic Purposes

- 3.1. Types of Botulinum Toxin
 - 3.1.1. What is Botulinum Toxin?
 - 3.1.2. Characteristics and Types of Botulinum Toxin
 - 3.1.3. Mechanism of Action
- 3.2. Botulinum Toxins Authorized for Esthetic Use
 - 3.2.1. Trade Names of Botulinum Toxins Type A
 - 3.2.2. Toxins Authorized for Esthetic Use
 - 3.2.3. Toxins Authorized for Other Conditions. Botulinum Toxin Type B
 - 3.2.4. Toxin Reconstitution. Conservation
 - 3.2.5. Injection Technique
 - 3.2.6. Post-Treatment Recommendations



Structure and Content | 25 tech

- 3.3. Indications for Treatment of Expression Wrinkles
 - 3.3.1. Indications for Treatment on Forehead Wrinkles
 - 3.3.2. Indications for Treatment on Glabellar Lines
 - 3.3.3. Indications for Treatment on Periocular Wrinkles
 - 3.3.4. Indications for the Treatment of Eyebrows
 - 3.3.5. Indications for Treatment of the Suborbital Region and Nose
 - 3.3.6. Indications Treatment of Vertical Upper Lip Wrinkles
 - 3.3.7. Indications for Treatment of the Corners of the Mouth
 - 3.3.8. Indications for Treatment of the Chin
 - 3.3.9. Indications for Treatment of the Neck
- 3.4. Treatment of the Upper Third. Anatomy of Facial Marks
 - 3.4.1. Frontal Muscles. Treatment of Horizontal Forehead Wrinkles
 - 3.4.2. Glabellar Muscles. Treatment of Frown Lines and Vertical Forehead Wrinkles
 - 3.4.3. Periorbital Region Muscles. Crow's Feet Treatment
 - 3.4.4. Eyebrow Muscles. Eyebrow Lifting. Lateral Brow Lift.
 - 3.4.5. Infraorbital and Nasal Muscles. Treatment of Lower Eyelid Wrinkles. Nasal Wrinkles
- 3.5. Treatment of the Middle and Lower Third. Neck. Anatomy of Facial Marks
 - 3.5.1. Perioral Muscles. Treatment of Vertical Upper Lip Wrinkles
 - 3.5.2. Perioral Muscles. Marionette Lines. Lifting of the Corner of the Mouth
 - 3.5.3. Chin Muscles. Treatment of Chin Wrinkles
 - 3.5.4. Masseter Muscles. Treatment of Masseter Hypertrophy. Bruxism
 - 3.5.5. Neck Muscles. Treatment of Platysma
- 3.6. Treatment of Hyperhidrosis with Botulinum Toxin
 - 3.6.1. Types of Hyperhidrosis: Axillary and Palmar
 - 3.6.2. Technique of Botulinum Toxin Infiltration in Hyperhidrosis
 - 3.6.3. Truncal Anesthesia in Palmar Hyperhidrosis
 - 3.6.4. Results and Duration
- 3.7. Complications from Botulinum Toxin Application
- 3.8. Introduction to Regenerative Medicine
 - 3.8.1. Regenerative Medicine Concept
 - 3.8.2. Growth Factors

- 3.9. Applications of Regenerative Medicine in Dermatology and Esthetics. Other Medical Applications
 - 3.9.1. Application in Rejuvenation
 - 3.9.2. Other Conditions. Burns, Scars, Keloids and Stretch Marks
- 3.10. Practical Considerations and Injection Techniques
 - 3.10.1. Obtaining Growth Factors
 - 3.10.2. Skin Infiltration for Rejuvenation
 - 3.10.3. Other Esthetic Applications

Module 4. Facial Implants in Esthetics

- 4.1. Introduction to Filler Materials
 - 4.1.1. The Concept of Filler Material
 - 4.1.2. Tissue Response to Filler Materials
 - 4.1.3. History of the Use of Fillers and Facial Support Threads
 - 4.1.4. Facial Exploration Aimed at the Use of Filler Materials. Risk Zones
- 4.2. Filler Materials
 - 4.2.1. Classification of Filler Materials
 - 4.2.2. Autologous Materials: Autologous Fat, Plasmigel, etc.
 - 4.2.3. Resorbable Filler Materials
 - 4.2.4. Hyaluronic Acid
 - 4.2.5. Calcium Hydroxyapatite
 - 4.2.6. Collagen
 - 4.2.7. Polylactic Acid
 - 4.2.8. Carboxymethyl Cellulose
- 4.3. Non-Resorbable or Permanent Filler Materials
 - 4.3.1. Legal Situation
 - 4.3.2. Polymethylmethacrylate Microspheres
 - 4.3.3. Silicone
 - 4.3.4. Polyalkylimide or Alkylimide Hydrogel
 - 4.3.5. Polyacrylamide Hydrogel
 - 4.3.6. latrogenic Allogenosis

tech 26 | Structure and Content

- 4.4. Indications for the Use of Filler Materials
 - 4.4.1. Facial Diagnosis. Objective to Treat
 - 4.4.2. Injection Technique
 - 4.4.3. Approach to Treatment of the Upper Third
 - 4.4.4. Approach to Treatment of the Middle Third
 - 4.4.5. Approach to Treatment of the Lower Third
 - 4.4.6. Skin Revitalization Techniques
 - 4.4.7. Alert Areas
- 4.5. Rhino-Modeling
 - 4.5.1. Indications and Contraindications for Rhinomodeling
 - 4.5.2. Specific Anatomy. Nasal Proportions
 - 4.5.3. Materials Used for Rhino-Modeling
 - 4.5.4. Rhino-Modeling Technique
 - 4.5.5. Secondary Rhino-Modeling
 - 4.5.6. Complications and adverse effects
- 4.6. Lip Implants
 - 4.6.1. Anatomy and Proportions of the Lips
 - 4.6.2. Materials Used for the Lips
 - 4.6.3. Features of Male and Female Lips
 - 4.6.4. Lip Contouring
 - 4.6.5. Lip Volume Enhancement
 - 4.6.6. Rejuvenation of Lips and Peribucal Area
 - 4.6.7. Lip Moisturizing Technique
 - 4.6.8. Complications and adverse effects
- 4.7. Identifying Filler Materials Using Ultrasound
 - 4.7.1. Resorbable Fillers
 - 4.7.2. Semi-Permanent Fillers
 - 4.7.3. Permanent Fillers
 - 4.7.4. Ultrasound in the Management of Complications of Filler Substances





Structure and Content | 27 tech

- 4.8. Facial Support Threads
 - 4.8.1. Sutures Features and Mechanism of Action
 - 4.8.2. Indications
 - 4.8.3. Insertion Plan and Insertion Patterns
 - 4.8.4. Insertion Procedure
 - 4.8.5. Types of PDO Threads
 - 4.8.6. APTOS Threads
 - 4.8.7. Cone Yarns, Twin Needles
 - 4.8.8. Treatment Plan
 - 4.8.9. Approach to Complications and AE
 - 4.8.10. Combination with Other Tightening Treatments
- 4.9. Adverse Effects and Complications of Filler Materials
 - 4.9.1. Early General Complications, Prevention, and Treatment
 - 4.9.2. Late General Complications, Prevention, and Treatment
 - 4.9.3. Complications Associated with Hyaluronic Acid Injections
 - 4.9.4. Complications Associated with Calcium Hydroxyapatite Injections
 - 4.9.5. Complications Associated with Deep Sutures and PDO Threads
 - 4.9.6. Complications Associated with the Use of Permanent Materials
 - 4.9.7. Hyaluronidase
- 4.10. Suture and Implant Approach to the Male Patient
 - 4.10.1. Aging Process in Male Patients
 - 4.10.2. General Considerations for Filler Treatment in Male Patients
 - 4.10.3. Volume Restoration in the Middle Third
 - 4.10.4. Volume Restoration in the Lower Third
 - 4.10.5. Facial Masculinization



05 **Methodology**

This academic program offers students a different way of learning. Our methodology uses a cyclical learning approach: **Relearning.**

This teaching system is used, for example, in the most prestigious medical schools in the world, and major publications such as the **New England Journal of Medicine** have considered it to be one of the most effective.





Discover Relearning, a system that abandons conventional linear learning, to take you through cyclical teaching systems: a way of learning that has proven to be extremely effective, especially in subjects that require memorization"

tech 30 | Methodology

At TECH, we use the Case Method

What should a professional do in a given situation? Throughout the program, students will face multiple simulated clinical cases, based on real patients, in which they will have to do research, establish hypotheses, and ultimately resolve the situation. There is an abundance of scientific evidence on the effectiveness of the method. Specialists learn better, faster, and more sustainably over time.

With TECH you will experience a way of learning that is shaking the foundations of traditional universities around the world.



According to Dr. Gérvas, the clinical case is the annotated presentation of a patient, or group of patients, which becomes a "case", an example or model that illustrates some peculiar clinical component, either because of its teaching power or because of its uniqueness or rarity. It is essential that the case is based on current professional life, trying to recreate the real conditions in the physician's professional practice.

66

Did you know that this method was developed in 1912, at Harvard, for law students? The case method consisted of presenting students with real-life, complex situations for them to make decisions and justify their decisions on how to solve them. In 1924, Harvard adopted it as a standard teaching method"

The effectiveness of the method is justified by four fundamental achievements:

 Students who follow this method not only achieve the assimilation of concepts, but also a development of their mental capacity, through exercises that evaluate real situations and the application of knowledge.

2. Learning is solidly translated into practical skills that allow the student to better integrate into the real world.

- 3. Ideas and concepts are understood more efficiently, given that the example situations are based on real-life.
- Students like to feel that the effort they put into their studies is worthwhile. This then translates into a greater interest in learning and more time dedicated to working on the course.




tech 32 | Methodology

Relearning Methodology

At TECH we enhance the case method with the best 100% online teaching methodology available: Relearning.

This university is the first in the world to combine the study of clinical cases with a 100% online learning system based on repetition, combining a minimum of 8 different elements in each lesson, a real revolution with respect to the mere study and analysis of cases.

Professionals will learn through real cases and by resolving complex situations in simulated learning environments. These simulations are developed using state-of-the-art software to facilitate immersive learning.



Methodology | 33 tech

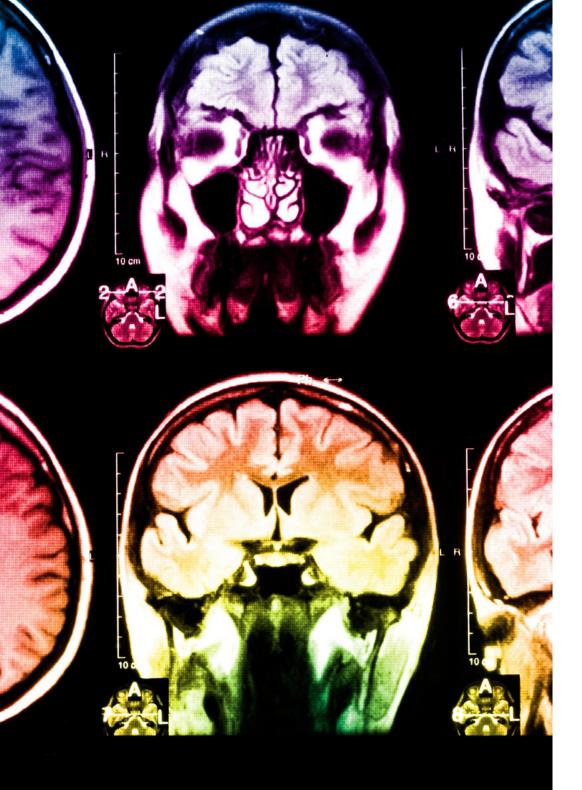
At the forefront of world teaching, the Relearning method has managed to improve the overall satisfaction levels of professionals who complete their studies, with respect to the quality indicators of the best online university (Columbia University).

With this methodology, more than 250,000 physicians have been trained with unprecedented success in all clinical specialties regardless of surgical load. Our pedagogical methodology is developed in a highly competitive environment, with a university student body with a strong socioeconomic profile and an average age of 43.5 years old.

Relearning will allow you to learn with less effort and better performance, involving you more in your specialization, developing a critical mindset, defending arguments, and contrasting opinions: a direct equation to success.

In our program, learning is not a linear process, but rather a spiral (learn, unlearn, forget, and re-learn). Therefore, we combine each of these elements concentrically.

The overall score obtained by TECH's learning system is 8.01, according to the highest international standards.



tech 34 | Methodology

This program offers the best educational material, prepared with professionals in mind:



Study Material

All teaching material is produced by the specialists who teach the course, specifically for the course, so that the teaching content is highly specific and precise.

20%

15%

3%

15%

These contents are then applied to the audiovisual format, to create the TECH online working method. All this, with the latest techniques that offer high quality pieces in each and every one of the materials that are made available to the student.



Surgical Techniques and Procedures on Video

TECH introduces students to the latest techniques, the latest educational advances and to the forefront of current medical techniques. All of this in direct contact with students and explained in detail so as to aid their assimilation and understanding. And best of all, you can watch the videos as many times as you like.



Interactive Summaries

The TECH team presents the contents attractively and dynamically in multimedia lessons that include audio, videos, images, diagrams, and concept maps in order to reinforce knowledge.

This exclusive educational system for presenting multimedia content was awarded by Microsoft as a "European Success Story".



Additional Reading

Recent articles, consensus documents and international guidelines, among others. In TECH's virtual library, students will have access to everything they need to complete their course.

Methodology | 35 tech



Expert-Led Case Studies and Case Analysis

Effective learning ought to be contextual. Therefore, TECH presents real cases in which the expert will guide students, focusing on and solving the different situations: a clear and direct way to achieve the highest degree of understanding.

20%

7%

3%

17%



Testing & Retesting

We periodically evaluate and re-evaluate students' knowledge throughout the program, through assessment and self-assessment activities and exercises, so that they can see how they are achieving their goals.



Classes

There is scientific evidence on the usefulness of learning by observing experts. The system known as Learning from an Expert strengthens knowledge and memory, and generates confidence in future difficult decisions.



Quick Action Guides

TECH offers the most relevant contents of the course in the form of worksheets or quick action guides. A synthetic, practical, and effective way to help students progress in their learning.

06 **Certificate**

The Postgraduate Diploma in Dermoaesthetic and Facial Medicine guarantees students, in addition to the most rigorous and up-to-date education, access to a Postgraduate Diploma qualification issued by TECH Global University.



56 Succes univers

Successfully complete this program and receive your university qualification without having to travel or fill out laborious paperwork"

tech 38 | Certificate

This private qualification will allow you to obtain a **Postgraduate Diploma in Dermoaesthetic and Facial Medicine** endorsed by **TECH Global University**, the world's largest online university.

TECH Global University is an official European University publicly recognized by the Government of Andorra (*official bulletin*). Andorra is part of the European Higher Education Area (EHEA) since 2003. The EHEA is an initiative promoted by the European Union that aims to organize the international training framework and harmonize the higher education systems of the member countries of this space. The project promotes common values, the implementation of collaborative tools and strengthening its quality assurance mechanisms to enhance collaboration and mobility among students, researchers and academics.

This **TECH Global University** private qualification is a European program of continuing education and professional updating that guarantees the acquisition of competencies in its area of knowledge, providing a high curricular value to the student who completes the program.

Title: Postgraduate Diploma in Dermoaesthetic and Facial Medicine

Modality: online

Duration: 6 months

Accreditation: 24 ECTS



*Apostille Convention. In the event that the student wishes to have their paper diploma issued with an apostille, TECH Global University will make the necessary arrangements to obtain it, at an additional cost.

tecn global university Postgraduate Diploma Dermoaesthetic and Facial Medicine » Modality: online » Duration: 6 months. » Certificate: TECH Global University » Credits: 24 ECTS » Schedule: at your own pace » Exams: online

Postgraduate Diploma Dermoaesthetic and Facial Medicine

