



Postgraduate Diploma

Dermatology, Tumors and Proctological Cancers

» Modality: online

» Duration: 6 months

» Certificate: TECH Global University

» Credits: 18 ECTS

» Schedule: at your own pace

» Exams: online

Website: www.techtitute.com/us/medicine/postgraduate-diploma/postgraduate-diploma-dermatology-tumors-proctological-cancers

Index

 $\begin{array}{c|c} \textbf{Introduction} & \textbf{O2} \\ \hline \textbf{Introduction} & \textbf{Objectives} \\ \hline \textbf{O3} & \textbf{O4} & \textbf{O5} \\ \hline \textbf{Course Management} & \textbf{Structure and Content} & \textbf{Methodology} \\ \hline \textbf{p. 12} & \textbf{p. 18} & \textbf{p. 22} \\ \hline \end{array}$

06 Certificate

p. 30





tech 06 | Introduction

This program will develop professional skills in relation to the diagnosis and management of condylomas, HPV infection and pre-malignant lesions. It is important to highlight the role of the proctologic surgeon in this pathology, which is becoming more frequent and often unknown and under-diagnosed.

Dermatology and management of sexually transmitted diseases should not be forgotten and, based on key points, we should deepen in different knowledge to make a correct diagnosis and an appropriate treatment.

Despite being a complex pathology involving many systems, inflammatory bowel disease has anorectal manifestations that are difficult to treat, therefore, a comprehensive assessment of both medical and surgical management is the cornerstone for a successful treatment. It is equally important to acquire updated knowledge in this constantly evolving field.

The student will learn and reinforce their knowledge about trauma, anorectal foreign bodies and benign anorectal neoplasms with special attention to therapeutic algorithms with clinical cases and illustrative images. Although it is not a topic covered in the classic proctology and pelvic floor manuals, we believe it is necessary for the student to acquire knowledge of current consultation topics such as anal esthetics, Skin Tags and Anal Bleaching.

In this program, the student will acquire basic and specific knowledge of transanal surgery. Starting with a brief review of the history of this discipline to find out what technological stage we are in and where we are heading. The student will learn that tumor staging, size and location are indications for transanal surgery, as well as what complementary tests are necessary to perform a complete a complete preoperative workup.

Although retrorectal tumors are not frequent, it is important that the student knows how to identify the indications and surgical access to these neoplasms. The illustrative videos will help the student to acquire the knowledge to perform this surgery safely. Another topic to be discussed is anastomotic sinus, a topic of current debate. We present real clinical cases and therapeutic algorithms to acquire clear and practical knowledge in the management of this complication.

This **Postgraduate Diploma in Dermatology, Tumors and Proctological Cancer** contains the most complete and up-to-date scientific program on the market. The most important features include:

- Development of a Large Number of Case Studies Presented by Experts
- · Graphic, schematic, and highly practical contents
- The latest developments and cutting-edge advances in this field
- Practical Exercises where the Self-assessment Process can be Carried Out in Order to Improve Learning
- Innovative and highly efficient methodologies
- Theoretical lessons, questions to the expert, debate forums on controversial topics, and individual reflection assignments
- Content that is accessible from any fixed or portable device with an Internet connection



A deepening of the most current knowledge in proctology and pelvic floor that will allow you to advance your skills in this area"



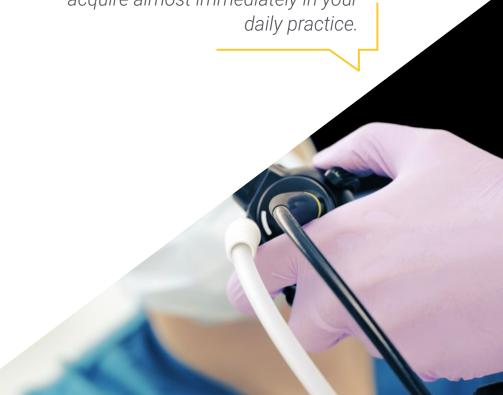
A unique Postgraduate Diploma that perfectly combines educational intensity, with the most innovative knowledge and techniques in the sector, with the flexibility that the working professional needs"

This program is focused on practicing the proposed theoretical learning. Through the most effective teaching systems, proven methods imported from the most prestigious universities in the world, you will be able to acquire new knowledge in a practical way. In this way, we strive to convert your efforts into real and immediate skills.

Our Online System is Another of the Strengths of our Educational Proposal With an interactive platform that has the advantages of the latest technological developments, we put the most interactive digital tools at your service. This way, we can offer you a learning method that can be completely adapted to your needs, so that you can perfectly balance this educational program with your personal or professional life.

This 100% online Postgraduate Diploma will allow you to balance your studies with your professional work while expanding your knowledge in this field.

A program designed to allow you to implement the knowledge that you acquire almost immediately in your daily practice.





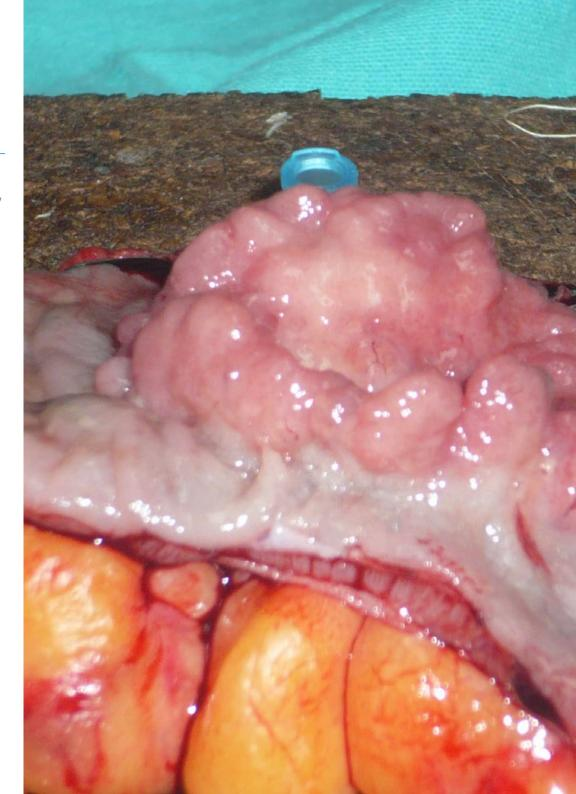


tech 10 | Objectives



General Objectives

- Delve into the knowledge of proctology and pelvic floor, with the aim of acquiring the necessary skills of anamnesis, physical examination and interpretation of complementary tests focused on mental algorithms of diagnosis and subsequent successful surgical indication of the pathologies that comprise this field of surgery
- Identify and learn the treatments and surgical techniques used for each type of proctology and pelvic floor pathology





Module 1. Dermatology of the Anal Region and STD, HPV, Anorectal Inflammatory Disease, Trauma, Benign Neoplasms, and Anal Aesthetics

- Indicate the importance of anal HPV in the incidence of anal intraepithelial neoplasia and anal squamous cell carcinoma
- Learn about the diagnosis and treatment of sexually transmitted diseases, as well as to identify their differential diagnosis
- Refresh your knowledge of anorectal inflammatory bowel disease and to understand its medical and surgical treatment
- Know the most frequent anorectal traumas and their management, as well as the management of foreign bodies
- Identify and make a differential diagnosis of benign anorectal lesions
- Understand the definitions of anal esthetics and anal bleaching

Module 2. Transanal Surgery, Retrorectal Tumors, and 3-D Reconstruction

- Acquire in-depth knowledge of the history, indications, and complementary tests of transanal surgery
- · Learn the surgical technique and tricks of transanal surgery with illustrative video clips
- Address the management and diagnosis of retrorectal tumors and the use of 3D technology in their assessment
- Know the terms related to the advances of the digital era of colorectal surgery

Module 3. Epidermoid Anal Cancer

- Review the etiology, epidemiology, clinical, and diagnostic features of epidermoid anal cancer in an interactive way
- Develop therapeutic algorithms for epidermoid anal cancer
- Know the Screening programs
- Determine surgical approaches to the management of recurrent epidermoid anal cancer
- Identify other types of malignant anal tumors and know how they are treated



Measurable and achievable objectives, which are supported by a stimulating and highly effective work system"





International Guest Director

Dr. Shehebar is a double board certified surgeon specializing in colon and rectal surgery. He received his undergraduate degree in Anthropology from New York University and then earned his medical degree from Tel Aviv University Sackler School of Medicine. Subsequently, Dr. Shehebar completed his residency in General Surgery at Montefiore Medical Center/Albert Einstein College of Medicine in the Bronx, New York.

Dr. Shehebar continued his education with a fellowship in Colon and Rectal Surgery at St. Luke's-Roosevelt Hospital Center of Columbia University College of Physicians and Surgeons in New York City. He obtained a highly specialized skill set in the treatment of benign and malignant diseases of the colon, rectum and anus and received training in advanced laparoscopic and robotic surgical techniques.

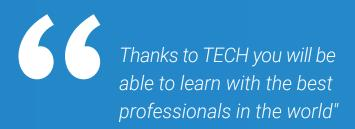
Dr. Shehebar is actively involved in the training of General Surgery residents at NYU Langone Hospital - Brooklyn. His clinical and research interests include the care of patients with inflammatory bowel disease (IBD), diverticulitis, advanced colon and rectal cancers, and complex anorectal diseases, and he approaches them all in a minimally invasive manner. He also performs screening and therapeutic colonoscopies. Dr. Shehebar has contributed to several peer-reviewed articles and has authored several chapters in well-known medical textbooks on gastrointestinal disorders.

Dr. Shehebar is a Fellow of the American College of Surgeons, the American Society of Colon and Rectal Surgeons and the New York Society of Colon and Rectal Surgeons.



Dr. A. Shehebar, Josef

- Chief of the Colorectal Surgery Unit, NYU Langone Hospital-Brooklyn
- Specialist in advanced colon and rectal cancers, inflammatory bowel disease, diverticulitis and complex anorectal diseases
- B.A. in Anthropology, New York University
- M.D. from Tel Aviv University
- Fellowship in Colon and Rectal Surgery at St. Luke's Roosevelt Hospital Center, Columbia University



Management



Dr. León Arellano, Miguel

- Physician at Hospital Universitario Fundación Jiménez Díaz
- General and Digestive System Surgeon at IMED Hospitals
- Participant in several research studies
- Lecturer in university studies and courses related to his specialty
- Master in Colorectal and Pelvic Floor Surgery at the University of Zaragoza

Professors

Dr. Guijo Castellano, Ismael

- Staff Surgeon of the General and Digestive System Surgery Service at the University Hospital Fundación Jiménez Díaz
- Coordinator of the Surgical Department of Phlebology at the Institute of Vascular Pathology of Madrid
- Surgeon of the Álvarez de la Marina Surgical Society in the Department of General and Digestive System Surgery
- Surgeon of the Angiology and Vascular Surgery Unit at the Ruber Internacional Hospital in Madrid
- PhD in Medicine and Surgery from the Autonomous University of Madrid

Dr. Jiménez Rodríguez, Rosa María

- Specialist in the Coloproctology Unit of the University Hospital Virgen del Rocío, Madrid
- Specialist in Surgery at the University Hospital Puerta del Mar
- Doctor in General Surgery and Digestive System by the University of Seville
- Degree in Medicine and Surgery from the University of Extremadura
- Máster Universitario en Coloproctología, Cirugía Colorectal y del Suelo de la Pelvis por la Universidad de Zaragoza
- Specialist Degree in Digital Teaching for Medicine from TECH Technological University
- Research and Clinical Fellowship at Memorial Sloan Kettering Cancer Center in New York City



Course Management | 17 tech

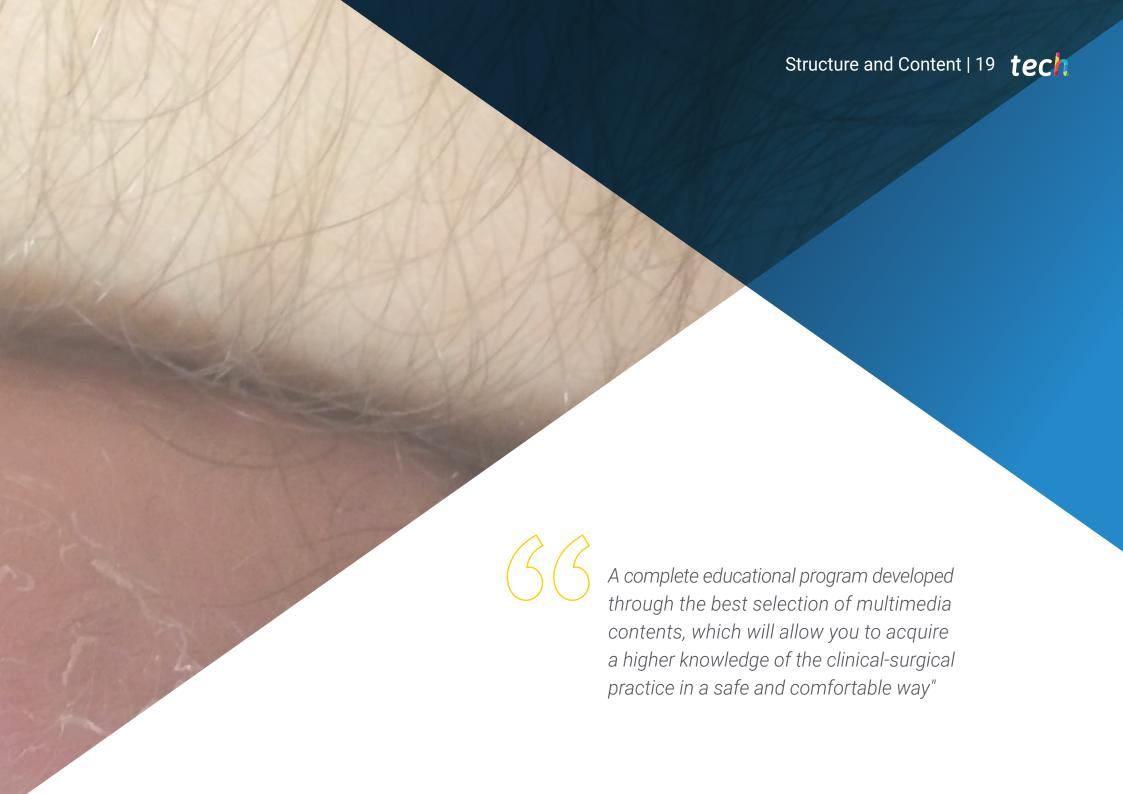
Dr. Alvarellos Pérez, Alicia

- Attending Physician of General Surgery in the Department of General and Digestive System Surgery. Villalba General University Hospital. Villalba, Spain
- Attending Physician of General Surgery in the Department of General and Digestive System Surgery. Jiménez Díaz Hospital Foundation Hospital. Madrid 2020
- Fellowship in Colorectal Surgery Colorectal Surgery Unit. General and Digestive System Surgery Department. Jiménez Díaz Hospital Foundation Hospital. Madrid 2019
- Professional Master's Degree in Laparoscopic and Minimally Invasive Surgery.
 Miguel Hernández University of Elche. Alicante, Spain
- Master's Degree in Coloproctologic Surgery of the ACS. University of Barcelona, Spain
- Degree in Medicine and Surgery from the University of Cantabria. Santander, Spain
- Resident Member of the Galician Society of Surgery. November 2016 to November 2018. Santiago de Compostela, Spain



Learn from the best in the industry and benefit from their experience in the reality of this profession"





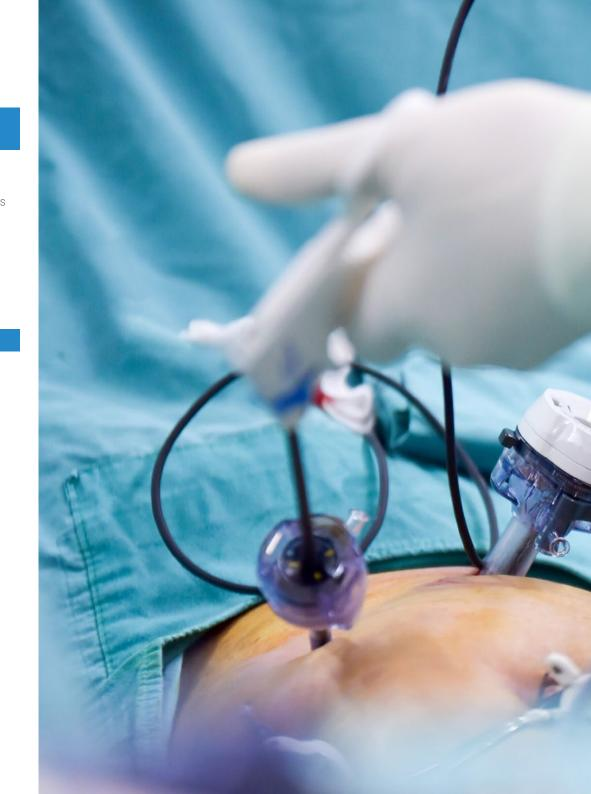
tech 20 | Structure and Content

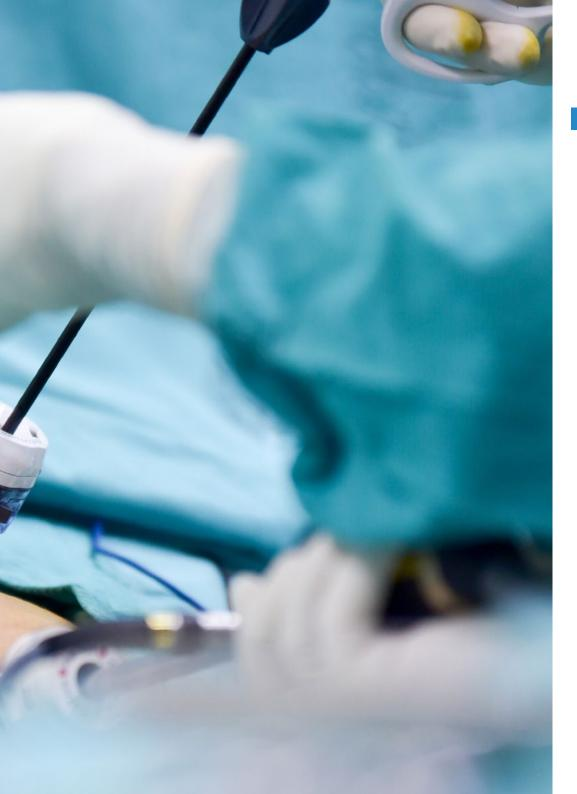
Module 1. Dermatology of the Anal Region and STD, HPV, Anorectal Inflammatory Disease, Trauma, Benign Neoplasms, and Anal Aesthetics

- 1.1. Anal Region Dermatology
- 1.2. Sexually Transmitted Diseases
- 1.3. VPH: Condylomata, Introduction to Premalignant Lesions, Clinical Picture, and Diagnosis
- 1.4. Treatment of Condylomata and Premalignant Lesions
- 1.5. VPH Prevention, Algorithms and Monitoring
- 1.6. Anorectal Inflammatory Bowel Disease
- 1.7. Anorectal Trauma and Foreign Bodies
- 1.8. Benign Anorectal Neoplasms
- 1.9. Anal Esthetics, Skin Tags, and Anal Bleaching

Module 2. Transanal Surgery, Retrorectal Tumors, and 3-D Reconstruction

- 2.1. Transanal Surgery. History, Indications, and Complementary Tests
- 2.2. Transanal Surgery: Surgical Treatment and Management Algorithm
- 2.3. Retrorectal tumors. Clinical History, Diagnosis, Complementary Tests
- 2.4. Rectrorectal tumors: surgical treatment
- 2.5. Anastomotic Sinus: Diagnosis and Treatment
- 2.6. 3-D Reconstruction
- 2.7. The Digital Era of Colorectal Surgery





Structure and Content | 21 tech

Module 3. Epidermoid Anal Cancer

- 3.1. Etiology, Epidemiology, and Tumor Types
- 3.2. Clinical Diagnosis
- 3.3. Staging and Histology
- 3.4. Treatment
- 3.5. Monitoring Protocols and Quality of Life
- 3.6. Screening
- 3.7. Relapse Management
- 3.8. Other Types of Malignant Tumors



A unique, key and decisive educational experience to boost your professional development that will put you at the forefront of the professional world"





tech 24 | Methodology

At TECH we use the Case Method

What should a professional do in a given situation? Throughout the program, students will face multiple simulated clinical cases, based on real patients, in which they will have to do research, establish hypotheses, and ultimately resolve the situation. There is an abundance of scientific evidence on the effectiveness of the method. Specialists learn better, faster, and more sustainably over time.

With TECH you will experience a way of learning that is shaking the foundations of traditional universities around the world.



According to Dr. Gérvas, the clinical case is the annotated presentation of a patient, or group of patients, which becomes a "case", an example or model that illustrates some peculiar clinical component, either because of its teaching power or because of its uniqueness or rarity. It is essential that the case is based on current professional life, trying to recreate the real conditions in the physician's professional practice.



Did you know that this method was developed in 1912, at Harvard, for law students? The case method consisted of presenting students with real-life, complex situations for them to make decisions and justify their decisions on how to solve them. In 1924, Harvard adopted it as a standard teaching method"

The effectiveness of the method is justified by four fundamental achievements:

- Students who follow this method not only achieve the assimilation of concepts, but also a development of their mental capacity, through exercises that evaluate real situations and the application of knowledge.
- 2. Learning is solidly translated into practical skills that allow the student to better integrate into the real world.
- 3. Ideas and concepts are understood more efficiently, given that the example situations are based on real-life.
- 4. Students like to feel that the effort they put into their studies is worthwhile. This then translates into a greater interest in learning and more time dedicated to working on the course.





Relearning Methodology

At TECH we enhance the case method with the best 100% online teaching methodology available: Relearning.

This university is the first in the world to combine the study of clinical cases with a 100% online learning system based on repetition, combining a minimum of 8 different elements in each lesson, a real revolution with respect to the mere study and analysis of cases.

Professionals will learn through real cases and by resolving complex situations in simulated learning environments. These simulations are developed using state-of-the-art software to facilitate immersive learning.



Methodology | 27 tech

At the forefront of world teaching, the Relearning method has managed to improve the overall satisfaction levels of professionals who complete their studies, with respect to the quality indicators of the best online university (Columbia University).

With this methodology, more than 250,000 physicians have been trained with unprecedented success in all clinical specialties regardless of surgical load. Our pedagogical methodology is developed in a highly competitive environment, with a university student body with a strong socioeconomic profile and an average age of 43.5 years old.

Relearning will allow you to learn with less effort and better performance, involving you more in your specialization, developing a critical mindset, defending arguments, and contrasting opinions: a direct equation to success.

In our program, learning is not a linear process, but rather a spiral (learn, unlearn, forget, and re-learn). Therefore, we combine each of these elements concentrically.

The overall score obtained by TECH's learning system is 8.01, according to the highest international standards.

tech 28 | Methodology

This program offers the best educational material, prepared with professionals in mind:



Study Material

All teaching material is produced by the specialists who teach the course, specifically for the course, so that the teaching content is highly specific and precise.

These contents are then applied to the audiovisual format, to create the TECH online working method. All this, with the latest techniques that offer high quality pieces in each and every one of the materials that are made available to the student.



Surgical Techniques and Procedures on Video

TECH introduces students to the latest techniques, the latest educational advances and to the forefront of current medical techniques. All of this in direct contact with students and explained in detail so as to aid their assimilation and understanding. And best of all, you can watch the videos as many times as you like.



Interactive Summaries

The TECH team presents the contents attractively and dynamically in multimedia lessons that include audio, videos, images, diagrams, and concept maps in order to reinforce knowledge.

This exclusive educational system for presenting multimedia content was awarded by Microsoft as a "European Success Story".





Additional Reading

Recent articles, consensus documents and international guidelines, among others. In TECH's virtual library, students will have access to everything they need to complete their course.

Expert-Led Case Studies and Case Analysis

Effective learning ought to be contextual. Therefore, TECH presents real cases in which the expert will guide students, focusing on and solving the different situations: a clear and direct way to achieve the highest degree of understanding.



Testing & Retesting

We periodically evaluate and re-evaluate students' knowledge throughout the program, through assessment and self-assessment activities and exercises, so that they can see how they are achieving their goals.



Classes

There is scientific evidence on the usefulness of learning by observing experts.

The system known as Learning from an Expert strengthens knowledge and memory, and generates confidence in future difficult decisions.



Quick Action Guides

TECH offers the most relevant contents of the course in the form of worksheets or quick action guides. A synthetic, practical, and effective way to help students progress in their learning.









tech 32 | Certificate

This program will allow you to obtain your **Postgraduate Diploma in Dermatology, Tumors and Proctological Cancers** endorsed by **TECH Global University**, the world's largest online university.


TECH Global University is an official European University publicly recognized by the Government of Andorra (*official bulletin*). Andorra is part of the European Higher Education Area (EHEA) since 2003. The EHEA is an initiative promoted by the European Union that aims to organize the international training framework and harmonize the higher education systems of the member countries of this space. The project promotes common values, the implementation of collaborative tools and strengthening its quality assurance mechanisms to enhance collaboration and mobility among students, researchers and academics.

This **TECH Global University** title is a European program of continuing education and professional updating that guarantees the acquisition of competencies in its area of knowledge, providing a high curricular value to the student who completes the program.

Title: Postgraduate Diploma in Dermatology, Tumors and Proctological Cancers

ECTS: 18

Official No of Hours: 450 h.



health
guarantee
techniq
techniq
university

Postgraduate Diploma Dermatology, Tumors and Proctological Cancers

- » Modality: online
- » Duration: 6 months
- » Certificate: **TECH Global University**
- » Credits: 18 ECTS
- » Dedication: 16h/week
- » Schedule: at your own pace
- » Exams: online

