



Postgraduate Diploma

The Biochemical Laboratory in the Field of Clinical Analysis

» Modality: online

» Duration: 6 months

» Certificate: TECH Global University

» Credits: 18 ECTS

» Schedule: at your own pace

» Exams: online

Website: www.techtitute.com/us/medicine/postgraduate-diploma/postgraduate-diploma-biochemical-laboratory-field-clinical-analysis

Index

06

Certificate

p. 30





tech 06 | Introduction

Biochemistry is defined as the science that studies living beings at the molecular level, being a more modern discipline than others such as biology and chemistry and, therefore, its development has been slower. However, in recent decades, Biochemistry has experienced a great boost due to the advancement of research techniques, thus allowing for the possibility of a more molecular and scientific development of Medicine.

The most clinical part of this modality is oriented to analysis in hospital laboratories that allows patient care as clinical support for physicians. Therefore, research in clinical biochemistry or biomedicine is an essential science nowadays as it serves to study the molecular mechanisms of the physiological processes that occur in our organism and at the same time, it allows us to investigate the failure of these physiological processes and their consequences for health.

This Postgraduate Diploma addresses the biochemical base underlying the molecular pathology of diseases. It develops the physiological regulation that governs the correct functioning of biochemical processes, as well as the reasons why the interruption or incorrect functioning of these processes leads to the development of a pathology.

It also analyzes the molecular basis that initiates biochemically based pathologies and their diagnosis by means of the management of analytical parameters through the practical resolution of clinical cases. Practical learning through clinical cases is a fundamental part of the work of the module, with a view to the work environment.

It addresses the molecular origin of diseases with the biochemical parameters to which they are associated in laboratory diagnostic tests. This training is the foundation of any clinical laboratory in the hospital setting and provides students with the necessary tools for their professional development.

This **Postgraduate Diploma in TThe Biochemical Laboratory in the Field of Clinical Analysis** offers you the advantages of a high-level scientific, teaching and technological course. These are some of its most notable features:

- Latest technology in online teaching software.
- Highly visual teaching system, supported by graphic and schematic contents that are easy to assimilate and understand.
- Practical cases presented by practising experts.
- State-of-the-art interactive video systems.
- Teaching supported by telepractice.
- Continuous updating and recycling systems.
- Autonomous learning: full compatibility with other occupations.
- Practical exercises for self-evaluation and learning verification.
- Support groups and educational synergies: questions to the expert, debate and knowledge forums.
- Communication with the teacher and individual reflection work.
- Content that is accessible from any fixed or portable device with an Internet connection.
- Supplementary documentation databases are permanently available, even after the course.



With this Postgraduate Diploma you will be able to combine high intensity training with your personal and professional life, achieving your goals in a simple and real way"



A highly skilled course which will allow you to become a highly competent professional in biochemistry in a clinical analysis laboratory"

The teachers of this Postgraduate Diploma are professionals currently working in a modern and accredited Clinical Laboratory with a very solid training base and up-to-date knowledge in both scientific and purely technical disciplines.

In this way, we ensure that we provide you with the training update we are aiming for. A multidisciplinary team of professionals trained and experienced in different environments, who will cover the theoretical knowledge in an efficient way, but, above all, will put the practical knowledge derived from their own experience at the service of the course: one of the differential qualities of this course.

This mastery of the subject is complemented by the effectiveness of the methodological design of this Postgraduate Diploma in The Biochemistry Laboratory in the Field of Clinical Analysis. Developed by a multidisciplinary team of experts, who integrate the latest advances in educational technology. This way, you will be able to study with a range of comfortable and versatile multimedia tools that will give you the operability you need in your training.

The design of this program is based on Problem-Based Learning: an approach that conceives learning as an eminently practical process. To achieve this remotely, we will use telepractice: with the help of an innovative interactive video system and Learning from an Expert, you will be able to acquire the knowledge as if you were facing the scenario you are learning at that moment. A concept that will allow you to integrate and fix learning in a more realistic and permanent way.

The learning of this Specialization is based on the most advanced didactic means in online teaching to guarantee that your efforts will have the best possible results.

Our innovative telepractice concept will give you the opportunity to learn through an immersive experience, which will provide you with a faster integration and a much more realistic view of the contents: "Learning from an Expert"







tech 10 | Objectives



General Objectives

- * Analyze the molecular basis of biochemically based pathologies.
- Develop skills in the management and analysis of biochemical diagnosis parameters.
- Identify and define diseases with a biochemical base through analysis and practical cases.
- Apply different biochemical analytical techniques to the diagnosis of human diseases.
- Establish the molecular bases of human diseases.
- Know the routine procedures used in the field of biomedicine and the clinical analysis for generating, transmiting and divulging the scientific information.
- Develop skills for the analysis, synthesis and critical reasoning in the application of the scientific method.
- Analyze the different physiological functions.
- Determine common diseases in human beings.
- Substantiate diagnostic tests.
- · Highlight the molecular markers of the different physiological alterations.



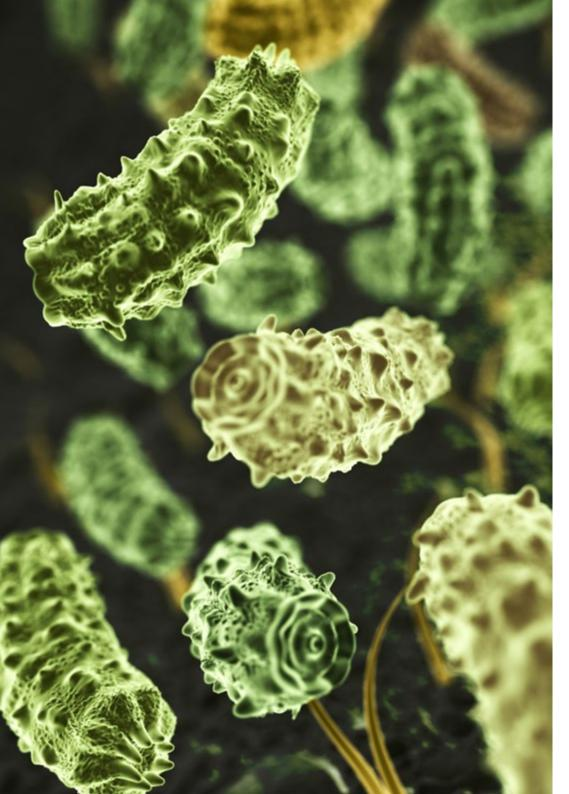
Specific Objectives

Module 1 Biochemistry I

- Critically and thoroughly analyse the analytical data to perform a molecular diagnosis.
- Propose specific biochemical tests for the diagnosis of a molecular disease.
- Develop practical skills in the management of reference intervals and critical biochemical parameters for diagnosis.
- Collect and review scientific literature in an agile and exhaustive manner to conduct molecular diagnostics.
- Demonstrate the capacity to understand and explain the physiological and pathological mechanisms from a molecular perspective.
- Explain the applications of biochemical analysis in the clinical diagnosis of diseases.
- Identify the importance and complexity of the regulation of the biochemical processes that give rise to the various functions of the organism.

Module 2 Biochemistry II

- Develop specialised knowledge of the different molecular mechanisms implicated in the biological process.
- Analyze the rrelative problems in the molecular bases of physiological processes and their consequences.
- Gain advanced knowledge in relation to the genetic bases of diseases.
- Demonstrate a good management of laboratory practice with clinical orientation.
- Analyze the experimental approximations and their limitations.
- Interpret scientific results and establish a relationship between those results and the genetic bases of the disease.



• Identify the applications of molecular diagnostic applications in clinical practice.

Module 3 Biochemistry III

- Develop specialized knowledge about motor function disorders and their diagnosis
- Associate the cardiac alterations with their molecular markers.
- Define specific kidney and liver diseases.
- Develop specialized knowledge of gastrointestinal alterations
- * Associate neurodegenerative diseases with their molecular bases.
- Analyze the alterations of various endocrine glands.
- Examine the different diagnosis techniques.



A boost to your CV that will give you the competitiveness of the best prepared professionals in the labor market"





International Guest Director

Jeffrey Jhang, M.D. is a dedicated expert in Clinical Pathology and Laboratory Medicine. He has won several awards in these areas, including the Dr. Joseph G. Fink Award from the Columbia University College of Medicine and Surgery, among other recognitions from the College of American Pathologists.

His scientific leadership has been latent thanks to his exhaustive work as Medical Director of the Clinical Laboratory Center, attached to the Icahn School of Medicine at Mount Sinai. At the same institution, he coordinates the Department of Transfusion Medicine and Cell Therapy. In addition, Dr. Jhang has held management positions in the Clinical Laboratory at the Langone Health Center of New York University and as Chief of the Laboratory Service at Tisch Hospital.

Through these experiences, the expert has mastered different functions such as the supervision and management of laboratory operations, complying with the main regulatory standards and protocols. In turn, he has collaborated with interdisciplinary teams to contribute to the accurate diagnosis and care of different patients. On the other hand, he has spearheaded initiatives to improve the quality, performance and efficiency of analytical technical facilities.

At the same time, Dr. Jhang is a prolific academic author. His articles are related to scientific research in different health fields ranging from Cardiology to Hematology. In addition, he is a member of several national and international committees that outline regulations for hospitals and laboratories around the world. He is also a regular speaker at congresses, a guest medical commentator on television programs and has participated in several books.



Dr. Jhang, Jeffrey

- Director of Clinical Laboratories at NYU Langone Health, New York, United States
- Director of Clinical Laboratories at NYU Tisch Hospital, New York
- Professor of Pathology at the NYU Grossman School of Medicine
- Medical Director of the Clinical Laboratory Center at Mount Sinai Health System
- Director of the Blood Bank and Transfusion Service at Mount Sinai Hospital
- Director of Hematology and Coagulation Specialty Laboratory at Columbia University Irving Medical Center
- Director of the Parathyroid Tissue Collection and Processing Center at Columbia
- University Irving Medical Center
- Assistant Director of Transfusion Medicine at Columbia University Irving Medical Center
- Transfusion Medicine Specialist at the New York Blood Bank
- M.D. from the Icahn School of Medicine at Mount Sinai
- Anatomic and Clinical Pathology Residency at NewYork-Presbyterian Hospital
- Member of: American Society for Clinical Pathology College of American Pathologists



Thanks to TECH, you will be able to learn with the best professionals in the world"

tech 14 | Objectives

Management



Ms. Cano Armenteros, Montserrat

- Bachelor's Degree in Biology. University of Alicante
- Master'a Degree in Clinical Trials University of Seville
- Official Professional Master's Degree in Primary Care Research by the Miguel Hernández University of Alicante for the Doctorate Recognition from the University of Chicago, USA Outstanding.
- Certificate of Pedagogical Aptitude (CAP) University of Alicante

Professors

MSc. Cela Rodríguez, Carmela

- Degree in Biochemistry from the Complutense University of Madrid, 2019.
- Research Master's Degree in Immunology from the Complutense University Madrid (2020).
- Research Master's Degree in Immunology. Complutense University of Madrid (2019/2020) Average Mark: 9.6/10
- Master's Thesis: "Preclinical targeting of T-ALL relapse using a novel immunotherapy with anti-pre-TCR CAR-T cells" Honorary Degree
- Degree in Biochemistry Complutense University of Madrid (2015-2019).
 Average Mark: 8.42/10
- Erasmus+ Placement. Trinity College Dublin (2018-2019).
- Degree Thesis: "Synthesis and characterization of nanomaterials with biomedical applications". Qualification 9.8.

Ms. Utrilla Carriazo, Carmen Lucía

- Degree in Biochemistry from the Complutense University of Madrid, 2019.
- Master's Degree in Neurosciences from the Complutense University Madrid (2019 -2020).
- Degree in Biochemistry from the Complutense University Madrid (2015 2019).

Ms. Solar Málaga, Soraya

- Master's Degree in Agri-Food Production from the University of Cadiz in 2020.
- Several training courses related to the agri-food industry and HACCP-based selfmonitoring systems.







tech 18 | Structure and Content

Module 1 Biochemistry I

- 1.1. Biochemical and Molecular Base of Diseases.
 - 1.1.1. Genetic Alterations
 - 1.1.2. Cell Signaling Alterations
 - 1.1.3. Metabolism Alterations
- 1.2. Metabolism of Nutrients
 - 1.2.1. Concept of Metabolism
 - 1.2.2. Biochemical Phases of Nutrition: Digestion, Transport, Metabolism, Excretion
 - 1.2.3. Clinical Laboratory in the Study of Alterations in Digestion, Absorption and Metabolism of Nutrients
- 1.3. Biochemical Study of Vitamins and Vitamin Deficiency
 - 1.3.1. Liposoluble Vitamins
 - 1.3.2. Hydrosoluble Vitamins
 - 1.3.3. Vitamin Deficiencies
- 1.4. Biochemical Study of Protein Alterations and Nitrogen Compounds
 - 1.4.1. Plasmatic Proteins
 - 1.4.2. Clinical Enzymology
 - 1.4.3. Evaluation of Biochemical Markers in Renal Function
- 1.5. Biochemical Study of Carbohydrate Metabolism Regulation and its Pathophysiological Alterations
 - 1.5.1. Hypoglycemia
 - 1.5.2. Hyperglycemia
 - 1.5.3. Diabetes Mellitus: Diagnosis and Monitoring in a Clinical Laboratory
- 1.6. Biochemical Study of the Pathophysiological Alterations of Lipids and Plasma Lipoproteins
 - 1.6.1. Lipoproteins
 - 1.6.2. Primary Dyslipidemia
 - 1.6.3. Hyperlipoproteinemia
 - 1.6.4. Sphingolipidosis
- 1.7. Biochemistry of Blood in a Chemical Laboratory
 - 1.7.1. Blood Hemostasis
 - 1.7.2. Coagulation and Fibrinolysis
 - 1.7.3. Biochemical Analysis of Iron Metabolism

- 1.8. Mineral Metabolism and its Clinical Alterations
 - 1.8.1. Calcium Homeostasis
 - 1.8.2. Phosphorus Homeostasis
 - 1.8.3. Magnesium Homeostasis
 - 1.8.4. Biochemical Markers of Bone Remodeling
- 1.9. Acid-Base Balance and Peripheral Blood Gas Study
 - 1.9.1. Acid-Base Balance
 - 1.9.2. Peripheral Blood Gasometry
 - 1.9.3. Gasometry Markers
- 1.10. Hydroelectrolyte Balance and its Alterations
 - 1.10.4. Sodium
 - 1.10.5. Potassium
 - 1.10.6. Chlorine

Module 2 Biochemistry II

- 2.1. Congenital Alterations of Carbohydrate Metabolism
 - 2.1.1. Alterations in the Digestion and Intestinal Absorption of Carbohydrates
 - 2.1.2. Galactose Metabolism Alterations
 - 2.1.3. Fructose Metabolism Alterations
 - 2.1.4. Glucogen Metabolism Alterations
 - 2.1.4.1. Glucogenesis: Types
- 2.2. Congenital Alterations of Amino Acid Metabolism
 - 2.2.1. Aromatic Amino Acid Metabolism Alterations
 - 2.2.1.1. Phenylketonuria.
 - 2.2.1.2. Glutaric Aciduria Type 1
 - 2.2.2. Alterations of Branched Amino Acid Metabolism
 - 2.2.2.1. Maple Syrup Urine Disease
 - 2.2.2. Isovaleric Acidemia
 - 2.2.3. Alterations in the Metabolism of Sulfur Amino Acids
 - 2.2.3.1. Homocysturia
- 2.3. Congenital Alterations of Lipid Metabolism
 - 2.3.1. Beta-Oxidation of Fatty Acids
 - 2.3.1.1. Introduction to Beta-Oxidation of Fatty Acids
 - 2.3.1.2. Fatty Acid Beta-Oxidation Alterations

Structure and Content | 19 tech

	2.3.2.	Carnitine Cycle				
		2.3.2.1. Introduction to Carnitine Cycle				
		2.3.2.2. Carnitine Cycle Alterations				
2.4.	Urea Cycle Disorders					
	2.4.1.	1. Urea Cycle				
	2.4.2.	Genetic Alterations of the Urea Cycle				
		2.4.2.1. Ornithine Transcarbamylase (OTC) Deficiency				
		2.4.2.2. Other Urea Cycle Disorders				
	2.4.3.	Diagnosis and Treatment of Urea Cycle Diseases				
2.5.	Molecular Pathologies of Nucleotide Bases Alterations of Purine and Pyrimidine Metabolism					
	2.5.1.					
	2.5.2.	Purine Metabolism Disorders				
	2.5.3.	Pyrimidine Metabolism Disorders.				
	2.5.4.	Diagnosis of Purine and Pyrimidine Disorders				
2.6.	Porphyrias. Alterations in the Synthesis of the Heme Group					
	2.6.1.	Heme Group Synthesis				
	2.6.2.	Porphyrias: Types				
		2.6.2.1. Liver Porphyrias				
		2.6.2.1.1. Acute Porphyrias				
		2.6.2.2. Hematopoietic Porphyrias				
	2.6.3.	Diagnosis and Treatment of Porphyrias				
2.7.	Jaundice Bilirubin Metabolism Disorders					
	2.7.1.	Introduction to Bilirubin Metabolism				
	2.7.2.	Congenital Jaundice				
		2.7.2.1. Unconjugated Hyperbilirubinemia				
		2.7.2.2. Conjugated Hyperbilirubinemia				
	2.7.3.	Diagnosis and Treatment of Jaundice				
2.8.	Oxidative Phosphorylation					
	2.8.1. Mitochondria					
		2.8.1.1. Mitochondrial Enzyme and Protein Constituents				
	2.8.2.	Electronic Transport Chain				
		2.8.2.1. Electronic Transporters				

2.8.2.2. Electronic Complexes

- 2.8.3. Coupling of Electronic Transport to ATP Synthesis

 2.8.3.1. ATP Synthase
 2.8.3.2. Oxidative Phosphorylation Uncoupling Agents

 2.8.4. NADH Shuttle
 2.9. Mitochondrial Disorders

 2.9.1. Maternal Inheritance
 2.9.2. Heteroplasmy and Homoplasmy
 - 2.9.3. Mitochondrial Diseases
 2.9.3.1. Leber Hereditary Optic Neuropathy
 2.9.3.2. Leigh Disease
 2.9.3.3. MELAS Syndrome
 2.9.3.4. Myoclonic Epilepsy with Ragged Red Fibers (MERRF)
 2.9.4. Diagnosis and Treatment of Mitochondrial Diseases
- 2.10. Other Disorders Produced by Alterations in Other Organelles 2.10.1. Lysosomes

2.10.1.1. Lysosomal Diseases
2.10.1.1.1. Sphingolipidosis
2.10.1.1.2. Mucopolysaccharidosis

2.10.2. Peroxisomes
2.10.2.1. Lysosomal Diseases
2.10.2.1.1. Zellweger Syndrome

2.10.3. Golgi Apparatus
2.10.3.1. Golgi Apparatus Diseases
2.10.3.1.1. Mucolipidosis II

tech 20 | Structure and Content

Module 3 Biochemistry III

- 3.1.1. Overview of Motor Function and Osteoarticular System
- 3.1.2. Alterations of Motor Function
- 3.1.3. Diagnosis of Alterations of Motor Function
 - 3.1.3.1. Diagnostic Techniques
 - 3.1.3.2. Molecular Markers
- 3.2. Study of Cardiac Function
 - 3.2.1. Overview of Cardiac Function
 - 3.2.2. Alterations of Cardiac Function
 - 3.2.3. Diagnosis of Alterations of Cardiac Function
 - 3.2.3.1. Diagnostic Techniques
 - 3.2.3.2. Molecular Markers
- 3.3. Study of Renal Function
 - 3.3.1. Overview of Renal Function
 - 3.3.2. Alterations of Renal Function
 - 3.3.3. Diagnosis of Alterations of Renal Function
 - 3.3.3.1. Diagnostic Techniques
 - 3.3.3.2. Molecular Markers
- 3.4. Study of Liver Function
 - 3.4.1. Overview of Liver Function
 - 3.4.2. Alterations of Liver Function
 - 3.4.3. Diagnosis of Alterations of Liver Function
 - 3.4.3.1. Diagnostic Techniques
 - 3.4.3.2. Molecular Markers
- 3.5. Study of Neurological Function
 - 3.5.1. Overview of Neurological Function
 - 3.5.2. Alterations in Neurological Function (Neurodegenerative Diseases)
 - 3.5.3. Diagnosis of Alterations of Neurological Function
 - 3.5.3.1. Diagnostic Techniques
 - 3.5.3.2. Molecular Markers



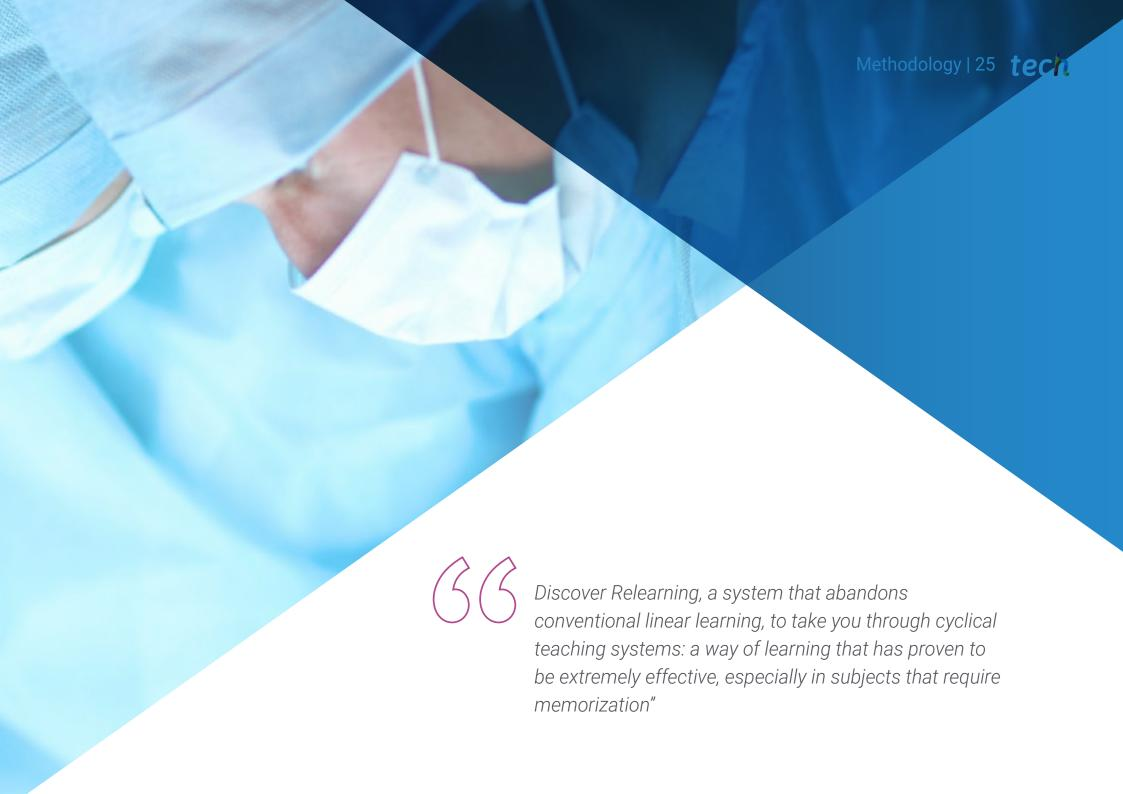


Structure and Content | 21 tech

3.6.	Study of	f Hypotha	alamic and	d Pituitary	Functions

- 3.6.1. Overview of Hypothalamic and Pituitary Functions
- 3.6.2. Alterations in Hypothalamic and Pituitary Functions
- 3.6.3. Diagnosis of Alterations in Hypothalamic and Pituatry Functions
 - 3.6.3.1. Diagnostic Techniques
 - 3.6.3.2. Molecular Markers
- 3.7. Study of Pancreatic Function
 - 3.7.1. Overview of Pancreatic Function
 - 3.7.2. Alterations of Pancreatic Function
 - 3.7.3. Diagnosis of Alterations in Pancreatic Function
 - 3.7.3.1. Diagnostic Techniques
 - 3.7.3.2. Molecular Markers
- 3.8. Study of Thyroid and Parathyroid Function
 - 3.8.1. Overview of Thyroid and Parathyroid Functions
 - 3.8.2. Alterations of Thyroid and Parathyroid Function
 - 3.8.3. Diagnosis of Alterations in Thyroid and Parathyroid Functions
 - 3.8.3.1. Diagnostic Techniques
 - 3.8.3.2. Molecular Markers
- 3.9. Study of Adrenal Gland Function
 - 3.9.1. Overview of Adrenal Gland Function
 - 3.9.2. Alterations of Adrenal Gland Function
 - 3.9.3. Diagnosis of Alterations in Adrenal Gland Function
 - 3.9.3.1. Diagnostic Techniques
 - 3.9.3.2. Molecular Markers
- 3.10. Study of Gonad Function
 - 3.10.1. Overview of Gonad Function
 - 3.10.2. Alterations of Gonad Function
 - 3.10.3. Diagnosis of Alterations in Gonad Function
 - 3.10.3.1. Diagnostic Techniques
 - 3.10.3.2. Molecular Markers





tech 26 | Methodology

At TECH we use the Case Method

What should a professional do in a given situation? Throughout the program, students will face multiple simulated clinical cases, based on real patients, in which they will have to do research, establish hypotheses, and ultimately resolve the situation. There is an abundance of scientific evidence on the effectiveness of the method. Specialists learn better, faster, and more sustainably over time.

With TECH you will experience a way of learning that is shaking the foundations of traditional universities around the world.



According to Dr. Gérvas, the clinical case is the annotated presentation of a patient, or group of patients, which becomes a "case", an example or model that illustrates some peculiar clinical component, either because of its teaching power or because of its uniqueness or rarity. It is essential that the case is based on current professional life, trying to recreate the real conditions in the physician's professional practice.



Did you know that this method was developed in 1912, at Harvard, for law students? The case method consisted of presenting students with real-life, complex situations for them to make decisions and justify their decisions on how to solve them. In 1924, Harvard adopted it as a standard teaching method.

The effectiveness of the method is justified by four fundamental achievements:

- Students who follow this method not only achieve the assimilation of concepts, but also a development of their mental capacity, through exercises that evaluate real situations and the application of knowledge.
- 2. Learning is solidly translated into practical skills that allow the student to better integrate into the real world.
- 3. Ideas and concepts are understood more efficiently, given that the example situations are based on real-life.
- 4. Students like to feel that the effort they put into their studies is worthwhile. This then translates into a greater interest in learning and more time dedicated to working on the course.





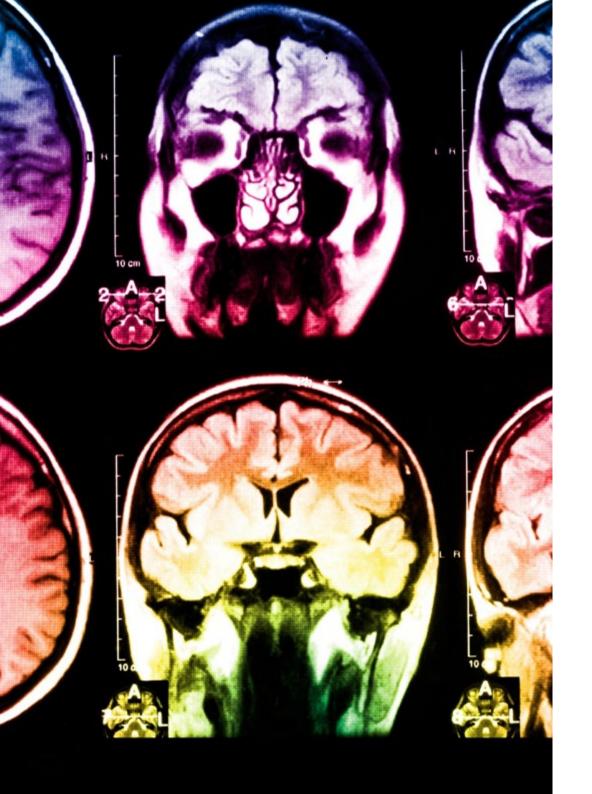
Relearning Methodology

At TECH we enhance the Harvard case method with the best 100% online teaching methodology available: Relearning.

This university is the first in the world to combine the study of clinical cases with a 100% online learning system based on repetition, combining a minimum of 8 different elements in each lesson, a real revolution with respect to the mere study and analysis of cases.

Professionals will learn through real cases and by resolving complex situations in simulated learning environments. These simulations are developed using state-of-theart software to facilitate immersive learning.





Methodology | 29 tech

At the forefront of world teaching, the Relearning method has managed to improve the overall satisfaction levels of professionals who complete their studies, with respect to the quality indicators of the best online university (Columbia University).

With this methodology, more than 250,000 physicians have been trained with unprecedented success in all clinical specialties regardless of surgical load. Our pedagogical methodology is developed in a highly competitive environment, with a university student body with a strong socioeconomic profile and an average age of 43.5 years old.

Relearning will allow you to learn with less effort and better performance, involving you more in your specialization, developing a critical mindset, defending arguments, and contrasting opinions: a direct equation to success.

In our program, learning is not a linear process, but rather a spiral (learn, unlearn, forget, and re-learn). Therefore, we combine each of these elements concentrically.

The overall score obtained by TECH's learning system is 8.01, according to the highest international standards.

This program offers the best educational material, prepared with professionals in mind:



Study Material

All teaching material is produced by the specialists who teach the course, specifically for the course, so that the teaching content is highly specific and precise.

These contents are then applied to the audiovisual format, to create the TECH online working method. All this, with the latest techniques that offer high-quality pieces in each and every one of the materials that are made available to the student.



Surgical Techniques and Procedures on Video

TECH introduces students to the latest techniques, the latest educational advances and to the forefront of current medical techniques. All of this in direct contact with students and explained in detail so as to aid their assimilation and understanding. And best of all, you can watch the videos as many times as you like.



Interactive Summaries

The TECH team presents the contents attractively and dynamically in multimedia lessons that include audio, videos, images, diagrams, and concept maps in order to reinforce knowledge.

This exclusive educational system for presenting multimedia content was awarded by Microsoft as a "European Success Story".



Additional Reading

Recent articles, consensus documents and international guidelines, among others. In TECH's virtual library, students will have access to everything they need to complete their course.



17% 7%

Expert-Led Case Studies and Case Analysis

Effective learning ought to be contextual. Therefore, TECH presents real cases in which the expert will guide students, focusing on and solving the different situations: a clear and direct way to achieve the highest degree of understanding.



Testing & Retesting

We periodically evaluate and re-evaluate students' knowledge throughout the program, through assessment and self-assessment activities and exercises, so that they can see how they are achieving their goals.



Classes

There is scientific evidence on the usefulness of learning by observing experts.

The system known as Learning from an Expert strengthens knowledge and memory, and generates confidence in future difficult decisions.



Quick Action Guides

TECH offers the most relevant contents of the course in the form of worksheets or quick action guides. A synthetic, practical, and effective way to help students progress in their learning.







tech 32 | Certificate

This program will allow you to obtain your **Postgraduate Diploma in The Biochemical Laboratory in the Field of Clinical Analysis** endorsed by **TECH Global University**, the world's largest online university.

TECH Global University is an official European University publicly recognized by the Government of Andorra (*official bulletin*). Andorra is part of the European Higher Education Area (EHEA) since 2003. The EHEA is an initiative promoted by the European Union that aims to organize the international training framework and harmonize the higher education systems of the member countries of this space. The project promotes common values, the implementation of collaborative tools and strengthening its quality assurance mechanisms to enhance collaboration and mobility among students, researchers and academics.

This **TECH Global University** title is a European program of continuing education and professional updating that guarantees the acquisition of competencies in its area of knowledge, providing a high curricular value to the student who completes the program.

Title: Postgraduate Diploma in The Biochemical Laboratory in the Field of Clinical Analysis

Modality: online

Duration: 6 months

Accreditation: 18 ECTS



Mr./Ms. ______, with identification document _____ has successfully passed and obtained the title of:

Postgraduate Diploma in The Biochemical Laboratory in the Field of Clinical Analysis

This is a program of 450 hours of duration equivalent to 18 ECTS, with a start date of dd/mm/yyyy and an end date of dd/mm/yyyy.

TECH Global University is a university officially recognized by the Government of Andorra on the 31st of January of 2024, which belongs to the European Higher Education Area (EHEA).

In Andorra la Vella, on the 28th of February of 2024



tech global university

Postgraduate Diploma The Biochemical Laboratory in the Field of Clinical Analysis

- » Modality: online
- » Duration: 6 months
- » Certificate: TECH Global University
- » Credits: 18 ECTS
- » Schedule: at your own pace
- » Exams: online

