



Alzheimer's Disease, Vascular Cognitive Impairment and Lewy Bodies

» Modality: online

» Duration: 6 months

» Certificate: TECH Technological University

» Dedication: 16h/week

» Schedule: at your own pace

» Exams: online

Website: www.techtitute.com/in/medicine/postgraduate-diploma/postgraduate-diploma-alzheimer-disease-vascular-cognitive-impairment-lewy-bodies

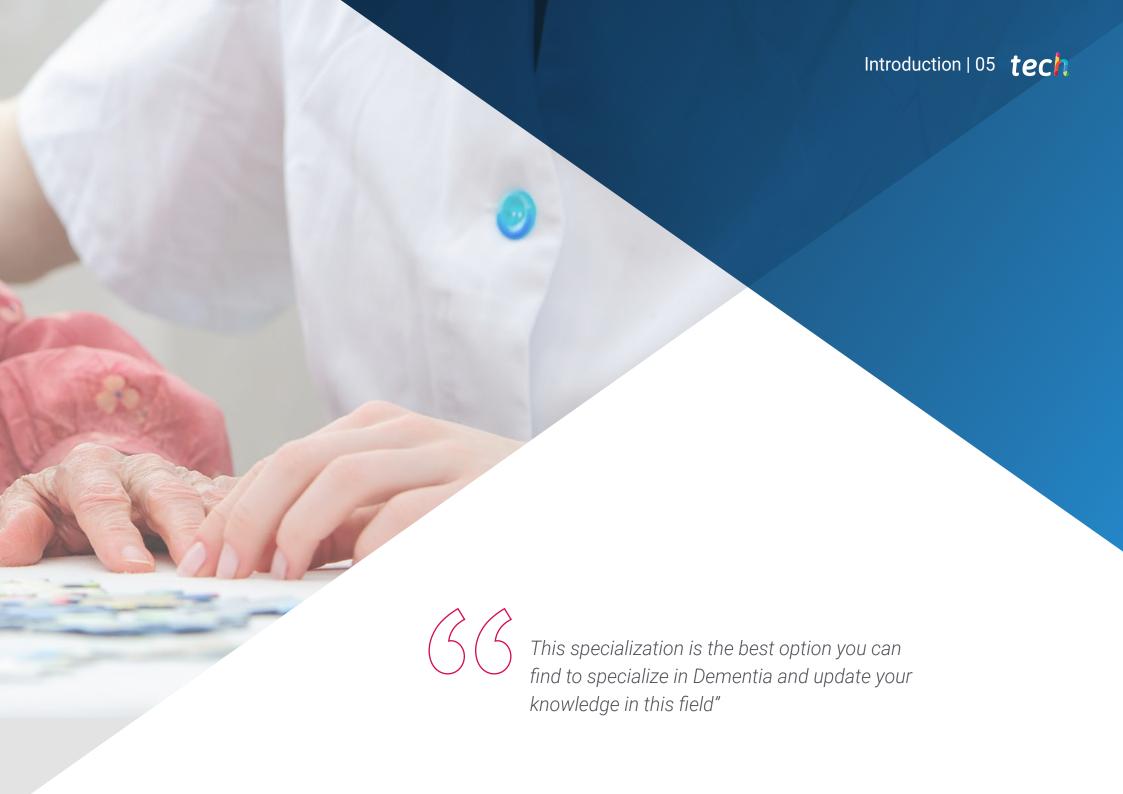
Index

 $\begin{array}{c|c} 01 & 02 \\ \hline & & \\ \hline &$

06 Certificate

p. 28





tech 06 | Introduction

Patients with forms of dementia gradually lose more and more of their abilities. For this reason, it's necessary to provide them with more personalized and multidisciplinary care, with professionals who are able to adapt to any situation and who have the most up to date knowledge in this field. By integrating the vision of specialists in neurology, geriatrics, psychiatry, neuro-radiology, nuclear medicine and neuropathology we are able to offer exceptional specialization, which is complete and enriching.

Basic concepts will be taught in a developing educational structure by leading professionals in their fields, in both functional and structural imaging biomarkers as well as in neuropathology, including genetic counseling and neuropsychology. We never miss the opportunity to train students to be able to deal with the diagnostic process and the management of people who suffer from rapidly progressive dementia in its different forms. In addition, the student will be presented with real situations within which they need to make clinical and diagnostic decisions which are all the more complex due to their differential diagnosis and their therapeutic approach.

The theoretical contents will be reinforced by clinical-practical cases, educational videos, online tutorials, as well as support material, always based on the latest information in the field.

The Postgraduate Diploma in Alzheimer's Disease, Vascular Cognitive Impairment and Lewy Bodies is an educational project committed to training high quality professionals. A program devised by professionals specialized in each specific field who encounter new challenges every day.

After completing this TECH Postgraduate Diploma, the student with have sufficient knowledge to approach the management of people with dementia. From the first moment, they will know everything that comes with this type of disease, from its diagnosis, treatment and possible adverse effects to the importance of communication with the family members. So don't hesitate any longer and become a true professional through the latest educational technology 100% online.

This Postgraduate Diploma in Alzheimer's Disease, Vascular Cognitive Impairment and Lewy Bodies contains the most complete and up-to-date scientific program on the market. The most important features include:

- Practical case studies presented by experts in dementia.
- The graphic, schematic, and eminently practical contents with which they are created, provide scientific and practical information on the disciplines that are essential for professional practice.
- The latest information on treatment for dementia patients.
- Practical exercises where self-assessment can be used to improve learning
- * A special emphasis on innovative methodologies in the field of Dementia.
- Theoretical lessons, questions to the expert, debate forums on controversial topics, and individual reflection assignments
- Content that is accessible from any fixed or portable device with an Internet connection



Do not miss the opportunity to take this Postgraduate Diploma in Alzheimer's Disease, Vascular Cognitive Impairment and Lewy Bodies with us. It's the perfect opportunity to advance your career"

Introduction | 07 tech

The audiovisual contents of this Postgraduate Diploma will allow you to advance quickly

This 100% online Postgraduate
Diploma will allow you to combine
your studies with your professional
work while expanding your
knowledge in this field



With this Postgraduate Diploma you will be able to update your knowledge in Dementias and, in addition, you will obtain a certificate from TECH Technological University"

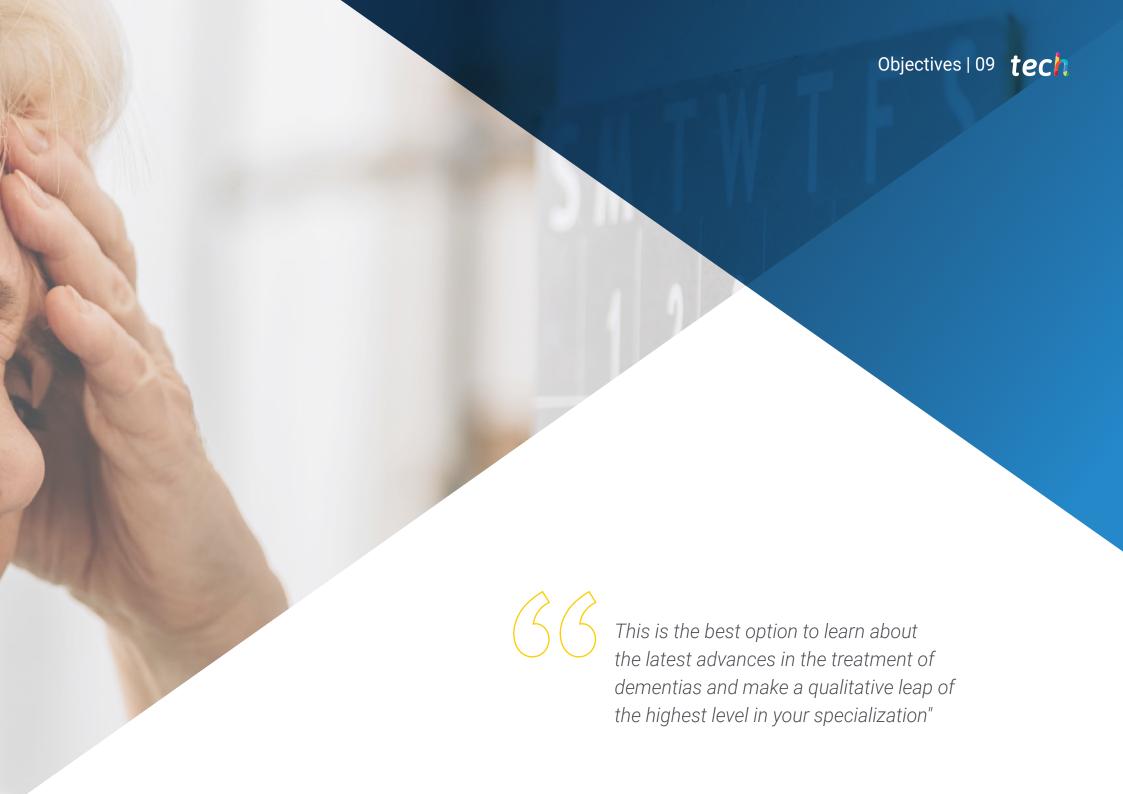
The teaching staff includes professionals from the healthcare sector, who bring their experience to this specialisation program, as well as renowned specialists from leading societies and prestigious universities.

Its Multimedia Content, elaborated with the latest Educational Technology, will allow the Professional a situated and contextual learning, that is to say, a Simulated Environment that will provide an immersive specialization programmed to train in real situations.

This program is designed around Problem Based Learning, whereby the professional must try to solve the different professional practice situations that arise during the program. For this purpose, the professional will be assisted by an innovative interactive video system created by renowned and experienced experts in Dementia with extensive experience.







tech 10 | Objectives



General Objectives

- Gain in-depth knowledge of dementia, how to diagnose it and how to treat it.
- Identify the risk factors and the possibility of prevention
- Enter the very versatile and extremely difficult field of dementia diseases
- Learn how to detect the early symptoms that could be a sign of this disease
- Explore clinical, motor, cognitive, dysautonomia and neuropsychiatric symptoms
- Know the different clinical presentations of the disease, some of which are first seen in a psychiatric consultation or in the form of neuromuscular or movement disorders before being associated with a type of dementia
- Learn the particularities for examining the signs and symptoms, both cognitive and behavioral, as well as understanding the therapeutic approach
- Train the students in the knowledge of the different assessment tools and cognitive rehabilitation used in various dementias
- Understanding genetically conditioned dementias and their inheritance patterns
- Know the different neuroimaging equipment and radiotracers available to evaluate the specific processes involved in neurodegenerative conditions with dementia
- Provide knowledge on the different imaging techniques used in the evaluation of patients with cognitive impairment, both structural studies with CT or MRI, and functional studies that can be performed with MRI or Perfusion and Diffusion studies, as well as functional MRI studies
- Know the indications and usefulness of each technique in the different causes of dementia
- Delve into the study of Alzheimer's disease, with emphasis on early diagnosis, as well as on imaging markers that allow assessment of progression and possible response to treatment

- Interpret the most important lesions which characterize the different neurodegenerative pathologies
- Know the main categories of rapidly progressive dementia syndromes, the most prevalent diseases in each one of these categories and the diagnostic algorithm to follow
- Learn to consider important aspects when assessing older people with cognitive deterioration or dementia, taking into account both the impact of neurodegeneration as well as the clinical evolution of people suffering from this condition





Specific Objectives

- Obtain sufficient training to be able to deal with the diagnostic process of Alzheimer's disease
- Learn how to use diagnostic biomarkers in an appropriate way
- Know the treatment of cognitive and non-cognitive symptoms, as well as the correct communication of the diagnosis and support throughout the course of the disease
- Gain knowledge of genetic assessment
- Address the diagnostic process of vascular dementia, its clinical phenotypes and its differential diagnosis with other types of dementia, both from the clinical and neuropsychological point of view
- Know the cardiovascular risk factors as well as their prevention in relation to vascular dementia
- Understand the value of structural MRI in the diagnostic process
- Understand the different aspects of the therapeutic approach to this complex type
 of dementia (cognition, behavior and non-pharmalogical treatments). Also acquire
 the ability to communicate a diagnosis and support a patient and their family
 throughout the disease
- Know the diagnostic criteria, the therapeutic possibilities (weighing up the risks and benefits of the different approaches) and the interaction of the therapeutic approach with the approach of other comorbid pathologies in these patients
- Obtain the appropriate training to deal with this complex and exciting disease







tech 14 | Course Management

Management



Dr. Manzano Palomo, María del Sagrario

- Specialist in Neurology
- · Clinical neurologist at the Infanta Leonor Hospital, Madrid. 28th October 2018
- Degree in Medicine from the Complutense University Madrid. June 2001

Professors

Dr. Esteve, Ainhoa

- Degree in Medicine and Surgery. University of Malaga, October 2000
- Master's Degree in Healthcare Management International University of La Rioja, 2019
- Master's Degree in Palliative Care University of Valladolid, June 2007
- Specializing in Geriatrics via Internal Medicine Residency June 2002 2006. Cruz Roja Central Hospital Madrid
- Geriatrics Faculty Area Specialist Geriatrics Department. Infanta Leonor University Hospital, Madrid, Spain, April 2013-present

Dr. Rábano Gutiérrez del Arroyo, Alberto

- PhD Faculty of Sciences at the Autonomous University of Madrid, March 2014
- Degree in Medicine and Surgery from the Faculty of Medicine at the Complutense University of Madrid. June 1984
- * Medical Specialist in Pathological Anatomy (Internal Medicine Residency), 1990
- Co-ordinator at the Department of Neuropathology and Tissue Bank, CIEN Foundation (ISCIII)-Queen Sofia Foundation Alzheimer Center Scientific Director, CIEN Tissue Bank November 2007-present



Course Management | 15 tech

Dr. Zea, Marian

- PhD in Medicine from the University of La Laguna, Tenerife
- Degree in Medicine and Surgery from the University of Granada
- Master's Degree in Neuro-immunology from the Autonomous University Madrid
- Specialist in Neurology, University Hospital of the Canary Islands (La Laguna, Santa Cruz de Tenerife)
- Member of the Neurology Department- Alzheimer's Research Project Unit Reina Sofía Foundation CIEN Foundation
- Member of the team of the Diagnostic Guidance Unit in Dementias of the Research Center for Neurological Diseases Foundation (CIEN) Carlos III Health Institute.
 Madrid
- Member of the group of the National Biobanks Platform Tissue Bank (BT-CIEN)
 Neurological Diseases Research Center Foundation Carlos III Health Institute.

 Madrid

Structure and Content





tech 18 | Structure and Content

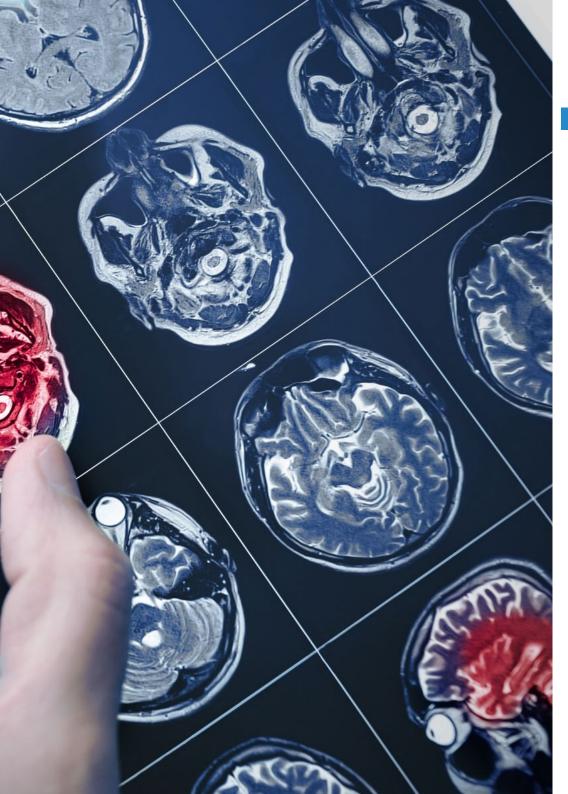
Module 1. Alzheimer's Disease.

- 1.1. Concept
- 1.2. Epidemiology
- 1.3. Risk factors
- 1.4. Typical and Atypical Clinical Phenotypes
- 1.5. Diagnostic Criteria
- 1.6. Biomarkers in Alzheimer's Disease
- 1.7. Treatment Focused on Cognition Pharmacological and Non-pharmacological
- 1.8. Treatment of BPSD
- 1.9. Future Therapeutic Targets
- 1.10. Genetic Assessment

Module 2. Vascular Cognitive Impairment

- 2.1. Concept
- 2.2. Risk factors
- 2.3. Epidemiology
- 2.4. Diagnostic Criteria
- 2.5. Clinical Phenotypes
- 2.6. Neuropsychological Aspects
- 2.7. Biomarkers in Structural Imaging
- 2.8. Treatment Focused on Cognition
- 2.9. Treatment Focused on Behavior
- 2.10. Non-Pharmacological Treatment





Structure and Content | 19 tech

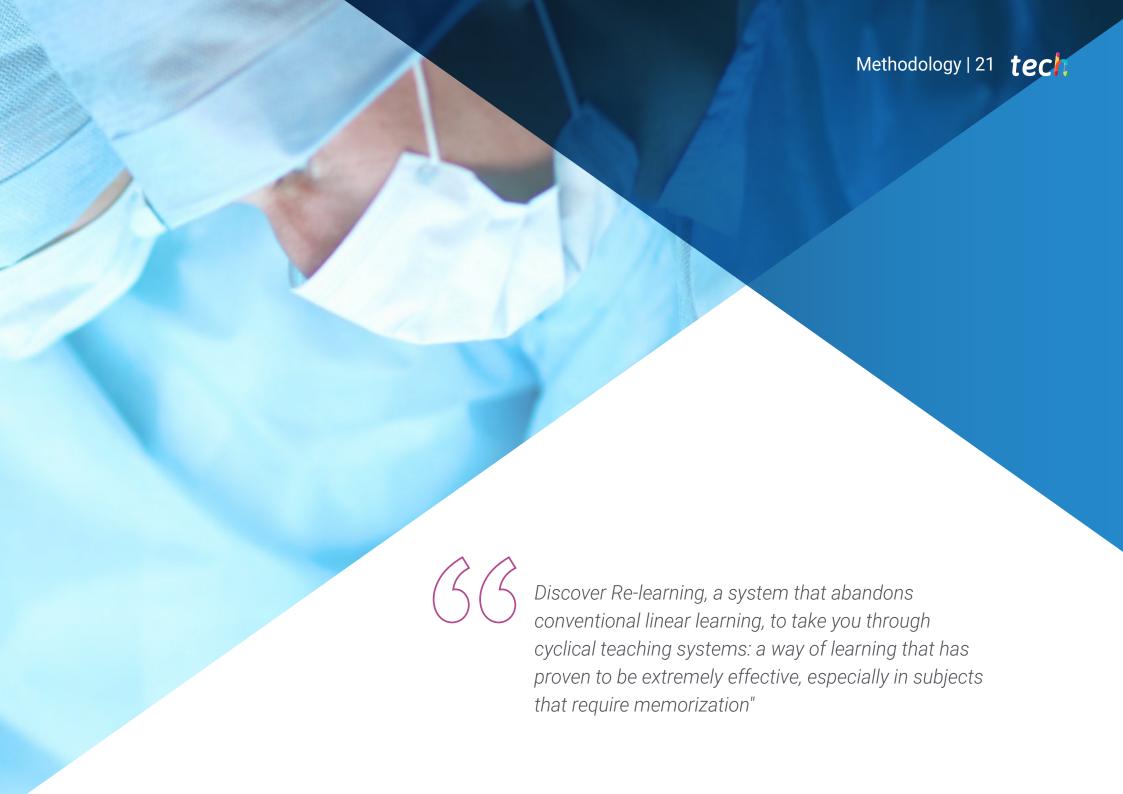
Module 3. Lewy Body Dementia

- 3.1. Introduction. Lewy Body Dementia Within Synucleinopathies
- 3.2. Epidemiology
- 3.3. Clinical and Radiological Diagnostic Criteria Topography of Lesions in Images and their Clinical Expression Differential Diagnosis Based on the Clinical Expression of the Topographic Lesion
- 3.4. Early and Late Clinical Semiology Clinical Phenotypes
- 3.5. Diagnostic Approach and Clinical Management of Dysautonomia and the Common Clinical Comorbidities Falls and Fractures Sleep Disorders. Behavioral Disorders
- 3.6. Pharmacological Treatment Focused on Cognition
- 3.7. Non-Pharmacological Treatment
- 3.8. Treatment Focused on Motor Skills
- 3.9. Pharmacological and Non-pharmacological Treatment Focused on Behavior
- 3.10. Considerations for Advanced Decision Planning for People with Lewy Body Disease



This specialization will allow you to become a highly qualified professional, adding to your CV the competitiveness of a high-level postgraduate diploma in Dementias"





tech 22 | Methodology

At TECH we use the Case Method

What should a professional do in a given situation? Throughout the program, students will face multiple simulated clinical cases, based on real patients, in which they will have to do research, establish hypotheses, and ultimately resolve the situation. There is abundant scientific evidence on the effectiveness of the method. Specialists learn better, faster, and more sustainably over time.

With TECH you can experience a way of learning that is shaking the foundations of traditional universities around the world.



According to Dr. Gérvas, the clinical case is the annotated presentation of a patient, or group of patients, which becomes a "case", an example or model that illustrates some peculiar clinical component, either because of its teaching power or because of its uniqueness or rarity. It is essential that the case is based on current professional life, trying to recreate the real conditions in the physician's professional practice.



Did you know that this method was developed in 1912 for Harvard law students? The case method consisted of presenting students with real-life, complex situations for them to make decisions and justify their decisions on how to solve them. In 1924, Harvard adopted it as a standard teaching method"

The effectiveness of the method is justified by four fundamental achievements:

- 1. Students who follow this method not only grasp concepts, but also develop their mental capacity by evaluating real situations and applying their knowledge.
- 2. Learning is solidly translated into practical skills that allow the student to better integrate into the real world.
- 3. Ideas and concepts are understood more efficiently, given that the example situations are based on real-life.
- Students like to feel that the effort they put into their studies is worthwhile.
 This then translates into a greater interest in learning and more time dedicated to working on the course.





Re-learning Methodology

At TECH we enhance the Harvard case method with the best 100% online teaching methodology available: Re-learning.

This University is the first in the world to combine the study of clinical cases with a 100% online learning system based on repetition, combining a minimum of 8 different elements in each lesson, a real revolution with respect to the simple study and analysis of cases.

Professionals will learn through real cases and by resolving complex situations in simulated learning environments These Simulations are Developed using State-of-the-art Software to Facilitate Immersive Learning



Methodology | 25 tech

At the forefront of world teaching, the Re-learning method has managed to improve the overall satisfaction levels of professionals who complete their studies with respect to the quality indicators of the best Spanish-speaking online university (Columbia University).

Over 250,000 physicians have been trained using this methodology, with unprecedented success in all clinical specialties regardless of surgical load. This teaching methodology is developed in a highly demanding environment, with a university student body of high socio-economic profile and an average age of 43.5 years.

Re-learning will allow you to learn with less effort and better performance, involving you more in your specialization, developing a critical mindset, defending arguments, and contrasting opinions: a direct equation to success

In our program, learning is not a linear process, but rather a spiral (learn, unlearn, forget, and re-learn). Therefore, we combine each of these elements concentrically.

The overall score obtained by TECH's learning system is 8.01, according to the highest international standards.

tech 26 | Methodology

This program offers the best educational material, prepared with professionals in mind:



Study Material

All teaching material is produced by the specialists who teach the course, specifically for the course, so that the teaching content is highly specific and precise.

These contents are then applied to the audiovisual format, to create the TECH online working method. All this, with the latest techniques that offer high quality pieces in each and every one of the materials that are made available to the student.



Surgical Techniques and Procedures on Video

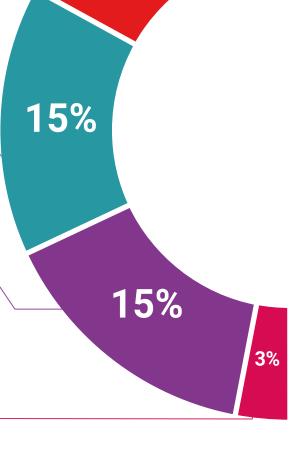
TECH introduces students to the latest techniques, the latest educational advances and to the forefront of current medical techniques. All of this in direct contact with students and explained in detail so as to aid their assimilation and understanding. And best of all, you can watch the videos as many times as you like.



Interactive Summaries

The TECH team presents the contents attractively and dynamically in multimedia lessons that include audio, videos, images, diagrams, and concept maps in order to reinforce knowledge.

This exclusive multimedia content presentation training Exclusive system was awarded by Microsoft as a "European Success Story".





Additional Reading

Recent articles, consensus documents and international guidelines, among others. In TECH's virtual library, students will have access to everything they need to complete their course.

Expert-Led Case Studies and Case Analysis

Effective learning ought to be contextual. Therefore, TECH presents real cases in which the expert will guide students, focusing on and solving the different situations: a clear and direct way to achieve the highest degree of understanding.



Testing & Retesting

The student's knowledge is periodically assessed and re-assessed throughout the program, through evaluative and self-evaluative activities and exercises: in this way, students can check how they are doing in terms of achieving their goals.



Classes

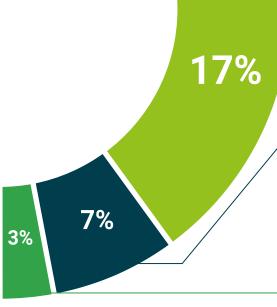
There is scientific evidence on the usefulness of learning by observing experts: The system termed Learning from an Expert strengthens knowledge and recall capacity, and generates confidence in the face of difficult decisions in the future.



Quick Action Guides

TECH offers the most relevant contents of the course in the form of worksheets or quick action guides. A synthetic, practical, and effective way to help students progress in their learning.









tech 30 | Certificate

This Postgraduate Diploma in Alzheimer's Disease, Vascular Cognitive Impairment and Lewy Bodies contains the most complete and up-to-date scientific program on the market.

After the student has passed the assessments, they will receive their corresponding **Postgraduate Diploma** issued by **TECH Technological University** via tracked delivery*.

The certificate issued by **TECH Technological University** will reflect the qualification obtained in the Postgraduate Diploma, and meets the requirements commonly demanded by labor exchanges, competitive examinations, and professional career evaluation committees.

Title: Postgraduate Diploma in Alzheimer's Disease, Vascular Cognitive Impairment and Lewy Bodies.

Official No of Hours: **450 hours**



^{*}Apostille Convention. In the event that the student wishes to have their paper certificate issued with an apostille, TECH EDUCATION will make the necessary arrangements to obtain it, at an additional cost.

health technological university

Postgraduate Diploma

Alzheimer's Disease, Vascular Cognitive Impairment and Lewy Bodies

- » Modality: online
- » Duration: 6 months
- » Certificate: TECH Technological University
- » Dedication: 16h/week
- » Schedule: at your own pace
- » Exams: online

