



## Postgraduate Certificate

Urologic Medical Oncology

» Modality: online

» Duration: 6 weeks

» Certificate: TECH Global University

» Credits: 6 ECTS

» Schedule: at your own pace

» Exams: online

Website: www.techtitute.com/us/medicine/postgraduate-certificate/urologic-medical-oncology

## Index

> 06 Certificate

> > p. 28





### tech 06 | Introduction

The specificities in urological matters require experienced specialists who know how to apply the latest technological additions to treatments in patients suffering from pathologies of this type, focusing on less invasive therapies. Likewise, doctors in this area must have all the knowledge for its prevention and their intervention in the field of action in an effective and decisive manner. In this way, they will also contribute to living with the oncological disease.

For this reason, TECH offers a complete and rigorous program that instructs students about the risk factors and prevention of urological oncological disease, as well as its diagnosis and patient follow-up and monitoring. In addition, this program delves into the typology of tumors located in the urinary system and diseases of the male reproductive system, such as penile and testicular cancer, so that the specialist assimilates what additional resources can be put into practice by mastering the studies. newest oncology.

In order to achieve this, TECH applies the latest learning methodology and the best audiovisual content in different formats to make teaching a flexible and simple experience. All of this, through a 100% online modality with downloadable syllabi, so that students can adapt the pace of study to their professional and personal needs. In addition, TECH has a teaching team versed in the area who will transmit their practical experience to the students.

This **Postgraduate Certificate in Urologic Medical Oncology** contains the most complete and up-to-date scientific program on the market. The most important features include:

- The development of practical cases presented by experts in Medical Oncology
- The graphic, schematic, and practical contents with which they are created, provide medical information on the disciplines that are essential for professional practice
- Practical exercises where self-assessment can be used to improve learning
- Its special emphasis on innovative methodologies
- Theoretical lessons, questions to the expert, debate forums on controversial topics, and individual reflection assignments
- Content that is accessible from any fixed or portable device with an Internet connection



Expand your oncological knowledge with this Postgraduate Certificate in Urologic Medical Oncology that is just a click away"



Be part of the new era of updated professionals and update your knowledge in kidney and prostate tumors online"

The program's teaching staff includes professionals from the sector who contribute their work experience to this educational program, as well as renowned specialists from leading societies and prestigious universities.

The multimedia content, developed with the latest educational technology, will provide the professional with situated and contextual learning, i.e., a simulated environment that will provide immersive education programmed to learn in real situations.

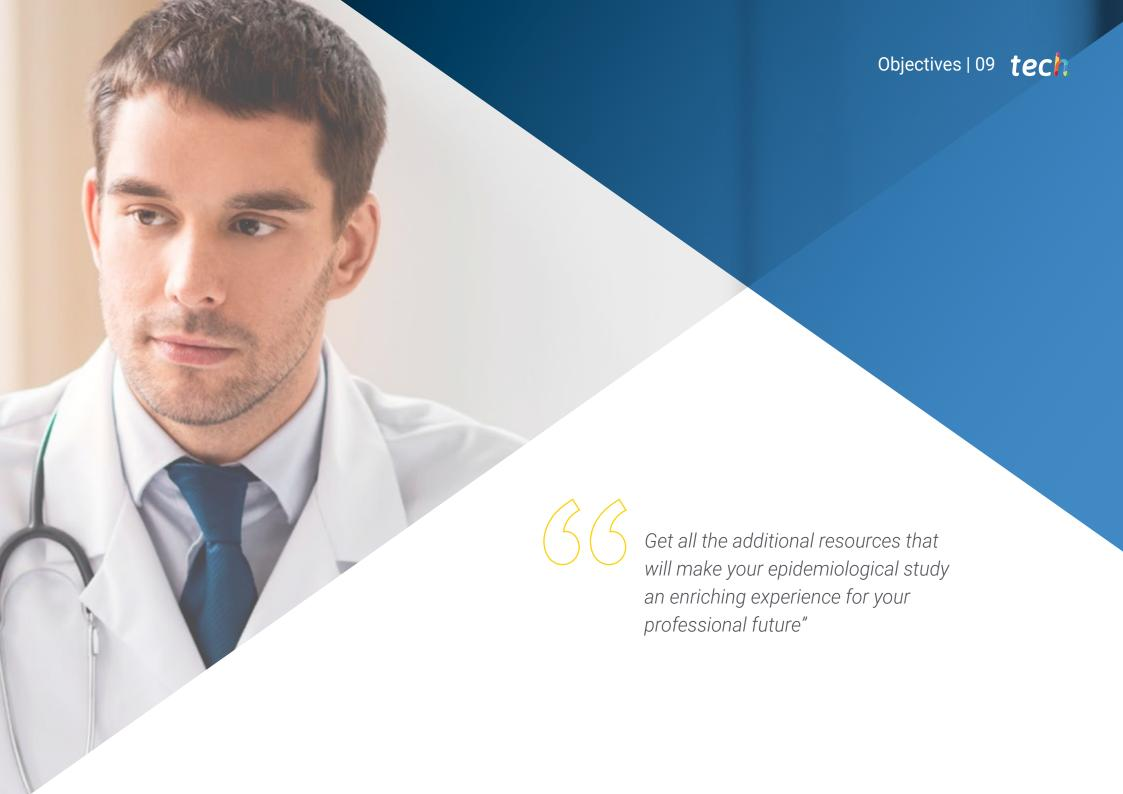
This program is designed around Problem-Based Learning, whereby the professional must try to solve the different professional practice situations that arise during the academic year For this purpose, the student will be assisted by an innovative interactive video system created by renowned and experienced experts.

Renew your knowledge in Medicine to get closer to new methods of preventing advanced urothelial disease.

Delve into a discipline focused on testicular cancers and their possible chemotherapeutic therapies.







## tech 10 | Objectives



### **General Objectives**

- Know how to carry out a good assessment of the cancer patient, starting with epidemiology, diagnosis and staging of the most frequent tumors
- Delve into complementary studies that help us diagnose and make decisions about the main neoplasms
- Become familiar with the main genetic syndromes that predispose to the development of this disease
- Recognize and manage the main breast, lung, digestive, urologic, gynecologic and mesenchymal tumors







### **Specific Objectives**

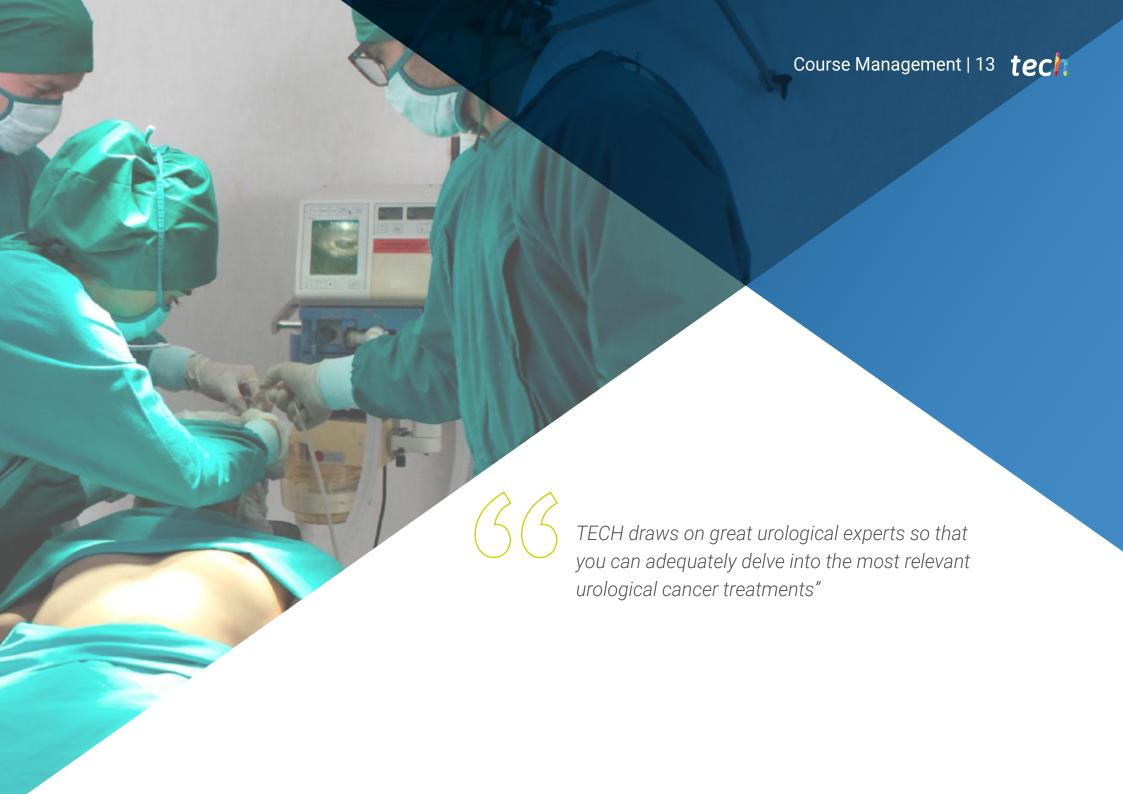
- Know how to treat urological tumors in each of their stages. Highlight treatment with tyrosine kinase inhibitors and immunotherapy in kidney cancer
- Know the BRAF mutation and its therapeutic implications
- Delve into the treatment of melanoma in the advanced stages. Master the indications for immunotherapy and the combination of BRAF and MEK inhibitors



Increase your decision-making confidence by updating your knowledge through this Postgraduate Certificate"







### tech 14 | Course Management

### Management



### Dr. Olier Garate, Clara

- Faculty specialist in Medical Oncology at the Fundación Alcorcón University Hospital
- Doctor via MIR for specialization in Oncology at the Universidad de Navarra Clinic
- Specialist in the area of Breast Cancer, CNS, melanoma, sarcoma, and genetic counseling
- Degree in Medicine from the University of Navarra

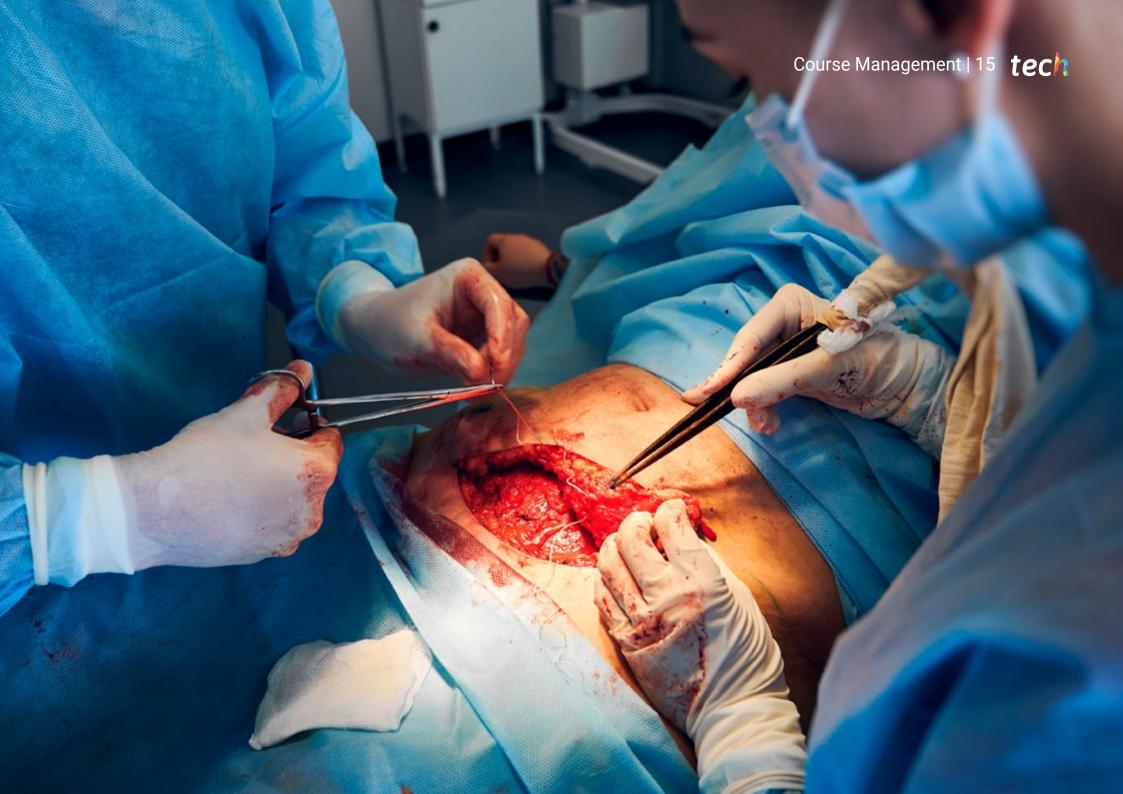
#### **Professors**

#### Dr. Hernando Polo, Susana

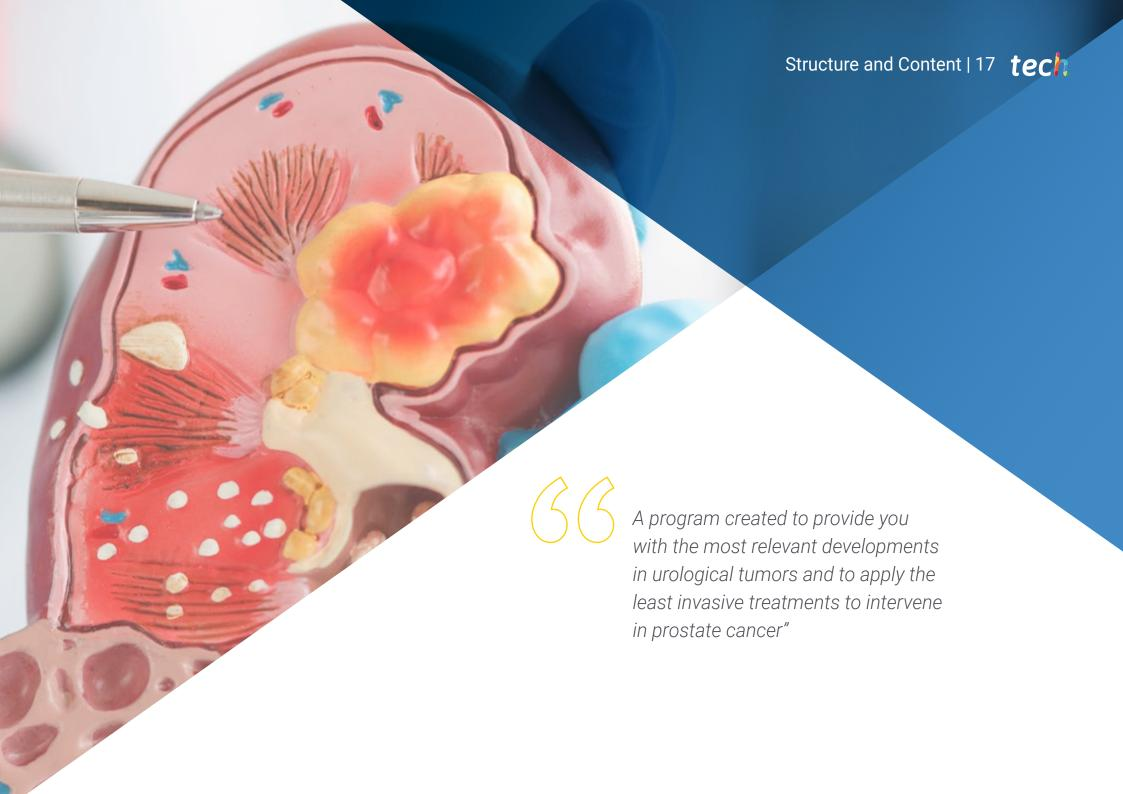
- Specialist in Medical oncology at the Alcorcón Foundation University Hospital
- Master Molecular Oncology CNIO
- Member of the HUFA Mortality Commission
- Lecturer in the training of resident physicians
- Degree in Medicine and Surgery from the Autonomous University of Madrid

### Dr. Moreno Muñoz, Diana

- Specialist in Medical oncology at the Alcorcón Foundation University Hospital
- Resident internal specialist Medical Oncology at the Reina Sofía University Hospital
- PhD in the Biomedicine Program of the University of Córdoba







### tech 18 | Structure and Content

### Module 1. Urological Tumors

- 1.1. Evolution
  - 1.1.1. Epidemiology
- 1.2. Diagnosis
  - 1.2.1. Prostate Cancer
  - 1.2.2. Urothelial Cancer
  - 1.2.3. Kidney Kidney cancer
  - 1.2.4. Testicular Cancer
- 1.3. Staging
  - 1.3.1. Prostate Cancer
  - 1.3.2. Urothelial Cancer
  - 1.3.3. Kidney Cancer
- 1.4. Treatment Localized Prostate Cancer
- 1.5. Advanced Prostate Cancer Treatment
- 1.6. Localized Urothelial Cancer Treatment
- 1.7. Advanced Urothelial Cancer Treatment
- 1.8. Renal Cancer Management
- 1.9. Testicular Cancer Management
- 1.10. Penile Cancer







A program designed for doctors like you, dedicated to their profession and interested in expanding their knowledge in urology"





### tech 22 | Methodology

#### At TECH we use the Case Method

What should a professional do in a given situation? Throughout the program, students will face multiple simulated clinical cases, based on real patients, in which they will have to do research, establish hypotheses, and ultimately resolve the situation. There is an abundance of scientific evidence on the effectiveness of the method. Specialists learn better, faster, and more sustainably over time.

With TECH you will experience a way of learning that is shaking the foundations of traditional universities around the world.



According to Dr. Gérvas, the clinical case is the annotated presentation of a patient, or group of patients, which becomes a "case", an example or model that illustrates some peculiar clinical component, either because of its teaching power or because of its uniqueness or rarity. It is essential that the case is based on current professional life, trying to recreate the real conditions in the physician's professional practice.



Did you know that this method was developed in 1912, at Harvard, for law students? The case method consisted of presenting students with real-life, complex situations for them to make decisions and justify their decisions on how to solve them. In 1924, Harvard adopted it as a standard teaching method"

#### The effectiveness of the method is justified by four fundamental achievements:

- Students who follow this method not only achieve the assimilation of concepts, but also a development of their mental capacity, through exercises that evaluate real situations and the application of knowledge.
- 2. Learning is solidly translated into practical skills that allow the student to better integrate into the real world.
- 3. Ideas and concepts are understood more efficiently, given that the example situations are based on real-life.
- 4. Students like to feel that the effort they put into their studies is worthwhile. This then translates into a greater interest in learning and more time dedicated to working on the course.





### Relearning Methodology

At TECH we enhance the case method with the best 100% online teaching methodology available: Relearning.

This university is the first in the world to combine the study of clinical cases with a 100% online learning system based on repetition, combining a minimum of 8 different elements in each lesson, a real revolution with respect to the mere study and analysis of cases.

Professionals will learn through real cases and by resolving complex situations in simulated learning environments. These simulations are developed using state-of-the-art software to facilitate immersive learning.



### Methodology | 25 tech

At the forefront of world teaching, the Relearning method has managed to improve the overall satisfaction levels of professionals who complete their studies, with respect to the quality indicators of the best online university (Columbia University).

With this methodology, more than 250,000 physicians have been trained with unprecedented success in all clinical specialties regardless of surgical load. Our pedagogical methodology is developed in a highly competitive environment, with a university student body with a strong socioeconomic profile and an average age of 43.5 years old.

Relearning will allow you to learn with less effort and better performance, involving you more in your specialization, developing a critical mindset, defending arguments, and contrasting opinions: a direct equation to success.

In our program, learning is not a linear process, but rather a spiral (learn, unlearn, forget, and re-learn). Therefore, we combine each of these elements concentrically.

The overall score obtained by TECH's learning system is 8.01, according to the highest international standards.

This program offers the best educational material, prepared with professionals in mind:



#### **Study Material**

All teaching material is produced by the specialists who teach the course, specifically for the course, so that the teaching content is highly specific and precise.

These contents are then applied to the audiovisual format, to create the TECH online working method. All this, with the latest techniques that offer high quality pieces in each and every one of the materials that are made available to the student.



#### **Surgical Techniques and Procedures on Video**

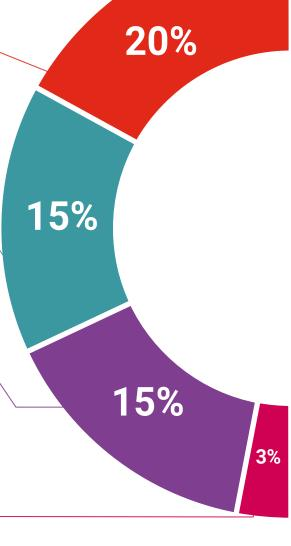
TECH introduces students to the latest techniques, the latest educational advances and to the forefront of current medical techniques. All of this in direct contact with students and explained in detail so as to aid their assimilation and understanding. And best of all, you can watch the videos as many times as you like.



#### **Interactive Summaries**

The TECH team presents the contents attractively and dynamically in multimedia lessons that include audio, videos, images, diagrams, and concept maps in order to reinforce knowledge.

This exclusive educational system for presenting multimedia content was awarded by Microsoft as a "European Success Story".





#### **Additional Reading**

Recent articles, consensus documents and international guidelines, among others. In TECH's virtual library, students will have access to everything they need to complete their course.

**Expert-Led Case Studies and Case Analysis**Effective learning ought to be contextual. Therefore, TECH presents real cases in which

the expert will guide students, focusing on and solving the different situations: a clear and direct way to achieve the highest degree of understanding.



**Testing & Retesting** 

We periodically evaluate and re-evaluate students' knowledge throughout the program, through assessment and self-assessment activities and exercises, so that they can see how they are achieving their goals.



Classes

There is scientific evidence on the usefulness of learning by observing experts.

The system known as Learning from an Expert strengthens knowledge and memory, and generates confidence in future difficult decisions.



**Quick Action Guides** 

TECH offers the most relevant contents of the course in the form of worksheets or quick action guides. A synthetic, practical, and effective way to help students progress in their learning.



17% 7%





### tech 30 | Certificate

This program will allow you to obtain your **Postgraduate Certificate in Urologic Medical Oncology** endorsed by **TECH Global University**, the world's largest online university.

**TECH Global University** is an official European University publicly recognized by the Government of Andorra (*official bulletin*). Andorra is part of the European Higher Education Area (EHEA) since 2003. The EHEA is an initiative promoted by the European Union that aims to organize the international training framework and harmonize the higher education systems of the member countries of this space. The project promotes common values, the implementation of collaborative tools and strengthening its quality assurance mechanisms to enhance collaboration and mobility among students, researchers and academics.

This **TECH Global University** title is a European program of continuing education and professional updating that guarantees the acquisition of competencies in its area of knowledge, providing a high curricular value to the student who completes the program.

Title: Postgraduate Certificate in Urologic Medical Oncology

 ${\sf Modality:} \ \textbf{online}$ 

Duration: 6 weeks

Accreditation: 6 ECTS



Mr./Ms. \_\_\_\_\_, with identification document \_\_\_\_\_ has successfully passed and obtained the title of:

#### Postgraduate Certificate in Urologic Medical Oncology

This is a program of 180 hours of duration equivalent to 6 ECTS, with a start date of dd/mm/yyyy and an end date of dd/mm/yyyy.

TECH Global University is a university officially recognized by the Government of Andorra on the 31st of January of 2024, which belongs to the European Higher Education Area (EHEA).

In Andorra la Vella, on the 28th of February of 2024



health information tutors guarantee as a sea feaching technology to the global



# Postgraduate Certificate Urologic Medical Oncology

- » Modality: online
- » Duration: 6 weeks
- » Certificate: TECH Global University
- » Credits: 6 ECTS
- » Schedule: at your own pace
- » Exams: online

