



### Postgraduate Certificate

Update on Cutaneous Adnexal Pathology for Dermatologists

» Modality: online

» Duration: 6 weeks

» Certificate: TECH Technological University

» Dedication: 16h/week

» Schedule: at your own pace

» Exams: online

Website: www.techtitute.com/pk/medicine/postgraduate-certificate/update-cutaneous-adnexal-pathology-dermatologists

# Index

 $\begin{array}{c|c} 01 & 02 \\ \hline & Dijectives \\ \hline & & & \\ \hline &$ 

06 Certificate

p. 30





### tech 06 | Introduction

Not all professionals feel comfortable caring for pediatric patients, due to the intrinsic characteristics of this dermatology subspecialty. But it is vitally important to have up-to-date knowledge in this area in order to provide quality care to the youngest patients.

At the diagnostic level, the advances in the knowledge of disease etiology, emerging pathologies, new imaging and laboratory techniques, in addition to the diagnostic algorithms that are in continuous renewal, have resulted in the need to keep our knowledge of Pediatric Dermatology and other related specialties (Pediatrics, Genetics, Radiology, etc.) continuously updated.

This Postgraduate Certificate Update on Cutaneous Adnexal Pathology for Dermatologists contains the most complete and up-to-date scientific program on the market. The most important features of the program include:

- Practical case studies are presented by experts in Pediatric Dermatology
- The graphic, schematic, and eminently practical contents with which they are created provide scientific and practical information on the disciplines that are essential for professional practice
- Latest development in Pediatric Dermatology
- Practical exercises where self-assessment can be used to improve learning
- A special emphasis on innovative methodologies in Pediatric Dermatology
- Theoretical lessons, questions to the expert, debate forums on controversial topics, and individual reflection assignments
- Content that is accessible from any fixed or portable device with an Internet connection



This Postgraduate Certificate in Skin Appendages will help you keep up to date to provide comprehensive quality care to patients"



This Postgraduate Certificate is the best investment you can make when choosing a refresher program for two reasons: In addition to updating your knowledge of Cutaneous Adnexal Pathology, you will obtain a qualification from TECH Technological University"

The program's teaching staff includes professionals from the sector who contribute their work experience to this educational program, as well as renowned specialists from leading societies and prestigious universities.

Its multimedia content, developed with the latest educational technology, will provide the professional with situated and contextual learning, i.e., a simulated environment that will provide an immersive education programmed to learn in real situations.

The design of this program focuses on Problem-Based Learning, by means of which the professional must try to solve the different professional practice situations that are presented throughout the academic course. For this purpose, the student will be assisted by an innovative interactive video system created by renowned experts.

Increase your decision-making confidence by updating your knowledge through this program.

Take the opportunity to learn about the latest advances in this field and apply it to your daily practice.







### tech 10 | Objectives



### **General Objective**

• Update knowledge of pediatric dermatology based on the latest scientific evidence in order to contribute quality and safety to the practical work in this field



Take the first step to get up to date on the latest developments in Cutaneous Adnexal Pathology"







### **Specific Objectives**

- Describe the physiological changes in a newborn skin in order to recognize and differentiate them from pathological situations
- Identify benign lesions and transient lesions that may appear in the neonatal period
- Explain the possible developmental alterations with cutaneous expression
- Define the need to introduce new non-invasive imaging techniques in daily clinical practice and the diseases for which these techniques may be useful
- Apply laser and surgical techniques with an in-depth knowledge of their uses, pros and cons







#### **International Guest Director**

Dr. Kalyani S. Marathe is a leading figure in the field of **Pediatric Dermatology**, especially in the diagnosis and management of vulvar pathologies. A brilliant career of more than two decades of clinical and care experience, which has led her to assume positions of high responsibility as director of the Division of Dermatology. Because of this, and given her commitment to the treatment of children, she is affiliated with relevant children's hospitals in Cincinnati, such as Children's National Hospital and Cincinnati Children's Hospital Medical Center.

In this way, Marathe has become an internationally recognized specialist for her excellence in the care of skin conditions affecting children and adolescents, such as Atopic Dermatitis,

Birthmarks, Psoriasis or Epidermolysis Bullosa. In this sense, this expert actively participates in every phase of the medical process, from the issuance of diagnoses in the clinical setting, through the performance of biopsies and the execution of laboratory analyses, to culminate with the implementation of appropriate treatments.

In addition to her outstanding career in healthcare, Marathe excels in the field of research, focusing her efforts on vulvar diseases in pediatric patients. A field that has led her to participate in clinical trials and to testify her advances through numerous scientific publications in high impact journals. In this way, her contribution to the knowledge of skin conditions developed in the intimate parts of children is remarkable.

An excellent communicator, her passion is reflected in her dedication to the training of future doctors. As an associate professor in the Department of Pediatrics and the Department of Dermatology at the University of Cincinnati, she has received teaching awards for training residents and medical students.



### Dr. Marathe, Kalyani S.

- Affiliated with Children's National Hospital and Cincinnati Children's Hospital Medical Center
- Fellowship in Pediatric Dermatology from Columbia University
- Associate Professor in the Department of Pediatrics and the Department of Dermatology at the University of Cincinnati
- Medical Degree from the Virginia Commonwealth University School of Medicine



#### Management



#### Dr. Esteve Martínez, Altea

- Degree in Medicine and Surgery
- Doctor Specializing in Dermatology
- Associate Doctor of the Dermatology Service at the General University Hospital Consortium of Valencia, Spain
- · Head of the Pediatric Dermatology Section at the General University Hospital Consortium of Valencia, Spain
- Coordinator of the Vascular Anomalies Committee of the General University Hospital Consortium of Valencia, Spain
- Member of the Spanish Academy of Dermatology and Venereology
- Vice-president of the Valencian Territorial Section of the Spanish Academy of Dermatology and Venereology
- Member of the Spanish Group of Pediatric Dermatology

#### **Professors**

#### Martin Hernández, José María

- Assistant in Dermatology at the Clinical Hospital of Valencia
- Head of the Dermatology Service at the Clinical Hospital of Valencia

#### Martínez Menchón, María Teresa

- Assistant in Dermatology at Virgen de la Arrixaca University Hospital (Murcia, Spain)
- Head of the Pediatric Dermatology Section at the Virgen de la Arrixaca University Hospital

#### Ortega Monzón, Carmen

- Head of the Dermatology Service at La Ribera Hospital
- Head of the Pediatric Dermatology Section at La Ribera Hospital

#### Rodríguez López, Raquel

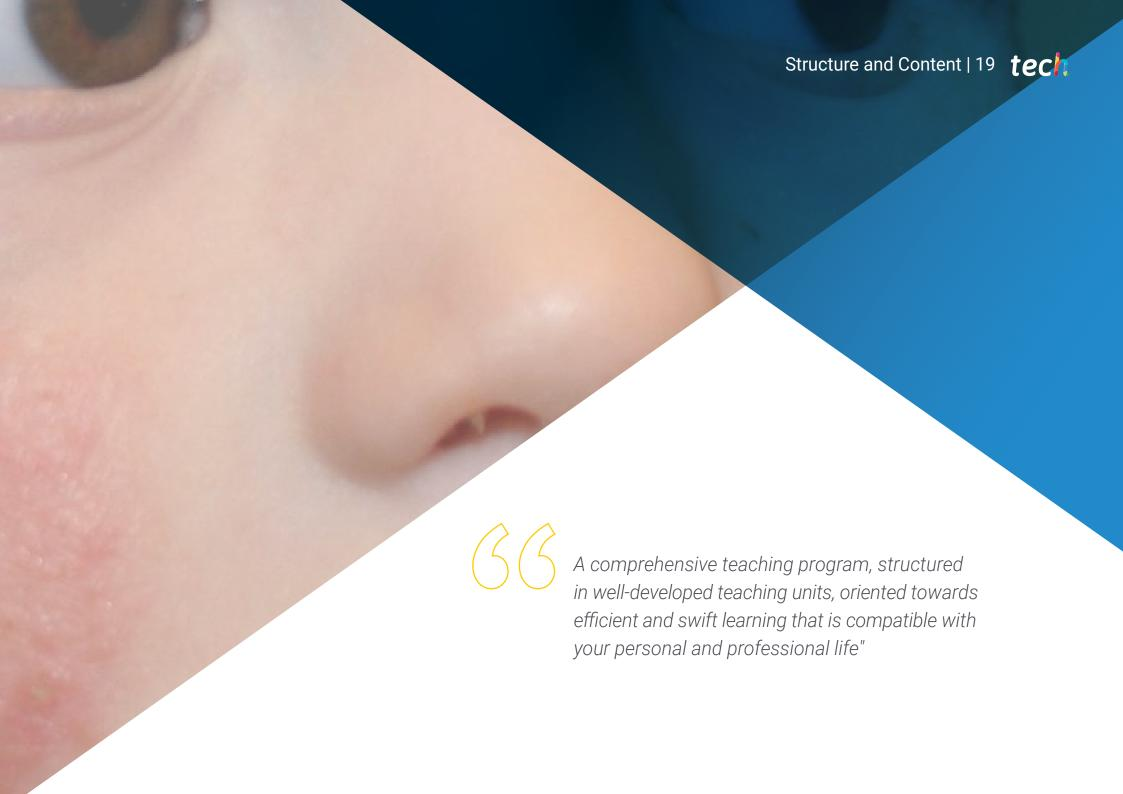
- Assistant of Clinical Analysis at CHGUV
- Head of the Section of Medical Genetics in Clinical Analysis at CHGUV

#### Zaragoza Ninet, Violeta

- Assistant of Dermatology at CHGUV
- Head of the Cutaneous Allergies and Collagenopathies Section at CHGUV







### tech 20 | Structure and Content

#### Module 1. Pathology of Skin Appendages

- 1.1. Alopecia Areata
- 1.2. Hypertrichosis and Hirsutism
- 1.3. Non-Scarring Alopecia with Structural Alteration of the Hair
- 1.4. Nail Alterations
  - 1.4.1. Alterations of the Nail Plate
  - 1.4.2. Alterations of the Nail Bed
  - 1.4.3. Coloration Alterations
- 1.5. Acne
  - 1.5.1. Pathophysiology and Epidemiology
  - 1.5.2. Types of Acne
- 1.6. Update on the Management and Treatment of Acne
- 1.7. Alterations of the Eccrine Glands
- 1.8. Alterations of the Apocrine Glands
- 1.9. Scarring Alopecia
- 1.10. Alterations in Hair Color
- 1.11. Ectodermal Dysplasias







A unique, key, and decisive training experience to boost your professional development"







### tech 24 | Methodology

#### At TECH we use the Case Method

What should a professional do in a given situation? Throughout the program, students will face multiple simulated clinical cases, based on real patients, in which they will have to do research, establish hypotheses, and ultimately resolve the situation. There is an abundance of scientific evidence on the effectiveness of the method. Specialists learn better, faster, and more sustainably over time.

With TECH you will experience a way of learning that is shaking the foundations of traditional universities around the world.



According to Dr. Gérvas, the clinical case is the annotated presentation of a patient, or group of patients, which becomes a "case", an example or model that illustrates some peculiar clinical component, either because of its teaching power or because of its uniqueness or rarity. It is essential that the case is based on current professional life, trying to recreate the real conditions in the physician's professional practice.



Did you know that this method was developed in 1912, at Harvard, for law students? The case method consisted of presenting students with real-life, complex situations for them to make decisions and justify their decisions on how to solve them. In 1924, Harvard adopted it as a standard teaching method"

#### The effectiveness of the method is justified by four fundamental achievements:

- Students who follow this method not only achieve the assimilation of concepts, but also a development of their mental capacity, through exercises that evaluate real situations and the application of knowledge.
- 2. Learning is solidly translated into practical skills that allow the student to better integrate into the real world.
- 3. Ideas and concepts are understood more efficiently, given that the example situations are based on real-life.
- 4. Students like to feel that the effort they put into their studies is worthwhile. This then translates into a greater interest in learning and more time dedicated to working on the course.





### Relearning Methodology

At TECH we enhance the case method with the best 100% online teaching methodology available: Relearning.

This university is the first in the world to combine the study of clinical cases with a 100% online learning system based on repetition, combining a minimum of 8 different elements in each lesson, a real revolution with respect to the mere study and analysis of cases.

Professionals will learn through real cases and by resolving complex situations in simulated learning environments. These simulations are developed using state-of-the-art software to facilitate immersive learning.



### Methodology | 27 tech

At the forefront of world teaching, the Relearning method has managed to improve the overall satisfaction levels of professionals who complete their studies, with respect to the quality indicators of the best online university (Columbia University).

With this methodology, more than 250,000 physicians have been trained with unprecedented success in all clinical specialties regardless of surgical load. Our pedagogical methodology is developed in a highly competitive environment, with a university student body with a strong socioeconomic profile and an average age of 43.5 years old.

Relearning will allow you to learn with less effort and better performance, involving you more in your specialization, developing a critical mindset, defending arguments, and contrasting opinions: a direct equation to success.

In our program, learning is not a linear process, but rather a spiral (learn, unlearn, forget, and re-learn). Therefore, we combine each of these elements concentrically.

The overall score obtained by TECH's learning system is 8.01, according to the highest international standards.

### tech 28 | Methodology

This program offers the best educational material, prepared with professionals in mind:



#### **Study Material**

All teaching material is produced by the specialists who teach the course, specifically for the course, so that the teaching content is highly specific and precise.

These contents are then applied to the audiovisual format, to create the TECH online working method. All this, with the latest techniques that offer high quality pieces in each and every one of the materials that are made available to the student.



#### **Surgical Techniques and Procedures on Video**

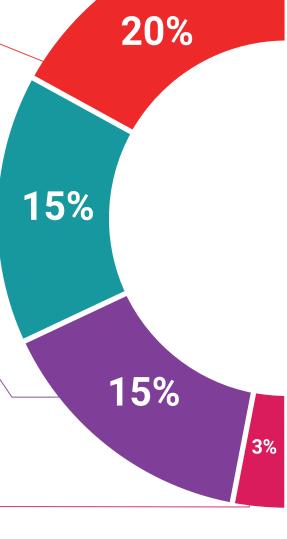
TECH introduces students to the latest techniques, the latest educational advances and to the forefront of current medical techniques. All of this in direct contact with students and explained in detail so as to aid their assimilation and understanding. And best of all, you can watch the videos as many times as you like.



#### **Interactive Summaries**

The TECH team presents the contents attractively and dynamically in multimedia lessons that include audio, videos, images, diagrams, and concept maps in order to reinforce knowledge.

This exclusive educational system for presenting multimedia content was awarded by Microsoft as a "European Success Story".





#### **Additional Reading**

Recent articles, consensus documents and international guidelines, among others. In TECH's virtual library, students will have access to everything they need to complete their course.

#### **Expert-Led Case Studies and Case Analysis**

Effective learning ought to be contextual. Therefore, TECH presents real cases in which the expert will guide students, focusing on and solving the different situations: a clear and direct way to achieve the highest degree of understanding.



#### **Testing & Retesting**

We periodically evaluate and re-evaluate students' knowledge throughout the program, through assessment and self-assessment activities and exercises, so that they can see how they are achieving their goals.



#### Classes

There is scientific evidence on the usefulness of learning by observing experts.

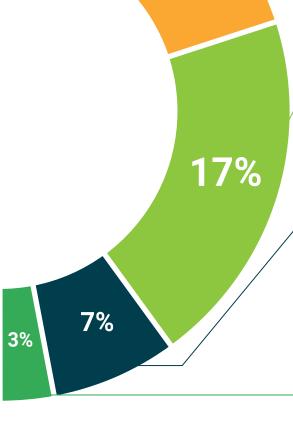
The system known as Learning from an Expert strengthens knowledge and memory, and generates confidence in future difficult decisions.



#### **Quick Action Guides**

TECH offers the most relevant contents of the course in the form of worksheets or quick action guides. A synthetic, practical, and effective way to help students progress in their learning.









### tech 32 | Certificate

This Postgraduate Certificate Update on Cutaneous Adnexal Pathology for Dermatologists contains the most complete and up-to-date scientific program on the market.

After the student has passed the assessments, they will receive their corresponding **Postgraduate Certificate** issued by **TECH Technological University** via tracked delivery\*.

The certificate issued by **TECH Technological University** will reflect the qualification obtained in the Postgraduate Certificate, and meets the requirements commonly demanded by labor exchanges, competitive examinations and professional career evaluation committees.

Title: Postgraduate Certificate in Update on Cutaneous Adnexal Pathology for Dermatologists

Official No of Hours: 200 h.



<sup>\*</sup>Apostille Convention. In the event that the student wishes to have their paper certificate issued with an apostille, TECH EDUCATION will make the necessary arrangements to obtain it, at an additional cost.



## Postgraduate Certificate Update on Cutaneous Adnexal Pathology for Dermatologists

- » Modality: online
- » Duration: 6 weeks
- » Certificate: TECH Technological University
- » Dedication: 16h/week
- » Schedule: at your own pace
- » Exams: online

