Postgraduate Certificate Thigh Ultrasound for the Rehabilitation Doctor



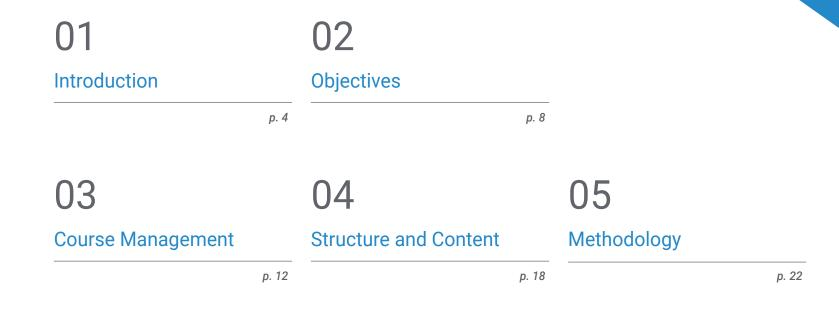


Postgraduate Certificate Thigh Ultrasound for the Rehabilitation Doctor

- » Modality: online
- » Duration: 8 weeks
- » Certificate: TECH Global University
- » Credits: 5 ECTS
- » Schedule: at your own pace
- » Exams: online

Website: www.techtitute.com/us/medicine/postgraduate-certificate/postgraduate-certificate-thigh-ultrasound-rehabilitation-doctor

Index



06

Certificate

р. 30

01 Introduction

Ultrasound is a tool that is being used more and more by rehabilitation doctors. This course aims to initiate or complement the teaching of Thigh Ultrasound for the Rehabilitation Doctor, to meet the demand of professionals, seeking usefulness in routine clinical practice and encourage research.

Introduction | 05 tech

This Postgraduate Certificate may be the best investment you can make in the selection of a refresher program because you will update your knowledge in Thigh Ultrasound for the Rehabilitation Doctor, and you will obtain a degree certified by the first educational institution in Spain, TECH"

tech 06 | Introduction

The use of ultrasound by rehabilitation physicians allows greater efficiency in many treatments, as well as to assess the patient's evolution with objective data and increase the safety of invasive treatments in physiotherapy.

This Postgraduate Certificate is an excellent option for training in ultrasound, due to the quality of the material provided and the quality of the teaching team, made up of professors who are highly prestigious professionals with years of experience in both ultrasound and teaching. In addition, some of them have several high impact scientific publications, and are creators and members of the Board of Directors of the Spanish Society of Ultrasound in Physiotherapy (SEEFI).

The program is designed to provide training equivalent to 5 ECTS credits and 150 hours of study. All theoretical and practical knowledge is presented through high quality multimedia content, analysis of clinical cases prepared by experts, master classes and video techniques that allow the exchange of knowledge and experience, maintain and update the training level of its members, create protocols for action and disseminate the most important developments in the specialty. With online training, students can organize their time and pace of learning, adapting it to their schedules, in addition to being able to access the contents from any computer or mobile device.

This Postgraduate Certificate in Thigh Ultrasound for the Rehabilitation Doctor contains the most complete and up to date scientific program on the market. The most important features of the program include:

- The development of case studies presented by experts at Thigh Ultrasound for the Rehabilitation Doctor
- Its graphic, schematic and eminently practical contents are designed to provide scientific and assistance training in those disciplines that are essential for professional practice.
- News on the role of the rehabilitation physician
- Practical exercises where self-assessment can be used to improve learning.
- Algorithm-based interactive learning system for decision-making in the situations that are presented to the student.
- Special emphasis on evidence-based physical therapy and research methodologies in Thigh Ultrasound for the Rehabilitation Doctor.
- Theoretical lessons, questions to the expert, debate forums on controversial topics, and individual reflection assignments
- Content that is Accessible from any Fixed or Portable device with an Internet Connection

Upgrade your knowledge through the Postgraduate Certificate program in Thigh Ultrasound for the Rehabilitation Doctor"

Introduction | 07 tech

66

In this Postgraduate Certificate you will find the best didactic material, with real clinical cases. As it is 100% online, you can do it from anywhere with a mobile device with an internet connection" Increase your decision-making confidence by updating your knowledge through this Postgraduate Certificate.

Take the opportunity to learn about the latest advances in Thigh Ultrasound for the Rehabilitation Doctor, and develop yourself in this exciting field.

Its teaching staff includes professionals belonging to the field of Thigh Ultrasound for the Rehabilitation Doctor, who bring to this training the experience of their work, in addition to recognized specialists belonging to scientific societies of reference.

The multimedia content, developed with the latest educational technology, will provide the professional with situated and contextual learning, i.e., a simulated environment that will provide an immersive training program designed to train in real situations.

The design of this program focuses on Problem-Based Learning, by means of which the rehabilitation physician must try to solve the different professional practice situations that arise throughout the course. For this, the physiotherapist will have the help of an innovative interactive video system made by recognized experts in the field of Ultrasound in Rehabilitation Medicine and with great teaching experience.

02 **Objectives**

The **Postgraduate Certificate in Thigh Ultrasound for the Rehabilitation Doctor** is oriented to facilitate the performance of the physical therapist in his daily practice related to this pathology.

....


Advance in your profession thanks to the completion of this Postgraduate Certificate, which you can combine with your professional work and your private life"

tech 10 | Objectives



General Objectives

- Learn to locate the different anatomical structures of the region.
- Identify the pathologies for a correct ultrasound-guided physiotherapy treatment.
- Define the limits of ultrasound
- Learning the use of ultrasound in the framework of the physiotherapist's competences







Specific Objectives

- Learn the echoanatomy of the different structures of the thigh.
- Describe the normal examination of the structures of the anterior face.
- Describe the normal examination of the lateral face structures.
- Describe the normal examination of the structures of the posterior face.
- Describe the normal examination of the structures of the medial face
- Identify the most common lesions, for a correct ultrasound-guided treatment and/ or follow-up of their evolution.
- Learn how to perform dynamic ultrasound-guided assessment tests.
- Describe less common pathologies that can affect the thigh.
- Identify thigh muscles and common muscle injuries

Update your knowledge through the Thigh Ultrasound for the Rehabilitation Doctor program.

03 Course Management

The program includes in its teaching staff reference specialists in Thigh Ultrasound in Rehabilitation Medicine, who bring to this training the experience of their work. Additionally, other recognized specialists participate in its design and preparation, which means that the program is developed in an interdisciplinary manner.

Constant of the latest advances in procedures in the field of Thigh Ultrasound in Rehabilitation Medicine from leading experts in the field"

tech 14 | Course Management

Management



Santiago Nuño, Fernando

- Physiotherapist Osteopath, Podiatrist and Co-Director of Nupofis Clinic
- Postgraduate Certificate in Physiotherapy from the San Pablo CEU University.
- Postgraduate Certificate in Podiatry from the San Pablo CEU University.
- Expert in Osteopathy CO by the School of Osteopathy of Madrid University of Alcalá
- Currently lecturer in Ultrasound courses for podiatrists and physiotherapists and in the Master of Advanced Ultrasound Sonoanatomy for physiotherapists at the European University of Madrid.
- Expert in Advanced Musculoskeletal Ultrasound Donostia-San Sebastián
- Specialist in Biomechanical Gait Exploration
- Master's Degree in Manual Therapy from the Complutense University of Madrid.
- Master's Degree in On-line Research in Podiatry by the Universidad Rey Juan Carlos
- Postgraduate in Echoguided Infiltrations by Avanfi
- International Course on Musculoskeletal Ultrasound by the Spanish Society of Ultrasound.
- International Podiatric Surgical Specialist Course by the New York College of Podiatric Medicine
- Postgraduate Course in Medical and Surgical Podiatry of the foot by the Complutense University of Madrid.



Course Management | 15 tech

Coordination

Casado Hernández, Israel

- Podiatrist Sonographer
- Master's Degree in Podiatric Research
- Expert in Podiatric foot surgery and medical foot care
- GP, Phd, MSc, BSc, PG Cert Vitalpie Clinic

García Expósito, Sebastián

- Advanced Technician in Diagnostic Imaging and Radiation Therapy
- Expert in musculoskeletal ultrasonography
- Professor of Ultrasound
- Armstrong International Clinic

Moreno, Cristina Elvira

- Physiotherapist
- Expert in Dry needling and MSK ultrasound.
- Pilates Floor Pilates and Hypopressive Abdominal Gymnastics Teacher
- Nupofis Clinic, Madrid

Nieri, Martín

- Advanced Technician in Diagnostic Imaging and Radiation Therapy
- Expert in musculoskeletal ultrasonography
- Professor of Ultrasound

tech 16 | Course Management

Pérez Calonge, Juan José

- Podiatrist Sonographer
- Master's degree in health expertise
- Expert in Medical-Surgical Podiatry of the Foot
- PhDs, MSc, BSc, PG Cert Clinica Gayarre

Sánchez Marcos, Julia

• Physiotherapist, Osteopath and Expert in sonoanatomy of the locomotor system Clínica Nupofis Madrid

Santiago Nuño, José Ángel

- Physiotherapy, Osteopathy and Nutrition
- Expert in Musculoskeletal Ultrasonography
- Nupofis Clinic Madrid

Teijeiro, Javier

- Physiotherapy and Osteopathy
- Professor Musculoskeletal Ultrasound
- SEEFI SEECO
- Service Director in Ultrasound Assistance Teleradiology SL





Course Management | 17 tech



Our teaching team will provide you with all their knowledge so that you are up to date with the most up-todate information on the subject"

04 Structure and Content


The structure of the contents has been designed by a team of professionals from the best centers and universities in the country, aware of the relevance of current training to intervene in situations that require the use of ultrasound as a complement to physiotherapeutic diagnosis and subsequent treatment, and committed to quality teaching through new educational technologies.

This Postgraduate Certificate in Thigh Ultrasound for the Rehabilitation Doctor contains the most complete and up to date scientific program on the market"

tech 20 | Structure and Content

Module 1. Ultrasound of Lower Limb: Thigh

- 1.1. Normal Sonoanatomy of the Thigh
 - 1.1.1. Exploration of Structures of the Anterior Face
 - 1.1.2. Exploration of Lateral Face Structures
 - 1.1.3. Exploration of Structures of the Medial Face
 - 1.1.4. Exploration of Structures of the Posterior Face
- 1.2. Thigh Pathology
 - 1.2.1. Most Common Tendon Pathology
 - 1.2.2. Other Thigh Pathologies
- 1.3. Dynamic Thigh Tests
 - 1.3.1. Contraction and Relaxation Test of the Thigh Muscles





Structure and Content | 21 tech




A unique, key, and decisive training experience to boost your professional development"

05 **Methodology**

This training program provides you with a different way of learning. Our methodology uses a cyclical learning approach: *Re-learning*.

This teaching system is used in the most prestigious medical schools in the world, and major publications such as the **New England Journal of Medicine** have considered it to be one of the most effective.



Discover Re-learning, a system that abandons conventional linear learning, to take you through cyclical teaching systems: a way of learning that has proven to be extremely effective, especially in subjects that require memorization"

tech 24 | Methodology

At TECH we use the Case Method

In a given situation, what would you do? Throughout the program, you will be presented with multiple simulated clinical cases based on real patients, where you will have to investigate, establish hypotheses and, finally, resolve the situation. There is an abundance of scientific evidence on the effectiveness of the method. Specialists learn better, faster, and more sustainably over time.

> With TECH you can experience a way of learning that is shaking the foundations of traditional universities around the world.



According to Dr. Gérvas, the clinical case is the annotated presentation of a patient, or group of patients, which becomes a "case", an example or model that illustrates some peculiar clinical component, either because of its teaching potential or because of its uniqueness or rarity. It is essential that the case is based on current professional life, trying to recreate the real conditions in professional medical practice.

Did you know that this method was developed in 1912 at Harvard for law students? The case method consisted of presenting students with real-life, complex situations for them to make decisions and justify their decisions on how to solve them. In 1924, Harvard adopted it as a standard teaching method"

The effectiveness of the method is justified by four fundamental achievements:

1. Students who follow this method not only grasp concepts, but also develop their mental capacity by evaluating real situations and applying their knowledge.

2. The learning process has a clear focus on practical skills that allow the student to better integrate into the real world.

3. Ideas and concepts are understood more efficiently, given that the example situations are based on real-life.

 Students like to feel that the effort they put into their studies is worthwhile. This then translates into a greater interest in learning and more time dedicated to working on the course.




tech 26 | Methodology

Re-learning Methodology

At TECH we enhance the Harvard case method with the best 100% online teaching methodology available: Re-learning.

Our University is the first in the world to combine the study of clinical cases with a 100% online learning system based on repetition, combining a minimum of 8 different elements in each lesson, which represent a real revolution with respect to simply studying and analyzing cases.

The Doctor will learn through real cases and by solving complex situations in simulated learning environments. These simulations are developed using state-of-the-art software to facilitate immersive learning.



Methodology | 27 tech

At the forefront of world teaching, the Re-learning method has managed to improve the overall satisfaction levels of professionals who complete their studies, with respect to the quality indicators of the best Spanish-speaking online university (Columbia University).

With this methodology we have trained more than 250,000 Doctors with unprecedented success, in all clinical specialties regardless of the surgical load. All this in a highly demanding environment, where the students have a strong socioeconomic profile and an average age of 43.5 years.

Re-learning will allow you to learn with less effort and better performance, involving you more in your specialization, developing a critical mindset, defending arguments, and contrasting opinions: a direct equation to success.

In our program, learning is not a linear process, but rather a spiral (we learn, unlearn, forget, and re-learn). Therefore, we combine each of these elements concentrically.

The overall score obtained by our learning system is 8.01, according to the highest international standards.



tech 28 | Methodology

In this program you will have access to the best educational material, prepared with you in mind:



Study Material

All teaching material is produced by the specialists who teach the course, specifically for the course, so that the teaching content is really specific and precise.

20%

15%

3%

15%

This content is then adapted in an audiovisual format that will create our way of working online, with the latest techniques that allow us to offer you high quality in all of the material that we provide you with.



Latest Techniques and Procedures on Video

We introduce you to the latest techniques, to the latest educational advances, to the forefront of current medical techniques. All this, in first person, with the maximum rigor, explained and detailed for your assimilation and understanding. And best of all, you can watch them as many times as you want.



Interactive Summaries

We present the contents attractively and dynamically in multimedia lessons that include audio, videos, images, diagrams, and concept maps in order to reinforce knowledge.

This unique multimedia content presentation training system was awarded by Microsoft as a "European Success Story".



Additional Reading

Recent articles, consensus documents, international guides. in our virtual library you will have access to everything you need to complete your training.

Methodology | 29 tech



Expert-led case studies and case analysis

Effective learning ought to be contextual. Therefore, we will present you with real case developments in which the expert will guide you through the development of attention and the resolution of different situations: a clear and direct way to achieve the highest degree of understanding.

20%

7%

3%

17%



Testing & Retesting

We periodically evaluate and re-evaluate your knowledge throughout the program, through assessment and self-assessment activities and exercises: so that you can see how you are achieving your goals.



Classes

There is scientific evidence suggesting that observing third-party experts can be useful.

Learning from an expert reinforces knowledge and memory, and builds confidence in our difficult future decisions.



Quick Action Guides

We offer you the most relevant contents of the course in the form of worksheets or quick action guides. A synthetic, practical, and effective way to help you progress in your learning.

06 **Certificate**

Through a different and stimulating learning experience, you will be able to acquire the necessary skills to take a big step in your training. An opportunity to progress, with the support and monitoring of a modern and specialized university, which will propel you to another professional level.



Add a Postgraduate Certificate in Thigh Ultrasound for the Rehabilitation Doctor to your CV and become a competitive professional"

tech 32 | Certificate

This program will allow you to obtain your **Postgraduate Certificate in Thigh Ultrasound for the Rehabilitation Doctor** endorsed by **TECH Global University**, the world's largest online university.

TECH Global University is an official European University publicly recognized by the Government of Andorra (*official bulletin*). Andorra is part of the European Higher Education Area (EHEA) since 2003. The EHEA is an initiative promoted by the European Union that aims to organize the international training framework and harmonize the higher education systems of the member countries of this space. The project promotes common values, the implementation of collaborative tools and strengthening its quality assurance mechanisms to enhance collaboration and mobility among students, researchers and academics.

This **TECH Global University** title is a European program of continuing education and professional updating that guarantees the acquisition of competencies in its area of knowledge, providing a high curricular value to the student who completes the program.

Title: Postgraduate Certificate in Thigh Ultrasound for the Rehabilitation Doctor Modality: online Duration: 8 weeks Accreditation: 5 ECTS



tech global university Postgraduate Certificate Thigh Ultrasound for the **Rehabilitation Doctor** » Modality: online » Duration: 8 weeks » Certificate: TECH Global University » Credits: 5 ECTS

- » Schedule: at your own pace
- » Exams: online

Postgraduate Certificate Thigh Ultrasound for the Rehabilitation Doctor

