Postgraduate Certificate Therapeutics and Prevention in Pediatric Infectology



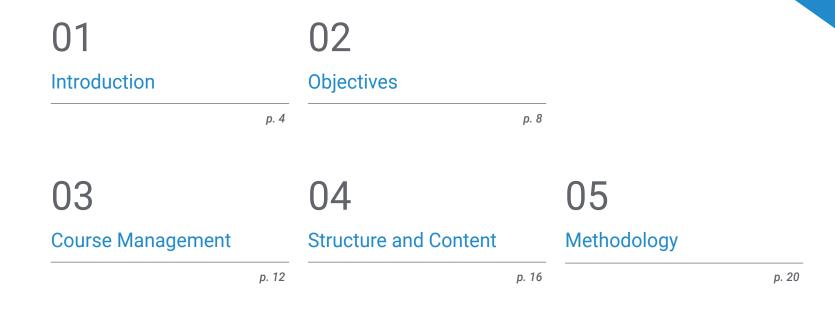


Postgraduate Certificate Therapeutics and Prevention in Pediatric Infectology

- » Modality: online
- » Duration: 6 weeks
- » Certificate: TECH Global University
- » Credits: 10 ECTS
- » Schedule: at your own pace
- » Exams: online

Website: www.techtitute.com/us/medicine/postgraduate-certificate/therapeutics-prevention-pediatric-infectology

Index



06

Certificate

р. 28

01 Introduction

Infectious diseases, due to their frequency in emergency department and primary care, account for more than 60 percent of consultations. From the end of the neonatal period to 5 years of age, pneumonia, malaria and diarrhea are the main causes of death. As can be intuited, this leads to a therapeutic approach, which in many cases will be with antibacterial, antiviral or antifungal agents.

GG

Improve your knowledge through this program, where you will find the best didactic material with real clinical cases. Learn here about the latest advances in the specialty to be able to perform a quality medical practice"

tech 06 | Introduction

Infectiology is constantly undergoing changes. At the epidemiological level, with the emergence or re-emergence of certain diseases that are unknown or have little practice (zika, chikungunya, hemorrhagic fevers, among others), others that have fallen into oblivion or are unknown to younger physicians such as diphtheria, measles, whooping cough or flaccid paralysis associated with the polio vaccine virus.

At the therapeutic level, the emergence of resistance (BLEES, MRSA, carbapenemresistant enterobacteria, etc.), often caused by our unwise and rational use of drugs, creates problems for the clinician when it comes to initial empirical treatment in certain situations.

At the diagnostic level, the increasingly frequent availability of new techniques allows a more rapid etiological diagnosis or by complementary techniques that require clinical diagnostic orientation such as ultrasound, computed tomography or magnetic resonance imaging. Without forgetting the support that the clinician has in laboratory tests that determine acute phase reactants such as procalcitonin or C-reactive protein, which are sometimes given excessive importance, forgetting that we treat patients and not laboratory results.

All this means that, in order to attend these patients with the maximum guarantee, the clinician must maintain a continuous specialization, even if they are not a specialist, since, as we have mentioned, the percentage of visits or interconsultations related to the infection is very high. If we add to this the increasing amount of information provided by parents, sometimes not always contrasted, professional updating becomes essential to be able to provide adequate information according to the current scientific evidence at all times.

This **Postgraduate Certificate in Therapeutics and Prevention in Pediatric Infectology** is the most comprehensive and up-to-date educational program on the market. The most important features of the course university are:

- Clinical cases presented by experts in infectology. The graphic, schematic, and eminently practical contents with which they are created, provide scientific and practical information on the disciplines that are essential for professional practice.
- Diagnostic and therapeutic novelties on Therapeutics and Prevention in Pediatric Infectious Diseases.
- An algorithm-based interactive learning system for decision-making in the clinical situations presented throughout the course.
- With a special emphasis on evidence-based medicine and research methodologies in Therapeutics and Prevention in Pediatric Infectious Diseases.
- All of this will be complemented by theoretical lessons, questions to the expert, debate forums on controversial topics, and individual reflection assignments.
- Content that is accessible from any fixed or portable device with an Internet connection

Update your knowledge through the Postgraduate Certificate in Therapeutics and Prevention in Pediatric Infectious Diseases in a practical way and adapted to your needs"

Introduction | 07 tech



This Postgraduate Certificate may be the best investment you can make when choosing an up-to-date program for two reasons: in addition to updating your knowledge in Therapeutics and Prevention in Pediatric Infectious Diseases, you will obtain a certificate from TECH Global University"

Forming part of the teaching staff is a group of professionals in the world of Pediatric Infectology, who bring to this course their work experience, as well as a group of renowned specialists, recognised by esteemed scientific communities.

The multimedia content developed with the latest educational technology will provide the professional with situated and contextual learning, i.e., a simulated environment that will provide immersive training program to train in real situations.

This program is designed around Problem Based Learning, whereby the Doctor must try to solve the different professional practice situations that arise during the course university. For this reason, you will be assisted by an innovative, interactive video system created by recognized experts in the field of infectious diseases and with great teaching experience. The Postgraduate Certificate includes real clinical cases and exercises to bring the development of the Postgraduate Certificate closer to the clinical doctor's practice.

Take the opportunity to update your knowledge in Pediatric Infectious Diseases and improve your patient care.

02 **Objectives**

The main objective of the program is the development of theoretical and practical learning, so that the physician can master pediatric infectology in a practical and rigorous way.

This refresher program will generate a sense of security in the performance of the physician's praxis, which will help you grow personally and professionally"

10 | Objectives tech



General Objective

 Update the knowledge of the pediatrician or the physician who treats children, through the latest advances in the field of Primary Care or Hospital Infectious Diseases, in order to increase the quality of care, the safety of the physician and achieve the best outcome for the patient.



Specific Objectives

- Describe the current epidemiology with the changes that have occurred in the last decade.
- Identify the epidemiological situation of bacterial meningitis.
- Explain the epidemiology of tuberculosis in our environment and the resistance to treatment.
- Describe the microbiome, its relationship to health and disease.
- Explain the role of fever associated with infection and antipyretic therapeutics.
- Describe the alterations of the immune system that contribute to vulnerability to infection.
- Describe the clinical manifestations of diseases affecting the skin and soft tissues.
- Develop a correct strategy in the differential diagnosis of diseases with exanthema.
- · Identify complications of diseases such as community-acquired pneumonia or pyelonephritis.
- · Describe the management of central nervous system infections and the differential diagnosis with autoimmune encephalitis.
- Define the procedure for exploratory and preventive actions for renal or urinary malformations, as well as vesicoureteral reflux in urinary tract infections.
- Describe the management of severe sepsis and code sepsis.



Objectives | 11 tech



Take advantage of the opportunity and take the step to get up to date on the latest developments in Prevention and Theapeutics in Pediatric Infectology"

03 Course Management

This program includes in its teaching staff health professionals of recognized prestige, who belong to the field of Pediatric Infectious Diseases , and who pour into this specialization the experience of their work. In addition involved, renowned specialists, members of prestigious national and international scientific communities, are in designing and preparing the program.

Learn from leading professionals, the latest Advances in Therapeutics and Prevention in Pediatric Infectology"

tech 14 | Course Management

Guest Director



Management



Dr. Hernández-Sampelayo Matos, Teresa

- Head of Pediatrics Service and ACES at the Gregorio Marañon General University Hospital.
- Head of the Pediatric Infectious Diseases Section at the Gregorio Marañon General University Hospital.
- Accreditation by ANECA as a contract professor Doctor of the National Agency for Quality Assessment and Accreditation.
- Emergency Pediatrics of the Autonomous University of Madrid. Medicine.
- Pediatric Gastroenterology of the Autonomous University of Madrid. Medicine.
- Neonatology of the Autonomous University of Madrid. Medicine.
- Project on Determination of free cytokine profile in plasma and specific response against Mycobacterium tuberculosis. Utility as biomarkers in children with active tuberculous disease and latent tuberculous infection.
- Pediatric Antifungal Optimization Program at Astllas Pharma Europe Ltd.

Dr. Otero Reigada, María Carmen

- Former chief clinician in infectious diseases and infants at La Fe de Valencia University Hospital.
- Pediatric Infectious Diseases Specialist.
- Specialist in Clinical Microbiology.
- Currently pediatrician and pediatric infectologist at Quironsalud Hospital of Valencia.

Course Management | 15 tech

Teachers

Dr. Aguilera Alonso, David

- Attending Physician in Pediatrics and Specific Areas / Pediatric Infectious Diseases Unit at the Gregorio Marañon General University Hospital.
- Degree in Medicine and Surgery from the Universitat de València.
- Master's Degree in Pediatric Infectious Diseases at the Complutense University of Madrid.

Dr. Calle Miguel, Laura

- Health Service of the Principality of Asturias, Health Area V, Pediatric Specialist Physician.
- Master's Degree in Research in Medicine from the University of Oviedo
- Degree in Medicine and Surgery from the University of Oviedo.

Dr. Hernanz Lobo, Alicia

• Assistant Pediatric Physician at the Gregorio Marañon General University Hospital.

Graduated in Medicine from the Complutense University of Madrid (UCM) in 2012.

- Specialist in Pediatrics and its Specific Areas, having trained as a resident intern at the Gregorio Marañón General University Hospital.
- Master's Degree in Pediatric Infectious Diseases Complutense University of Madrid.

Dr. Manzanares Casteleiro, Ángela.

- Medical Doctor, Autonomous University of Madrid. Completion of the Pediatrics specialty in May 2020.
- Currently working until 12/31/2020 in the Pediatric Infectious Diseases Section of the 12 de Octubre University Hospital and the Pediatric Clinical Research Unit of the 12 de Octubre Hospital.
- Studying since October 2020 the Master's Degree in Pediatric Infectious Diseases at the Complutense University of Madrid with clinical practice at the Gregorio Marañón Hospital

Dr. Martínez Morel, Héctor

- Doctor of Medicine
- Specialist in Preventive Medicine and Public Health.
- Specialist Area Physician (University and Polytechnic Hospital La Fe).

Dr. Meyer García, Mari Carmen

- Specialist in Preventive Medicine and Public Health.
- Specialist Area Physician (University and Polytechnic Hospital La Fe).

Dr. Mollar Maseres, Juan

- Head of Section of Preventive Medicine (University and Polytechnic Hospital La Fe).
- Doctor of Medicine

Dr. Monteagudo Montesinos, Emilio

• Head of Pediatric Services (University and Polytechnic Hospital La Fe).

04 Structure and Content

The structure of the contents has been designed by a team of professionals knowledgeable about the implications of specialization in daily medical practice in Pediatric Infectology, aware of the current relevance of training to training able to act before the pediatric patient with Infectious pathology to quality teaching through new educational technologies.

GG Th ar

This Postgraduate Certificate in Therapeutics and Prevention in Pediatric Infectology is the most comprehensive and up-to-date educational program on the market"

tech 18 | Structure and Content

Module 1. Treatment in Pediatric Infectious Diseases

- 1.1. Pharmacokinetics and Pharmacodynamics of Antibacterial Agents in Pediatrics
- 1.2. Bacterial Resistance and Antibiotherapy
 - 1.2.1. Carbapenem-Resistant Enterobacteriaceae, BLES, MRSA, Vancomycin-Resistant.
 - 1.2.2. Resistance to Antifungals.
- 1.3. Choice of Antibiotics in the Different Families
 - 1.3.1. Beta-Lactams
 - 1.3.2. Macrolides
 - 1.3.3. Aminoglycosides
 - 1.3.4. Fluoroquinolones
- 1.4. Choice Among the Different Families of Antifungals.
 - 1.4.1. Azoles.
 - 1.4.2. Echinocandins
 - 1.4.3. Polyenes
- 1.5. Resurrection of Old Therapeutic Agents
- 1.6. New Antibiotics or Families
- 1.7. Ceftobiprole, Ceftaroline, Doripenem, Dalbavancin, Talavicina, Teixobactin, Ceftolozane-Tazobactam, Ceftazidime-Avibactam, Lugdunin, Oritavancin, Iclaprim, Ramoplanin, Fidaxomicin, Fidaxomicin.
- 1.8. New Tuberculostatics
- 1.9. Antibiotic Dosage in Obese Children
- 1.10. Update on the Duration of Antibiotic Treatments
- 1.11. New Requirements for the Rational and Judicious Choice of Suitable Treatment
- 1.12. Antibiotic Policy in Hospitals and Primary Care Optimization Program
- 1.13. Role of Agriculture and Animal Husbandry in Antibiotic Resistance.
- 1.14. Use of Antivirals
 - 1.14.1. In Immunocompetent Patients
 - 1.14.2. Use of Antivirals in Immunocompromised Patients
- 1.15. Essential Antiparasitic Drugs in Pediatrics
- 1.16. Current Diagnostic Updates in Allergy to Antiinfectives. Alternatives
- 1.17. Monitoring of Anti-Infectives
- 1.18. Treatment of Multidrug-Resistant and Extremely Drug-Resistant Bacteria
- 1.19. Decontamination in the MRSA Carrier Patient.



Structure and Content | 19 tech

Module 2. Preventive Measures

- 2.1. Organization and Hospital Control of Multidrug-Resistant Microorganisms
- 2.2. Current Indications for Isolation in Hospital Pediatrics
 - 2.2.1. Current Indications for Exclusion or Isolation of the Child with Infectious Diseases in Child Care and School
- 2.3. Current Vaccines
 - 2.3.1. Currently Recommended Doses of Each Vaccine
 - 2.3.2. Action Against Antivaccine Parents
 - 2.3.3. Current Recommendations for Vaccination in Pregnant Women.
 - 2.3.4. Vaccination of Healthcare Personnel.
- 2.4. Update on Vaccination of Children in Special Situations
 - 2.4.1. Prematurity
 - 2.4.2. Immunodeficient Child
 - 2.4.3. Child Undergoing Immunosuppressive Treatments
 - 2.4.4. Splenectomized Patients
 - 2.4.5. Transplant Recipients
 - 2.4.6. HIV
- 2.5. Current Indications for Antibiotic Prophylaxis
- 2.6. Indications for Prophylaxis in Urgent Situations.
 - 2.6.1. In case of Accidental Puncture
 - 2.6.2. Indications for Sexual Abuse Prophylaxis.
- 2.7. Post-Exposure Performance
 - 2.7.1. Measles.
 - 2.7.2. Chickenpox.
 - 2.7.3. In Hepatitis A
- 2.8. Current Status of Perioperative Prophylaxis of the Surgical Patient
- 2.9. Update on Antibiotic Prophylaxis in Transplant Children and Patients Treated for Atypical Hemolytic Uremic Syndrome




A unique specialization experience, key and decisive to boost your professional development"

05 **Methodology**

This training program provides you with a different way of learning. Our methodology uses a cyclical learning approach: *Re-learning*.

This teaching system is used in the most prestigious medical schools in the world, and major publications such as the **New England Journal of Medicine** have considered it to be one of the most effective.



Discover Re-learning, a system that abandons conventional linear learning, to take you through cyclical teaching systems: a way of learning that has proven to be extremely effective, especially in subjects that require memorization"

tech 22 | Methodology

At TECH we use the Case Method

In a given situation, what would you do? Throughout the program, you will be presented with multiple simulated clinical cases based on real patients, where you will have to investigate, establish hypotheses and, finally, resolve the situation. There is abundant scientific evidence on the effectiveness of the method. Specialists learn better, faster, and more sustainably over time.

With TECH you can experience a way of learning that is shaking the foundations of traditional universities around the world.



According to Dr. Gérvas, the clinical case is the annotated presentation of a patient, or group of patients, which becomes a "case", an example or model that illustrates some peculiar clinical component, either because of its teaching potential or because of its uniqueness or rarity. It is essential that the case is based on current professional life, trying to recreate the real conditions in professional medical practice.

Did you know that this method was developed in 1912 at Harvard for law students? The case method consisted of presenting students with real-life, complex situations for them to make decisions and justify their decisions on how to solve them. In 1924, Harvard adopted it as a standard teaching method"

The effectiveness of the method is justified by four fundamental achievements:

1. Students who follow this method not only grasp concepts, but also develop their mental capacity by evaluating real situations and applying their knowledge.

2. The learning process has a clear focus on practical skills that allow the student to better integrate into the real world.

3. Ideas and concepts are understood more efficiently, given that the example situations are based on real-life.

 Students like to feel that the effort they put into their studies is worthwhile. This then translates into a greater interest in learning and more time dedicated to working on the course.



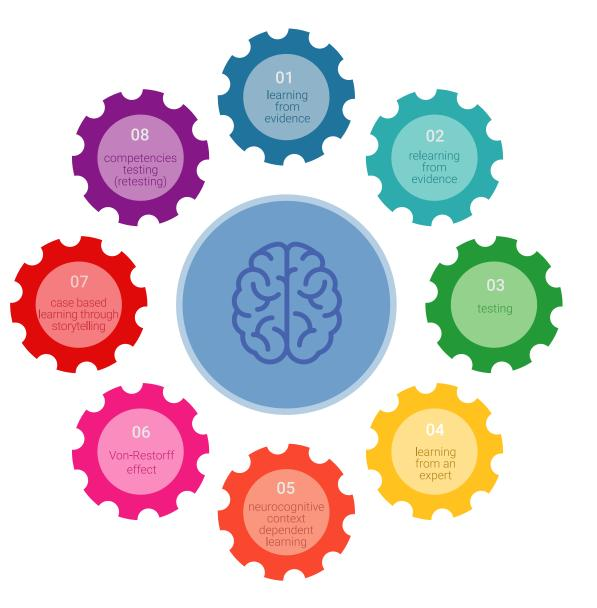
tech 24 | Methodology

Re-Learning Methodology

At TECH we enhance the Harvard case method with the best 100% online teaching methodology available: Re-learning.

Our University is the first in the world to combine the study of clinical cases with a 100% online learning system based on repetition, combining a minimum of 8 different elements in each lesson, which represent a real revolution with respect to simply studying and analyzing cases.

The physician will learn through real cases and by solving complex situations in simulated learning environments. These simulations are developed using state-of-the-art software to facilitate immersive learning.



Methodology | 25 tech

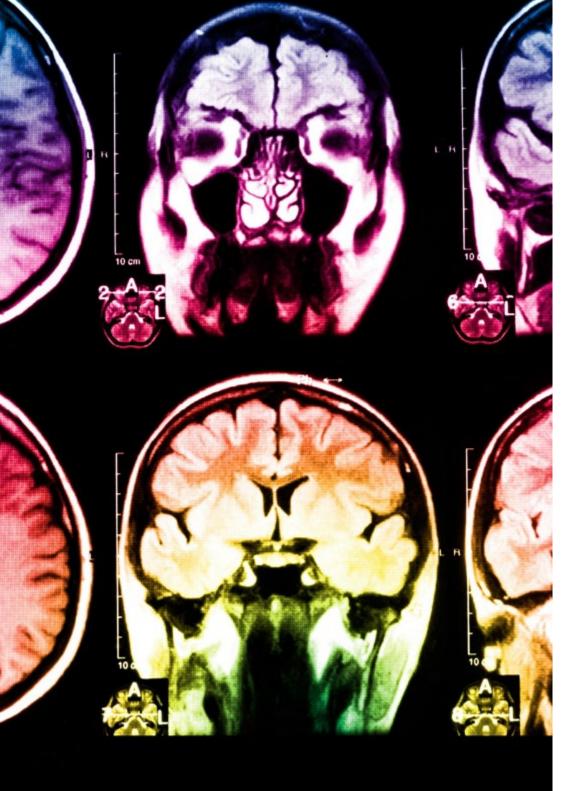
At the forefront of world teaching, the Re-learning method has managed to improve the overall satisfaction levels of professionals who complete their studies, with respect to the quality indicators of the best Spanish-speaking online university (Columbia University).

With this methodology we have trained more than 250,000 physicians with unprecedented success, in all clinical specialties regardless of the surgical load. All this in a highly demanding environment, where the students have a strong socioeconomic profile and an average age of 43.5 years.

Re-learning will allow you to learn with less effort and better performance, involving you more in your specialization, developing a critical mindset, defending arguments, and contrasting opinions: a direct equation to success.

In our program, learning is not a linear process, but rather a spiral (we learn, unlearn, forget, and re-learn). Therefore, we combine each of these elements concentrically.

The overall score obtained by our learning system is 8.01, according to the highest international standards.



tech 26 | Methodology

In this program you will have access to the best educational material, prepared with you in mind:



Study Material

All teaching material is produced by the specialists who teach the course, specifically for the course, so that the teaching content is highly specific and precise.

20%

15%

3%

15%

This content is then adapted in an audiovisual format that will create our way of working online, with the latest techniques that allow us to offer you high quality in all of the material that we provide you with.



Latest Techniques and Procedures on Video

We introduce you to the latest techniques, to the latest educational advances, to the forefront of current medical techniques. All this, in first person, with the maximum rigor, explained and detailed for your assimilation and understanding. And best of all, you can watch them as many times as you want.



Interactive Summaries

We present the contents attractively and dynamically in multimedia lessons that include audio, videos, images, diagrams, and concept maps in order to reinforce knowledge.

This unique multimedia content presentation training system was awarded by Microsoft as a "European Success Story".



Additional Reading

Recent articles, consensus documents, international guides. in our virtual library you will have access to everything you need to complete your training.

Methodology | 27 tech



Expert-Led Case Studies and Case Analysis

Effective learning ought to be contextual. Therefore, we will present you with real case developments in which the expert will guide you through focusing on and solving the different situations: a clear and direct way to achieve the highest degree of understanding.

20%

7%

3%

17%



Testing & Re-testing

We periodically evaluate and re-evaluate your knowledge throughout the program, through assessment and self-assessment activities and exercises: so that you can see how you are achieving your goals.



Classes

There is scientific evidence suggesting that observing third-party experts can be useful.

Learning from an expert strengthens knowledge and memory, and generates confidence in our future difficult decisions.



Quick Action Guides

We offer you the most relevant contents of the course in the form of worksheets or quick action guides. A synthetic, practical, and effective way to help you progress in your learning.

06 **Certificate**

The Postgraduate Certificate in Therapeutics and Prevention in Pediatric Infectology guarantees you, in addition to the most rigorous and updated specialization, access to a Postgraduate Certificate issued by TECH Global University



GG

Successfully complete this specialisation and receive your university degree without travel or laborious paperwork"

tech 30 | Certificate

This program will allow you to obtain your **Postgraduate Certificate in Therapeutics and Prevention in Pediatric Infectology** endorsed by **TECH Global University**, the world's largest online university.

TECH Global University is an official European University publicly recognized by the Government of Andorra (*official bulletin*). Andorra is part of the European Higher Education Area (EHEA) since 2003. The EHEA is an initiative promoted by the European Union that aims to organize the international training framework and harmonize the higher education systems of the member countries of this space. The project promotes common values, the implementation of collaborative tools and strengthening its quality assurance mechanisms to enhance collaboration and mobility among students, researchers and academics.

This **TECH Global University** title is a European program of continuing education and professional updating that guarantees the acquisition of competencies in its area of knowledge, providing a high curricular value to the student who completes the program.

Title: Postgraduate Certificate in Therapeutics and Prevention in Pediatric Infectology

Modality: online

Duration: 6 weeks

Accreditation: 10 ECTS



tecn global university Postgraduate Certificate Therapeutics and Prevention in Pediatric Infectology » Modality: online » Duration: 6 weeks » Certificate: TECH Global University » Credits: 10 ECTS » Schedule: at your own pace » Exams: online

Postgraduate Certificate Therapeutics and Prevention in Pediatric Infectology

