Postgraduate Certificate Therapeutic Apheresis



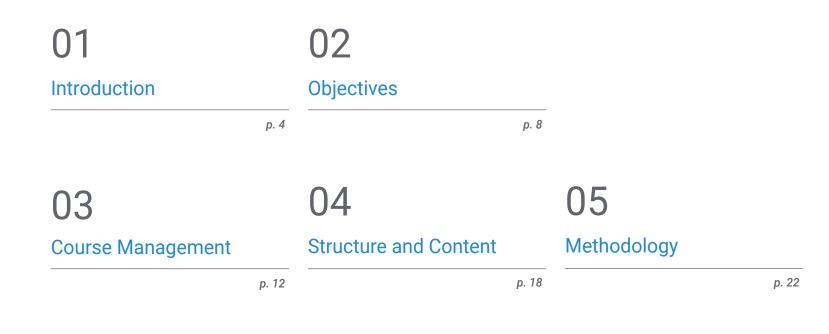


Postgraduate Certificate Therapeutic Apheresis

- » Modality: online
- » Duration: 6 weeks
- » Certificate: TECH Technological University
- » Dedication: 16h/week
- » Schedule: at your own pace
- » Exams: online

Website: www.techtitute.com/in/medicine/postgraduate-certificate/therapeutic-apheresis

Index



06 Certificate

01 Introduction

Apheresis is a moderately invasive procedure performed by the hematology service and sometimes also by the nephrology service, from which many specialties can benefit. These are rare techniques, but they should be comprehensively known by physicians, knowing what this therapy consists of and its different modalities, taking into account its side effects and possible complications. Therefore, this program details the clinical indications of this procedure in hematology more specifically, apheresis for the collection of hematopoietic progenitors, plasma exchange and altruistic donation of the different blood components that can be performed by apheresis, making it a unique program.



GG This Aph

This Postgraduate Certificate in Therapeutic Apheresis deepens in this technique like no other in the educational market, a guarantee of excellence from a prestigious university: TECH"

tech 06 | Introduction

Apheresis procedures are infrequent techniques, but they must be thoroughly understood by physicians, hence the need for specialists in this field. This is a moderately invasive procedure performed by the hematology department, sometimes also by the nephrology department, but from which many specialties can benefit, and which has a clear interest in the development of this specialty.

In this program we will deepen in the realization and what this therapy consists of and its different modalities. In addition, side effects and possible complications will be reviewed.

In a practical way, the clinical indications of this procedure in hematology, apheresis for the collection of hematopoietic progenitors, plasma exchange and altruistic donation of the different blood components that can be performed by apheresis will be developed in a more specific way.

Finally, the indications in other specialties in which this procedure is gaining relevance, such as renal and neurological pathologies, are addressed.

Thus, the main objective of this Diploma in Therapeutic Apheresis is to provide in depth knowledge of this technique, its purpose and usefulness in clinical practice, with its different clinical indications. Likewise, preparation for the performance of the procedure or at least to know which patients can benefit from this procedure taking into account the side effects and complications. At the same time, to be familiar with the legislation and quality standards that apply to this type of procedure.

In addition, it is a 100% online diploma, so the student has the ease of being able to take it comfortably, wherever and whenever they want. All you need is a device with internet access to take your career one step further. A modality in line with the current times with all the guarantees to position the medical professional in a highly demanded field.

This **Postgraduate Certificate in Therapeutic Apheresis** contains the most complete and up-to-date scientific program on the market. The most important features include:

- The development of case studies presented by experts in Transfusion Medicine, specialized in Therapeutic Apheresis
- The graphic, schematic, and practical contents with which they are created, provide scientific and practical information on the disciplines that are essential for professional development
- Practical exercises where self-assessment can be used to improve learning
- With a special emphasis on evidence-based medicine and research methodologies in the field of transfusion medicine
- Theoretical lessons, questions to the expert, debate forums on controversial topics, and individual reflection assignments
- Content that is accessible from any device with an Internet connection



In this TECH program you will address indications in other specialties where apheresis is gaining relevance, such as renal and neurological pathologies"

Introduction | 07 tech

You will learn the apheresis technique in depth, its purpose and its usefulness in clinical practice, with its different clinical indications, improving the diagnosis of your patients"

You will learn which patients can benefit from Therapeutic Apheresis taking into account side effects and complications.

Combine this program with your professional and personal life, it is 100% online.

The program's teaching staff includes professionals from the sector who contribute their work experience to this program, as well as renowned specialists from leading societies and prestigious universities.

Its multimedia content, developed with the latest educational technology, will provide the professional with situated and contextual learning, i.e., a simulated environment that will provide immersive education programmed to learn in real situations.

This program is designed around Problem-Based Learning, whereby the professional must try to solve the different professional practice situations that arise throughout the program. For this purpose, the professional will be assisted by an innovative interactive video system created by renowned and experienced experts.

02 **Objectives**

The purpose of this Postgraduate Certificate is for the student to achieve the proposed objectives, so that they can expand his/her knowledge in Therapeutic Apheresis, a new technique of Transfusion Medicine indicated for specific cases. To this end, a team of medical professionals has poured its knowledge and experience in the development of the points of this curriculum, which will drive the professional from an innovative approach, with full training to achieve their professional goal through quality content. Thus, the student is well on his way to excellence in his daily medical work in the field of blood transfusions through the apheresis technique, knowing how to proceed according to the case, always from the contrasted scientific approach.



It is time for you to invest in yourself and your future, it is time for you to specialize with a program like this one offered by TECH"

tech 10 | Objectives



- Know everything about the process of blood donation and blood components
- Understand hemovigilance as a transversal process involving the entire transfusion chain, from donor to patient

666 You will have a thorough knowledge of the legislation and quality standards that concern blood transfusion procedures"



Objectives | 11 tech





Specific Objectives

- Know the apheresis technique, its purpose and usefulness in clinical practice, with its different clinical indications Learn to perform the procedure or at least know which patients can benefit from this procedure taking into account side effects and complications
- Be familiar with the legislation and quality standards that apply to this type of procedure

03 Course Management

TECH has prestigious experts in the medical field of hematology so that the student acquires a solid knowledge in the specialty of Transfusion Medicine focused on Therapeutic Apheresis, guided by true professionals in the field. Therefore, this Postgraduate Certificate has a highly qualified teaching staff, whose extensive experience in this medical field contributes to the quality of the program, thus providing students with the best tools for the development of their skills during the program. In this way, future professionals have the guarantees they need to specialize with the best and to boost their academic career in an innovative and developing sector.

Specialists in hematology and hemotherapy will give you the keys to master Therapeutic Apheresis with success and rigor"

tech 14 | Course Management

International Guest Director

Dr. Aaron Tobian is one of the great international references in the area of blood transfusion, being director of Transfusion Medicine at the Johns Hopkins Hospital. He is also Associate Director of Medical Affairs in the Pathology Area of the same clinical center.

In the academic field, Dr. Tobian has published more than 250 scientific articles related to Transfusion Medicine in the most prestigious journals, as a result of his global studies on diseases such as HIV.

In this sense, he also develops an important work as a member of several editorial boards. In addition, he is associate editor of the Journal of Clinical Apheresis, as well as being the editorin-chief and founder of the Transfusion News portal, a reference in the dissemination of news on Transfusion Medicine.

All this, together with his teaching work, which he develops in prestigious centers, being professor of Pathology, Oncology and Epidemiology at the Johns Hopkins University School of Medicine and the Bloomberg School of Public Health.




Dr. Tobian, Aaron

- Director of Transfusion Medicine at The Johns Hopkins Hospital
- Associate Director of Clinical Affairs, Pathology Area, Johns Hopkins Hospital
- M.D. from Case Western Reserve University
- M.D., Case Western Reserve University
- Professor of Pathology, Medicine, Oncology and Epidemiology at The Johns Hopkins University School of Medicine
- Associate Editor of the Journal of Clinical Apheresis
- Editor-in-Chief and founding member of the website Transfusion News
- Editorial member of the journal Transfusion

GG Thanks to TECH you will be able to learn with the best professionals in the world"

tech 16 | Course Management

Management



Dr. Alcaraz Rubio, Jesús

- Head of the Hematology Department at the 12 de Octubre Hospital (Madrid)
- Head of the Hematology Department at Mesa del Castillo Hospital, in Murcia
- Head of the Oncohematological Day Unit Hospital Viamed in Alcantarilla, Murcia
- Emergency Specialist at the Rafael Méndez Hospital, in Lorca, Murcia
- Head of the Hematology Department at the Hospital Virgen de la Caridad in Cartagena
- Member of Sermo's Medical Advisory Board
- Associate Professor of Emergency and Clinical Simulation at the Universidad Católica San Antonio in Murcia
- Degree in Medicine and Surgery from the University of Murcia
- Specialty in Hematology Hemotherapy

04 Structure and Content

The structure of the contents of this Postgraduate Certificate has been designed based on the knowledge of Transfusion Medicine focused on Therapeutic Apheresis, in order for the professional to deepen and update their knowledge in this technique, specializing successfully and rigorously. Thus, the teaching team of this program has developed a syllabus whose content offers a broad perspective of everything involved in this blood transfusion procedure, its complications and adverse effects, as well as the indications for carrying it out. In this way, the student will acquire the skills to develop professionally in this area of medicine with security and guarantee, thanks to quality content and the best teaching methodology.

) In this TECH Postgraduate Certificate, you will learn about complications and adverse effects related to the apheresis technique in depth"

tech 20 | Structure and Content

Module 1. Therapeutic Apheresis

- 1.1. Apheresis Techniques
 - 1.1.1. Techniques and Types of Replacement
 - 1.1.2. Apheresis in Pediatrics
- 1.2. Complications and Adverse Effects:
 - 1.2.1. Complications Related to the Technique
 - 1.2.2. Adverse Effects Related to the Anticoagulant Used and Venous Accesses
 - 1.2.3. Adverse Effects Related to the Replenishment Volume
- 1.3. General Apheresis Procedure
 - 1.3.1. Types of Venous Access
- 1.4. Patient Assessment for Apheresis
 - 1.4.1. Donor/Patient Assessment
 - 1.4.2. Informed Consent
- 1.5. Therapeutic Apheresis in Hematology: Progenitor Transplantation
 - 1.5.1. Apheresis for Hematopoietic Progenitor Donation, for Autologous and Allogeneic Transplantation
 - 1.5.2. Donor Lymphocyte Apheresis
- 1.6. Therapeutic Apheresis in Hematology: Plasma Exchange
 - 1.6.1. Thrombotic Thrombocytopenic Purpura
- 1.7. Therapeutic Apheresis in Hematology: Other Situations
 - 1.7.1. Erythroapheresis
 - 1.7.2. Leukoapheresis
 - 1.7.3. Platelet Apheresis
- 1.8. Therapeutic Apheresis in Solid Organ Rejection
 - 1.8.1. Indications for Solid Organ Transplants
- 1.9. Therapeutic Apheresis in Neurological Pathology
 - 1.9.1. Indications in Neurological Pathology
- 1.10. Therapeutic Apheresis in Renal Pathology
 - 1.10.1. Indications in Neurological Pathology





Structure and Content | 21 tech




You will learn all about apheresis for hematopoietic progenitor donation, for autologous and allogeneic transplantation"

05 **Methodology**

This academic program offers students a different way of learning. Our methodology uses a cyclical learning approach: **Relearning.**

This teaching system is used, for example, in the most prestigious medical schools in the world, and major publications such as the **New England Journal of Medicine** have considered it to be one of the most effective.



Discover Relearning, a system that abandons conventional linear learning, to take you through cyclical teaching systems: a way of learning that has proven to be extremely effective, especially in subjects that require memorization"

tech 24 | Methodology

At TECH we use the Case Method

What should a professional do in a given situation? Throughout the program, students will face multiple simulated clinical cases, based on real patients, in which they will have to do research, establish hypotheses, and ultimately resolve the situation. There is an abundance of scientific evidence on the effectiveness of the method. Specialists learn better, faster, and more sustainably over time.

With TECH you will experience a way of learning that is shaking the foundations of traditional universities around the world.



According to Dr. Gérvas, the clinical case is the annotated presentation of a patient, or group of patients, which becomes a "case", an example or model that illustrates some peculiar clinical component, either because of its teaching power or because of its uniqueness or rarity. It is essential that the case is based on current professional life, trying to recreate the real conditions in the physician's professional practice.

66

Did you know that this method was developed in 1912, at Harvard, for law students? The case method consisted of presenting students with real-life, complex situations for them to make decisions and justify their decisions on how to solve them. In 1924, Harvard adopted it as a standard teaching method"

The effectiveness of the method is justified by four fundamental achievements:

 Students who follow this method not only achieve the assimilation of concepts, but also a development of their mental capacity, through exercises that evaluate real situations and the application of knowledge.

2. Learning is solidly translated into practical skills that allow the student to better integrate into the real world.

- 3. Ideas and concepts are understood more efficiently, given that the example situations are based on real-life.
- Students like to feel that the effort they put into their studies is worthwhile. This then translates into a greater interest in learning and more time dedicated to working on the course.



tech 26 | Methodology

Relearning Methodology

At TECH we enhance the case method with the best 100% online teaching methodology available: Relearning.

This university is the first in the world to combine the study of clinical cases with a 100% online learning system based on repetition, combining a minimum of 8 different elements in each lesson, a real revolution with respect to the mere study and analysis of cases.

Professionals will learn through real cases and by resolving complex situations in simulated learning environments. These simulations are developed using state-of-the-art software to facilitate immersive learning.



Methodology | 27 tech

At the forefront of world teaching, the Relearning method has managed to improve the overall satisfaction levels of professionals who complete their studies, with respect to the quality indicators of the best online university (Columbia University).

With this methodology, more than 250,000 physicians have been trained with unprecedented success in all clinical specialties regardless of surgical load. Our pedagogical methodology is developed in a highly competitive environment, with a university student body with a strong socioeconomic profile and an average age of 43.5 years old.

Relearning will allow you to learn with less effort and better performance, involving you more in your specialization, developing a critical mindset, defending arguments, and contrasting opinions: a direct equation to success.

In our program, learning is not a linear process, but rather a spiral (learn, unlearn, forget, and re-learn). Therefore, we combine each of these elements concentrically.

The overall score obtained by TECH's learning system is 8.01, according to the highest international standards.



tech 28 | Methodology

This program offers the best educational material, prepared with professionals in mind:



Study Material

All teaching material is produced by the specialists who teach the course, specifically for the course, so that the teaching content is highly specific and precise.

20%

15%

3%

15%

These contents are then applied to the audiovisual format, to create the TECH online working method. All this, with the latest techniques that offer high quality pieces in each and every one of the materials that are made available to the student.



Surgical Techniques and Procedures on Video

TECH introduces students to the latest techniques, the latest educational advances and to the forefront of current medical techniques. All of this in direct contact with students and explained in detail so as to aid their assimilation and understanding. And best of all, you can watch the videos as many times as you like.



Interactive Summaries

The TECH team presents the contents attractively and dynamically in multimedia lessons that include audio, videos, images, diagrams, and concept maps in order to reinforce knowledge.

This exclusive educational system for presenting multimedia content was awarded by Microsoft as a "European Success Story".



Additional Reading

Recent articles, consensus documents and international guidelines, among others. In TECH's virtual library, students will have access to everything they need to complete their course.

Methodology | 29 tech



Expert-Led Case Studies and Case Analysis

Effective learning ought to be contextual. Therefore, TECH presents real cases in which the expert will guide students, focusing on and solving the different situations: a clear and direct way to achieve the highest degree of understanding.

20%

7%

3%

17%



Testing & Retesting

We periodically evaluate and re-evaluate students' knowledge throughout the program, through assessment and self-assessment activities and exercises, so that they can see how they are achieving their goals.



There is scientific evidence on the usefulness of learning by observing experts. The system known as Learning from an Expert strengthens knowledge and memory, and generates confidence in future difficult decisions.



Quick Action Guides

TECH offers the most relevant contents of the course in the form of worksheets or quick action guides. A synthetic, practical, and effective way to help students progress in their learning.

06 **Certificate**

The Postgraduate Certificate in Therapeutic Apheresis guarantees students, in addition to the most rigorous and up-to-date education, access to a Postgraduate Certificate issued by TECH Technological University.



66

Successfully complete this program and receive your university qualification without having to travel or fill out laborious paperwork"

tech 32 | Certificate

This **Postgraduate Certificate in Therapeutic Apheresis** contains the most complete and up-to-date scientific program on the market.

After the student has passed the assessments, they will receive their corresponding **Postgraduate Certificate**, issued by **TECH Technological University** via tracked delivery*.

The certificate issued by **TECH Technological University** will reflect the qualification obtained in the Postgraduate Certificate, and meets the requirements commonly demanded by labor exchanges, competitive examinations, and professional career evaluation committees.

Title: Postgraduate Certificate in Therapeutic Apheresis Official N° of hours: 150 h.



technological university Postgraduate Certificate Therapeutic Apheresis » Modality: online

- » Duration: 6 weeks
- » Certificate: TECH Technological University
- » Dedication: 16h/week
- Schedule: at your own pace
- » Exams: online

Postgraduate Certificate Therapeutic Apheresis

