



antiversity

Postgraduate Certificate

Reproductive Surgery

» Modality: online

» Duration: 6 weeks

» Certificate: TECH Technological University

» Schedule: at your own pace

» Exams: online

Website: www.techtitute.com/pk/medicine/postgraduate-certificate/reproductive-surgery

Index

 $\begin{array}{c|c} 01 & 02 \\ \hline & & \text{Objectives} \\ \hline & & & \\ \hline & & \\ \hline & & & \\ \hline & &$

06 Certificate

p. 30





tech 06 | Introduction

While reproductive treatments such as IVF-ICSI facilitate the fertilization of the egg with the sperm in situations where the anatomy is distorted, improving gestation rates (e.g., in tubal obstructive factors), in some situations, these anatomical disorders can negatively influence implantation after embryo transfer. There are obvious cases of endometrial and submucosal polyps, but also the existence of hydrosalpinx (whose contents could drain into the uterine cavity exerting an embryotoxic effect) and other anatomical disorders, which are described in the module.

The most frequent possible surgical indications that we could consider in the context of infertility are reviewed: endometriosis, adenomyosis, hydrosalpinx, myomas, uterine disorders, etc., as well as the possible indications for tubal surgery in certain patients that could avoid the use of assisted reproductive techniques.

Uterine transplantation is a complex and state-of-the-art surgical technique that would allow previously infertile patients to gestate and will be covered in this program.

This **Postgraduate Certificate in Reproductive Surgery** contains the most complete and up-to-date scientific program on the market. Its most notable features are:

- The latest technology in online teaching software
- A highly visual teaching system, supported by graphic and schematic contents that are easy to assimilate and understand
- Practical cases presented by practising experts
- State-of-the-art interactive video systems
- Teaching supported by telepractice
- Continuous updating and recycling systems
- · Autonomous learning: full compatibility with other occupations
- Practical exercises for self-evaluation and learning verification
- Support groups and educational synergies: questions to the expert, debate and knowledge forums
- · Communication with the teacher and individual reflection work
- Availability of the contents from any fixed or portable device with an internet connection
- Supplementary documentation databases that are permanently available, even after the course has concluded





Our innovative telepractice concept will give you the opportunity to learn through an immersive experience, which will provide you with a faster integration and a much more realistic view of the contents: Learning from an expert"

Our teaching staff is composed of medical professionals, practising specialists. This way, we ensure that we deliver the educational refresher course we are aiming for. A multidisciplinary team of physicians specialized and experience in different environments, who will develop theoretical knowledge effectively, but, above all, will bring their practical knowledge derived from their own experience to the program: one of the differential qualities of this Postgraduate Certificate.

This mastery of the subject is complemented by the effectiveness of the methodological design of this Postgraduate Certificate. Developed by a multidisciplinary team of e-learning experts, it integrates the latest advances in educational technology. This way, you will be able to study with a range of comfortable and versatile multimedia tools that will give you the operability you need for your training.

The design of this program is based on Problem-Based Learning: an approach that conceives learning as a highly practical process. To achieve this remotely, we will use telepractice learning: with the help of an innovative interactive video system, and learning from an expert, you will be able to acquire the knowledge as if you were actually dealing with the scenario you are learning about. A concept that will allow you to integrate and fix learning in a more realistic and permanent way.

Proven teaching techniques created to allow you to learn in a dynamic and effective way.

This 100% online postgraduate certificate will allow you to balance your studies with your professional work while increasing your knowledge in this field.



02 Objectives

This main objective of this Postgraduate Certificate is to bring the students' knowledge up to date in all areas surrounding decision-making during the evaluation of the patient and their partner. This includes the diagnosis, prognosis and the subsequent treatments. A structured approach in all areas related to assisted reproduction that will allow you to make a leap in quality.



tech 10 | Objectives



General Objectives

- Acquire up-to-date concepts in anatomy, physiology, embryology and genetics, which will help to understand reproductive diagnostics and treatments
- Understand in detail the aspects related to the initial assessment of a sterile couple.
 Study criteria and referral to Reproduction Units. Basic clinical examination, request and interpretation of the results of complementary tests
- Perform an appropriate assessment and clinical orientation of the couple. Indication
 of request for specific tests based on the above findings
- Have an exhaustive knowledge of the different types of medical treatment, indications and their choice according to the profile of the patient and their partner
- Know the indications and surgical techniques that could improve the reproductive results
 of our patients. Uterine morphology disorders (congenital or acquired) Endometriosis Tubal
 surgery
- Know the techniques used in the Andrology, IVF and cryobiology laboratories. Diagnostic techniques and sperm selection techniques. Oocyte evaluation. Embryonic Development
- Describe the types of genetic embryonic studies that are available, know their possible indications and be able to interpret the results
- Know the current legal situation of the treatments for assisted reproduction in our country
- Know the main scientific and patient societies in the field of Reproductive Medicine





Specific Objectives

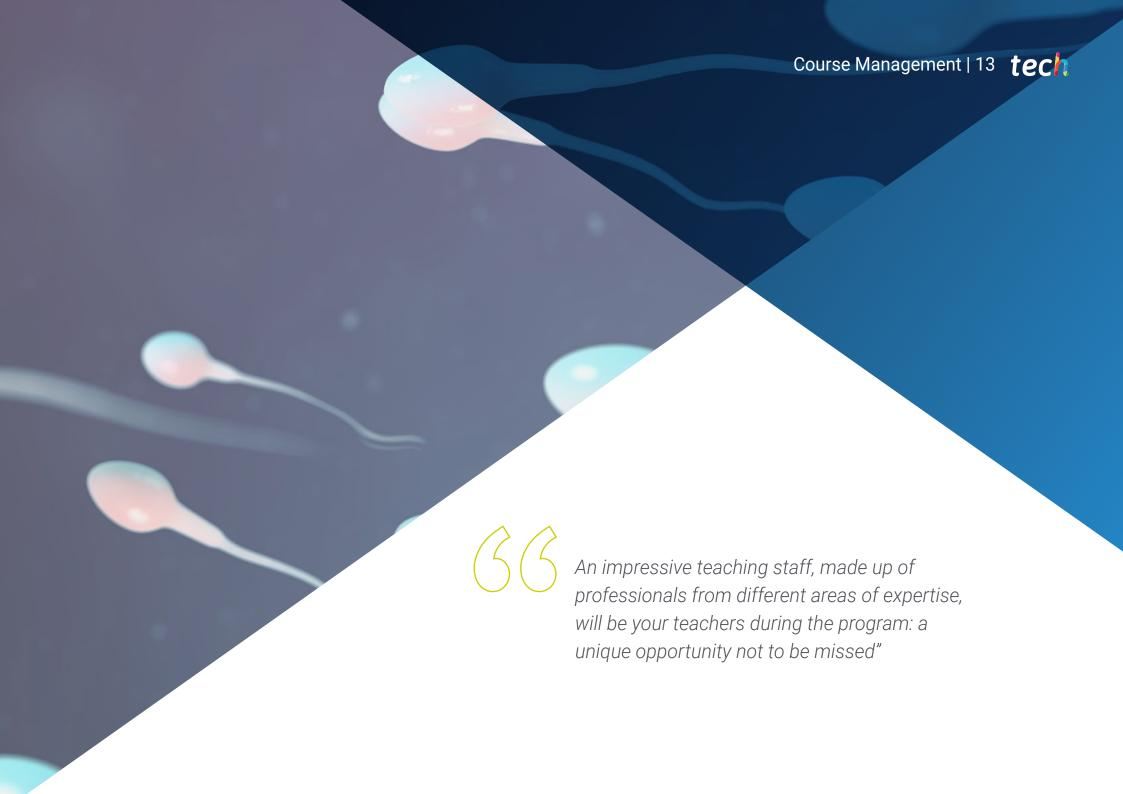
- Study the possible relationship with tubal factor sterility and infertility
- Delve into the histological, immunological and microbiological endometrial changes and in the current techniques for their evaluation
- Basic study of ovarian reserve
- Distinguish the factors that can affect female reproductive capacity at the level of decreased ovarian reserve
- Understand tubal patency assessment techniques



A comprehensive, in-depth study of the latest advances and ways of approaching assisted reproduction, in all its care fields"







tech 14 | Course Management

Management



Dr. Iniesta Pérez, Silvia

- Coordinator the Reproduction Unit of Hospital Universitario
- Degree in Medicine and Surgery from the University of Alcalá, Madrid
- Specialist in Obstetrics and Gynecology, via MIR. Santa Cristina University Hospital, Madrid
- Doctorate Courses at the Autonomous University of Madrid
- Research Sufficiency in the Department of Obstetrics and Gynecology, Universidad Autónoma de Madrid, Qualification: Outstanding
- Doctoral Thesis, Obstetrics and Gynecology Department, Autonomous University of Madrid Oustanding- Cum Laude
- Levels I, II, III and IV obstetric-gynecological ultrasound (SESEGO accreditation)
- Master's Degree in Human Reproduction IVI
- Master's Degree in Genomics and Medical Genetics 2nd edition, Granada University
- Online Master's Degree in Minimally Invasive Surgery in Gynecology. CEU Cardenal Herrera University
- Masterclass Patient-Centered Clinical Management. Deusto Business School, Madrid
- Area Specialist Doctor at the Santa Cristina University Hospital, Madrid
- Interim Labor Doctor, Hospital Infanta Sofía, Madrid
- Physician on Secondment at the Hospital Universitario La Paz



Dr. Franco Iriarte, Yosu

- Laboratory and scientific director, International Ruber Hospital
- Head of the Assisted Reproduction Laboratory of the Virgen del Pilar Health Centre in San Sebastiár
- Head of the Assisted Reproduction Laboratory of Policlínica Guipúzcoa, including the laboratory of Clínica del Pilar
- Collaboration with the Assisted Reproduction Center, Navarro Medical Center
- Senior Embryologist at Cornell University Hospitals of New York and RMA of New Jersey
- Creation of the company Donostia Basque Institute of Fertility located in Onkologikoa. Managing Director
- Managing Director of the Donostia Basque Institute of Fertility
- Graduate in Biology, University of Navarra (Fundamental and Health Specialty)
- CAP Qualification (Certificate of Pedagogical Competency)
- PhD in Science from the University of Navarra. Thesis Title: "Genetic risk factors for venous thrombosis"
- University Specialist in Assisted Reproduction: Psychological and Legal Aspects from the Complutense University of Madrid
- Discussion Table Moderator of the North Forum Reproduction Units on embryonic and oocyte morphological criteria and embryo freezing
- University Diploma in Nursing. UPV-EHU "Donostia School of Nursing" Donostia- San Sebastián
- Master's Degree in "Genetic Counseling". San Pablo University CEU in Madrid

tech 16 | Course Management

Professors

Dr. Silva Zaragüeta, Patricia

- Specialist in Obstetrics and Gynecology at La Paz University Hospital
- PhD in Medicine and Surgery from the Autonomous University of Madrid
- Dedicated to reproductive medicine since 2012 at Hospital Universitario La Paz

Dr. Vegas Carrillo de Albornoz, Ana

- Medical Specialist in Obstetrics and Gynecology, Ruber International Hospital
- Assistant Physician in the Obstetrics and Gynecology Shift Team, Hospital Ruber International
- Medicine Graduate from the Faculty of Medicine of the Complutense University of Madrid
- PhD in Medical and Surgical Sciences, Universidad Complutense de Madrid
- Master's Degree in Human Reproduction, Complutense University of Madrid

Dr. Carrillo de Albornoz Riaza, Elena

- Medical Director of the Reproduction Unit, Ruber International Hospital
- Gynecologist of the Gynecology and Obstetrics Service of Dr. Jiménez Ruiz's team at Ruber International Hospital
- Specialist in the Obstetrics and Gynecology Service, Del Aire University Hospital
- Honorary collaborator of the Department of Obstetrics and Gynecology, Faculty of Medicine, Complutense University of Madrid
- Degree in Medicine and Surgery from the Faculty of Medicine at the Complutense University of Madrid
- Specialist in Gynecology and Obstetrics issued by the Ministry of Education and Science
- Doctorate, Autonomous University of Madrid





Course Management | 17 tech

Dr. Armijo, Onica

- Assistant Specialist in Gynecology and Obstetrics at La Paz Hospital Human Reproduction Unit
- Professor of the Faculty of Medicine of the UAM

Dr. Fernández Prada, Sara

- Human Reproduction Section, La Paz University Hospital, Madrid, Spain
- Doctor specialized in Obstetrics and Gynecology
- Master's Degree in Assisted Reproduction from Rey Juan Carlos University

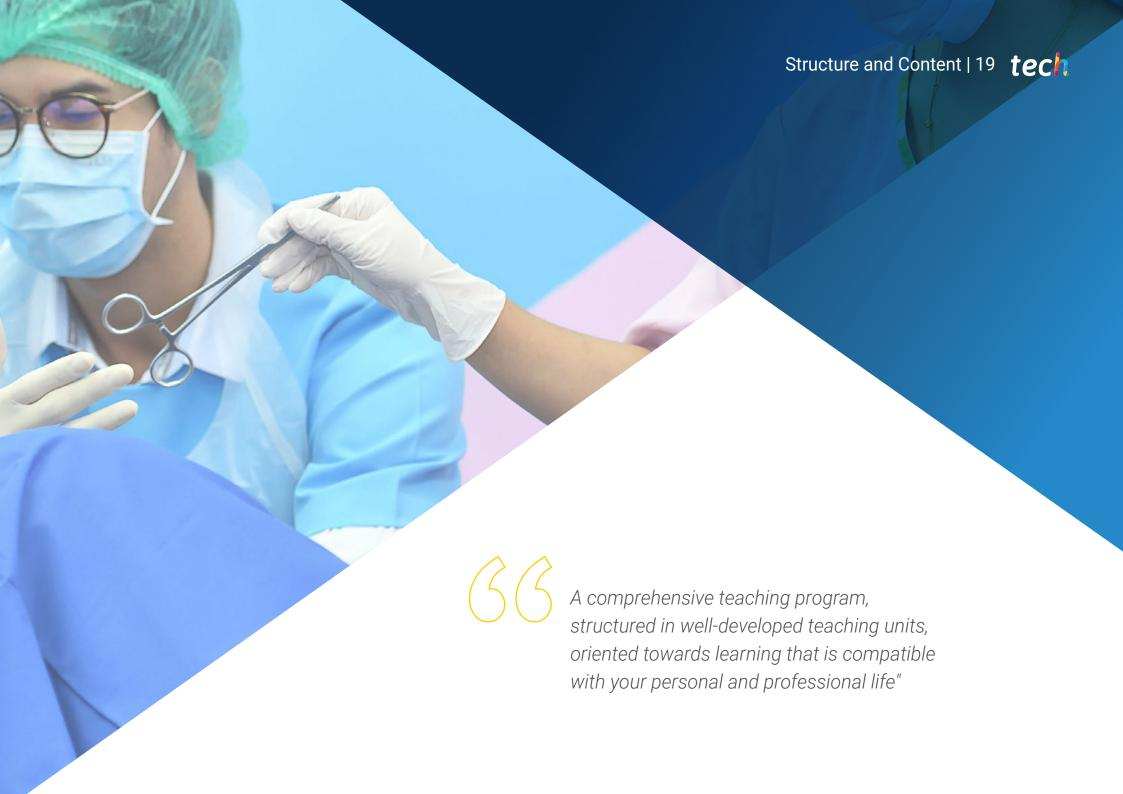
Dr. Cabezuelo Sánchez, Vega María

- Gynecologist and Obstetrician Expert in Assisted Reproduction
- Gynecologist and Obstetrician at the Ruber International Hospital
- Researcher in Human Reproduction at the Ruber Internacional Hospital
- Collaborator in several publications and scientific communications
- Member: Spanish Fertility Society (SEF), Spanish Society of Gynecology and Obstetrics (SEGO)



Take the opportunity to learn about the latest advances in this field in order to apply it to your daily practice"



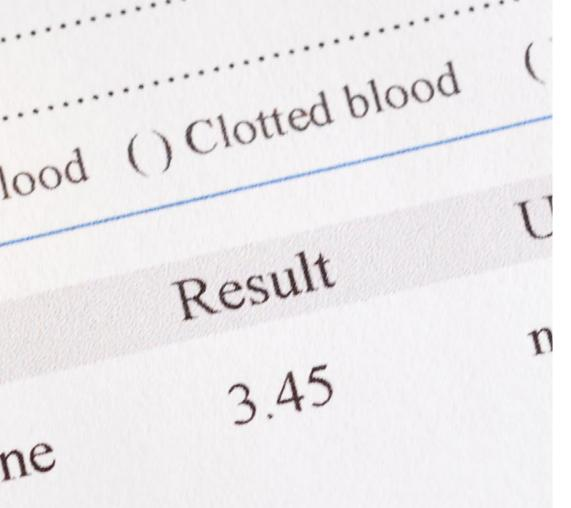


tech 20 | Structure and Content

Module 1. Study of the Female Factor: Role of Surgery in Reproduction

- 1.1. Reproductive Study Indications: Basic Study of Both Partners
- 1.2. Ovarian Reserve Study
- 1.3. Tubal Permeability Assessment Techniques
- 1.4. Endometrial Assessment
- 1.5. SOP: Ovarian Drilling
- 1.6. Endometriosis and Adenomyosis
- 1.7. Uterine Myomas and Fertility
- 1.8. Hydrosalpinx Tubal Surgery in Tubal Reconstruction Techniques and Fertility Restoration
- 1.9. Uterine Disorders: Metroplasties. Septoplasties
- 1.10. Repeated Miscarriages: Implantation Failure







A unique, key, and decisive program to boost your professional development"





tech 24 | Methodology

At TECH we use the Case Method

What should a professional do in a given situation? Throughout the program, students will face multiple simulated clinical cases, based on real patients, in which they will have to do research, establish hypotheses, and ultimately resolve the situation. There is an abundance of scientific evidence on the effectiveness of the method. Specialists learn better, faster, and more sustainably over time.

With TECH you will experience a way of learning that is shaking the foundations of traditional universities around the world.



According to Dr. Gérvas, the clinical case is the annotated presentation of a patient, or group of patients, which becomes a "case", an example or model that illustrates some peculiar clinical component, either because of its teaching power or because of its uniqueness or rarity. It is essential that the case is based on current professional life, trying to recreate the real conditions in the physician's professional practice.



Did you know that this method was developed in 1912, at Harvard, for law students? The case method consisted of presenting students with real-life, complex situations for them to make decisions and justify their decisions on how to solve them. In 1924, Harvard adopted it as a standard teaching method"

The effectiveness of the method is justified by four fundamental achievements:

- Students who follow this method not only achieve the assimilation of concepts, but also a development of their mental capacity, through exercises that evaluate real situations and the application of knowledge.
- 2. Learning is solidly translated into practical skills that allow the student to better integrate into the real world.
- 3. Ideas and concepts are understood more efficiently, given that the example situations are based on real-life.
- 4. Students like to feel that the effort they put into their studies is worthwhile. This then translates into a greater interest in learning and more time dedicated to working on the course.





Relearning Methodology

At TECH we enhance the case method with the best 100% online teaching methodology available: Relearning.

This university is the first in the world to combine the study of clinical cases with a 100% online learning system based on repetition, combining a minimum of 8 different elements in each lesson, a real revolution with respect to the mere study and analysis of cases.

Professionals will learn through real cases and by resolving complex situations in simulated learning environments. These simulations are developed using state-of-the-art software to facilitate immersive learning.



Methodology | 27 tech

At the forefront of world teaching, the Relearning method has managed to improve the overall satisfaction levels of professionals who complete their studies, with respect to the quality indicators of the best online university (Columbia University).

With this methodology, more than 250,000 physicians have been trained with unprecedented success in all clinical specialties regardless of surgical load. Our pedagogical methodology is developed in a highly competitive environment, with a university student body with a strong socioeconomic profile and an average age of 43.5 years old.

Relearning will allow you to learn with less effort and better performance, involving you more in your specialization, developing a critical mindset, defending arguments, and contrasting opinions: a direct equation to success.

In our program, learning is not a linear process, but rather a spiral (learn, unlearn, forget, and re-learn). Therefore, we combine each of these elements concentrically.

The overall score obtained by TECH's learning system is 8.01, according to the highest international standards.

tech 28 | Methodology

This program offers the best educational material, prepared with professionals in mind:



Study Material

All teaching material is produced by the specialists who teach the course, specifically for the course, so that the teaching content is highly specific and precise.

These contents are then applied to the audiovisual format, to create the TECH online working method. All this, with the latest techniques that offer high quality pieces in each and every one of the materials that are made available to the student.



Surgical Techniques and Procedures on Video

TECH introduces students to the latest techniques, the latest educational advances and to the forefront of current medical techniques. All of this in direct contact with students and explained in detail so as to aid their assimilation and understanding. And best of all, you can watch the videos as many times as you like.



Interactive Summaries

The TECH team presents the contents attractively and dynamically in multimedia lessons that include audio, videos, images, diagrams, and concept maps in order to reinforce knowledge.

This exclusive educational system for presenting multimedia content was awarded by Microsoft as a "European Success Story".





Additional Reading

Recent articles, consensus documents and international guidelines, among others. In TECH's virtual library, students will have access to everything they need to complete their course.

Expert-Led Case Studies and Case Analysis

Effective learning ought to be contextual. Therefore, TECH presents real cases in which the expert will guide students, focusing on and solving the different situations: a clear and direct way to achieve the highest degree of understanding.



Testing & Retesting

We periodically evaluate and re-evaluate students' knowledge throughout the program, through assessment and self-assessment activities and exercises, so that they can see how they are achieving their goals.



Classes

There is scientific evidence on the usefulness of learning by observing experts.

The system known as Learning from an Expert strengthens knowledge and memory, and generates confidence in future difficult decisions.



Quick Action Guides

TECH offers the most relevant contents of the course in the form of worksheets or quick action guides. A synthetic, practical, and effective way to help students progress in their learning.









tech 32 | Certificate

This **Postgraduate Certificate in Reproductive Surgery** contains the most complete and up-to-date scientific program on the market.

After the student has passed the assessments, they will receive their corresponding **Postgraduate Certificate** issued by **TECH Technological University** via tracked delivery*.

The certificate issued by **TECH Technological University** will reflect the qualification obtained in the Postgraduate Certificate, and meets the requirements commonly demanded by labor exchanges, competitive examinations and professional career evaluation committees.

Title: Postgraduate Certificate in Reproductive Surgery

Official No of hours: 150 h.



future
health confidence people
education information tutors
guarantee accreditation teaching
institutions technology learning



Postgraduate Certificate Reproductive Surgery

- » Modality: online
- » Duration: 6 weeks
- » Certificate: TECH Technological University
- » Schedule: at your own pace
- » Exams: online

