Postgraduate Certificate Principles of Functional Neuroanatomy



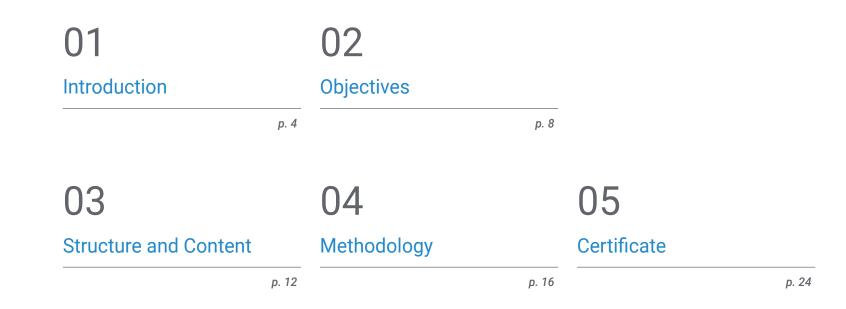


# **Postgraduate Certificate** Principles of Functional Neuroanatomy

- » Modality: online
- » Duration: 6 weeks
- » Certificate: TECH Technological University
- » Dedication: 16h/week
- » Schedule: at your own pace
- » Exams: online

Website: www.techtitute.com/pk/medicine/postgraduate-certificate/principles-functional-neuroanatomy

# Index



# 01 Introduction

The brain continues to be one of the most complex organs in the human body and one to which scientists continue to dedicate hours of research to understand it. The relevance of studies in functional neuroanatomy and knowledge of the functioning of the brain has become clear in the application of treatments in pathologies that affect learning and memory. Advances in this field lead medical professionals to want to be constantly updated. Given this panorama, this 100% online degree designed for professionals arises. who wish to combine their work responsibilities with an educationquality.

640



TECH offers you a flexible program, allowing you to combine your professional responsibilities with a quality program"

60

10.6.20

# tech 06 | Introduction

Medical professionals are aware that if they wants to offer the patient the most complete service through extensive and specialized knowledge that allows them to make the most accurate diagnoses and the most optimal treatments. With the aim of keeping the professional up to date in the field of functional neuroanatomy, this Postgraduate Certificate was made in an exclusive format in online mode, taught by a highly qualified teaching team and with experience in this area.

With the multimedia content that TECH uses in all its degrees, the professional will update knowledge in a more dynamic and enjoyable way. Thus, through video summaries, videos in detail, interactive diagrams or specialized readings, students will delve into the basics of frontal lobe functioning for 6 weeks, in the neuropsychology of the dorsolateral and orbitofrontal prefrontal cortex, the motor cortex or the temporal lobe. The real clinical cases provided by the teaching team give you the opportunity to get closer to reality and advance in their clinical praxis.

The professional is, therefore, before a teaching with a theoretical-practical approach that will allow him to achieve the renewal of knowledge comfortably. To do this, you will only need a computer, tablet or mobile with an internet connection with which to fully access the entire agenda of this intensive Postgraduate Certificate Likewise, the *Relearning*system, based on the repetition of content, will favor progression through out the program in a more natural way, reducing the long hours of study so common in other teaching methods.

This **Postgraduate Certificate in Principles of Functional Neuroanatomy** contains the most complete and up-to-date scientific program on the market. The most important features include:

- The development of practical cases presented by experts in Psychology and Neurology
- The graphic, schematic, and practical contents with which they are created, provide scientific and practical information on the disciplines that are essential for professional practice
- Practical exercises where the self-assessment process can be carried out to improve learning
- Its special emphasis on innovative methodologies
- Theoretical lessons, questions for the expert, debate forums on controversial topics, and individual reflection assignments
- Content that is accessible from any fixed or portable device with an Internet connection

You are facing a degree that gives you the opportunity to comfortably delve into the neuropsychology of the dorsolateral prefrontal cortex"

### Introduction | 07 tech

150 hours of up-to-date content and with the latest technology applied to education"

The program includes, in its teaching staff, professionals from the sector who bring to this program the experience of their work, in addition to recognized specialists from prestigious reference societies and universities.

Its multimedia content, developed with the latest educational technology, will provide the professional with situated and contextual learning, i.e., a simulated environment that will provide an immersive education designed to learn in real situations.


This program's design focuses on Problem-Based Learning, through which the professional must try to solve the different professional practice situations that arise during the academic program. This will be done with the help of an innovative system of interactive videos made by renowned experts.

An educational program with which you can renew your knowledge about the functioning of the temporal, parietal and occipital lobe.

In just 6 weeks you will get the knowledge update on functional neuroanatomy that you are looking for.

# 02 **Objectives**

The specialized teaching team will contribute their extensive knowledge in functional neuroanatomy so that the medical professional can further refine their knowledge in this area. Therefore, upon completion of this program, students will be aware of the latest scientific advances that have been made in this subspecialty. To do this, this institution provides the necessary educational tools to guarantee updating in a visual and dynamic way, in just 6 weeks.



Delve into the characteristics of cerebral asymmetry with a program that is at the educational forefront"

manyman

monund

where where

moundary Manufarman

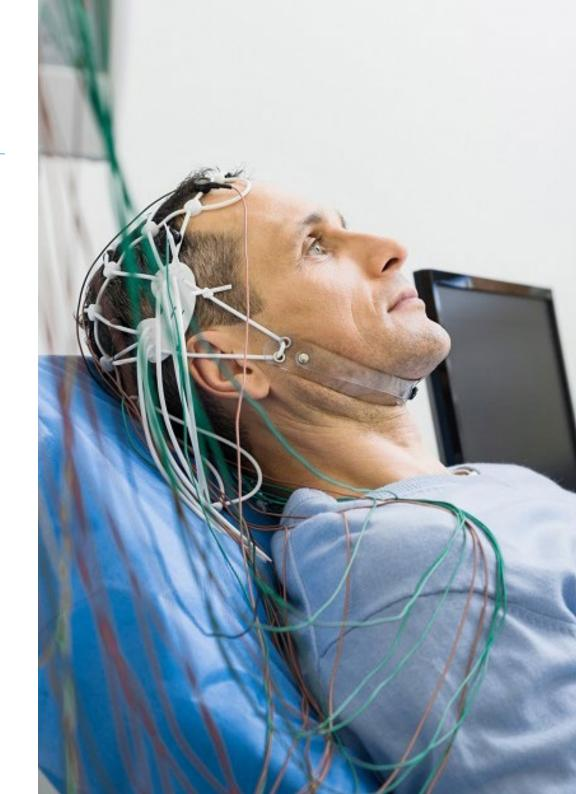
mounterman

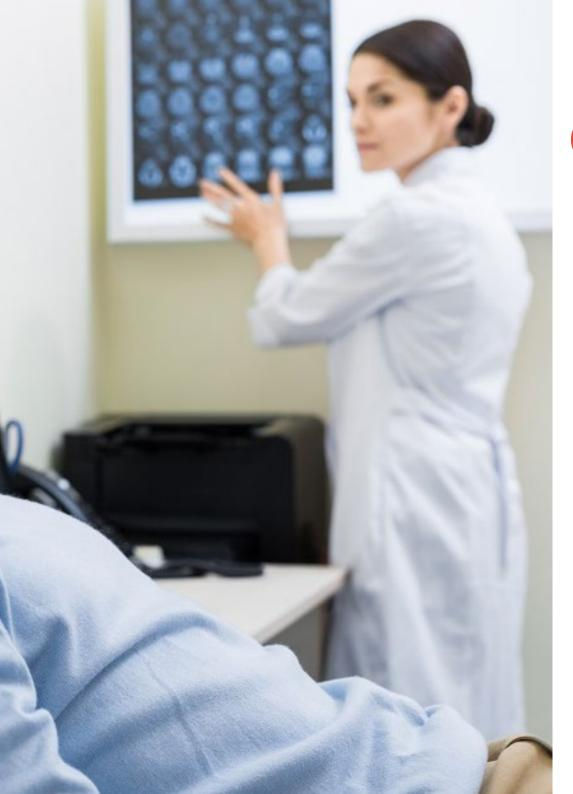
# tech 10 | Objectives



### **General Objectives**

- Delve into the latest developments in Functional Neuroanatomy, as well as the diagnostic and treatment strategies that are obtaining the best results
- Know in detail the aspects of Neuropsychology and its main characteristics, as well as the latest scientific evidence related to the basis of its functioning





# Objectives | 11 tech



- Learn and understand about the basics of functional neuroanatomy
- Differentiate between the different brain zones and their functioning

66

Delve into the functioning of the different brain areas with a Diploma that consists of a theoreticalpractical approach"

# 03 Structure and Content

12:04

10 ms/Div

200 µV/Div

The syllabus of this Postgraduate Certificate has been prepared by an expert teaching team in the field of functional neuroanatomy. This will be reflected in a syllabus with a theoretical-practical approach, where you can delve into the neuropsychology of the dorsolateral, orbitofrontal, and medial prefrontal cortex, as well as the motor cortex, temporal, parietal, and occipital lobe. The simulations of clinical cases complement this agenda and in turn provide great utility in the usual practice of the medical professional.

10

PES TIELAL I

Dep Gan 15

15 pV/Di

PES TIEL

Disp Gan 15

1.5 uV/Di

PES ES

Disp Gain

2 pV/Div

RTRAP - 13:17:48 (BL) RTRAP - 11:12:00

RBIC - 13:17:48

REXT - 13 17 48

RAPE - 13:17:48

10 ms/Di

LBIC-LBIC+

LEXT-LEXT-

LAPB-LAPB

DRIC-RBIC+

REXT-REXT+

(BL) REXT - 11 12:00

(BL) RAPB - 11 12:00 RAH - 13:17:48 T(BL) RAH - 11:12:00

(BL) RBIC - 11 12.00

		0.11
liverage	0 0 2	Mod
Auto Place Cursons Avg Smooth		MEP DC
Podo Frace Current	Avg. 100/100	Single Togget
	Cz'-Fpz - 13 19:20	THE A PER
44 3 (0.75)	And a second	PES ESI
- 481(119)	(BL) Cz'-Fpz - 10:43:24	Av
40.4	10 ms/Div	PES ESD
		PES ESU
		E AM
Average		
Auto Place Cursors Avg Smooth		PES TIBL
	Avg. 100/100	PES TIES
		Arg
	Cz'-Fpz - 13.19.20	
~~~~~~~~~~~~~~~~~~~~~~~~~~~~~~~~~~~~~~	and the second se	PES TIBL
13 alt have	(BL) Cz'-Fpz - 10:43:24	PES risk
	···· ····· ···· ·····	= Avg
40.6	10 ms/Div	
		TRIGGEN
	0 8 8	
ge		PE
Auto Place Cursons Avg Smooth	Avg: 0/100-	-
harris and an and an and and and and and and a		Stanulate
		[] Tinelo
	C4'-Fpz - 12:59:55	[] Star of
	BL) C4'-Fpz - 10:44:05	
	10 ms/Div	
34(1.22)		
	001	
	0	Run Mode:
Auto Place Custors Avg Smooth		Side
Auto Place Curicos (1419)	Aug 0/100	
	C3'-Fpz - 12:59:59	EMG
	9L) C3-Fpz - 10:44:05	= Sto
(	BL) C3 + P2 + 10.4	
34(1.74)	10 ms/Div	1111

61	Aode Controls	a 0	B
MER	DCH	1CS: 1	
Sr Tra	ngle Reject Oil	100/080-4	
PES	ESI Reject 0% AvgCnt 0/100	ESter 1 RR-4 13 RST5 Sector	
PES	ESD Reject: 0% AvgCnt: 0/100	ESter 2 RR-4.13 Contraction	
	TIBIAL I Reject 0% AvgCnit 100/100	EStex 3 RR-413	
PES	TIBIAL D Report 01: AvgCrit 100/100	E9m 4 BR-413	
TRIGI	Store	ESter. 1 RR+3 Carta Inst	
Viti	ulate melock Ster er onfoll ESters 1 +10 Om/		
Run Mi	Internity Internity Level	ste	
Side	* *		
EMG	Store		
TEE .			
59.24			

Structure and Content | 13 tech

Video summaries, videos in detail or specialized readings make up the innovative teaching material of this 100% online program"

# tech 14 | Structure and Content

#### Module 1. Functional Neuroanatomy

- 1.1. Frontal Lobe
  - 1.1.1. Introduction to the Frontal Lobe
  - 1.1.2. Main Features
  - 1.1.3. Bases of their Functioning
- 1.2. Neuropsychology of the Dorsolateral Prefrontal Cortex
  - 1.2.1. Introduction to the Dorsolateral Prefrontal Cortex
  - 1.2.2. Main Features
  - 1.2.3. Bases of their Functioning
- 1.3. Neuropsychology of the Orbitofrontal Cortex
  - 1.3.1. Introduction to the Orbitofrontal Cortex
  - 1.3.2. Main Features
  - 1.3.3. Bases of their Functioning
- 1.4. Neuropsychology of the Medial Prefrontal Cortex
  - 1.4.1. Introduction to the Dorsolateral Prefrontal Cortex
  - 1.4.2. Main Features
  - 1.4.3. Bases of their Functioning
- 1.5. Motor Cortex
  - 1.5.1. Introduction to the Motor Cortex
  - 1.5.2. Main Features
  - 1.5.3. Bases of their Functioning
- 1.6. Temporal Lobe
  - 1.6.1. Introduction to the Temporal Lobe Cortex
  - 1.6.2. Main Features
  - 1.6.3. Bases of their Functioning





# Structure and Content | 15 tech

- 1.7. Parietal Lobe
  - 1.7.1. Introduction to the Parietal Lobe Cortex
  - 1.7.2. Main Features
  - 1.7.3. Bases of their Functioning
- 1.8. Occipital Lobe
  - 1.8.1. Introduction to the Occipital Lobe Cortex
  - 1.8.2. Main Features
  - 1.8.3. Bases of their Functioning
- 1.9. Cerebral Asymmetry

66


- 1.9.1. Concept of Brain Asymmetry
- 1.9.2. Characteristics and Functioning

You are facing a program that will allow you to properly invest your time in deepening functional neuroanatomy"

# 04 **Methodology**

This academic program offers students a different way of learning. Our methodology uses a cyclical learning approach: **Relearning.** 

This teaching system is used, for example, in the most prestigious medical schools in the world, and major publications such as the **New England Journal of Medicine** have considered it to be one of the most effective.



Discover Relearning, a system that abandons conventional linear learning, to take you through cyclical teaching systems: a way of learning that has proven to be extremely effective, especially in subjects that require memorization"

### tech 18 | Methodology

#### At TECH we use the Case Method

What should a professional do in a given situation? Throughout the program, students will face multiple simulated clinical cases, based on real patients, in which they will have to do research, establish hypotheses, and ultimately resolve the situation. There is an abundance of scientific evidence on the effectiveness of the method. Specialists learn better, faster, and more sustainably over time.

With TECH you will experience a way of learning that is shaking the foundations of traditional universities around the world.



According to Dr. Gérvas, the clinical case is the annotated presentation of a patient, or group of patients, which becomes a "case", an example or model that illustrates some peculiar clinical component, either because of its teaching power or because of its uniqueness or rarity. It is essential that the case is based on current professional life, trying to recreate the real conditions in the physician's professional practice.

66

Did you know that this method was developed in 1912, at Harvard, for law students? The case method consisted of presenting students with real-life, complex situations for them to make decisions and justify their decisions on how to solve them. In 1924, Harvard adopted it as a standard teaching method"

#### The effectiveness of the method is justified by four fundamental achievements:

 Students who follow this method not only achieve the assimilation of concepts, but also a development of their mental capacity, through exercises that evaluate real situations and the application of knowledge.

2. Learning is solidly translated into practical skills that allow the student to better integrate into the real world.

- 3. Ideas and concepts are understood more efficiently, given that the example situations are based on real-life.
- Students like to feel that the effort they put into their studies is worthwhile. This then translates into a greater interest in learning and more time dedicated to working on the course.



# tech 20 | Methodology

#### **Relearning Methodology**

At TECH we enhance the case method with the best 100% online teaching methodology available: Relearning.

This university is the first in the world to combine the study of clinical cases with a 100% online learning system based on repetition, combining a minimum of 8 different elements in each lesson, a real revolution with respect to the mere study and analysis of cases.

Professionals will learn through real cases and by resolving complex situations in simulated learning environments. These simulations are developed using state-of-the-art software to facilitate immersive learning.



### Methodology | 21 tech

At the forefront of world teaching, the Relearning method has managed to improve the overall satisfaction levels of professionals who complete their studies, with respect to the quality indicators of the best online university (Columbia University).

With this methodology, more than 250,000 physicians have been trained with unprecedented success in all clinical specialties regardless of surgical load. Our pedagogical methodology is developed in a highly competitive environment, with a university student body with a strong socioeconomic profile and an average age of 43.5 years old.

Relearning will allow you to learn with less effort and better performance, involving you more in your specialization, developing a critical mindset, defending arguments, and contrasting opinions: a direct equation to success.

In our program, learning is not a linear process, but rather a spiral (learn, unlearn, forget, and re-learn). Therefore, we combine each of these elements concentrically.

The overall score obtained by TECH's learning system is 8.01, according to the highest international standards.



## tech 22 | Methodology

This program offers the best educational material, prepared with professionals in mind:



#### **Study Material**

All teaching material is produced by the specialists who teach the course, specifically for the course, so that the teaching content is highly specific and precise.

20%

15%

3%

15%

These contents are then applied to the audiovisual format, to create the TECH online working method. All this, with the latest techniques that offer high quality pieces in each and every one of the materials that are made available to the student.



#### Surgical Techniques and Procedures on Video

TECH introduces students to the latest techniques, the latest educational advances and to the forefront of current medical techniques. All of this in direct contact with students and explained in detail so as to aid their assimilation and understanding. And best of all, you can watch the videos as many times as you like.



#### **Interactive Summaries**

The TECH team presents the contents attractively and dynamically in multimedia lessons that include audio, videos, images, diagrams, and concept maps in order to reinforce knowledge.

This exclusive educational system for presenting multimedia content was awarded by Microsoft as a "European Success Story".



#### Additional Reading

Recent articles, consensus documents and international guidelines, among others. In TECH's virtual library, students will have access to everything they need to complete their course.

### Methodology | 23 tech



#### **Expert-Led Case Studies and Case Analysis**

Effective learning ought to be contextual. Therefore, TECH presents real cases in which the expert will guide students, focusing on and solving the different situations: a clear and direct way to achieve the highest degree of understanding.

20%

7%

3%

17%



#### **Testing & Retesting**

We periodically evaluate and re-evaluate students' knowledge throughout the program, through assessment and self-assessment activities and exercises, so that they can see how they are achieving their goals.



#### Classes

There is scientific evidence on the usefulness of learning by observing experts. The system known as Learning from an Expert strengthens knowledge and memory, and generates confidence in future difficult decisions.



#### Quick Action Guides

TECH offers the most relevant contents of the course in the form of worksheets or quick action guides. A synthetic, practical, and effective way to help students progress in their learning.

# 05 **Certificate**

The Postgraduate Certificate in Principles of Functional Neuroanatomy guarantees students, in addition to the most rigorous and up-to-date education, access to a Postgraduate Certificate issued by TECH Technological University.



66 5

Successfully complete this program and receive your university qualification without having to travel or fill out laborious paperwork"

# tech 26 | Certificate

This **Postgraduate Certificate in Principles of Functional Neuroanatomy** contains the most complete and up-to-date scientific program on the market.

After the student has passed the assessments, they will receive their corresponding **Postgraduate Certificate** issued by **TECH Technological University** via tracked delivery\*.

The certificate issued by **TECH Technological University** will reflect the qualification obtained in the Postgraduate Certificate, and meets the requirements commonly demanded by labor exchanges, competitive examinations, and professional career evaluation committees.

Title: Postgraduate Certificate in Principles of Functional Neuroanatomy Official No. of Hours: **150 h.** 



# technological university Postgraduate Certificate Principles of Functional Neuroanatomy » Modality: online » Duration: 6 weeks

- » Certificate: TECH Technological University
- » Dedication: 16h/week
- » Schedule: at your own pace
- » Exams: online

Postgraduate Certificate Principles of Functional Neuroanatomy

x10

×5

