



Postgraduate Certificate

Considerations in Acute Postoperative Pain. **Clinical Situations**

» Modality: online

» Duration: 6 weeks

» Certificate: TECH Technological University

» Dedication: 16h/week

» Schedule: at your own pace

» Exams: online

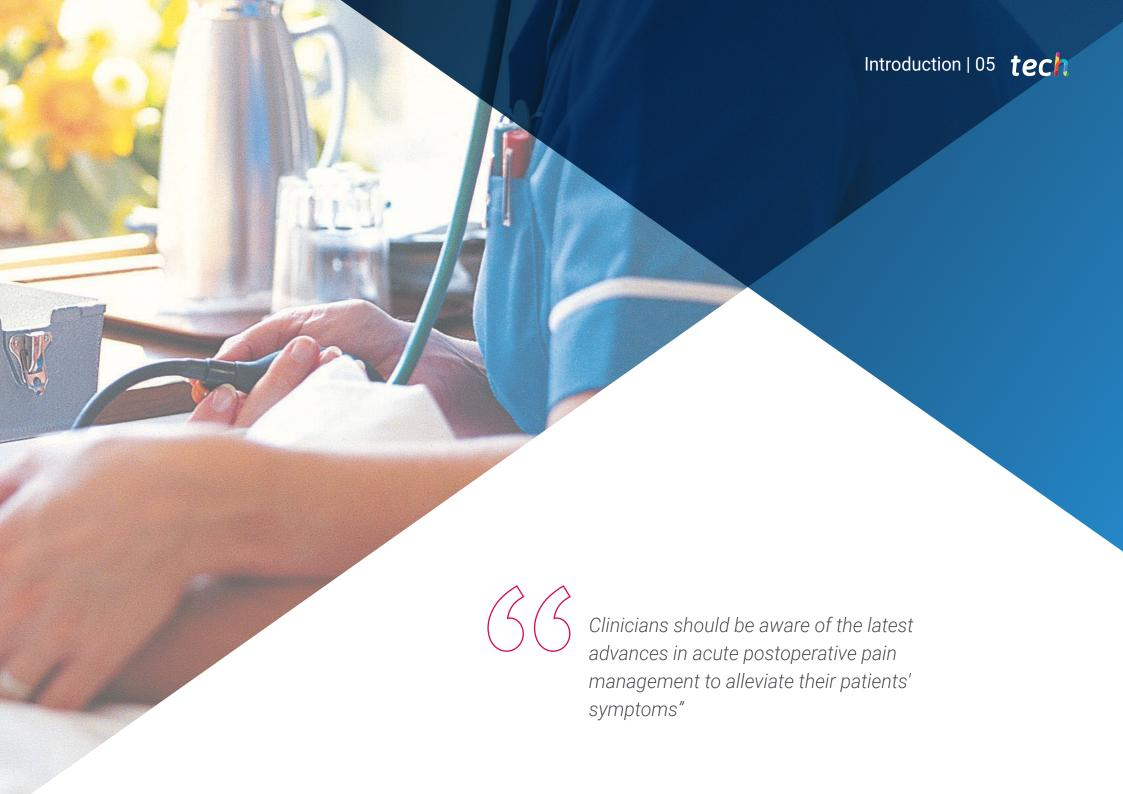
Website: www.techtitute.com/in/medicine/postgraduate-certificate/considerations-acute-postoperative-pain-clinical-situation

Index

p. 30

Certificate





tech 06 | Introduction

This Postgraduate Certificate has been designed by anesthesiologists with extensive experience in pain management, both acute and chronic, in daily clinical practice, so it offers Students a global vision of the clinical problem of pain in our environment.

The training addresses the management of acute postoperative pain, an essential content for trainees in pain therapeutics. The benefits of good pain control in the perioperative period on the outcome of surgery and on the reduction of postoperative complications have been demonstrated. This is why acute postoperative pain should be known in depth by experts in the field.

In this Postgraduate Certificate, healthcare professional updates on pain management strategies according to different comorbidities such as respiratory, psychiatric, cardiological, renal or neurological pathologies. It especially affects patient groups that require more specific control, such as the elderly patient and the patient under chronic pain treatment or with dependencies. These population groups are increasingly present in surgical activity and require a detailed approach to the management of acute postoperative pain.

It is true that advances in surgery allow minimally invasive procedures to be performed more frequently. However, interventions where severe or very severe postoperative pain is expected persist, such as in major abdominal surgeries, cardiac and thoracic surgery, burn patient or orthopedic surgery. This Postgraduate Certificate includes this type of interventions, with updated information on analgesic techniques and procedures in cases where pain control is essential and a challenge for medical teams.

This Postgraduate Certificate in Acute Postoperative Pain Conrol. Clinical Situations contains the most complete and up-to-date educational program on the market. The most important features of the course are:

- Developing practical cases presented by experts in Pain Management and Control.
- The graphic, schematic, and eminently practical contents with which they are created provide scientific and practical information on the disciplines that are essential for professional practice.
- Novelties on Pain Management and Control.
- Practical exercises where the self-assessment process can be carried out to improve learning.
- Special emphasis on innovative methodologies in Pain Management and Control.
- Theoretical lessons, questions to the expert, debate forums on controversial topics, and individual reflection assignments.
- Content that is accessible from any fixed or portable device with an Internet connection.





This Postgraduate Certificate is the best investment you can make in your training because, in addition to being up to date with the latest advances in Acute Postoperative Pain, you will obtain an official degree endorsed by TECH Technological University"

The teaching staff includes professionals from the field of Acute Postoperative Pain, who bring their experience to this training program, as well as renowned specialists from leading communities and prestigious universities.

The multimedia content, developed with the latest educational technology, will provide the professional with situated and contextual learning, i.e., a simulated environment that will provide immersive training programmed to train in real situations.

This program is designed around Problem Based Learning, whereby the professional must try to solve the different professional practice situations that arise during the academic year. For this, the specialists will be assisted by an innovative interactive video system created by renowned and experienced experts in Acute Postoperative Pain extensive medical experience.

If you are looking for the best way to help your patients in the treatment of acute postoperative pain, do not miss the opportunity to train with us

> This Postgraduate Certificate will allow you to train with a multitude of practical cases that will help you to train in real situations







tech 10 | Objectives



General Objectives

- Update knowledge on pathophysiology, neuroanatomy, and etiopathogenesis of pain.
- Acquire the skills to adequately assess pain based on the patient's clinical history and physical examination.
- Obtain the necessary knowledge to determine the diagnostic methodology in the patient suffering from pain.
- Establish the updated theoretical basis of pharmacological therapies useful in the treatment of pain
- Know the advances in non-pharmacological therapies and invasive therapies in the control of acute and chronic pain.
- Develop competencies for the adequate control of pain in the perioperative period in different clinical situations and surgical procedures.
- Broaden knowledge of pain management in the gynecological and obstetrical field.
- Delve into the most relevant concepts of pain management in pediatric patients.
- Achieve the ability to define, evaluate, and determine the diagnostic and therapeutic approach in patients with chronic pain of neuropathic, musculoskeletal, oncologic, and visceral origin.







Specific Objectives

Module 1. Acute Postoperative Pain Considerations. Clinical Situations and Surgical Procedures

- Know how to Differentiate between the Management of Acute Postoperative Pain in Different Clinical Situations.
- Know the Specificities of the Elderly Patient with Respect to their Response to Pain and its Therapeutic Management, Side Effects, and Contraindications of Analgesic Techniques or Medications and their Therapeutic Alternatives.
- * Acquire Skills to Establish Adequate Analgesic Treatment in Patients Treated for Chronic or Dependent Pain.
- Assimilate Concepts for the Treatment of Acute Postoperative Pain in Different Surgical Procedures.
- Establish the Basis of Knowledge of Organizational Systems and Management of Acute Postoperative Pain in In-Hospital Acute Pain Units.
- * Assimilate the Importance of the Chronification of Acute Postoperative Pain And to Know the Pathophysiological Mechanisms, Risk Factors, and Prevention Strategies.





International Guest Director

Dr. Shehebar specializes in sports/spinal pain management, musculoskeletal medicine and cancer pain management. He utilizes several treatment modalities uniquely tailored to the patient. Each can expect a highly personalized, evidence-based medical evaluation to analyze, diagnose and treat pain symptoms or pain-related conditions.


Dr. Shehebar performs epidurals, medial branch (facet blocks), radiofrequency ablation, muscle trigger point injections, spinal cord/peripheral nerve stimulators, platelet rich plasma, joint and nerve injections using imaging guidance including fluoroscopy and ultrasonography. He is part of the comprehensive pain management subdepartment and is interested in employing multimodal therapies along with rehabilitation techniques.

Dr. Mourad M. Shehebar is an Assistant Professor of Anesthesiology, Perioperative and Pain Medicine at the Icahn School of Medicine at Mount Sinai. He received his undergraduate degree in Psychology and Biology from Baruch College in New York and his medical degree from the George Washington University School of Medicine and Health Sciences, Washington, D.C.

After a medical internship at Beth Israel Medical Center, Dr. Shehebar completed his board certification residency in Anesthesiology at the Icahn School of Medicine at Mount Sinai and, in addition, completed his fellowship in Interventional Pain Medicine at the Icahn School of Medicine at Mount Sinai.

As of January 2020, Dr. Shehebar has assumed the role of Associate Director of the Mount Sinai Pain Fellowship Program. In 2022, Dr. Shehebar has been promoted to Director of the Pain Management Fellowship Program at Mount Sinai.

He has been featured in New York Magazine and has also been named: Castle Connolly's Top Doctors New York Metro Area: 2021, 2022.



Dr. Shehebar, Mourad M.

- · Director of the Pain Management Fellowship Program at Mount Sinai New York
- · Mount Sinai Health System Pain Unit Physician.
- · Assistant Professor of Anesthesiology, Perioperative and Pain Medicine at the Icahn School of Medicine at Mount Sinai.
- Mount Sinai New York Pain Medicine Fellow
- · Resident, Department of Anesthesiology Mount Sinai Hospital, New York
- · Intern, Internal Medicine, Mount Sinai Beth Israel Internal Medicine
- · Medical Degree, George Washington University, Washington D.C.
- B.A. Summa Cum Laude in Psychology and Biology from Baruch College in New York City



tech 16 | Course Management

Management



Dr. Arance García, Magdalena

- Degree in Medicine and Surgery from the University of Seville (July 2000)...
- * Specialty in Anesthesia, Resuscitation, and Pain Therapy. Virgen Arrixaca University Hospital. Mucia 2002-2006
- Specialist in Anesthesiology and Resuscitation. Clinical Management Unit Surgical Block. Virgen del Rocío University Hospital (Seville)

Professors

Dr. Fernández Castellanos, Guiomar Rosel

- Degree in Medicine from the University of Granada. June 2011
- Master's Degree in Clinical Medicine Research. Miguel Hernández University of Elche. 2013-2014.
- Specialist in Anesthesiology and Resuscitation. Clinical Management Unit Surgical Block. Virgen del Rocío University Hospital (Seville)







tech 20 | Structure and Content

Module 1. Acute Postoperative Pain Considerations. Clinical Situations. Surgical Procedures

- 1.1. Perioperative Strategies and Techniques for the Management of Acute Postoperative Pain I. Epidemiology and Assessment
- 1.2. Perioperative Strategies and Techniques for the Management of Acute Postoperative Pain II: Treatment Management
- 1.3. Acute Postoperative Pain Management in the Elderly Patient and the Patient with Comorbidities
- 1.4. Acute Postoperative Pain Management in Major Outpatient Surgery
- 1.5. Acute Postoperative Pain in Abdominal and Digestive Surgery
- 1.6. Acute Postoperative Pain in Thoracic Surgery
- 1.7. Acute Postoperative Pain in Cardiac Surgery
- 1.8. Acute Postoperative Pain in Orthopedic Surgery and Traumatology
- 1.9. Recommendations for Acute Postoperative Pain Control: Acute Postoperative Pain Units.
- 1.10. Considerations in the Chronification of Postoperative Acute Postoperative Pain.



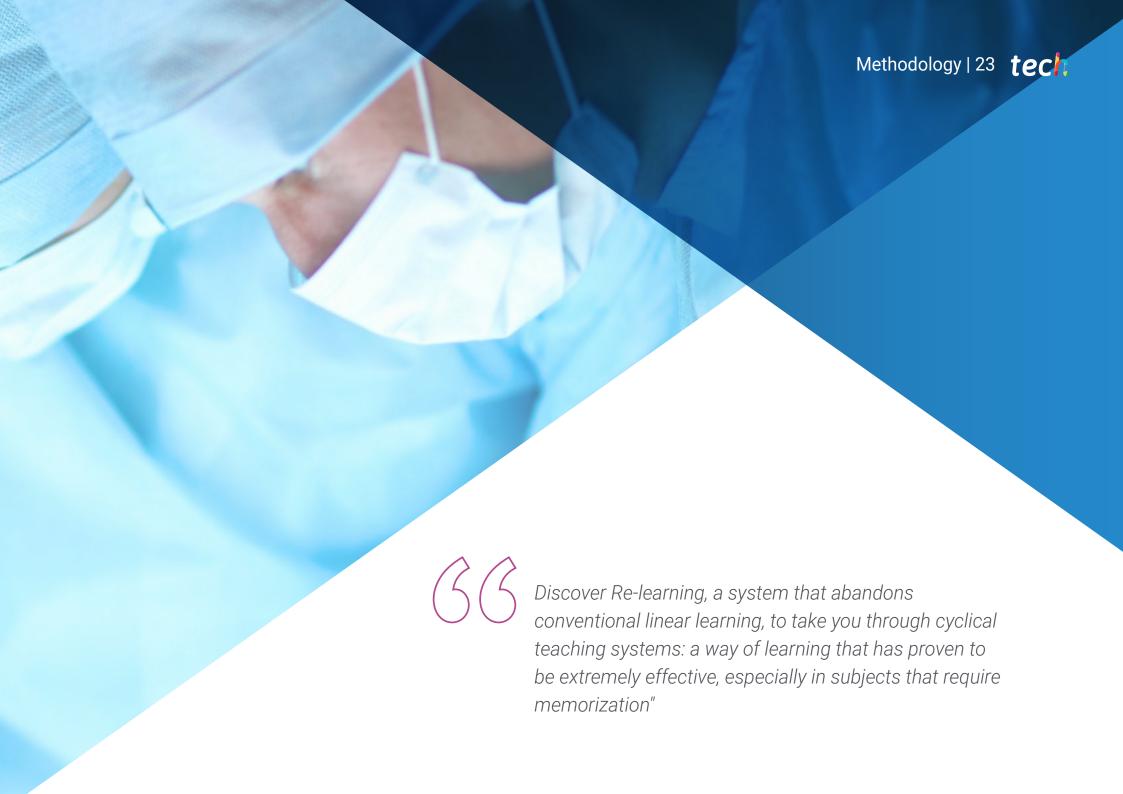






This training will allow you to advance in your career comfortably"





tech 24 | Methodology

At TECH we use the Case Method

In a given situation, what would you do? Throughout the program, you will be presented with multiple simulated clinical cases based on real patients, where you will have to investigate, establish hypotheses and, finally, resolve the situation. There is abundant scientific evidence on the effectiveness of the method. Specialists learn better, faster, and more sustainably over time.

With TECH you can experience a way of learning that is shaking the foundations of traditional universities around the world



According to Dr. Gérvas, the clinical case is the annotated presentation of a patient, or group of patients, which becomes a "case", an example or model that illustrates some peculiar clinical component, either because of its teaching potential or because of its uniqueness or rarity. It is essential that the case is based on current professional life, trying to recreate the real conditions in professional medical practice.



Did you know that this method was developed in 1912 at Harvard for law students? The case method consisted of presenting students with real-life, complex situations for them to make decisions and justify their decisions on how to solve them. In 1924, Harvard adopted it as a standard teaching method"

The effectiveness of the method is justified by four fundamental achievements:

- Students who follow this method not only grasp concepts, but also develop their mental capacity by evaluating real situations and applying their knowledge.
- 2. The learning process has a clear focus on practical skills that allow the student to better integrate into the real world.
- 3. Ideas and concepts are understood more efficiently, given that the example situations are based on real-life.
- Students like to feel that the effort they put into their studies is worthwhile.
 This then translates into a greater interest in learning and more time dedicated to working on the course.





Re-learning Methodology

At TECH we enhance the Harvard case method with the best 100% online teaching methodology available: Re-learning.

Our University is the first in the world to combine the study of clinical cases with a 100% online learning system based on repetition, combining a minimum of 8 different elements in each lesson, which represent a real revolution with respect to simply studying and analyzing cases.

The physician will learn through real cases and by solving complex situations in simulated learning environments These simulations are developed using state-of-theart software to facilitate immersive learning



Methodology | 27 tech

At the forefront of world teaching, the Re-learning method has managed to improve the overall satisfaction levels of professionals who complete their studies, with respect to the quality indicators of the best Spanish-speaking online university (Columbia University).

With this methodology we have trained more than 250,000 physicians with unprecedented success, in all clinical specialties regardless of the surgical load. All this in a highly demanding environment, where the students have a strong socio-economic profile and an average age of 43.5 years.

Re-learning will allow you to learn with less effort and better performance, involving you more in your specialization, developing a critical mindset, defending arguments, and contrasting opinions: a direct equation to success

In our program, learning is not a linear process, but rather a spiral (we learn, unlearn, forget, and re-learn). Therefore, we combine each of these elements concentrically.

The overall score obtained by our learning system is 8.01, according to the highest international standards

In this program you will have access to the best educational material, prepared with you in mind:



Study Material

All teaching material is produced by the specialists who teach the course, specifically for the course, so that the teaching content is highly specific and precise.

This content is then adapted in an audiovisual format that will create our way of working online, with the latest techniques that allow us to offer you high quality in all of the material that we provide you with.



Latest Techniques and Procedures on Video

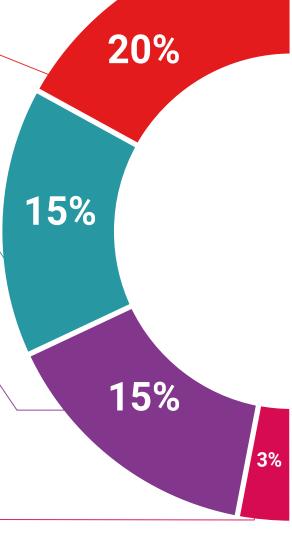
We introduce you to the latest techniques, to the latest educational advances, to the forefront of current medical techniques. All this, in first person, with the maximum rigor, explained and detailed for your assimilation and understanding. And best of all, you can watch them as many times as you want.



Interactive Summaries

We present the contents attractively and dynamically in multimedia lessons that include audio, videos, images, diagrams, and concept maps in order to reinforce knowledge.

This unique multimedia content presentation training system was awarded by Microsoft as a "European Success Story".





Additional Reading

Recent articles, consensus documents, international guides. in our virtual library you will have access to everything you need to complete your training.



Testing & Retesting

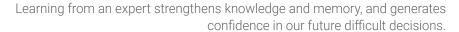
understanding.

We periodically evaluate and re-evaluate your knowledge throughout the program, through assessment and self-assessment activities and exercises: so that you can see how you are achieving your goals.



Classes

There is scientific evidence suggesting that observing third-party experts can be useful.





Quick Action Guides

We offer you the most relevant contents of the course in the form of worksheets or quick action guides. A synthetic, practical, and effective way to help you progress in your learning.





17%





tech 32 | Certificate

This Postgraduate Certificate in Considerations in Acute Postoperative Pain. Clinical Situations contains the most complete and up-to-date scientific program on the market.

After students have passed the assessments, they will receive by certified mail their Postgraduate Certificate issued by **TECH Technological University.**

The certificate issued by **TECH Technological University** will express the qualification obtained in the University Course, and will meet the requirements commonly demanded by labour exchanges, competitive examinations and professional career evaluation committees.

Title: Postgraduate Certificate in Considerations in Acute Postoperative Pain Clinical Situations

Nº Hours: 150



in

Considerations in Acute Postoperative Pain Clinical Situations

This is a qualification awarded by this University, equivalent to 150 hours, with a start date of dd/mm/yyyy and an end date of dd/mm/yyyy.

TECH is a Private Institution of Higher Education recognized by the Ministry of Public Education as of June 28, 2018.

June 17, 2020

Tere Guevara Navarro

his qualification must always be accompanied by the university degree issued by the competent authority to practice professionally in each coun

Unique TECH Code: AFWORD23S techtitute.com/certifical

^{*}Apostille Convention. In the event that the student wishes to have their paper certificate Apostilled, TECH EDUCATION will make the necessary arrangements to obtain it at an additional cost of €140 plus shipping costs of the Apostilled diploma.



Postgraduate Certificate

Considerations in Acute Postoperative Pain. **Clinical Situations**

- » Modality: online
- » Duration: 6 weeks
- » Certificate: **TECH Technological University**
- » Dedication: 16h/week
- » Schedule: at your own pace
- » Exams: online

