Postgraduate Certificate Pediatric Respiratory Emergencies



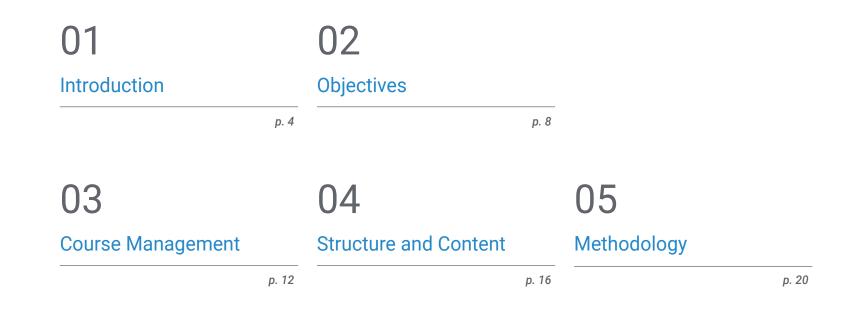


Postgraduate Certificate Pediatric Respiratory Emergencies

- » Modality: online
- » Duration: 6 weeks
- » Certificate: TECH Global University
- » Credits: 8 ECTS
- » Schedule: at your own pace
- » Exams: online

Website: www.techtitute.com/us/medicine/postgraduate-certificate/pediatric-respiratory-emergencies

Index



06 Certificate

01 Introduction

Pediatric patient management in the emergency department is usually complex, so its management requires specialist physicians to constantly update themselves in order to always intervene supported by the latest scientific evidence. This program is geared toward incorporating advances in pediatric patient procedures in order to provide quality care and improve the prognosis pediatric patients with respiratory pathologies.

The new scenarios in approaching pediatric

emergencies motivated us to propose new training programs that meet the real needs of experienced professionals, so that they can incorporate advances in clinical practice for pediatric patients with respiratory problems"

tech 06 | Introduction

Like other medical specialties and subspecialties, pediatric emergencies have reached a development of progressive specialization in recent years. Physicians working in pediatric emergency care services must be able to provide comprehensive initial care to pediatric patients, basing their actions on the latest scientific evidence.

For this reason, knowledge must be constantly updated through programs aimed at reinforcing their functions, both in recognizing and initially resolving the emergency, and in focusing.

Training for physicians in the pediatric emergency department should include an update on the diagnostic and therapeutic techniques in respiratory pathology, which guarantee rapid and safe assistance in all pediatric ages. In addition, it should include organizational aspects of pediatric emergency services and the provision of personnel and material, with emphasis on their differential characteristics.

This program offers physicians updated training on the most important pediatric respiratory emergencies, establishing the keys for pediatric patient care, and the approach to the different diagnostic and treatment techniques of emergency care in the pediatric age.

This **Postgraduate Certificate in Pediatric Respiratory Emergencies** is the most complete and up-to-date scientific program on the market." The most important features of the course are:

- Clinical cases presented by experts in pediatric emergencies. The graphic, schematic, and eminently practical contents with which they are created provide scientific and practical information on the disciplines that are essential for professional practice.
- Diagnostic and therapeutic innovations on treating pediatric respiratory emergencies.
- Algorithm-based interactive learning system for decision-making in the presented clinical situations.
- With a special emphasis on evidence-based medicine and research methodologies in pediatric emergencies.
- All this will be complemented by theoretical lessons, questions to the expert, debate forums on controversial topics, and individual reflection assignments.
- Content that is accessible from any fixed or portable device with an Internet connection.

Expand your knowledge through the Postgraduate Certificate in Pediatric Respiratory Emergencies in a practical way adapted to your needs"

Introduction | 07 tech



This Postgraduate Certificate may be the best investment you can make when choosing a refresher program for two reasons: in addition to updating your knowledge of pediatric respiratory emergencies, you will obtain a qualification issued by TECH Global University"

Forming part of the teaching staff is a group of professionals in the field of pediatric emergencies, who bring to this training their work experience, as well as renowned specialists recognized by esteemed scientific communities.

The multimedia content developed with the latest educational technology will provide the professional with situated and contextual learning, i.e., a simulated environment that will provide an immersive training program to train in real situations.

This program is designed around Problem Based Learning, whereby the physician must try to solve the different professional practice situations that arise during the course. For this reason, you will be assisted by an innovative, interactive video system created by renowned experts in the field of pediatric emergencies with extensive teaching experience. This program offers training in simulated environments, which provides an immersive learning experience designed to train for real-life situations.

It includes clinical cases to bring the program as close as possible to the reality of medical care.

02 **Objectives**

The program is geared toward a review of the main aspects in cardiac pediatric patient management in the emergency department, based on scientific evidence and the experience of recognized professionals in the field of pediatric emergency medicine.

Infant 10-20kg

This refresher program will generate a sense of confidence when practicing medicine and will help you grow both personally and professionally"

tech 10 | Objectives



General Objective

• Update physicians in approaching emergency pediatric patients with respiratory problems, in order to provide evidence-based medical care that will improve the prognosis of the child and attention to the family..



Specific Objectives

- Address respiratory pathology in newborns in light of the latest scientific evidence.
- Describe the main signs and symptoms of airway pathologies in children.
- Describe the approach to acute pharyngotonsillitis.
- Explain the management of laryngitis or croup and spasmodic croup in the emergency department.
- Describe the diagnosis and treatment for otitis and sinusitis in pediatric patients.
- Determine management procedures for children with asthma and chronic cough.
- Describe the different diagnostic and therapeutic techniques for patients with respiratory problems.
- Define the correct technique for airway suctioning and its peculiarities in pediatrics.
- Explain the performance of thoracentesis and placement of the pleural tube in pediatric patients.
- Explain the usefulness of forced spirometry and bronchodynamic test in patients with respiratory pathology.





Objectives | 11 tech

Seize the opportunity and take the step to get up to date on the latest developments in pediatric respiratory emergencies"

03 Course Management

This program includes highly regarded health professionals in the field of pediatric emergency care in its teaching staff, who bring the experience of their work to this training. In addition, renowned specialists, members of prestigious national and international scientific communities, are involved in designing and preparing the program.

Learn about the latest advances in pediatric respiratory emergencies from leading professionals"

tech 14 | Course Management

Management



Dr. Castaño Rivero, Antón

- Specialist in Pediatrics and its Specialized Areas
- Attending Physician, Pediatric Emergency Department, Cabueñes University Hospital. Gijón
- Accredited in the subspecialty of Pediatric Emergency Medicine by the AEP
- President of the Spanish Society of Paediatric Emergencies
- Master's Degree in Emergencies and Acute Pathology in Pediatrics, Autonomous University from Madrid.
- CPR Instructor and Diploma Director accredited by the Spanish Group of Pediatric and Neonatal CPR





04 Structure and Content

The content structure has been designed by a team of professionals who recognize the implications of training in good medical practice in the pediatric emergency department, are aware of the current relevance of training to be able to treat respiratory pathologies in pediatric patients, and are committed to quality teaching through new educational technologies.

Structure and Content | 17 tech

GG

This Postgraduate Certificate in Pediatric Respiratory Emergencies is the most complete and up-to-date scientific program on the market"

tech 18 | Structure and Content

Module 1. Health Care Organization for Pediatric Emergencies

- 1.1. Equipment in the Pediatric Emergency Department (PED)
 - 1.1.1. Differential Characteristics of PEDs
 - 1.1.2. Infrastructure, Staffing
 - 1.1.3. Material
- 1.2. Triage in Pediatrics
 - 1.2.1. Definition
 - 1.2.2. Classification Systems
- 1.3. Transport of Critical Pediatric Patient
 - 1.3.1. Out-of-hospital Transfer
 - 1.3.2. Neonatal and Pediatric Transportation



Structure and Content | 19 tech

Module 2. Respiratory Emergencies

- 2.1. Respiratory Pathology in Newborns
 - 2.1.1. Incomplete Pulmonary Fluid Reabsorption Syndrome
 - 2.1.2. Meconium Aspiration Syndrome
 - 2.1.3. Hyaline Membrane Disease
 - 2.1.4. Pneumothorax
 - 2.1.5. Pneumonia
 - 2.1.6. Apnea in Newborns
- 2.2. Airway Diseases
 - 2.2.1. Acute Pharyngotonsillitis
 - 2.2.2. Laryngitis or Croup
 - 2.2.3. Spasmodic Croup
 - 2.2.4. Otitis
 - 2.2.5. Sinusitis
- 2.3. Community-Acquired Pneumonia
 - 2.3.1. Diagnosis
 - 2.3.2. Hospital Admission Criteria
 - 2.3.3. Latest Advances in Treatment
- 2.4. Managing a Child with a Persistent Cough Chronic cough
 - 2.4.1. Etiology
 - 2.4.1.1. Persistent Bacterial Bronchitis
 - 2.4.1.2. Asthma
 - 2.4.1.3. Gastroesophageal Reflux, etc.
 - 2.4.2. Treatment
- 2.5. Care of the Child with Asthma
 - 2.5.1. Clinical Diagnosis Functional Diagnosis
 - 2.5.2. Pharmacological Treatment Non-Pharmacological Treatment
 - 2.5.3. Education for Health

Techniques and Procedures

- 2.6. Inhalation Techniques Oxygen Therapy
- 2.7. Thoracentesis and Placement of the Pleural Tube
- 2.8. Forced Spirometry Bronchodynamic Tests PEF (Peak Expiratory Flow Meter Management)




A unique, key, and decisive training experience to boost your professional development"

05 **Methodology**

This training program provides you with a different way of learning. Our methodology uses a cyclical learning approach: *Re-learning*.

This teaching system is used in the most prestigious medical schools in the world, and major publications such as the **New England Journal of Medicine** have considered it to be one of the most effective.



Discover Re-learning, a system that abandons conventional linear learning, to take you through cyclical teaching systems: a way of learning that has proven to be extremely effective, especially in subjects that require memorization"

tech 22 | Methodology

At TECH we use the Case Method

In a given situation, what would you do? Throughout the program, you will be presented with multiple simulated clinical cases based on real patients, where you will have to investigate, establish hypotheses and, finally, resolve the situation. There is an abundance of scientific evidence on the effectiveness of the method. Specialists learn better, faster, and more sustainably over time.

> With TECH you can experience a way of learning that is shaking the foundations of traditional universities around the world.



According to Dr. Gérvas, the clinical case is the annotated presentation of a patient, or group of patients, which becomes a "case", an example or model that illustrates some peculiar clinical component, either because of its teaching potential or because of its uniqueness or rarity. It is essential that the case is based on current professional life, trying to recreate the real conditions in professional medical practice.

Did you know that this method was developed in 1912 at Harvard for law students? The case method consisted of presenting students with real-life, complex situations for them to make decisions and justify their decisions on how to solve them. In 1924, Harvard adopted it as a standard teaching method"

The effectiveness of the method is justified by four fundamental achievements:

1. Students who follow this method not only grasp concepts, but also develop their mental capacity by evaluating real situations and applying their knowledge.

2. The learning process has a clear focus on practical skills that allow the student to better integrate into the real world.

3. Ideas and concepts are understood more efficiently, given that the example situations are based on real-life.

 Students like to feel that the effort they put into their studies is worthwhile. This then translates into a greater interest in learning and more time dedicated to working on the course.

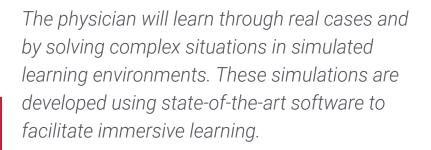


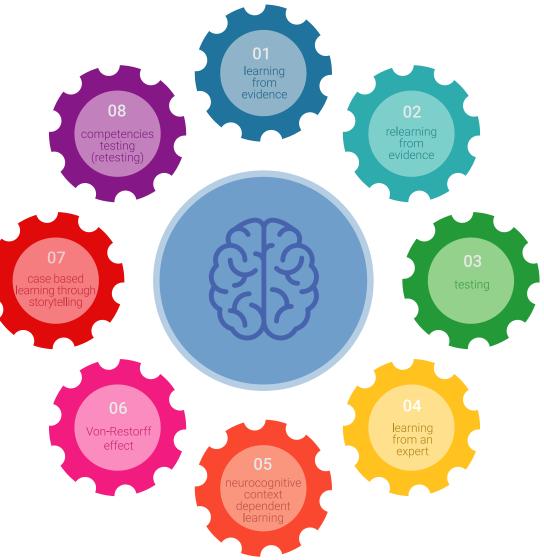
tech 24 | Methodology

Re-learning Methodology

At TECH we enhance the Harvard case method with the best 100% online teaching methodology available: Re-learning.

Our University is the first in the world to combine the study of clinical cases with a 100% online learning system based on repetition, combining a minimum of 8 different elements in each lesson, which represent a real revolution with respect to simply studying and analyzing cases.





Methodology | 25 tech

At the forefront of world teaching, the Re-learning method has managed to improve the overall satisfaction levels of professionals who complete their studies, with respect to the quality indicators of the best Spanish-speaking online university (Columbia University).

With this methodology we have trained more than 250,000 physicians with unprecedented success, in all clinical specialties regardless of the surgical load. All this in a highly demanding environment, where the students have a strong socioeconomic profile and an average age of 43.5 years.

Re-learning will allow you to learn with less effort and better performance, involving you more in your specialization, developing a critical mindset, defending arguments, and contrasting opinions: a direct equation to success.

In our program, learning is not a linear process, but rather a spiral (we learn, unlearn, forget, and re-learn). Therefore, we combine each of these elements concentrically.

The overall score obtained by our learning system is 8.01, according to the highest international standards.



tech 26 | Methodology

In this program you will have access to the best educational material, prepared with you in mind:



Study Material

All teaching material is produced by the specialists who teach the course, specifically for the course, so that the teaching content is really specific and precise.

20%

15%

3%

15%

This content is then adapted in an audiovisual format that will create our way of working online, with the latest techniques that allow us to offer you high quality in all of the material that we provide you with.



Latest Techniques and Procedures on Video

We introduce you to the latest techniques, to the latest educational advances, to the forefront of current medical techniques. All this, in first person, with the maximum rigor, explained and detailed for your assimilation and understanding. And best of all, you can watch them as many times as you want.



Interactive Summaries

We present the contents attractively and dynamically in multimedia lessons that include audio, videos, images, diagrams, and concept maps in order to reinforce knowledge.

This unique multimedia content presentation training system was awarded by Microsoft as a "European Success Story".



Additional Reading

Recent articles, consensus documents, international guides. in our virtual library you will have access to everything you need to complete your training.

Methodology | 27 tech



Expert-Led Case Studies and Case Analysis

Effective learning ought to be contextual. Therefore, we will present you with real case developments in which the expert will guide you through focusing on and solving the different situations: a clear and direct way to achieve the highest degree of understanding.

20%

7%

3%

17%



Testing & Retesting

We periodically evaluate and re-evaluate your knowledge throughout the program, through assessment and self-assessment activities and exercises: so that you can see how you are achieving your goals.



Classes

There is scientific evidence suggesting that observing third-party experts can be useful.

Learning from an expert strengthens knowledge and memory, and generates confidence in our difficult future decisions.



Quick Action Guides

We offer you the most relevant contents of the course in the form of worksheets or quick action guides. A synthetic, practical, and effective way to help you progress in your learning.

06 **Certificate**

The Postgraduate Certificate in Pediatric Respiratory Emergencies guarantees, in addition to the most accurate and updated training, access to a qualification issued by TECH Global University.



6G

Successfully complete this training and receive your university degree without travel or laborious paperwork"

tech 30 | Certificate

This program will allow you to obtain your **Postgraduate Certificate in Pediatric Respiratory Emergencies** endorsed by **TECH Global University**, the world's largest online university.

TECH Global University is an official European University publicly recognized by the Government of Andorra (official bulletin). Andorra is part of the European Higher Education Area (EHEA) since 2003. The EHEA is an initiative promoted by the European Union that aims to organize the international training framework and harmonize the higher education systems of the member countries of this space. The project promotes common values, the implementation of collaborative tools and strengthening its quality assurance mechanisms to enhance collaboration and mobility among students, researchers and academics.

This **TECH Global University** title is a European program of continuing education and professional updating that guarantees the acquisition of competencies in its area of knowledge, providing a high curricular value to the student who completes the program.

Title: Postgraduate Certificate in Pediatric Respiratory Emergencies Modality: online Duration: 6 weeks Accreditation: 8 ECTS



tecn global university Postgraduate Certificate Pediatric Respiratory Emergencies » Modality: online » Duration: 6 weeks » Certificate: TECH Global University » Credits: 8 ECTS » Schedule: at your own pace » Exams: online

Postgraduate Certificate Pediatric Respiratory Emergencies

