



Postgraduate Certificate

Pediatric Optometry

» Modality: online

» Duration: 6 weeks

» Certificate: TECH Global University

» Credits: 6 ECTS

» Schedule: at your own pace

» Exams: online

Website: www.techtitute.com/us/medicine/postgraduate-certificate/pediatric-optometry

Index

06

Certificate

p. 28





tech 06 | Introduction

Children have a unstable, evolving visual system that is sensitive to their environment. Therefore, all optometrists working with children must be able to prevent, detect, treat and, if necessary, refer patients to the appropriate professional. Today's society forces more and more frequent use of near vision, and this may be the cause of visual dysfunctions in children.

Research is essential for the development of science and, especially, in the health sciences. Optics and Optometry, as a health profession, require continuous research to improve the visual health of the population, applying evidence-based practices. Biostatistics is a fundamental tool for any health professional interested in research or who has a critical spirit towards new procedures and publications.

Continuous training in the latest optometric technologies and treatments is essential in professional updating, preparing to take on jobs that are increasingly integrated into the healthcare system, both public and private.

The Postgraduate Certificate in Pediatric Optometry covers the main fields of optometrist action, always highly updated and with a first level teaching staff. The study plan has been designed from the perspective and experience of experts highly specialized in their modules, and immersed in the clinical world, which has led us to know the current and future training challenges.

This training has been clearly and robustly directed to the clinical field, preparing students to develop in this field with extensive theoretical and practical knowledge in optometry.

Students will follow modules, each of them structured in 10 topics. Each topic consists of a theoretical introduction, explanations by the professor, activities, etc., in such a way that learning becomes an enjoyable journey to high-level knowledge in Optical Instrumentation and Clinical Optometry.

In conclusion, this Postgraduate Certificate provides professionals with the theoretical and clinical knowledge necessary to address any of the specialties within Optics and Optometry, as well as opening the door to clinical research.

This Postgraduate Certificate in Pediatric Optometry is the most complete and up-todate educational program on the market. The most important features of the program include:

- More than 100 clinical cases presented by experts in the different specialties.
- The graphic, schematic, and eminently practical contents with which they are created provide scientific and practical information on the disciplines that are essential for professional practice.
- The latest developments in Pediatric Optometry.
- The presentation of hands-on workshops on procedures, diagnostic and therapeutic techniques.
- An algorithm-based interactive learning system for decision-making in the clinical situations presented throughout the course.
- Theoretical lessons, questions to the expert, debate forums on controversial topics, and individual reflection assignments.
- Content that is accessible from any fixed or portable device with an Internet connection.



This Postgraduate Certificate in Pediatric Optometry will help you keep up to date to provide comprehensive quality care to patients"



This Postgraduate Certificate is the best investment you can make when choosing a refresher program to expand your existing knowledge of Pediatric Optometry"

The teaching staff includes professionals from the field of Pediatric Optometry, who bring their experience to this training, as well as renowned specialists from leading societies and prestigious universities.

The multimedia content, developed with the latest educational technology, will provide the professional with situated and contextual learning, i.e., a simulated environment that will provide an immersive training experience designed to train for real-life situations.

This program is designed around Problem Based Learning, where the medical professional must try to solve the different professional practice situations that arise during the course. For this purpose, the specialist will be assisted by an innovative interactive video system created by renowned and experienced experts in treating patients in children with extensive experience.

All the necessary methodology for nonspecialist medical professionals in the field of clinical optometry, in a specific and concrete Postgraduate Certificate.

> We have the best didactic material, an innovative methodology and a 100% online training, which will facilitate your study.







tech 10 | Objectives



General Objectives

- Acquire the necessary knowledge to assess the ocular structure and visual development of children, and the procedures based on clinical guidelines and current evidence
- Assess and diagnose visual anomalies, and plan a strategy for prevention, evaluation and intervention appropriate to patient age and condition





Objectives | 11 tech



Specific Objectives

- Consolidate optometric goals in the pediatric population
- Deepen in the evolutionary scale of the child
- Consolidate knowledge of the visual pathway and its development
- Know and relate the neurophysiological basis of vision to the different visual skills
- Delve deep into the clinical guidelines related to the pediatric population
- Specialize in the prevalence in the pediatric population and relate it to clinical practice
- Learning how to interact with pediatric patients
- Strengthen procedures in a pediatric setting
- Learn how to take medical histories according to age and reason for the visit
- Interpret a clinical history and establish a pre-diagnosis
- Learn how to perform assessment according to patient age and condition
- Integrate and interpret clinical results
- Learn how to establish pediatric optometric diagnoses
- Learn how to create different models of referral reports and interprofessional communication



tech 14 | Course Management

Management



Dr. Calvache Anaya, José Antonio

- Doctor in Optometry and Vision Sciences
- Postgraduate Diploma in Statistics Applied to Health Sciences
- Optometrist at Clínica Baviera in Palma de Mallorca







tech 18 | Structure and Content

Module 1. Pediatric Optometry

1	.1	Princi	ples	of	Aber	rom	etry

1	1	1 1		1	۱۸	la ¹	//	ء f≏	r	\cap	n	ľ

- 1.1.1.1. Perfect Wavefront
- 1.1.1.2. Aberrated Wavefront
- 1.1.2. Perfect Optical System and Diffraction
 - 1.1.2.1. Diffraction Rings
- 1.1.3. Classification of Optical Aberrations
 - 1.1.3.1. High Order
 - 1.1.3.2. Low Order
- 1.1.4. Decomposition into Zernike Polynomials
 - 1.1.4.1. Zernike Coefficients
 - 1.1.4.2. Normal Values

1.2. Clinically Significant Optical Aberrations

- 1.2.1. Spherical aberration
 - 1.2.1.1. Optical Foundation
 - 1.2.1.2. Positive Spherical Aberration
 - 1.2.1.3. Negative Spherical Aberration
 - 1.2.1.4. Normal Values
- 1.2.2. Coma.
 - 1.2.2.1. Normal Values
- 1.3. Metrics for Measuring Visual Quality
 - 1.3.1. Zernike Coefficients
 - 1.3.2. Strehl's Ratio
 - 1.3.3. CSF and MTF
 - 1.3.4. RMS
- 1.4. External Ocular Aberrations
 - 1.4.1. Corneal Geometry
 - 1.4.2. Asphericity
 - 1.4.2.1. Asphericity Coefficients
 - 1.4.2.2. Aspherical and Spherical Aberration
 - 1.4.3. Normal Distribution of Corneal Aberrations
 - 1.4.3.1. Normal Eye Asphericity
 - 1.4.3.2. Normal Eye Coma

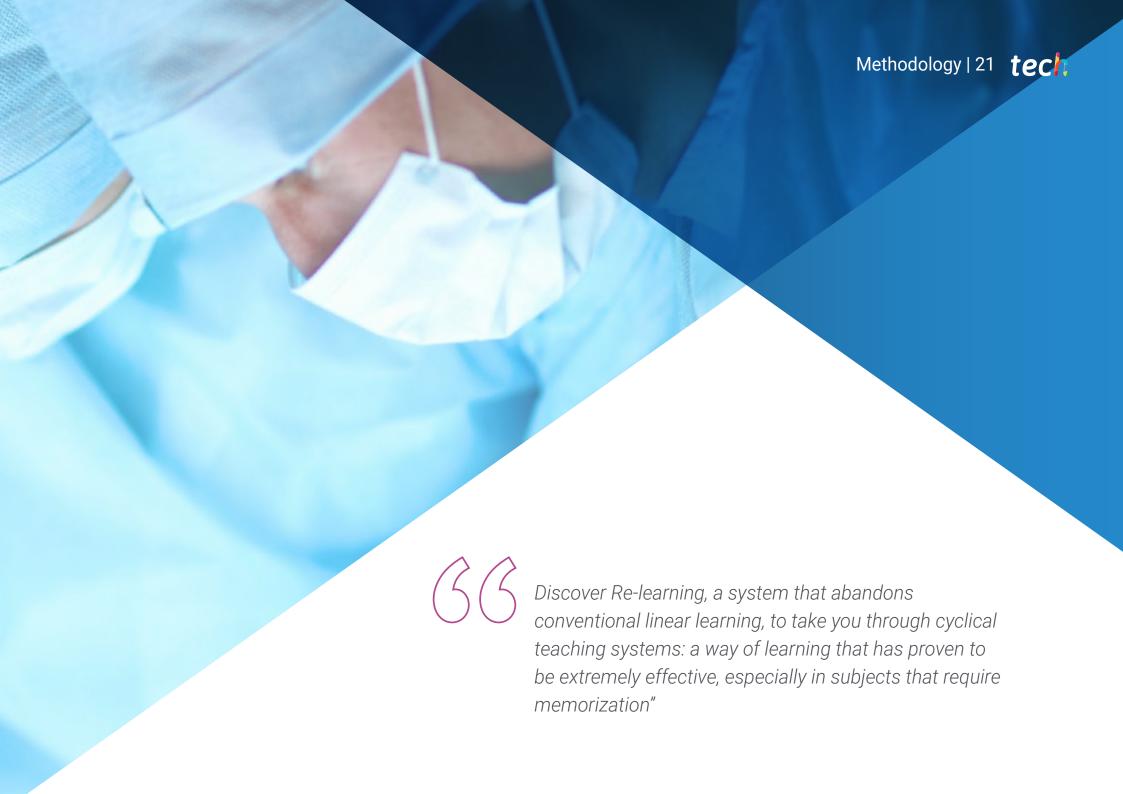




Structure and Content | 19 tech

- 1.5. Internal Ocular Aberrations
 - 1.5.1. Lens.
 - 1.5.2. Methods
- 1.6. Aberrations in Irregular Corneas
 - 1.6.1. Keratoconus
 - 1.6.2. Corneal Ectasia
- 1.7. Induced Aberrometric Changes on the Cornea
 - 1.7.1. Orthokeratology
 - 1.7.1.1. Focused Treatment Case
 - 1.7.1.2. Off-Center Treatment Case
 - 1.7.2. Aberrometric Changes Induced by Corneal Refractive Surgery
 - 1.7.2.1. Myopia Surgery
 - 1.7.2.2. Hyperopia Surgery
 - 1.7.2.3. Off-Center Ablations
- 1.8. Aberrometric Changes Induced by Crystalline Lens Surgery and Intraocular Lens Implants
 - 1.8.1. Intraocular Lens Aberrations
 - 1.8.2. Asphericity and Aberrations in the Pseudophakic Eye
- 1.9. Instruments for Measuring Visual Quality
 - 1.9.1. Surveyors
 - 1.9.2. Hartman-Shack Aberrometry
- 1.10. Compensating Ocular Aberrations
 - 1.10.1. Contact Lenses





tech 22 | Methodology

At TECH we use the Case Method

In a given situation, what would you do? Throughout the program, you will be presented with multiple simulated clinical cases based on real patients, where you will have to investigate, establish hypotheses and, finally, resolve the situation. There is an abundance of scientific evidence on the effectiveness of the method. Specialists learn better, faster, and more sustainably over time.

With TECH you can experience a way of learning that is shaking the foundations of traditional universities around the world.



According to Dr. Gérvas, the clinical case is the annotated presentation of a patient, or group of patients, which becomes a "case", an example or model that illustrates some peculiar clinical component, either because of its teaching potential or because of its uniqueness or rarity. It is essential that the case is based on current professional life, trying to recreate the real conditions in professional medical practice.



Did you know that this method was developed in 1912 at Harvard for law students? The case method consisted of presenting students with real-life, complex situations for them to make decisions and justify their decisions on how to solve them. In 1924, Harvard adopted it as a standard teaching method"

The effectiveness of the method is justified by four fundamental achievements:

- Students who follow this method not only grasp concepts, but also develop their mental capacity by evaluating real situations and applying their knowledge.
- 2. The learning process has a clear focus on practical skills that allow the student to better integrate into the real world.
- 3. Ideas and concepts are understood more efficiently, given that the example situations are based on real-life.
- Students like to feel that the effort they put into their studies is worthwhile.
 This then translates into a greater interest in learning and more time dedicated to working on the course.



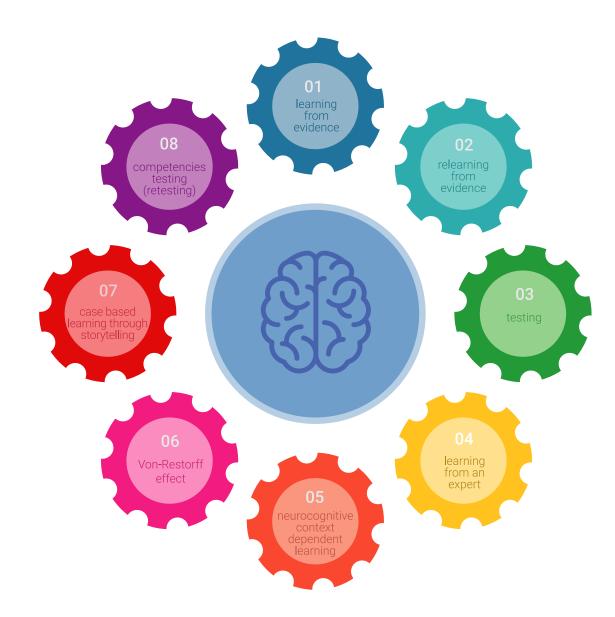


Re-learning Methodology

At TECH we enhance the Harvard case method with the best 100% online teaching methodology available: Re-learning.

Our University is the first in the world to combine the study of clinical cases with a 100% online learning system based on repetition, combining a minimum of 8 different elements in each lesson, which represent a real revolution with respect to simply studying and analyzing cases.

The physician will learn through real cases and by solving complex situations in simulated learning environments. These simulations are developed using state-of-theart software to facilitate immersive learning.



Methodology | 25 tech

At the forefront of world teaching, the Re-learning method has managed to improve the overall satisfaction levels of professionals who complete their studies, with respect to the quality indicators of the best Spanish-speaking online university (Columbia University).

With this methodology we have trained more than 250,000 physicians with unprecedented success, in all clinical specialties regardless of the surgical load. All this in a highly demanding environment, where the students have a strong socio-economic profile and an average age of 43.5 years.

Re-learning will allow you to learn with less effort and better performance, involving you more in your specialization, developing a critical mindset, defending arguments, and contrasting opinions: a direct equation to success.

In our program, learning is not a linear process, but rather a spiral (we learn, unlearn, forget, and re-learn). Therefore, we combine each of these elements concentrically.

The overall score obtained by our learning system is 8.01, according to the highest international standards.

tech 26 | Methodology

In this program you will have access to the best educational material, prepared with you in mind:



Study Material

All teaching material is produced by the specialists who teach the course, specifically for the course, so that the teaching content is really specific and precise.

This content is then adapted in an audiovisual format that will create our way of working online, with the latest techniques that allow us to offer you high quality in all of the material that we provide you with.



Latest Techniques and Procedures on Video

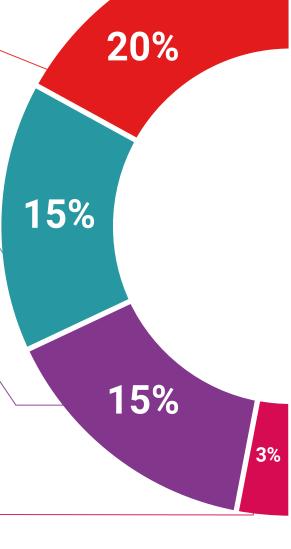
We introduce you to the latest techniques, to the latest educational advances, to the forefront of current medical techniques. All this, in first person, with the maximum rigor, explained and detailed for your assimilation and understanding. And best of all, you can watch them as many times as you want.



Interactive Summaries

We present the contents attractively and dynamically in multimedia lessons that include audio, videos, images, diagrams, and concept maps in order to reinforce knowledge.

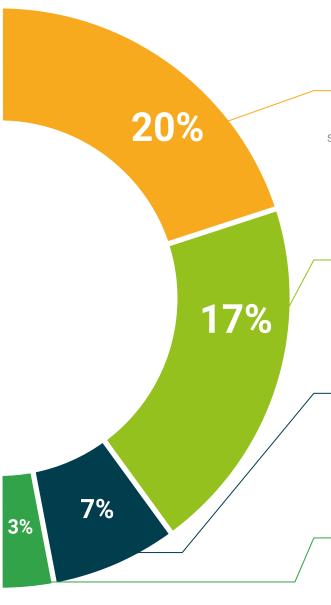
This unique multimedia content presentation training system was awarded by Microsoft as a "European Success Story".





Additional Reading

Recent articles, consensus documents, international guides. in our virtual library you will have access to everything you need to complete your training.



Expert-Led Case Studies and Case Analysis

Effective learning ought to be contextual. Therefore, we will present you with real case developments in which the expert will guide you through focusing on and solving the different situations: a clear and direct way to achieve the highest degree of understanding.



Testing & Retesting

We periodically evaluate and re-evaluate your knowledge throughout the program, through assessment and self-assessment activities and exercises: so that you can see how you are achieving your goals.



Classes

There is scientific evidence suggesting that observing third-party experts can be useful.





Quick Action Guides

We offer you the most relevant contents of the course in the form of worksheets or quick action guides. A synthetic, practical, and effective way to help you progress in your learning.







tech 30 | Certificate

This program will allow you to obtain your **Postgraduate Certificate in Pediatric Optometry** endorsed by **TECH Global University**, the world's largest online university.

TECH Global University is an official European University publicly recognized by the Government of Andorra (*official bulletin*). Andorra is part of the European Higher Education Area (EHEA) since 2003. The EHEA is an initiative promoted by the European Union that aims to organize the international training framework and harmonize the higher education systems of the member countries of this space. The project promotes common values, the implementation of collaborative tools and strengthening its quality assurance mechanisms to enhance collaboration and mobility among students, researchers and academics.

This **TECH Global University** title is a European program of continuing education and professional updating that guarantees the acquisition of competencies in its area of knowledge, providing a high curricular value to the student who completes the program.

Title: Postgraduate Certificate in Pediatric Optometry

Modality: online

Duration: 6 weeks

Accreditation: 6 ECTS



Mr./Ms. _____, with identification document _____ has successfully passed and obtained the title of:

Postgraduate Certificate in Pediatric Optometry

This is a program of 180 hours of duration equivalent to 6 ECTS, with a start date of dd/mm/yyyy and an end date of dd/mm/yyyy.

TECH Global University is a university officially recognized by the Government of Andorra on the 31st of January of 2024, which belongs to the European Higher Education Area (EHEA).

In Andorra la Vella, on the 28th of February of 2024



tech global university

Postgraduate Certificat

Postgraduate Certificate Pediatric Optometry

- » Modality: online
- » Duration: 6 weeks
- » Certificate: TECH Global University
- » Credits: 6 ECTS
- » Schedule: at your own pace
- » Exams: online

Postgraduate Certificate Pediatric Optometry 2