



## Postgraduate Certificate

## Pediatric Dysphagia

» Modality:Online

» Duration: 6 weeks

» Certificate: TECH Technological University

» Dedication: 16h/week

» Schedule: at your own pace

» Exams: online

Website: www.techtitute.com/pk/medicine/postgraduate-certificate/pediatric-dysphagia

## Index

 $\begin{array}{c|c} 01 & 02 \\ \hline & & \text{Objectives} \\ \hline & & & \\ \hline & & \\ \hline & & & \\ \hline & &$ 

06 Certificate

p. 28



Understanding the maturation of infant swallowing and its relationship to warning signs has led specialists to address Dysphagia with greater precision. These advances are reflected in the updating of the assessment scales and in the strategies adopted for patients with brain damage, respiratory or infectious diseases. In this sense, given the relevance of these advances, many professionals are constantly updating their knowledge in this field. In this way, this 100% online program was created to provide graduates with the most rigorous and recent information on this disorder. All this, in addition, through a comprehensive syllabus of 150 teaching hours and a high level teaching material developed by an excellent multidisciplinary team with accumulated experience in this field.

## tech 06 | Introduction

The existing scientific literature and clinical experience have allowed Dysphagia to become a disorder less and less unknown by specialists in different areas such as Gastroenterology, Otorhinolaryngology, Speech Therapy or Physiotherapy. In this sense, the updates of the assessment scales to determine the type and degree of Dysphagia have been key, as well as the intervention methods for various diseases that manifest this type of disorder.

In this way, from this interdisciplinary approach, its study and understanding in pediatric patients has led to an improvement in the therapeutic strategies used and in the approach to the most complex clinical situations. In this line, this 6-week Postgraduate Certificate in Pediatric Dysphagia, was created by professionals widely knowledgeable in this area.

An intensive program that will bring the graduate to a complete update on the detection and assessment, as well as the management of the child with these characteristics. For this purpose, video summaries of each topic, videos in detail, clinical case studies, as well as specialized literatures will allow you to further extend the information provided in this program.

Furthermore, thanks to the Relearning method, the students will consolidate key concepts and thereby reduce the number of hours spent studying and memorizing. In addition, the graduate will have greater freedom to self-manage the time to access the syllabus, since this program presents a 100% online and flexible methodology.

Undoubtedly, a cutting-edge educational option that responds to the real needs of professionals both for its content and its pedagogical model that allows to reconcile the most demanding daily activities with a first class educational proposal.

This **Postgraduate Certificate in Pediatric Dysphagia** contains the most complete and up-to-date scientific program on the market. The most important features include:

- The development of practical cases presented by experts in Otorhinolaryngology and Speech Therapy
- The graphic, schematic, and practical contents with which they are created, provide scientific and practical information on the disciplines that are essential for professional practice
- Practical exercises where self-assessment can be used to improve learning
- Its special emphasis on innovative methodologies
- Theoretical lessons, questions to the expert, debate forums on controversial topics, and individual reflection assignments
- Content that is accessible from any fixed or portable device with an Internet connection



A flexible educational option that adapts to your daily schedule and your motivation to update your skills in the healthcare field"



The program's teaching staff includes professionals from the field who contribute their work experience to this educational program, as well as renowned specialists from leading societies and prestigious universities.

The multimedia content, developed with the latest educational technology, will provide the professional with situated and contextual learning, i.e., a simulated environment that will provide immersive education programmed to learn in real situations.

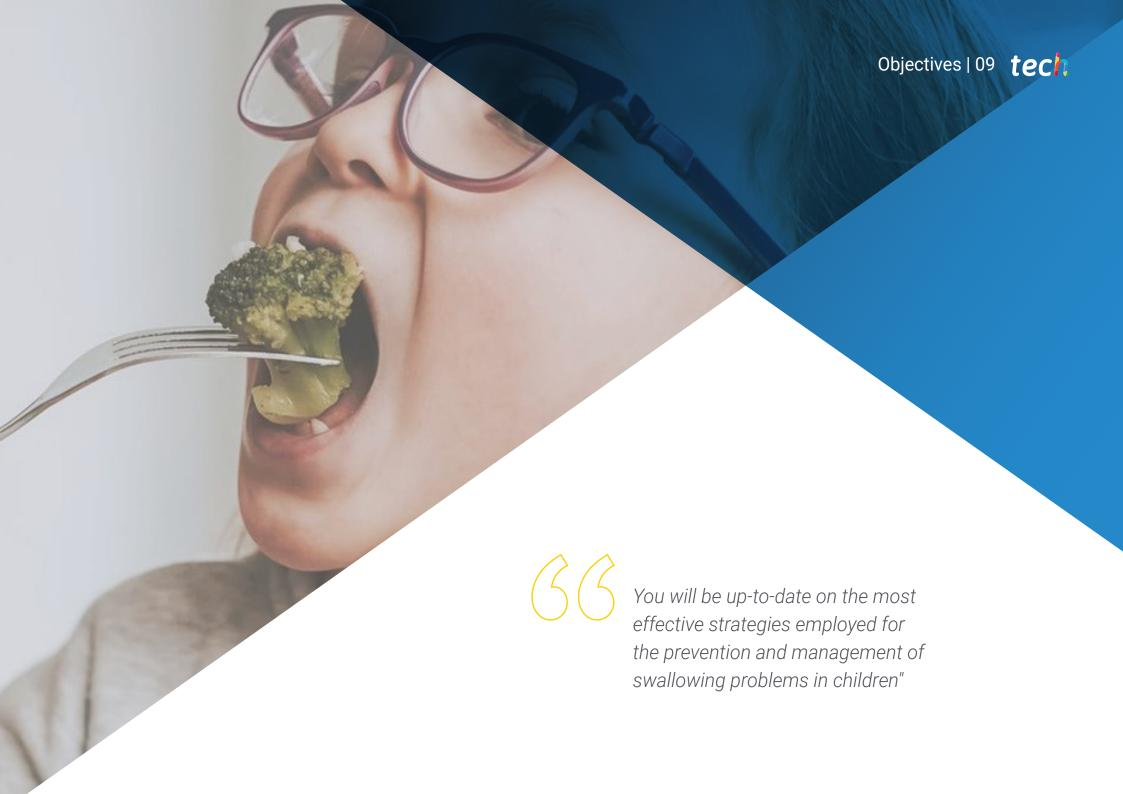
This program is designed around Problem-Based Learning, whereby the professional must try to solve the different professional practice situations that arise during the educational year. For this purpose, the students will be assisted by an innovative interactive video system created by renowned and experienced experts.

Delve with the best teaching material in other causes associated with Pediatric Dysphagia such as oral pathology or sialorrhea.

Delve into dysphagia due to craniofacial anomalies from the comfort of your computer connected to the Internet.







## tech 10 | Objectives



## **General Objectives**

- Update theoretical and practical knowledge about Dysphagia
- Develop clinical assessment skills
- Design and implement treatment plans according to the most current procedures
- Delve into the most up-to-date technologies and techniques
- Encourage interdisciplinary collaboration









## **Specific Objectives**

- Delve into the anatomical and physiological characteristics of swallowing in children
- Describe the different medical conditions and disorders that can cause dysphagia in children
- Delve into the techniques of clinical evaluation in pediatric dysphagia



Investigate the existing scientific literature on Dysphagia associated with neurodegenerative diseases"






## tech 14 | Course Management

#### Management



#### Mr. Maeso i Riera, Josep

- Director of the Otorhinolaryngology Section of the Otorhinolaryngology Ophthalmology Center of Egara
- Assistant Physician of the Otorhinolaryngology Service in the Head and Neck Section of the Mútua de Terrass University Hospital
- Physician in charge of the Dacryology Section (Ophthalmology Service) of the Delfos Medical Center
- Head of the Otorhinolaryngology Department at Sanitas CIMA Hospital
- Collaborating physician in the Otorhinolaryngology office of the Sanitas offices
- Specialist in Otorhinolaryngology
- Doctor in Medicine and Surgery from the Autonomous University of Barcelona
- Degree in Medicine and Surgery from the Autonomous University of Barcelona
- Diploma in Hospital Management from the School of Business Administration and Management
- Member of: Catalan Society of Oto-Rhino-Laryngology, Spanish Society of Otolaryngology and Cervico-Facial Pathology, American Academy of Otolaryngology-Head and Neck Surgery



#### Ms. Marcos Galán, Victoria

- Director of the Crecemos contigo center and Neuro-logist
- Specialist in Voice Pathology and Myofunctional Therapy
- Professor, Department of Physiotherapy in Health Sciences, Castilla La Mancha University
- Trainer in health specialization courses in Speech Therapy Intervention
- Specialist in Voice Pathology from the University of Alcalá de Henares
- Degree in Speech Therapy from the Complutense University of Madrid

#### **Professors**

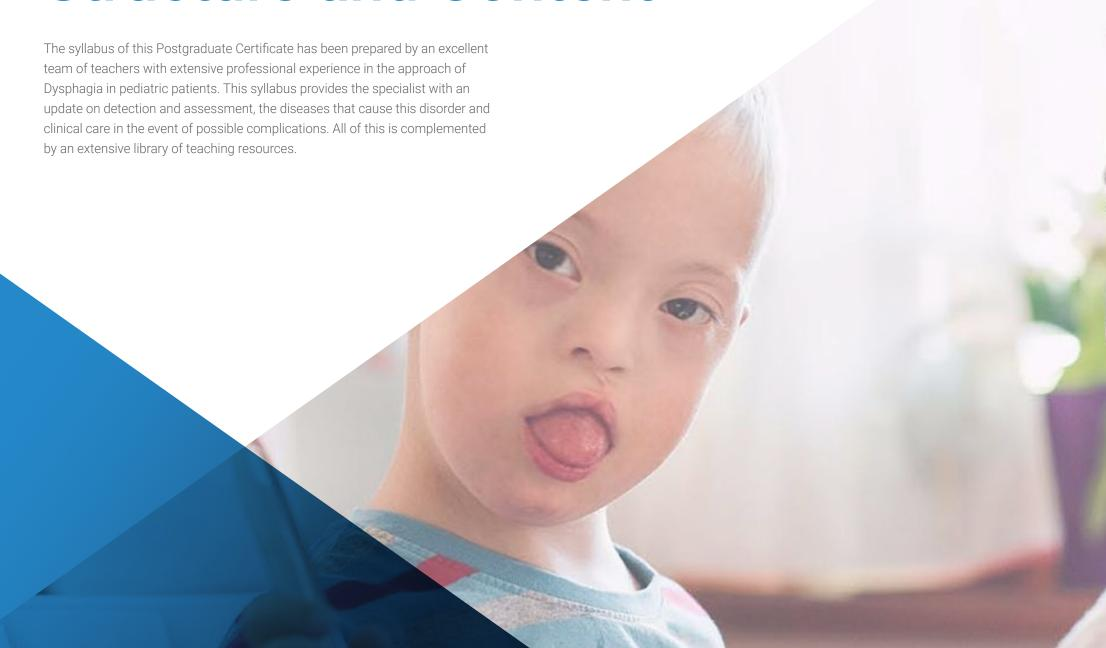
#### Ms. Casero Tapiador, Claudia

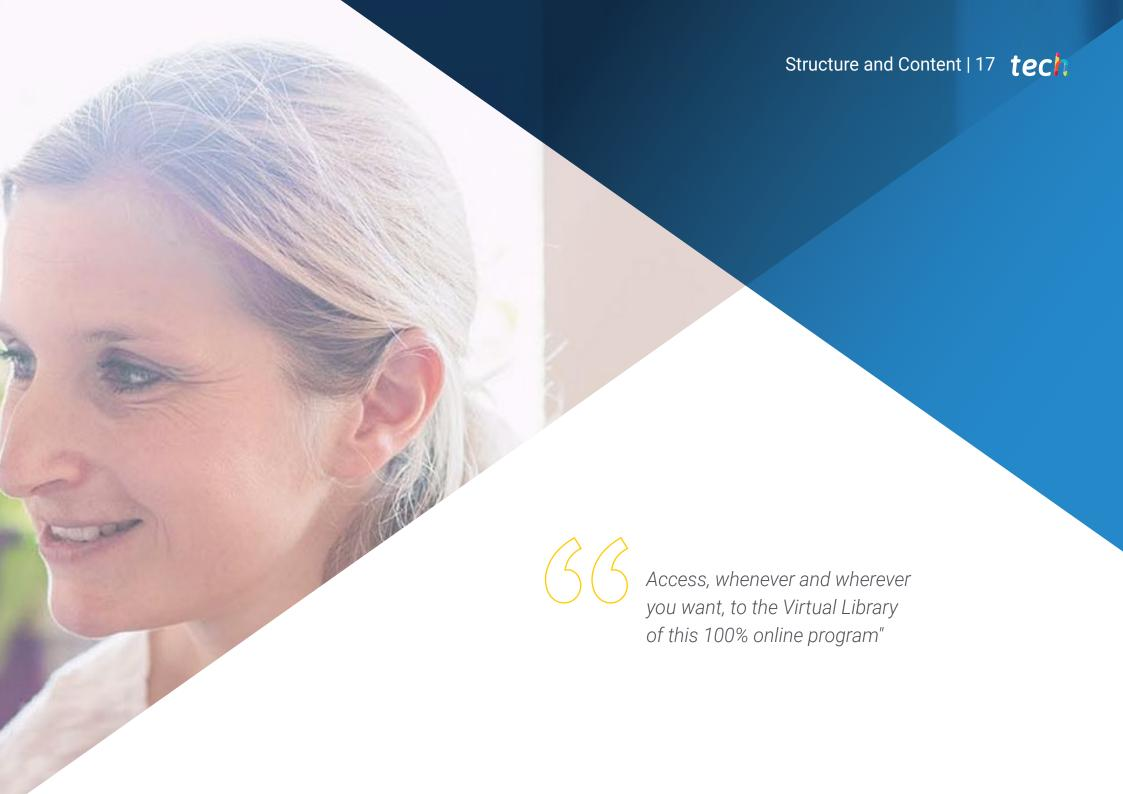
- Speech therapist at Neuro-Logo Center
- Graduate in Speech Therapy from the University of Castilla-La Mancha
- Expert in Psychomotricity and Neuromotor skills by the International University of La Rioja
- Training in Early Childhood Language Stimulation and Early Childhood Care and Early
- Education by Universidad Antonio de Nebrija
- Member of: Breastfeeding Committee of the General University Hospital of Ciudad Real

#### Ms. Aniceto, Elena

- speech therapist at Neuro-logo Center
- Specialist in infant audiology and auditory-verbal therapy
- Speech therapist from the Complutense University of Madrid

# **Structure and Content**





## tech 18 | Structure and Content

#### Module 1. Pediatric Dysphagia

- 1.1. Detection and Assessment of Pediatric Dysphagia
  - 1.1.1. Infant Swallowing Maturation
  - 1.1.2. Warning Signs in Pediatric Dysphagia
  - 1.1.3. Pediatric Dysphagia Assessment Scales
  - 1.1.4. Particularities in the Assessment of Pediatric Dysphagia
- 1.2. Dysphagia Due to Congenital Brain Injury
  - 1.2.1. Pediatric Cerebral Palsy
  - 1.2.2. Hypoxic-Ischemic Encephalopathy
  - 1.2.3. Genetic Syndromes
  - 1.2.4. Conclusions
- 1.3. Dysphagia Due to Acquired Brain Damage
  - 1.3.1. Cranioencephalic Trauma
  - 1.3.2. Central Nervous System Infections
  - 1.3.3. Infant Stroke
  - 1.3.4. Tumours
- 1.4. Dysphagia Due to Craniofacial Anomalies
  - 1.4.1. Craniofacial Development
  - 1.4.2. Craniofacial Developmental Anomalies
  - 1.4.3. Congenital Craniofacial Anomalies
  - 1.4.4. Acquired Craniofacial Anomalies
- 1.5. Dysphagia Due to Respiratory Pathologies
  - 1.5.1. Laryngomalacia
  - 1.5.2. Bronchopulmonary Dysplasia
  - 1.5.3. Tracheomalacia
  - 1.5.4. Subglottic Stenosis
- 1.6. Dysphagia Associated with Neurodegenerative Diseases
  - 1.6.1. Diseases with Metabolic Origin
  - 1.6.2. Neuromuscular Diseases
  - 1.6.3. Rett Sydrome
  - 1.6.3. Conclusions





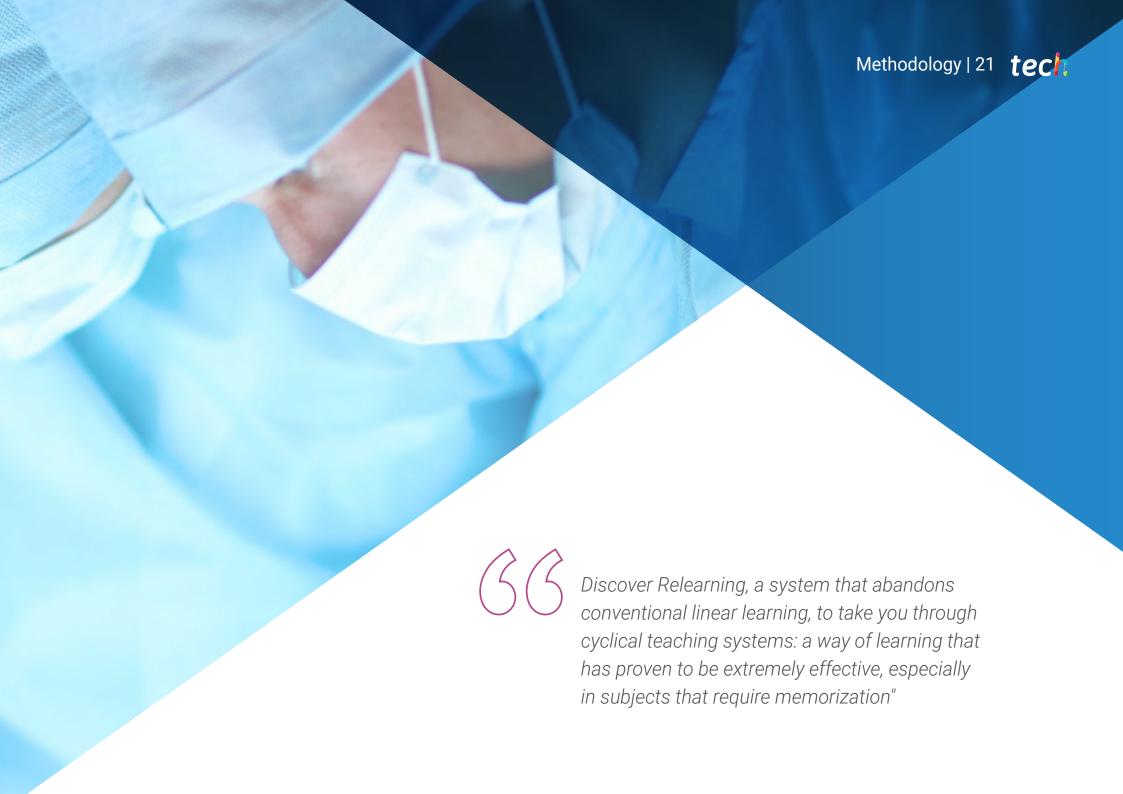
## Structure and Content | 19 tech

- Dysphagia Associated to Esophageal Causes
  - 1.7.1. Gastroesophageal Reflux
  - Eosinophilic Esophagitis
  - 1.7.3. Crohn's Disease
  - Esophageal Foreign Body
- Dysphagia Due to Infectious Diseases
  - 1.8.1. Epiglottitis
  - Retropharyngeal Abscess 1.8.2.
  - 1.8.3. Tetanus
  - Diphtheria 1.8.4.
- Other Causes Associated with Pediatric Dysphagia
  - 1.9.1. Oral Pathology
  - Sialorrhea 1.9.2.
  - 1.9.3. Aspirative Syndrome
  - 1.9.4. Medication
- 1.10. Complications of Dysphagia
  - 1.10.1. Malnutrition and Dehydration
  - 1.10.2. Respiratory Problems
  - 1.10.3. Psycho-Affective Alteration
  - 1.10.4. Oral Hygiene



Get a theoretical-practical and current view on the main complications of Dysphagia in children"





## tech 22 | Methodology

#### At TECH we use the Case Method

What should a professional do in a given situation? Throughout the program, students will face multiple simulated clinical cases, based on real patients, in which they will have to do research, establish hypotheses, and ultimately resolve the situation. There is an abundance of scientific evidence on the effectiveness of the method. Specialists learn better, faster, and more sustainably over time.

With TECH you will experience a way of learning that is shaking the foundations of traditional universities around the world.



According to Dr. Gérvas, the clinical case is the annotated presentation of a patient, or group of patients, which becomes a "case", an example or model that illustrates some peculiar clinical component, either because of its teaching power or because of its uniqueness or rarity. It is essential that the case is based on current professional life, trying to recreate the real conditions in the physician's professional practice.



Did you know that this method was developed in 1912, at Harvard, for law students? The case method consisted of presenting students with real-life, complex situations for them to make decisions and justify their decisions on how to solve them. In 1924, Harvard adopted it as a standard teaching method"

#### The effectiveness of the method is justified by four fundamental achievements:

- Students who follow this method not only achieve the assimilation of concepts, but also a development of their mental capacity, through exercises that evaluate real situations and the application of knowledge.
- 2. Learning is solidly translated into practical skills that allow the student to better integrate into the real world.
- 3. Ideas and concepts are understood more efficiently, given that the example situations are based on real-life.
- 4. Students like to feel that the effort they put into their studies is worthwhile. This then translates into a greater interest in learning and more time dedicated to working on the course.





#### Relearning Methodology

At TECH we enhance the case method with the best 100% online teaching methodology available: Relearning.

This university is the first in the world to combine the study of clinical cases with a 100% online learning system based on repetition, combining a minimum of 8 different elements in each lesson, a real revolution with respect to the mere study and analysis of cases.

Professionals will learn through real cases and by resolving complex situations in simulated learning environments. These simulations are developed using state-of-the-art software to facilitate immersive learning.



## Methodology | 25 tech

At the forefront of world teaching, the Relearning method has managed to improve the overall satisfaction levels of professionals who complete their studies, with respect to the quality indicators of the best online university (Columbia University).

With this methodology, more than 250,000 physicians have been trained with unprecedented success in all clinical specialties regardless of surgical load. Our pedagogical methodology is developed in a highly competitive environment, with a university student body with a strong socioeconomic profile and an average age of 43.5 years old.

Relearning will allow you to learn with less effort and better performance, involving you more in your specialization, developing a critical mindset, defending arguments, and contrasting opinions: a direct equation to success.

In our program, learning is not a linear process, but rather a spiral (learn, unlearn, forget, and re-learn). Therefore, we combine each of these elements concentrically.

The overall score obtained by TECH's learning system is 8.01, according to the highest international standards.

## tech 26 | Methodology

This program offers the best educational material, prepared with professionals in mind:



#### **Study Material**

All teaching material is produced by the specialists who teach the course, specifically for the course, so that the teaching content is highly specific and precise.

These contents are then applied to the audiovisual format, to create the TECH online working method. All this, with the latest techniques that offer high quality pieces in each and every one of the materials that are made available to the student.



#### **Surgical Techniques and Procedures on Video**

TECH introduces students to the latest techniques, the latest educational advances and to the forefront of current medical techniques. All of this in direct contact with students and explained in detail so as to aid their assimilation and understanding. And best of all, you can watch the videos as many times as you like.



#### **Interactive Summaries**

The TECH team presents the contents attractively and dynamically in multimedia lessons that include audio, videos, images, diagrams, and concept maps in order to reinforce knowledge.

This exclusive educational system for presenting multimedia content was awarded by Microsoft as a "European Success Story".





#### **Additional Reading**

Recent articles, consensus documents and international guidelines, among others. In TECH's virtual library, students will have access to everything they need to complete their course.

### **Expert-Led Case Studies and Case Analysis**

Effective learning ought to be contextual. Therefore, TECH presents real cases in which the expert will guide students, focusing on and solving the different situations: a clear and direct way to achieve the highest degree of understanding.



#### **Testing & Retesting**

We periodically evaluate and re-evaluate students' knowledge throughout the program, through assessment and self-assessment activities and exercises, so that they can see how they are achieving their goals.



#### Classes

There is scientific evidence on the usefulness of learning by observing experts.

The system known as Learning from an Expert strengthens knowledge and memory, and generates confidence in future difficult decisions.



#### **Quick Action Guides**

TECH offers the most relevant contents of the course in the form of worksheets or quick action guides. A synthetic, practical, and effective way to help students progress in their learning.









## tech 30 | Certificate

This **Postgraduate Certificate in Pediatric Dysphagia** contains the most complete and up-to-date scientific program on the market.

After the student has passed the assessments, they will receive their corresponding **Postgraduate Certificate** issued by **TECH Technological University** via tracked delivery\*.

The certificate issued by **TECH Technological University** will reflect the qualification obtained in the Postgraduate Certificate, and meets the requirements commonly demanded by labor exchanges, competitive examinations, and professional career evaluation committees.

Title: Postgraduate Certificate in Pediatric Dysphagia
Official N° of Hours: 150 h.



<sup>\*</sup>Apostille Convention. In the event that the student wishes to have their paper certificate issued with an apostille, TECH EDUCATION will make the necessary arrangements to obtain it, at an additional cost.

health confidence people
leducation information tutors
guarantee accreditation teaching
institutions technology learning



# Postgraduate Certificate Pediatric Dysphagia

- » Modality: online
- » Duration: 6 weeks
- » Certificate: TECH Technological University
- » Dedication: 16h/week
- » Schedule: at your own pace
- » Exams: online

