Postgraduate Certificate Ovarian Cancer Epidemiology and Diagnosis



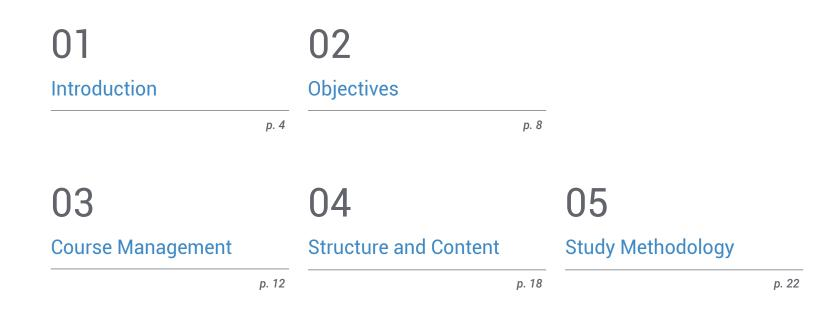


Postgraduate Certificate Ovarian Cancer Epidemiology and Diagnosis

- » Modality: online
- » Duration: 6 weeks
- » Certificate: TECH Global University
- » Accreditation: 7 ECTS
- » Schedule: at your own pace
- » Exams: online

Website: www.techtitute.com/us/medicine/postgraduate-certificate/ovarian-cancer-epidemiology-diagnosis

Index



06 Certificate

01 Introduction

In order to combat ovarian cancer, professionals must have a good understanding of its epidemiology and be able to perform diagnostic procedures based on the latest scientific findings. The mastery of advances makes it essential for specialists to be continuously up-to-date, so that they can carry out quality clinical practice and guarantee the safety of their patients.

Introduction | 05 tech

New advances in gynecologic oncology drive us to develop new programs that meet the real needs of experienced professionals, so that they can incorporate new advances into their daily practice"

tech 06 | Introduction

Ovarian cancer is the fourth most frequent cancer of gynecological origin; however, it is the most lethal. Most of these tumors occur in advanced stages of the disease when survival is only around 30% of cases. Therefore, knowledge of the pathophysiology of the disease and early diagnosis is crucial.

It is essential for specialist physicians to be up to date with the main issues relating to the epidemiology and diagnosis of ovarian cancer, since the wide-ranging advances that are constantly being made and published must be transferred to daily medical practice.

This program is aimed at providing the professional with an update on the epidemiology, causes and the entire diagnostic process for ovarian tumor pathology.

Additionally, graduates will have access to an exhaustive and unique *Masterclass*, given by a prestigious international expert in Gynecologic Oncology. Therefore, they will be able to update themselves in an agile and simple way on the most recent scientific advances on cancer in the female reproductive system. A unique opportunity to renew their daily clinical practice in diagnosis and treatment of tumors. This **Postgraduate Certificate in Ovarian Cancer Epidemiology and Diagnosis** contains the most complete and updated scientific program on the market. Its most notable features are:

- The examination of clinical cases, presented by specialists in gynecologic oncology and other disciplines: The graphic, schematic, and practical contents with which they are created, provide scientific and healthcare specialization on those medical disciplines that are essential to professional practice
- An update on the epidemiology of ovarian cancer
- Diagnostic techniques and procedures for ovarian cancer
- An algorithm-based interactive learning system for decision-making in the clinical situations presented throughout the course
- All of this will be complemented by theoretical lessons, questions to the expert, debate forums on controversial topics, and individual reflection assignments
- Content that is accessible from any fixed or portable device with an Internet connection



Under the tutelage of an international expert in Gynecologic Oncology, you will have access to an exclusive Masterclass that will complement your path throughout the Postgraduate Certificate. Opt for TECH for your update!"

Introduction 07 tech

This Postgraduate Certificate will be the best investment you can make in selecting a refresher program for two reasons: in addition to updating your knowledge in Ovarian Cancer Epidemiology and Diagnosis, you will obtain a Postgraduate Certificate issued by TECH Global University"

The program's teaching staff includes professionals from the sector who contribute their work experience to this educational program, as well as renowned specialists from leading societies and prestigious universities.

The multimedia content, developed with the latest educational technology, will provide the professional with situated and contextual learning, i.e., a simulated environment that will provide immersive education programmed to learn in real situations.

This program is designed around Problem-Based Learning, whereby the professional must try to solve the different professional practice situations that arise during the course. For this purpose, students will be assisted by an innovative interactive video system created by renowned and experienced experts. You will be able to learn about the latest advances in the Ovarian Cancer Epidemiology and Diagnosis using the latest educational technology.

It includes clinical cases and real images in high definition to bring clinical practice as close as possible to the development of the program.

02 **Objectives**

The main objective is to cover advances in the approach to ovarian cancer, ensuring that the specialist can update their knowledge in a practical way, with the latest educational technology and adapting the educational process to their real needs.



This refresher program will provide you with the skills required for confident decision-making during the diagnostic process, and will help you to grow professionally"

tech 10 | Objectives




General Objective

• Update the specialist on the epidemiology and diagnostic procedures for ovarian cancer, reviewing the molecular basis of carcinogenesis, its development and the production of metastasis in the affected patient



Take the opportunity to learn about the latest advances in this field in order to apply it to your daily practice"



Objectives | 11 tech

Specific Objectives

- Recognize and understand the molecular bases of carcinogenesis as well as its development and metastasis production
- Define the basis of cellular growth regulation
- Understand the role of carcinogens in the formation of genital cancer
- Gain up-to-date knowledge of cancer genetics
- Understand the cellular mechanisms of programed cell death and apoptosis and their relationship and activity with malignant pathology
- Interpret the mechanisms of cancer production and distant metastasis at a molecular level
- · Identify the origins of genetic alterations that provoke cancer
- Identify the epigenetic changes and oncogenes related with genital tract tumor pathology
- Explain the mechanisms tumor neoformation in blood vessels
- Recognize respiratory symptomatology, such as that caused by pleural effusion, in the treatment of gynecologic cancer
- Identify patients at risk of ovarian cancer and perform a precise preoperative diagnosis

- Review the epidemiology and etiopathogenesis of ovarian and fallopian tube cancer
- Review the possibilities of screening by ultrasound and the tumor markers for the early detection of ovarian cancer
- Establish the new criteria for pathological and molecular classification of ovarian cancer
- Evaluate the different clinical manifestations, highlighting the value of ultrasound, magnetic resonance imaging and scanning in the diagnosis of ovarian cancer
- Analyze the role of tumor serological markers CA125, CA19-9, CEA, HE4 and other rare tumor serological markers in ovarian cancer
- Specifically analyze the role of complete cytoreduction and its prognostic implications
- Analyze the role of interval surgery in ovarian cancer and establish the most appropriate adjuvant chemotherapy steps and biological treatments for each case
- Identify the possibilities available for the follow-up of patients with ovarian cancer
- Analyze the controversies on the management of ovarian and fallopian tube cancer

03 Course Management

Including renowned international directors, all the content of this program is focused on the most current clinical practice. In this way, the specialist will have access to a privileged teaching content, enriched with a multitude of real examples and practical cases analyzed. In this way, the most outstanding advances in Gynecologic Oncology can be incorporated into daily practice, endorsed by recognized experts with multiple recognitions and accumulated clinical merits.

Get up-to-date with the latest advances in Gynecologic Oncology, supported by the experience of leading specialists in the field"

tech 14 | Course Management

International Guest Director

Dr. Anil K. Sood is a leading gynecologic oncologist and scientist internationally recognized for his contributions to the study and treatment of Ovarian Cancer. In this regard, he has served as Vice Chair of Translational Research in the Departments of Gynecologic Oncology and Cancer Biology at The University of Texas MD Anderson Cancer Center , where he has also served as Co-Director of the RNA Interference and Non-Coding RNA Center. In addition, he has directed the Blanton-Davis Multidisciplinary Ovarian Cancer Research Program and co-led the Ovarian Cancer Moon Shot Program. In fact, his research focus has been on Cancer Biology, with emphasis on Angiogenesis, Metastasis and RNAi Therapy.

He has also pioneered the development of new strategies for the delivery of interfering RNA (siRNA) in cancer treatments, achieving significant advances in the creation of targeted therapies for targets previously considered "untreatable". His research has also addressed the influence of Neuroendocrine Stress on tumor growth and the mechanisms of resistance to anticancer treatments. This research has allowed crucial advances in the understanding of how the tumor microenvironment and neural effects impact the progression of Gynecologic Cancer.

He is the recipient of multiple awards, including the Research Professor Award from the American Cancer Society and the Claudia Cohen Research Foundation Prize for Outstanding Researcher in Gynecologic Cancer. In turn, he has contributed more than 35 book chapters and numerous peer-reviewed scientific publications, as well as filing 11 patents and technology licenses. In short, his work has been instrumental in academia and clinical practice, where he has continued to share his expertise as an invited lecturer and leader in Gynecologic Cancer research.



Dr. Sood, Anil K.

- Vice Chair of Translational Research at MD Anderson Cancer Center, Texas, United States
- Co-Director of the Center for RNA Interference and Non-Coding RNA at MD
 Anderson Cancer Center
- Director of the Blanton-Davis Multidisciplinary Ovarian Cancer Research Program
- Co-Director of the Ovarian Cancer Moon Shot Program
- Fellow in Gynecologic Oncology at the University of Iowa Hospitals
- Doctor of Medicine from the University of North Carolina
- Member of: American Society for Clinical Investigation (ASCI), American Association for the Advancement of Science (AAAS) and Association of American Physicians (AAP)

Thanks to TECH you will be able to learn with the best professionals in the world"

6

tech 16 | Course Management


International Guest Director

Dr. Allan Covens is an international eminence in the field of **Gynecologic Oncology**. Throughout his distinguished professional career, the expert has investigated **germ cell tumors**, **Gestational Trophoblastic Disease**, **Cervical Cancer**, as well as radical and reconstructive surgical techniques. In particular, he is a reference for his medical innovations that, after different types of surgeries, aim at preserving the fertility of patients. Thanks to these contributions, he has accumulated more than 32 awards and grants.

In addition, this eminent specialist has performed **live interventions** on **several continents**bringing his medical contributions to nearly 30 countries worldwide through master lectures. He is also the **author** of more than **135 peer-reviewed** publications and has participated in 16 textbooks on Gynecologic Oncology. Another of his works is a DVD/book on advanced laparoscopic techniques in this field of women's health.

Likewise, Dr. Covens has chaired the **Division of Gynecologic Oncology** at the University of Toronto and **Sunnybrook Health Sciences Center**. At the latter institution, he directed his fellowship to prepare potential scientists for 13 years. He also serves on the board of the Global Curriculum Review Committee and coordinates the Rare Tumor Committee. He is also a member of MAGIC, a multidisciplinary team that **develops protocols for malignant germ cell tumors**.

In addition, this distinguished scientist is on the editorial board of the Cancer journal and reviews articles for Lancet Oncology, Gynecologic Oncology, International Journal of Gynecologic Cancer, among many other specialized publications.



Dr. Covens, Allan

- Director of Gynecologic Oncology at the Sunnybrook Center from the University of Toronto, Canada.
- Advisor to Moi University, Eldoret, Kenya
- Past President of the International Gynecologic Cancer Society (IGCS)
- · Advisor to the Editorial Board of the Cancer journal
- Specialist in Obstetrics and Gynecology from the University of Western Ontario
- Medical Degree from the University of Toronto
- Research Fellowship in Gynecologic Oncology at the University of Toronto/ McMaster's
- Member of: Rare Tumor Committee, Gynecology Committee, Cervical and Gestational Trophoblastic Committee of the NRG.

Thanks to TECH you will be able to learn with the best professionals in the world"

6

04 Structure and Content

The structure of the syllabus has been designed by a team of professionals knowledgeable about the implications of medical specialization in the diagnostic approach to ovarian cancer, and aware of the relevance of current specialization and committed to quality teaching through new educational technologies.

This Postgraduate Certificate in Ovarian Cancer Epidemiology and Diagnosis contains the most complete and up-to-date scientific program on the market"

unutit

Titter

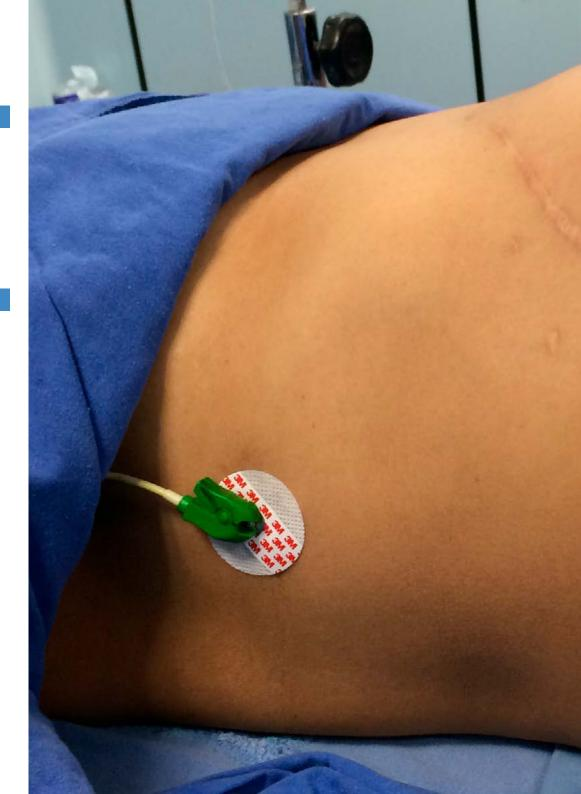
tech 20 | Structure and Content

Module 1. Biological Basis of Cancer

- 1.1. Cell Growth Regulation
- 1.2. Carcinogenesis and Carcinogens
- 1.3. Genetics of Cancer
- 1.4. Mechanisms of Apoptosis and Programmed Cell Death
- 1.5. Molecular Mechanisms of Cancer Production and Metastasis
- 1.6. Origin of Genetic Alterations
- 1.7. Epigenetic Changes and Oncogenes
- 1.8. Angiogenesis

Module 2. Ovarian Cancer I

- 2.1. Epidemiology of Ovarian and Fallopian Tube Cancer
- 2.2. Etiopathogenesis and Tubal Origin, New Trends
- 2.3. Precancerous Lesions in the Fallopian Tubes
- 2.4. Ovarian Cancer Screening
- 2.5. Hereditary Carcinoma and How to Evaluate It
- 2.6. Histological Forms and Pathological Anatomy
- 2.7. Diagnostic Process
 - 2.7.1. Clinical Symptoms
 - 2.7.2. Ultrasound
 - 2.7.3. Computerized Tomography
 - 2.7.4. Magnetic Resonance
 - 2.7.5. Positron Emission Tomography
- 2.8. Serum Tumor Markers
 - 2.8.1. CA125
 - 2.8.2. HE4
 - 2.8.3. CA19.9
 - 2.8.4. CEA
 - 2.8.5. Other Markers
- 2.9. FIGO Classification of the Disease





Structure and Content | 21 tech



05 Study Methodology

TECH is the world's first university to combine the **case study** methodology with **Relearning**, a 100% online learning system based on guided repetition.

This disruptive pedagogical strategy has been conceived to offer professionals the opportunity to update their knowledge and develop their skills in an intensive and rigorous way. A learning model that places students at the center of the educational process giving them the leading role, adapting to their needs and leaving aside more conventional methodologies.

Study Methodology | 23 tech

TECH will prepare you to face new challenges in uncertain environments and achieve success in your career"


tech 24 | Study Methodology

The student: the priority of all TECH programs

In TECH's study methodology, the student is the main protagonist. The teaching tools of each program have been selected taking into account the demands of time, availability and academic rigor that, today, not only students demand but also the most competitive positions in the market.

With TECH's asynchronous educational model, it is students who choose the time they dedicate to study, how they decide to establish their routines, and all this from the comfort of the electronic device of their choice. The student will not have to participate in live classes, which in many cases they will not be able to attend. The learning activities will be done when it is convenient for them. They can always decide when and from where they want to study.

666 At TECH you will NOT have live classes (which you might not be able to attend)"



Study Methodology | 25 tech



The most comprehensive study plans at the international level

TECH is distinguished by offering the most complete academic itineraries on the university scene. This comprehensiveness is achieved through the creation of syllabi that not only cover the essential knowledge, but also the most recent innovations in each area.

By being constantly up to date, these programs allow students to keep up with market changes and acquire the skills most valued by employers. In this way, those who complete their studies at TECH receive a comprehensive education that provides them with a notable competitive advantage to further their careers.

And what's more, they will be able to do so from any device, pc, tablet or smartphone.



TECH's model is asynchronous, so it allows you to study with your pc, tablet or your smartphone wherever you want, whenever you want and for as long as you want"

tech 26 | Study Methodology

Case Studies and Case Method

The case method has been the learning system most used by the world's best business schools. Developed in 1912 so that law students would not only learn the law based on theoretical content, its function was also to present them with real complex situations. In this way, they could make informed decisions and value judgments about how to resolve them. In 1924, Harvard adopted it as a standard teaching method.

With this teaching model, it is students themselves who build their professional competence through strategies such as Learning by Doing or Design Thinking, used by other renowned institutions such as Yale or Stanford.

This action-oriented method will be applied throughout the entire academic itinerary that the student undertakes with TECH. Students will be confronted with multiple real-life situations and will have to integrate knowledge, research, discuss and defend their ideas and decisions. All this with the premise of answering the question of how they would act when facing specific events of complexity in their daily work.



Study Methodology | 27 tech


Relearning Methodology

At TECH, case studies are enhanced with the best 100% online teaching method: Relearning.

This method breaks with traditional teaching techniques to put the student at the center of the equation, providing the best content in different formats. In this way, it manages to review and reiterate the key concepts of each subject and learn to apply them in a real context.

In the same line, and according to multiple scientific researches, reiteration is the best way to learn. For this reason, TECH offers between 8 and 16 repetitions of each key concept within the same lesson, presented in a different way, with the objective of ensuring that the knowledge is completely consolidated during the study process.

Relearning will allow you to learn with less effort and better performance, involving you more in your specialization, developing a critical mindset, defending arguments, and contrasting opinions: a direct equation to success.



tech 28 | Study Methodology

A 100% online Virtual Campus with the best teaching resources

In order to apply its methodology effectively, TECH focuses on providing graduates with teaching materials in different formats: texts, interactive videos, illustrations and knowledge maps, among others. All of them are designed by qualified teachers who focus their work on combining real cases with the resolution of complex situations through simulation, the study of contexts applied to each professional career and learning based on repetition, through audios, presentations, animations, images, etc.

The latest scientific evidence in the field of Neuroscience points to the importance of taking into account the place and context where the content is accessed before starting a new learning process. Being able to adjust these variables in a personalized way helps people to remember and store knowledge in the hippocampus to retain it in the long term. This is a model called Neurocognitive context-dependent e-learning that is consciously applied in this university qualification.

In order to facilitate tutor-student contact as much as possible, you will have a wide range of communication possibilities, both in real time and delayed (internal messaging, telephone answering service, email contact with the technical secretary, chat and videoconferences).

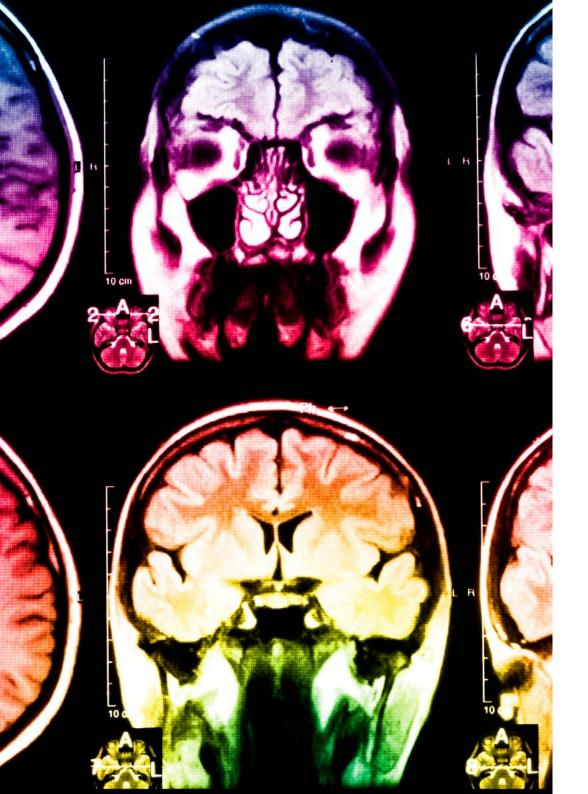
Likewise, this very complete Virtual Campus will allow TECH students to organize their study schedules according to their personal availability or work obligations. In this way, they will have global control of the academic content and teaching tools, based on their fast-paced professional update.



The online study mode of this program will allow you to organize your time and learning pace, adapting it to your schedule"

The effectiveness of the method is justified by four fundamental achievements:

- 1. Students who follow this method not only achieve the assimilation of concepts, but also a development of their mental capacity, through exercises that assess real situations and the application of knowledge.
- 2. Learning is solidly translated into practical skills that allow the student to better integrate into the real world.
- **3.** Ideas and concepts are understood more efficiently, given that the example situations are based on real-life.
- 4. Students like to feel that the effort they put into their studies is worthwhile. This then translates into a greater interest in learning and more time dedicated to working on the course.



Study Methodology | 29 tech

The university methodology top-rated by its students

The results of this innovative teaching model can be seen in the overall satisfaction levels of TECH graduates.

The students' assessment of the quality of teaching, quality of materials, course structure and objectives is excellent. Not surprisingly, the institution became the best rated university by its students on the Trustpilot review platform, obtaining a 4.9 out of 5.

Access the study contents from any device with an Internet connection (computer, tablet, smartphone) thanks to the fact that TECH is at the forefront of technology and teaching.

You will be able to learn with the advantages that come with having access to simulated learning environments and the learning by observation approach, that is, Learning from an expert.

tech 30 | Study Methodology

As such, the best educational materials, thoroughly prepared, will be available in this program:



Study Material

All teaching material is produced by the specialists who teach the course, specifically for the course, so that the teaching content is highly specific and precise.

20%

15%

3%

15%

This content is then adapted in an audiovisual format that will create our way of working online, with the latest techniques that allow us to offer you high quality in all of the material that we provide you with.



Practicing Skills and Abilities

You will carry out activities to develop specific competencies and skills in each thematic field. Exercises and activities to acquire and develop the skills and abilities that a specialist needs to develop within the framework of the globalization we live in.



Interactive Summaries

We present the contents attractively and dynamically in multimedia lessons that include `audio, videos, images, diagrams, and concept maps in order to reinforce knowledge.

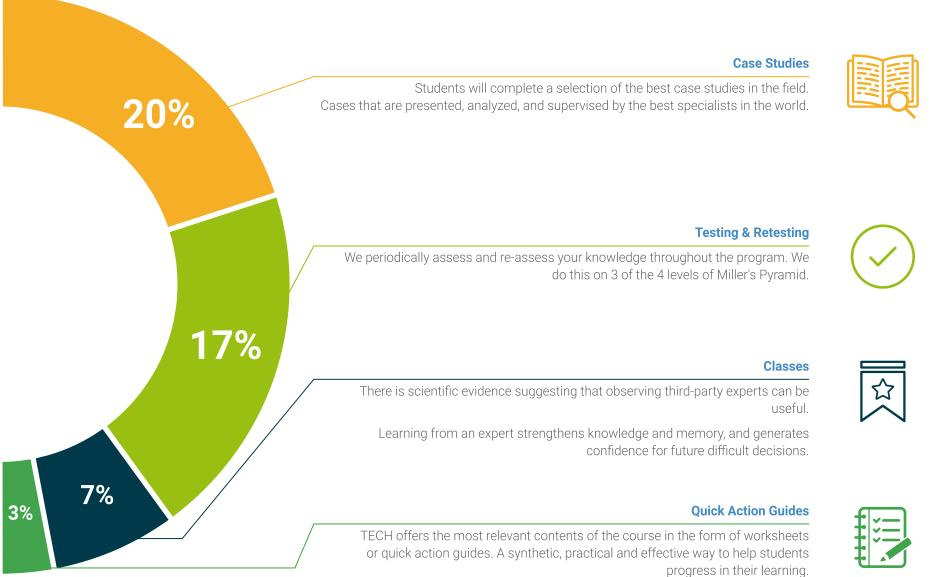
This exclusive educational system for presenting multimedia content was awarded by Microsoft as a "European Success Story".



Additional Reading

Recent articles, consensus documents, international guides... In our virtual library you will have access to everything you need to complete your education.

Study Methodology | 31 tech



06 **Certificate**

The Postgraduate Certificate in Ovarian Cancer Epidemiology and Diagnosis guarantees students, in addition to the most rigorous and up-to-date education, access to a Postgraduate Certificate issued by TECH Global University.



66

Successfully complete this program and receive your university qualification without having to travel or fill out laborious paperwork"

tech 34 | Certificate

This private qualification will allow you to obtain a **Postgraduate Certificate in Nombre del Programa** endorsed by **TECH Global University**, the world's largest online university.

TECH Global University is an official European University publicly recognized by the Government of Andorra (*official bulletin*). Andorra is part of the European Higher Education Area (EHEA) since 2003. The EHEA is an initiative promoted by the European Union that aims to organize the international training framework and harmonize the higher education systems of the member countries of this space. The project promotes common values, the implementation of collaborative tools and strengthening its quality assurance mechanisms to enhance collaboration and mobility among students, researchers and academics.

This **TECH Global University** private qualification is a European program of continuing education and professional updating that guarantees the acquisition of competencies in its area of knowledge, providing a high curricular value to the student who completes the program.

Title: Professional Master's Degree in Nombre del Programa

Modality: online

Duration: 6 weeks

Accreditation: 7 ECTS



tecn global university Postgraduate Certificate Ovarian Cancer Epidemiology and Diagnosis » Modality: online » Duration: 6 weeks » Certificate: TECH Global University » Accreditation: 7 ECTS » Schedule: at your own pace » Exams: online

Postgraduate Certificate Ovarian Cancer Epidemiology and Diagnosis

