



Postgraduate Certificate

Microbiota in Pediatrics

» Modality: online

» Duration: 6 weeks

» Certificate: TECH Technological University

» Dedication: 16h/week

» Schedule: at your own pace

» Exams: online

Website: www.techtitute.com/in/medicine/postgraduate-certificate/microbiota-pediatrics

Index

06

Certificate

p. 28



tech 06 | Introduction

Numerous pieces of scientific evidence have implicated the intestinal microbiome and its metabolic potential in various pathological conditions in recent years, giving rise to new therapeutic strategies to control and regulate this ecosystem. The study of this ecosystem is a field that is rapidly advancing scientifically, and it is universally accepted that to achieve an adequate state of health it is also necessary to have a "healthy" Microbiota.

Our Microbiota undergoes changes as a consequence of the influence of multiple factors, diet, lifestyle, pharmacological treatments, generating alterations in this bacterial ecosystem; this abnormal interaction that the organism could have with it is related to certain processes: allergic, acute and chronic intestinal diseases, obesity and metabolic syndrome, neurological diseases, dermatitis and other alterations in the dermis and even some types of cancer.

This Postgraduate Certificate in Microbiota in Pediatrics provides ease of access to information and the interest aroused among the general population on topics related to the microbiota, its eubiosis and dysbiosis, problems related to them, probiotics and prebiotics and the growing market launching new products with very specific strains for very specific problems and diseases, etc. This makes it necessary for health professionals to be up to date on all scientific advances in this regard to offer the consumer and/or patients more accurate information on the subject, guiding them to recover and maintain that bacterial eubiosis to maintain a good state of health, in addition to collaborating in a positive way with the recommended medical treatment.

This training helps professionals in this field to increase their ability to succeed, which results in better praxis and performance that will have a direct impact on educational outcomes, on the improvement of the educational system and on the social benefit for the whole community"

This **Postgraduate Certificate in Microbiota in Pediatrics** contains the most complete and up-to-date scientific program on the market. The most important features of the course are:

- Practical cases presented by practising experts. The graphic, schematic, and eminently practical contents with which they are created provide scientific and practical information on the disciplines that are essential for professional practice.
- · Latest information on Microbiota in Pediatrics.
- It contains practical exercises where the self-evaluation process can be carried out to improve learning.
- Special emphasis on innovative methodologies in Microbiota in Pediatrics.
- All of this will be complemented by theoretical lessons, questions to the expert, debate forums on controversial topics, and individual reflection assignments.
- Content that is accessible from any fixed or portable device with an Internet connection.





This Postgraduate Certificate may
be the best investment you can
make when choosing a refresher
program for two reasons: in addition
to updating your knowledge in
Microbiota in Pediatrics, you will
obtain a Postgraduate Certificate from
TECH Technological University"

The teaching staff includes teaching professionals, who bring their experience to this training program, as well as renowned specialists who belong to leading societies and prestigious universities.

The multimedia content developed with the latest educational technology will provide the professional with situated and contextual learning, i.e., a simulated environment that will provide immersive training program to train in real situations.

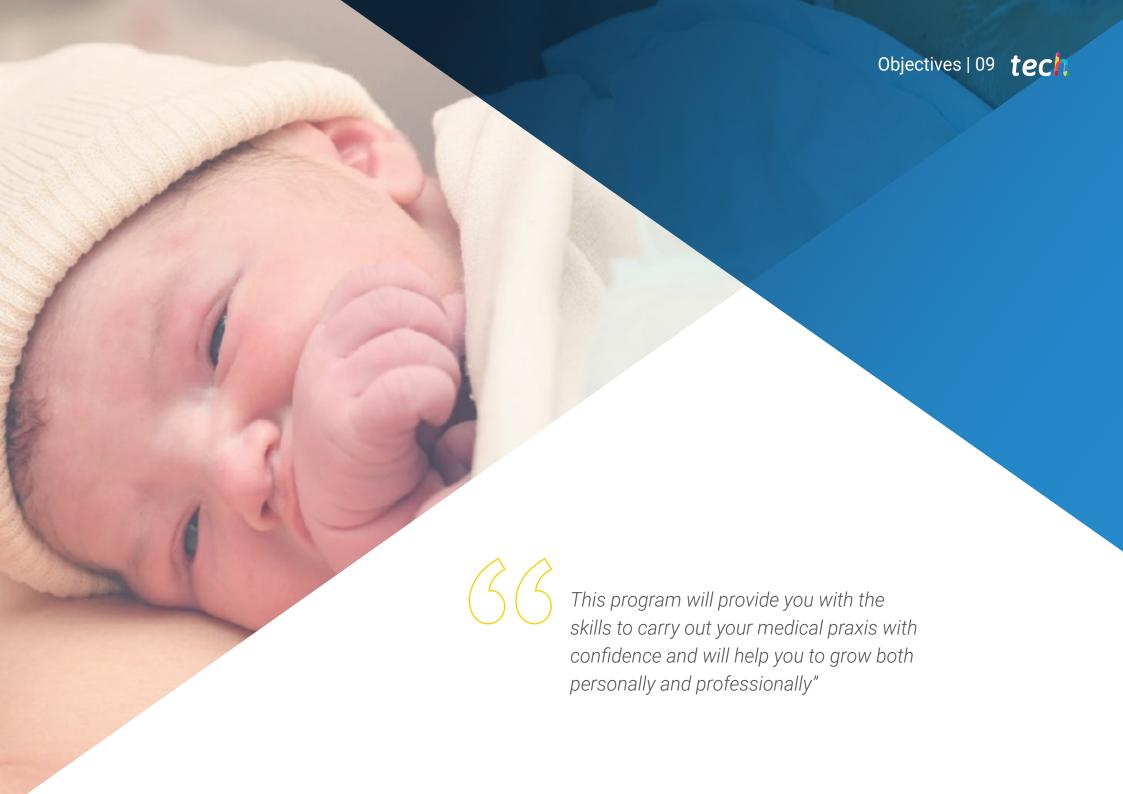
The design of this program is based on problem-based learning, by means of which the educator must try to solve the different professional practice situations that arise throughout the **Postgraduate Certificate**. For this purpose, the student will be assisted by an innovative interactive video system created by renowned and experienced experts in the field of **Microbiota in Pediatrics** with extensive teaching experience.

Increase your decision-making confidence by updating your knowledge through this program.

Make the most of the opportunity to learn about the latest advances in Microbiota in Pediatrics and improve your patient care.







tech 10 | Objectives



General Objectives

- This course in Skin Microbiota fulfills a need of today's society, a quality and up-todate training program that allows the use of microbiological therapy as a preventive or therapeutic tool towards maintaining health.
- Offer a comprehensive and broad view of the current state of the field of human microbiota, in its broadest sense, the importance of the balance of this microbiota as a direct effect on our health, with the multiple factors that influence it positively and negatively.
- Argue with the backing of scientific evidence how the Microbiota and its interaction
 with many non-digestive, autoimmune pathologies or its relationship with the
 dysregulation of the immune system, the prevention of diseases, and as a support
 to other medical treatments is currently being given a high degree of importance.
- Promote work strategies based on the integral approach of the patient as a
 reference model, not only focusing on the symptomatology of the specific
 pathology, but also looking at its interaction with the Microbiota and how it may be
 influencing it.
- Encourage professional stimulation through ongoing education and research.





Specific Objectives

- Update and clarify general and key terms for a full understanding of the subject such as Microbiome, Metagenomics, Microbiota, Symbiosis, Dysbiosis etc.
- Study the microbial communities that coexist in symbiosis with humans, learning more about their structure and functions and how these communities can be altered due to factors such as diet, lifestyle, etc.
- Delve into the knowledge of the Intestinal Microbiota as the main axis of the Human Microbiota and its interrelation with the rest of the body, its study methods, and its applications in clinical practice to maintain a good state of health.
- Understand the relationship between intestinal pathologies: SIBO, irritable bowel syndrome (IBS), Crohn's disease... etc. and intestinal dysbiosis. Learn how to manage the different intestinal infections caused by viruses, bacteria, parasites, fungi modulating the altered intestinal microbiota.
- Delve into the bidirectional relationship between Microbiota and Neuroimmunological System and study in depth the intestine-microbiota-brain axis and all the pathologies that are generated in its imbalance.
- Acquire an in-depth knowledge of all the oral and respiratory structure and the
 ecosystems that live in them, seeing how an alteration of these ecosystems have a
 direct relationship with many associated pathologies.
- Study the mechanisms by virtue of which Probiotics are considered to be preventive in the development of dental caries and periodontal diseases.
- Know how a negative change in our microbiota can lead to food intolerances and allergies.
- Delve into how drugs designed for humans can have a negative impact on the gut microbiota, in addition to the known impact of antibiotics.

 Know in depth the safety profile of Probiotics, given that although their use has spread in recent years thanks to their proven efficacy, both for the treatment and prevention of certain diseases, this does not mean that they do not generate adverse effects and potential risks.

> Update your knowledge through the Postgraduate Certificate in Microbiota in Pediatrics"





tech 14 | Course Management

Management



Fernández Montalvo, Mª Ángeles

- Degree in Biochemistry from the University of Valencia
- Specialist Degree in Nutrition, Dietetics and Diet Therapy
- Expert in Microbiological Food Analysis
- Expert in Nutrition, Food, and Cancer. Prevention and Treatment.
- Expert in Vegetarian, Clinical, and Sports Nutrition
- Specialist in food intolerances and the study of the intestinal microbiota.
- Numerous courses on Intestinal microbiota, methods of analysis, and applications
- Diploma in Natural and Orthomolecular Medicine
- Expert in the current use of Nutricosmetics and Nutraceuticals in general.
- Expert in point-of-sale management in Pharmacies and Parapharmacies.
- Member of the Spanish Society of Probiotics and Prebiotics (SEPyP).
- Member of the Spanish Society of Dietetics (SEDCA
- Member of the Spanish Society of Nutrition (SEÑ)

Professors

Álvarez García, Verónica

- Degree in Medicine
- Digestive system specialist at the Central Hospital of Asturias (HUCA)

Díaz Martín, Juan José

- Pediatric gastroenterologist at the Central Hospital of Asturias (HUCA)
- Member of the Spanish Society of Pediatric Gastroenterology, Hepatology, and Nutrition
- Associate Professor of Pediatrics at the University of Oviedo

Fernández Madera, Juan

- Degree in Medicine
- Specialist in Allergology and Clinical Immunology
- Specialist in Sports Medicine

Fernández Montalvo, Mª Ángeles

- Biochemist-Nutritionist-Phytotherapist head of the Natural life Nutrition and Integral Medicine Center
- Manager of Parapharmacy and director of several nutrition training courses

Gonzalez Rodríguez, Silvia P

- PhD in Medicine and Surgery from the University of Alcalá de Henares. Gynecology Specialist.
- Medical Subdirector, Research Coordinator and Clinical Chief of the Menopause and Osteoporosis Unit at the Velázquez Medical Cabinet (Madrid)

Lombó Burgos, Felipe

• Doctorate in Biology from the University of Oviedo and full professor at the University of Oviedo.

López López, Aranzazu

- PhD in Biological Sciences. Researcher in oral microbiology at FISABIO foundation
- Public Health Research Center of Valencia

Méndez García, Celia

 PhD in Microbiology from the University of Oviedo Research at Novartis Laboratories (Boston)

Solís Sánchez, Gonzalo

- Neonatologist at the Hospital Universitario Central de Asturias (HUCA)
- Researcher, Associate Professor of the University of Oviedo

Suárez Rodríguez, Marta

- Neonatologist of the Central University Hospital of Asturias (HUCA)
- Researcher and Professor of the TECH Master's Degree in Early Care and the TECH Master's Degree in Critical Care Nursing at the University of Oviedo and other training courses.





tech 18 | Structure and Content

Module 1. Microbiota in Neonatology and Pediatrics

- 1.1. Mother-Child Symbiosis.
- 1.2. Influencing Factors on the Gut Microbiota of the Mother during Pregnancy and during Birth. Influence of the Type of Delivery on the Microbiota of the Newborn.
- 1.3. Type and Duration of Breastfeeding, Influence on the Baby's Microbiota.
 - 1.3.1. Breast Milk: Composition of the Breast Milk Microbiota. Importance of Breastfeeding in the Newborn's Microbiota.
 - 1.3.2. Artificial Breastfeeding. Use of Probiotics and Prebiotics in Infant Milk Formulas
- 1.4. Clinical Applications of Probiotics and Prebiotics in Pediatric Patients.
 - 1.4.1. Digestive Diseases: Functional Digestive Disorders, Diarrhea, Necrotizing Enterocolitis. Intolerances.
 - 1.4.2. Non-Digestive Diseases: Respiratory and ENT, Atopic Diseases, Metabolic Diseases. Allergies.
- 1.5. Influence of Antibiotic and other Psychotropic Treatment on the Microbiota of the Infant.
- 1.6. Current Lines of Research.

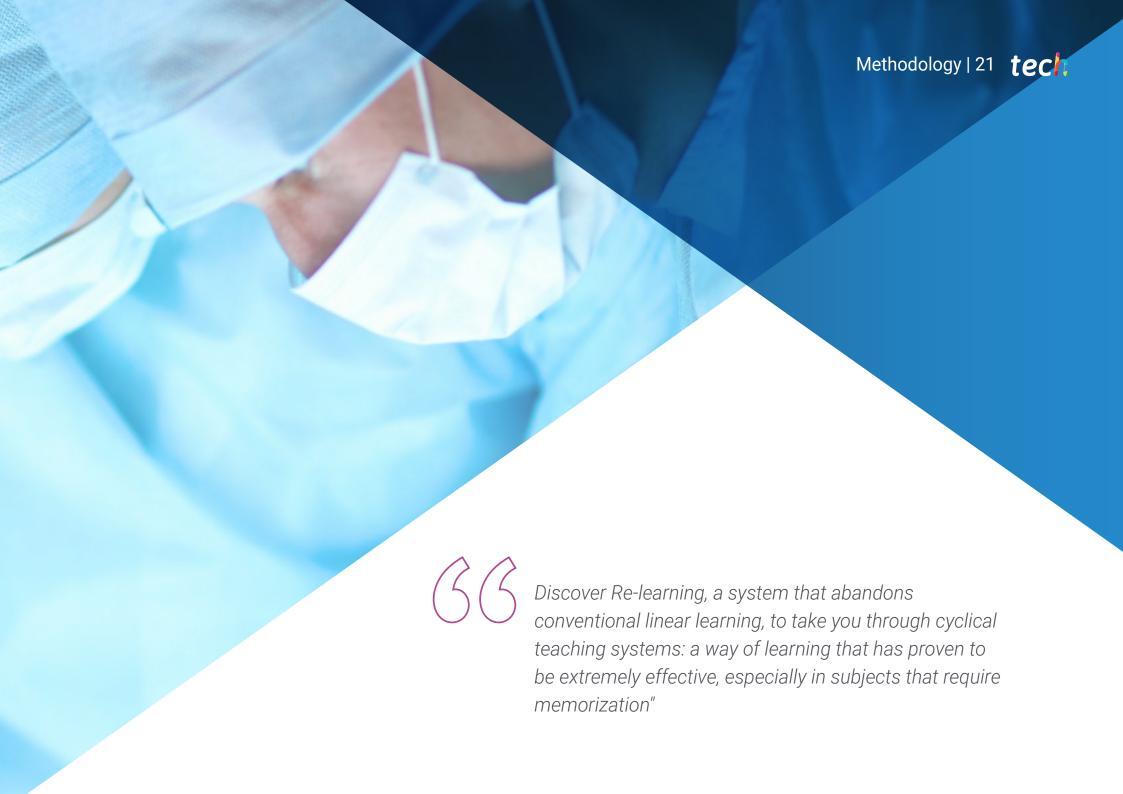






A unique, key, and decisive training experience to boost your professional development"





tech 22 | Methodology

At TECH we use the Case Method

In a given situation, what would you do? Throughout the program, you will be presented with multiple simulated clinical cases based on real patients, where you will have to investigate, establish hypotheses and, finally, resolve the situation. There is abundant scientific evidence on the effectiveness of the method. Specialists learn better, faster, and more sustainably over time.

With TECH you can experience a way of learning that is shaking the foundations of traditional universities around the world.



According to Dr. Gérvas, the clinical case is the annotated presentation of a patient, or group of patients, which becomes a "case", an example or model that illustrates some peculiar clinical component, either because of its teaching potential or because of its uniqueness or rarity. It is essential that the case is based on current professional life, trying to recreate the real conditions in professional medical practice.



Did you know that this method was developed in 1912 at Harvard for law students? The case method consisted of presenting students with real-life, complex situations for them to make decisions and justify their decisions on how to solve them. In 1924, Harvard adopted it as a standard teaching method"

The effectiveness of the method is justified by four fundamental achievements:

- Students who follow this method not only grasp concepts, but also develop their mental capacity by evaluating real situations and applying their knowledge.
- 2. The learning process has a clear focus on practical skills that allow the student to better integrate into the real world.
- 3. Ideas and concepts are understood more efficiently, given that the example situations are based on real-life.
- Students like to feel that the effort they put into their studies is worthwhile.
 This then translates into a greater interest in learning and more time dedicated to working on the course.





Re-Learning Methodology

At TECH we enhance the Harvard case method with the best 100% online teaching methodology available: Re-learning.

Our University is the first in the world to combine the study of clinical cases with a 100% online learning system based on repetition, combining a minimum of 8 different elements in each lesson, which represent a real revolution with respect to simply studying and analyzing cases.

The physician will learn through real cases and by solving complex situations in simulated learning environments. These simulations are developed using state-of-theart software to facilitate immersive learning.



Methodology | 25 tech

At the forefront of world teaching, the Re-learning method has managed to improve the overall satisfaction levels of professionals who complete their studies, with respect to the quality indicators of the best Spanish-speaking online university (Columbia University).

With this methodology we have trained more than 250,000 physicians with unprecedented success, in all clinical specialties regardless of the surgical load. All this in a highly demanding environment, where the students have a strong socio-economic profile and an average age of 43.5 years.

Re-learning will allow you to learn with less effort and better performance, involving you more in your specialization, developing a critical mindset, defending arguments, and contrasting opinions: a direct equation to success.

In our program, learning is not a linear process, but rather a spiral (we learn, unlearn, forget, and re-learn). Therefore, we combine each of these elements concentrically.

The overall score obtained by our learning system is 8.01, according to the highest international standards.

tech 26 | Methodology

In this program you will have access to the best educational material, prepared with you in mind:



Study Material

All teaching material is produced specifically for the course by the specialists who teach the course, so that the teaching content is highly specific and precise.

This content is then adapted in an audiovisual format that will create our way of working online, with the latest techniques that allow us to offer you high quality in all of the material that we provide you with.



Latest Techniques and Procedures on Video

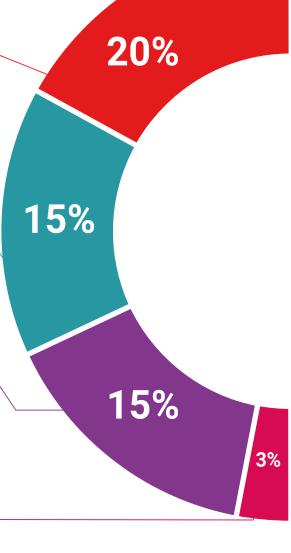
We introduce you to the latest techniques, to the latest educational advances, to the forefront of current medical techniques. All this, in first person, with the maximum rigor, explained and detailed for your assimilation and understanding. And best of all, you can watch them as many times as you want.



Interactive Summaries

We present the contents attractively and dynamically in multimedia lessons that include audio, videos, images, diagrams, and concept maps in order to reinforce knowledge.

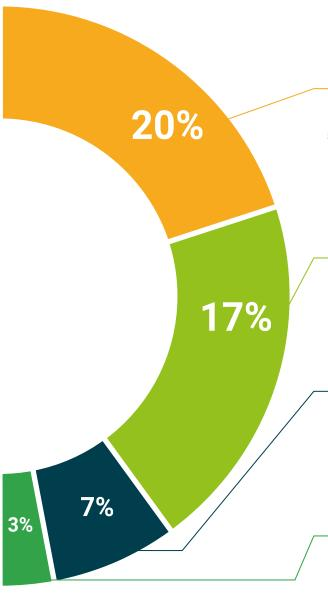
This unique multimedia content presentation training system was awarded by Microsoft as a "European Success Story".





Additional Reading

Recent articles, consensus documents, international guides. in our virtual library you will have access to everything you need to complete your training.



Expert-Led Case Studies and Case Analysis

Effective learning ought to be contextual. Therefore, we will present you with real case developments in which the expert will guide you through focusing on and solving the different situations: a clear and direct way to achieve the highest degree of understanding.



Testing & Re-Testing

We periodically evaluate and re-evaluate your knowledge throughout the program, through assessment and self-assessment activities and exercises: so that you can see how you are achieving your goals.



Classes

There is scientific evidence suggesting that observing third-party experts can be useful.





Quick Action Guides

We offer you the most relevant contents of the course in the form of worksheets or quick action guides. A synthetic, practical, and effective way to help you progress in your learning.







tech 30 | Certificate

This **Postgraduate Certificate in Microbiota in Pediatrics** contains the most complete and up-to-date scientific program on the market.

After the student has passed the evaluations, they will receive their corresponding Postgraduate Certificate certificate issued by TECH Technological University by tracked mail.

The certificate issued by **TECH Technological University** will specify the qualification obtained through the Postgraduate Certificate, and meets the requirements commonly demanded by labor exchanges, competitive examinations, and professional career evaluation committees.

Title: Postgraduate Certificate in Microbiota in Pediatrics

Nº Hours: 125





Postgraduate Certificate Microbiota in Pediatrics

- » Modality: online
- » Duration: 6 weeks
- » Certificate: TECH Technological University
- » Dedication: 16h/week
- » Schedule: at your own pace
- » Exams: online

