



Postgraduate Certificate

Liver and Duodenopancreatic Trauma

» Modality: online

» Duration: 6 weeks

» Certificate: TECH Technological University

» Dedication: 16h/week

» Schedule: at your own pace

» Exams: online

Website: www.techtitute.com/pk/medicine/postgraduate-certificate/liver-duodenopancreatic-trauma

Index

06

Certificate

p. 28





tech 06 | Introduction

Specialists face the continuous challenge of learning about new technologies in the medical field, in order to subsequently implement them in their respective procedures. However, the various changes in the field make it difficult for them to keep abreast of all existing trends. In addition, there are currently few scientific analyses dedicated with specificity to liver and duodenopancreatic trauma. Consequently, if specialists are not up to date with medical advances, they may make mistakes in the diagnosis of these conditions.

In this context, TECH has implemented an avant-garde degree to offer graduates the most modern techniques in these traumas. With the support of a renowned teaching staff, students will learn in depth the most advanced techniques of diagnostic imaging and clinical evaluation to determine the extent of the injuries. At the same time, they will approach the latest generation surgical strategies that will allow the development of duodenopancreatic reconstructions. In addition, the academic itinerary includes the description of caval and suprahepatic vein lesions. In this sense, the program will highlight minimally invasive techniques and the mechanisms to determine when their application is more appropriate and adjusted to each patient.

On the other hand, the methodology stands out for its 100% online modality, adapted to the needs of busy professionals seeking to advance their careers. It also employs the Relearning methodology, based on the repetition of key concepts to fix knowledge and facilitate learning. In this way, the combination of flexibility and a robust pedagogical approach makes it highly accessible. Students will also have access to a library full of multimedia resources in different multimedia formats such as interactive summaries, photographs, explanatory videos and infographics.

This **Postgraduate Certificate in Liver and Duodenopancreatic Trauma** contains the most complete and up-to-date scientific program on the market. The most important features of the include:

- Practical cases presented by experts in Liver and Duodenopancreatic Trauma
- The graphic, schematic, and practical contents with which they are created, provide scientific and practical information on the disciplines that are essential for professional practice
- Practical exercises where the self-assessment process can be carried out to improve learning
- Its special emphasis on innovative methodologies
- Theoretical lessons, questions to the expert, debate forums on controversial topics, and individual reflection assignments
- Content that is accessible from any fixed or portable device with an Internet connection



You will manage the complications of Duodenal and Pancreatic Trauma after completing this 6-week academic pathway with TECH, the world's best digital university according to Forbes"



You will be facing a unique opportunity to customize your study schedules, thanks to the 100% online methodology of this university program"

The program's teaching staff includes professionals from the sector who contribute their work experience to this educational program, as well as renowned specialists from leading societies and prestigious universities.

Its multimedia content, developed with the latest educational technology, will provide the professional with situated and contextual learning, i.e., a simulated environment that will provide an immersive education programmed to learn in real situations.

The design of this program focuses on Problem-Based Learning, by means of which the professional must try to solve the different professional practice situations that are presented throughout the academic course. For this purpose, the student will be assisted by an innovative interactive video system created by renowned experts.

A disruptive syllabus that will allow you to delve into caval and suprahepatic vein injuries.

No rigid schedules or evaluation timelines: that's what this innovative TECH program is all about.





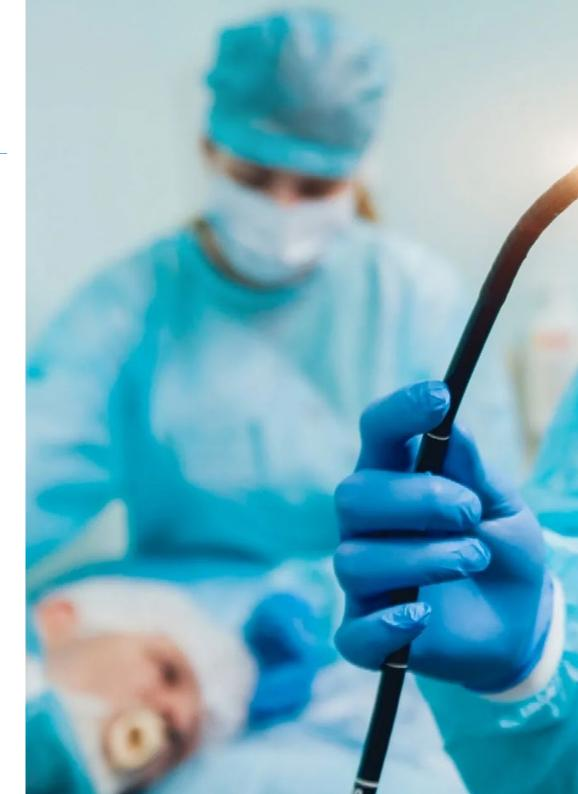


tech 10 | Objectives



General Objectives

- Develop a thorough understanding of the normal anatomy of the liver, including vascular distribution, hepatic segmentation and anatomical relationships
- Establish a solid foundation in normal liver physiology to facilitate identification of pathologic deviations
- Establish a thorough understanding of the pathophysiology of benign liver diseases, including steatosis, chronic hepatitis, and other conditions
- Improve ethical decision making in the selection and application of diagnostic procedures, considering patient safety and welfare
- Stimulate interest in pancreatic disease research and promote constant updating on therapeutic and technological advances





Specific Objectives

- Establish a solid understanding of the anatomy and physiology of the hepatic, duodenal and pancreatic region, particularly in the context of traumatic injuries
- Develop the ability to identify and classify the different mechanisms of injury affecting the liver, duodenum and pancreas in traumatic situations
- Become familiar with emergency diagnostic techniques, such as computed tomography and ultrasound, for rapid and accurate assessment of traumatic injuries
- Acquire specific surgical skills for the management of traumatic injuries, including techniques of hemostasis and repair of compromised organs
- Develop skills to anticipate and manage complications that may arise during and after treatment of traumatic injuries in these areas
- Improve reconstruction techniques in complex injuries, particularly in situations involving the duodenum and pancreas



You will define your progress and set your professional improvement goals in a personalized way thanks to the innovative methodology of this program"








tech 14 | Course Management

Management



Dr. Al Shwely Abduljabar, Farah

- Head of the Hepatobiliopancreatic Surgery Unit of the University Hospital of Guadalajara
- · PhD in Medicine, University of Alcala
- Specialist in General and Digestive System Surgery at the University Hospital of Guadalajara
- Astellas Fellowship in Hepatobiliopancreatic Surgery and liver and pancreatic transplantation
- Official Master's Degree in Hepatology and Clinical Research at the University of Barcelona
- Official Master's Degree in Medical Expertise and Valuation of Bodily Injury by the University of Barcelona
- Degree in Medicine from the University of Alcalá, Spain
- Reviewer of the Central European Journal of Medicine
- Member of the Spanish Association of Surgeons
- Editor of: Journal of Liver and Clinical Research, EC Orthopaedics, Austin Pancreatic Disorders and Annals of Clinical Cytology and Pathology

Professors

Dr. López Marcano, Aylhin

- Physician in the Hepatobiliopancreatic Surgery Unit of the University Hospital of Guadalajara
- PhD in Medicine, University of Alcala
- Specialist in General and Digestive System Surgery
- Graduated from the Luis Razetti School of Medicine
- Degree in Medicine from the Central of Caracas University







tech 18 | Structure and Content

Module 1. Hepatic and Duodecenopancreatic Trauma

- 1.1. Mechanism of injury in hepatic traumatism
 - 1.1.1. Degrees of injury
 - 1.1.2. Injury management
 - 1.1.3. Conclusions
- 1.2. Evaluation, exploration and classification of hepatic traumatism
 - 1.2.1. Assessment
 - 1.2.2. Exploration
 - 1.2.3. Classification
- 1.3. Conservative management of hepatic trauma
 - 1.3.1. Types of Lesions
 - 1.3.2. Strategies
 - 1.3.3. Conclusions
- 1.4. Surgical management of hepatic traumatism
 - 1.4.1. Type of lesions
 - 1.4.2. Strategy
 - 1.4.3. Conclusions
- 1.5. Injuries to the vena cava and suprahepatic veins in liver trauma
 - 1.5.1. Cava Vein
 - 1.5.2. Suprahepatic veins
 - 1.5.3. Diagnosis and Management
- 1.6. Mechanism of injury in duodenal and pancreatic traumatism
 - 1.6.1. Trauma
 - 1.6.2. Associated injuries
 - 1.6.3. Treatment
- 1.7. Evaluation, examination and classification of duodenal and pancreatic trauma
 - 1.7.1. Assessment
 - 1.7.2. Exploration
 - 1.7.3. Classification





Structure and Content | 19 tech

- 1.8. Diagnosis of duodenal and pancreatic trauma
 - 1.8.1. Clinical Assessment
 - 1.8.2. Diagnostic Tests
 - 1.8.3. Treatment
- 1.9. Treatment of duodenal and pancreatic traumatism
 - 1.9.1. Duodenal trauma
 - 1.9.2. Pancreatic trauma
 - 1.9.3. Special considerations
- 1.10. Complications of duodenal and pancreatic traumatism
 - 1.10.1. Management of complications
 - 1.10.2. Evaluation of complications
 - 1.10.3. Conclusions



Take advantage of this opportunity and expand your medical-surgical skills for the diagnosis of different liver traumas"





tech 22 | Methodology

At TECH we use the Case Method

What should a professional do in a given situation? Throughout the program, students will face multiple simulated clinical cases, based on real patients, in which they will have to do research, establish hypotheses, and ultimately resolve the situation. There is an abundance of scientific evidence on the effectiveness of the method. Specialists learn better, faster, and more sustainably over time.

With TECH you will experience a way of learning that is shaking the foundations of traditional universities around the world.



According to Dr. Gérvas, the clinical case is the annotated presentation of a patient, or group of patients, which becomes a "case", an example or model that illustrates some peculiar clinical component, either because of its teaching power or because of its uniqueness or rarity. It is essential that the case is based on current professional life, trying to recreate the real conditions in the physician's professional practice.



Did you know that this method was developed in 1912, at Harvard, for law students? The case method consisted of presenting students with real-life, complex situations for them to make decisions and justify their decisions on how to solve them. In 1924, Harvard adopted it as a standard teaching method"

The effectiveness of the method is justified by four fundamental achievements:

- Students who follow this method not only achieve the assimilation of concepts, but also a development of their mental capacity, through exercises that evaluate real situations and the application of knowledge.
- 2. Learning is solidly translated into practical skills that allow the student to better integrate into the real world.
- 3. Ideas and concepts are understood more efficiently, given that the example situations are based on real-life.
- 4. Students like to feel that the effort they put into their studies is worthwhile. This then translates into a greater interest in learning and more time dedicated to working on the course.





Relearning Methodology

At TECH we enhance the case method with the best 100% online teaching methodology available: Relearning.

This university is the first in the world to combine the study of clinical cases with a 100% online learning system based on repetition, combining a minimum of 8 different elements in each lesson, a real revolution with respect to the mere study and analysis of cases.

Professionals will learn through real cases and by resolving complex situations in simulated learning environments. These simulations are developed using state-of-the-art software to facilitate immersive learning.



Methodology | 25 tech

At the forefront of world teaching, the Relearning method has managed to improve the overall satisfaction levels of professionals who complete their studies, with respect to the quality indicators of the best online university (Columbia University).

With this methodology, more than 250,000 physicians have been trained with unprecedented success in all clinical specialties regardless of surgical load. Our pedagogical methodology is developed in a highly competitive environment, with a university student body with a strong socioeconomic profile and an average age of 43.5 years old.

Relearning will allow you to learn with less effort and better performance, involving you more in your specialization, developing a critical mindset, defending arguments, and contrasting opinions: a direct equation to success.

In our program, learning is not a linear process, but rather a spiral (learn, unlearn, forget, and re-learn). Therefore, we combine each of these elements concentrically.

The overall score obtained by TECH's learning system is 8.01, according to the highest international standards.

tech 26 | Methodology

This program offers the best educational material, prepared with professionals in mind:



Study Material

All teaching material is produced by the specialists who teach the course, specifically for the course, so that the teaching content is highly specific and precise.

These contents are then applied to the audiovisual format, to create the TECH online working method. All this, with the latest techniques that offer high quality pieces in each and every one of the materials that are made available to the student.



Surgical Techniques and Procedures on Video

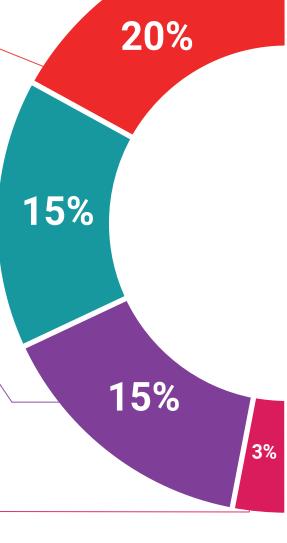
TECH introduces students to the latest techniques, the latest educational advances and to the forefront of current medical techniques. All of this in direct contact with students and explained in detail so as to aid their assimilation and understanding. And best of all, you can watch the videos as many times as you like.



Interactive Summaries

The TECH team presents the contents attractively and dynamically in multimedia lessons that include audio, videos, images, diagrams, and concept maps in order to reinforce knowledge.

This exclusive educational system for presenting multimedia content was awarded by Microsoft as a "European Success Story".





Additional Reading

Recent articles, consensus documents and international guidelines, among others. In TECH's virtual library, students will have access to everything they need to complete their course.

Expert-Led Case Studies and Case Analysis

Effective learning ought to be contextual. Therefore, TECH presents real cases in which the expert will guide students, focusing on and solving the different situations: a clear and direct way to achieve the highest degree of understanding.



Testing & Retesting

We periodically evaluate and re-evaluate students' knowledge throughout the program, through assessment and self-assessment activities and exercises, so that they can see how they are achieving their goals.



Classes

There is scientific evidence on the usefulness of learning by observing experts.

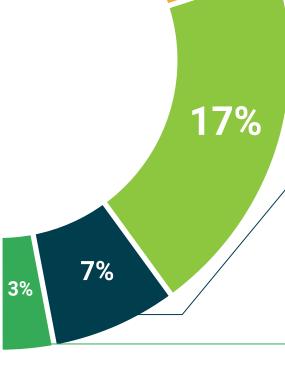
The system known as Learning from an Expert strengthens knowledge and memory, and generates confidence in future difficult decisions.



Quick Action Guides

TECH offers the most relevant contents of the course in the form of worksheets or quick action guides. A synthetic, practical, and effective way to help students progress in their learning.









tech 30 | Certificate

This **Postgraduate Certificate in Liver and Duodenopancreatic Trauma** contains the most complete and up-to-date scientific program on the market.

After the student has passed the assessments, they will receive their corresponding **Postgraduate Certificate** issued by **TECH Technological University** via tracked delivery*.

The certificate issued by **TECH Technological University** will reflect the qualification obtained in the Postgraduate Certificate, and meets the requirements commonly demanded by labor exchanges, competitive examinations and professional career evaluation committees.

Title: Postgraduate Certificate in Liver and Duodenopancreatic Trauma
Official N° of Hours: 150 h.



TECH is a Private Institution of Higher Education recognized by the Ministry of Public Education as of June 28, 2018.

June 17, 2020

health confidence people
education information tutors
guarantee accreditation teaching
institutions technology learning



Postgraduate Certificate Liver and Duodenopancreatic Trauma

- » Modality: online
- » Duration: 6 weeks
- » Certificate: TECH Technological University
- » Dedication: 16h/week
- » Schedule: at your own pace
- » Exams: online

