



Postgraduate Certificate

Leg Ultrasound in Rehabilitation Medicine

» Modality: online

» Duration: 6 weeks

» Certificate: TECH Global University

» Credits: 4 ECTS

» Schedule: at your own pace

» Exams: online

Website: www.techtitute.com/us/medicine/postgraduate-certificate/leg-ultrasound-rehabilitation-medicine

Index

> 06 Certificate

> > p. 30





tech 06 | Introduction

The use of ultrasound by rehabilitation physicians allows greater efficiency in many treatments, as well as to assess the evolution of the patient with objective data and increase the safety of invasive treatments in rehabilitation medicine.

This Postgraduate certificate is an excellent option for training in ultrasound, due to the quality of the material provided and the quality of the teaching team, made up of professors who are highly prestigious professionals with years of experience in both ultrasound and teaching. In addition, some of them have several high impact scientific publications, and are creators and members of the Board of Directors of the Spanish Society of Ultrasound in Physiotherapy (SEEFI).

The program is designed to provide training equivalent to 6 ECTS credits and 150 hours of study. All theoretical and practical knowledge is presented through high quality multimedia content, analysis of clinical cases prepared by experts, master classes and video techniques that allow the exchange of knowledge and experience, maintain and update the training level of its members, create protocols for action and disseminate the most important developments in the specialty. With online training, students can organize their time and pace of learning, adapting it to their schedules, in addition to being able to access the contents from any computer or mobile device.

This **Postgraduate certificate in Leg Ultrasound in Rehabilitation Medicine** contains the most complete and up to date scientific program on the market. The most important features of the program include:

- The development of practical cases presented by experts in leg ultrasound in rehabilitation medicine.
- The graphic, schematic, and eminently practical contents with which they are created provide scientific and practical information on the disciplines that are essential for professional.
- News on the role of the rehabilitation physician
- Practical exercises where self-assessment can be used to improve learning.
- Algorithm-based interactive learning system for decision-making in the situations that are presented to the student.
- Its special emphasis on evidence-based rehabilitative medicine and research methodologies in Leg Ultrasound in Rehabilitative Medicine.
- Theoretical lessons, questions to the expert, debate forums on controversial topics, and individual reflection assignments
- Content that is Accessible from any Fixed or Portable device with an Internet Connection



Introduction | 07 tech



In this Postgraduate certificate you will find the best didactic material, with real clinical cases. As it is 100% online, you can do it from anywhere with a mobile device with an internet connection"

It includes in its teaching staff professionals belonging to the field of leg ultrasound in rehabilitation medicine, who bring to this training the experience of their work, in addition to recognized specialists belonging to scientific societies of reference.

The multimedia content, developed with the latest educational technology, will provide the professional with situated and contextual learning, i.e., a simulated environment that will provide an immersive training program designed to train in real situations.

The design of this program is based on Problem-Based Learning, by means of which the rehabilitation physician must try to solve the different professional practice situations that arise throughout the course. For this purpose, the rehabilitation physician will be assisted by an innovative interactive video system developed by renowned experts in the field of Ultrasound in Rehabilitation Medicine with extensive teaching experience.

Increase your decision-making confidence by updating your knowledge through this Postgraduate Certificate

Take the opportunity to learn about the latest advances in leg ultrasound in rehabilitation medicine, and develop yourself in this exciting field







tech 10 | Objectives



General Objectives

- Learn to locate the different anatomical structures of the region.
- Identify pathologies for a correct treatment of ultrasound-guided rehabilitation medicine.
- Define the limits of ultrasound
- Learning the use of ultrasound in the context of the rehabilitation physician's competencies.



Update your knowledge through the program in Leg Ultrasound ir the program in Leg Ultrasound in Rehabilitation Medicine"







Specific Objectives

- Learn the ecoanatomy of the different structures of the leg in all its compartments.
- Identify the most common leg muscles and muscle injuries
- Describe the normal examination of the structures of the anterior face.
- Describe the normal examination of the lateral face structures.
- Describe the normal examination of the structures of the posterior face.
- Learn how to perform dynamic ultrasound-guided assessment tests.
- Describe less common pathologies that can affect the leg.







tech 14 | Course Management

Management



D. Santiago Nuño, Fernando

- Physiotherapist Osteopath, Podiatrist and Co-director of Clínica Nupofis
- Postgraduate certificate in Physiotherapy from the San Pablo CEU University.
- Postgraduate certificate in Podiatry from the San Pablo CEU University.
- Expert in Osteopathy CO by the School of Osteopathy of Madrid University of Alcalá
- Currently lecturer in Ultrasound courses for podiatrists and physiotherapists and in the Master of Advanced Ultrasound Sonoanatomy for physiotherapists at the European University of Madrid.
- Expert in Advanced Musculoskeletal Ultrasound Donostia-San Sebastián
- Specialist in Biomechanical Gait Exploration
- Master's Degree in Manual Therapy from the Complutense University of Madrid.
- Master's Degree in On-line Research in Podiatry by the Universidad Rey Juan Carlos
- Postgraduate in Echoguided Infiltrations by Avanfi
- International Course on Musculoskeletal Ultrasound by the Spanish Society of Ultrasound
- International Podiatric Surgical Specialist Course by the New York College of Podiatric Medicine
- Postgraduate Course in Medical and Surgical Podiatry of the foot by the Complutense University of Madrid.



Course Management | 15 tech

Professors

Casado Hernández, Israel

- Podiatrist Sonographer
- Master's Degree in Podiatric Research
- Expert in Podiatric foot surgery and medical foot care
- GP, Phd, MSc, BSc, PG Cert Vitalpie Clinic

García Expósito, Sebastián

- Advanced Technician in Diagnostic Imaging and Radiation Therapy
- Expert in musculoskeletal ultrasonography
- Professor of Ultrasound
- Armstrong International Clinic

Moreno, Cristina Elvira

- Physiotherapist
- Expert in Dry needling and MSK ultrasound.
- Pilates Floor Pilates and Hypopressive Abdominal Gymnastics Teacher
- Clínica Nupofis, Madrid

Nieri, Martín

- Advanced Technician in Diagnostic Imaging and Radiation Therapy
- Expert in musculoskeletal ultrasonography
- Professor of Ultrasound

tech 16 | Course Management

Pérez Calonge, Juan José

- Podiatrist Sonographer
- Master's degree in health expertise
- Expert in Medical-Surgical Podiatry of the Foot
- PhDs, MSc, BSc, PG Cert Clinica Gayarre

Sánchez Marcos, Julia

• Physiotherapist, Osteopath and Expert in sonoanatomy of the locomotor system Clínica Nupofis Madrid

Santiago Nuño, José Ángel

- Physiotherapy, Osteopathy and Nutrition
- Expert in Musculoskeletal Ultrasonography
- Nupofis Clinic Madrid

Teijeiro, Javier

- Physiotherapy and Osteopathy
- Professor Musculoskeletal Ultrasound
- SEEFI SEECO
- Service Director in Ultrasound Assistance Teleradiology SL







Our teaching team will provide you with all their knowledge so that you are up to date with the most up-to-date information on the subject"





tech 20 | Structure and Content

Module 1. Lower Limb Ultrasound: Leg

- 1.1. Normal Sonoanatomy of the Leg
 - 1.1.1. Exploration of Structures of the Anterior Face
 - 1.1.2. Exploration of Lateral Face Structures
 - 1.1.3. Exploration of Posterior Face Structures
- 1.2. Leg Pathology
 - 1.2.1. Most Common Leg Pathology
 - 1.2.1.1. Periostitis TibiaL
 - 1.2.1.2. Tennis Leg
- 1.3. Dynamic Leg Tests
 - 1.3.1. Myofascial Glide Test of the Gemellus Soleus
 - 1.3.2. First Finger Long Flexor Activation Test



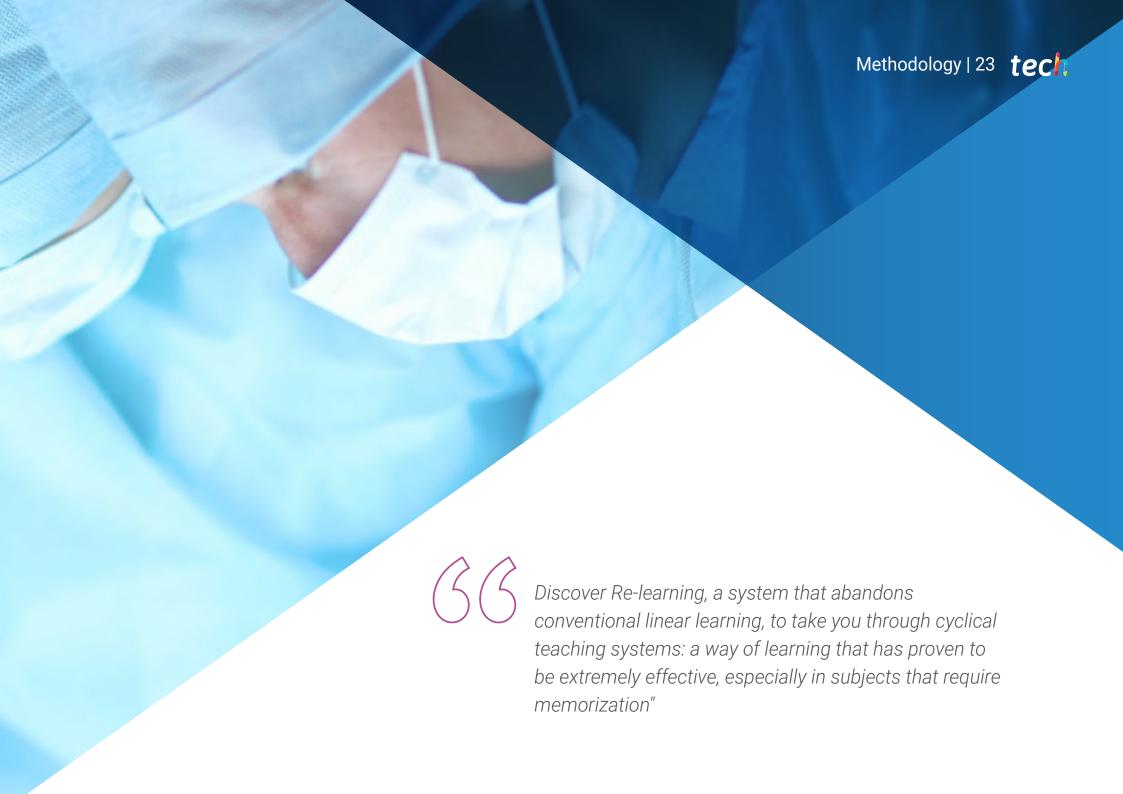






A unique, key, and decisive experience to boost your professional development"





tech 24 | Methodology

At TECH we use the Case Method

In a given situation, what would you do? Throughout the program, you will be presented with multiple simulated clinical cases based on real patients, where you will have to investigate, establish hypotheses and, finally, resolve the situation. There is an abundance of scientific evidence on the effectiveness of the method. Specialists learn better, faster, and more sustainably over time.

With TECH you can experience a way of learning that is shaking the foundations of traditional universities around the world



According to Dr. Gérvas, the clinical case is the annotated presentation of a patient, or group of patients, which becomes a "case", an example or model that illustrates some peculiar clinical component, either because of its teaching potential or because of its uniqueness or rarity. It is essential that the case is based on current professional life, trying to recreate the real conditions in professional medical practice.



Did you know that this method was developed in 1912 at Harvard for law students? The case method consisted of presenting students with real-life, complex situations for them to make decisions and justify their decisions on how to solve them. In 1924, Harvard adopted it as a standard teaching method

The effectiveness of the method is justified by four fundamental achievements:

- Students who follow this method not only grasp concepts, but also develop their mental capacity by evaluating real situations and applying their knowledge.
- 2. The learning process has a clear focus on practical skills that allow the student to better integrate into the real world.
- 3. Ideas and concepts are understood more efficiently, given that the example situations are based on real-life.
- 4. Students like to feel that the effort they put into their studies is worthwhile. This then translates into a greater interest in learning and more time dedicated to working on the course.





Re-learning Methodology

At TECH we enhance the Harvard case method with the best 100% online teaching methodology available: Re-learning.

Our University is the first in the world to combine the study of clinical cases with a 100% online learning system based on repetition, combining a minimum of 8 different elements in each lesson, which represent a real revolution with respect to simply studying and analyzing cases.

The Doctor will learn through real cases and by solving complex situations in simulated learning environments.

These simulations are developed using state-of-the-art software to facilitate immersive learning



Methodology | 27 tech

At the forefront of world teaching, the Re-learning method has managed to improve the overall satisfaction levels of professionals who complete their studies, with respect to the quality indicators of the best Spanish-speaking online university (Columbia University).

With this methodology we have trained more than 250,000 Doctors with unprecedented success, in all clinical specialties regardless of the surgical load. All this in a highly demanding environment, where the students have a strong socio-economic profile and an average age of 43.5 years.

Re-learning will allow you to learn with less effort and better performance, involving you more in your specialization, developing a critical mindset, defending arguments, and contrasting opinions: a direct equation to success

In our program, learning is not a linear process, but rather a spiral (we learn, unlearn, forget, and re-learn). Therefore, we combine each of these elements concentrically.

The overall score obtained by our learning system is 8.01, according to the highest international standards.

tech 28 | Methodology

In this program you will have access to the best educational material, prepared with you in mind:



Study Material

All teaching material is produced by the specialists who teach the course, specifically for the course, so that the teaching content is really specific and precise.

This content is then adapted in an audiovisual format that will create our way of working online, with the latest techniques that allow us to offer you high quality in all of the material that we provide you with.



Latest Techniques and Procedures on Video

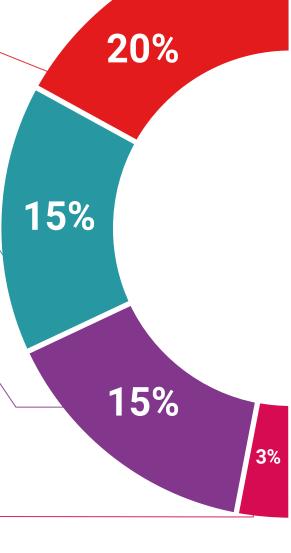
We introduce you to the latest techniques, to the latest educational advances, to the forefront of current medical techniques. All this, in first person, with the maximum rigor, explained and detailed for your assimilation and understanding. And best of all, you can watch them as many times as you want.



Interactive Summaries

We present the contents attractively and dynamically in multimedia lessons that include audio, videos, images, diagrams, and concept maps in order to reinforce knowledge.

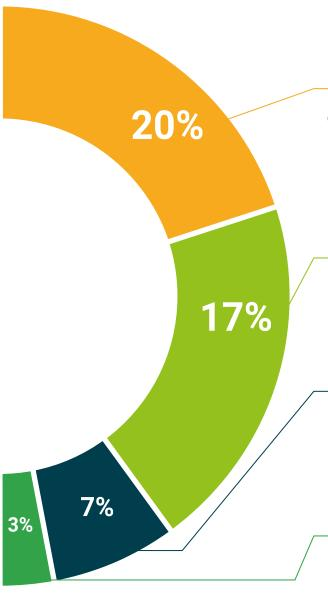
This unique multimedia content presentation training system was awarded by Microsoft as a "European Success Story".





Additional Reading

Recent articles, consensus documents, international guides. in our virtual library you will have access to everything you need to complete your training.



Expert-led case studies and case analysis

Effective learning ought to be contextual. Therefore, we will present you with real case developments in which the expert will guide you through the development of attention and the resolution of different situations: a clear and direct way to achieve the highest degree of understanding.



Testing & Retesting

We periodically evaluate and re-evaluate your knowledge throughout the program, through assessment and self-assessment activities and exercises: so that you can see how you are achieving your goals.



Classes

There is scientific evidence suggesting that observing third-party experts can be useful.





Quick Action Guides

We offer you the most relevant contents of the course in the form of worksheets or quick action guides. A synthetic, practical, and effective way to help you progress in your learning.







tech 32 | Certificate

This program will allow you to obtain your **Postgraduate Certificate in Leg Ultrasound in Rehabilitation Medicine** endorsed by **TECH Global University**, the world's largest online university.

TECH Global University is an official European University publicly recognized by the Government of Andorra (*official bulletin*). Andorra is part of the European Higher Education Area (EHEA) since 2003. The EHEA is an initiative promoted by the European Union that aims to organize the international training framework and harmonize the higher education systems of the member countries of this space. The project promotes common values, the implementation of collaborative tools and strengthening its quality assurance mechanisms to enhance collaboration and mobility among students, researchers and academics.

This **TECH Global University** title is a European program of continuing education and professional updating that guarantees the acquisition of competencies in its area of knowledge, providing a high curricular value to the student who completes the program.

Title: Postgraduate Certificate in Leg Ultrasound in Rehabilitation Medicine

Modality: online

Duration: 6 weeks

Accreditation: 4 ECTS



Mr./Ms. _____, with identification document _____ has successfully passed and obtained the title of:

Postgraduate Certificate in Leg Ultrasound in Rehabilitation Medicine

This is a program of 120 hours of duration equivalent to 4 ECTS, with a start date of dd/mm/yyyy and an end date of dd/mm/yyyy.

TECH Global University is a university officially recognized by the Government of Andorra on the 31st of January of 2024, which belongs to the European Higher Education Area (EHEA).

In Andorra la Vella, on the 28th of February of 2024



^{*}Apostille Convention. In the event that the student wishes to have their paper diploma issued with an apostille, TECH Global University will make the necessary arrangements to obtain it, at an additional cost.

tech global university

Postgraduate Certificate Leg Ultrasound in Rehabilitation Medicine

- » Modality: online
- » Duration: 6 weeks
- » Certificate: TECH Global University
- » Credits: 4 ECTS
- » Schedule: at your own pace
- » Exams: online

