



### Postgraduate Certificate

### Glomerular and Systemic Diseases

» Modality: online

» Duration: 6 weeks

» Certificate: TECH Technological University

» Dedication: 16h/week

» Schedule: at your own pace

» Exams: online

Website: www.techtitute.com/in/medicine/postgraduate-certificate/glomerular-systemic-diseases

# Index

> 06 Certificate

> > p. 28





### tech 06 | Introduction

Over time, significant advances have been made in the understanding and management of Glomerular and Systemic Diseases. In this line, the development of diagnostic techniques has allowed a more accurate assessment of these pathologies, optimizing the identification of the underlying causes and enabling the application of a more specific and effective treatment. In addition, advanced inhibitor drugs have emerged that have contributed to improve the results in patients with these conditions. Therefore, it is essential for physicians to be aware of all these advanced methods in order to position themselves at the forefront of Nephrology.

Following this premise, this educational institution has developed this program, which allows the student to delve into the latest scientific evidence on the approach to Glomerular and Glomerular Diseases. During 6 weeks of intensive study, you will delve into recent methods of diagnosis of Membranous Nephropathy or advanced treatments for ANCA Vasculitis. Likewise, you will delve into the up to date procedures for the management of Hemolytic Uremic Syndrome.

Thanks to the fact that this Postgraduate Certificate is taught in a 100% online format, the student will enjoy the freedom of being able to access the content of the program at any time and place, just with an electronic device with internet connection. In addition, didactic materials will be available in formats such as interactive summaries, specialized readings or explanatory videos. In this way, you will enjoy a study adapted to your educational preferences.

This **Postgraduate Certificate in Glomerular and Systemic Diseases** contains the most complete and up-to-date scientific program on the market. The most important features include:

- Develop of practical cases presented by specialists in Nephrology and Internal medicine
- The graphic, schematic, and practical contents with which they are created, provide scientific and practical information on the disciplines that are essential for professional practice
- Practical exercises where the self-assessment process can be carried out to improve learning
- Its special emphasis on innovative methodologies
- Theoretical lessons, questions to the expert, debate forums on controversial topics, and individual reflection assignments
- Content that is accessible from any fixed or portable device with an Internet connection



Complete your update on the management of Glomerular and Systemic Diseases from experts in the field"



If you have a digital device with internet connection, you will be able to access this 100% online program whenever and wherever you want"

The program's teaching staff includes professionals from the field who contribute their work experience to this educational program, as well as renowned specialists from leading societies and prestigious universities.

The multimedia content, developed with the latest educational technology, will provide the professional with situated and contextual learning, i.e., a simulated environment that will provide immersive education programmed to learn in real situations.

This program is designed around Problem-Based Learning, whereby the professional must try to solve the different professional practice situations that arise during the academic year For this purpose, the students will be assisted by an innovative interactive video system created by renowned and experienced experts.

Identify, throughout this program, the revolutionary techniques to combat IgA Nephropathy.

Study through first class multimedia formats and choose those that best suit your study preferences.





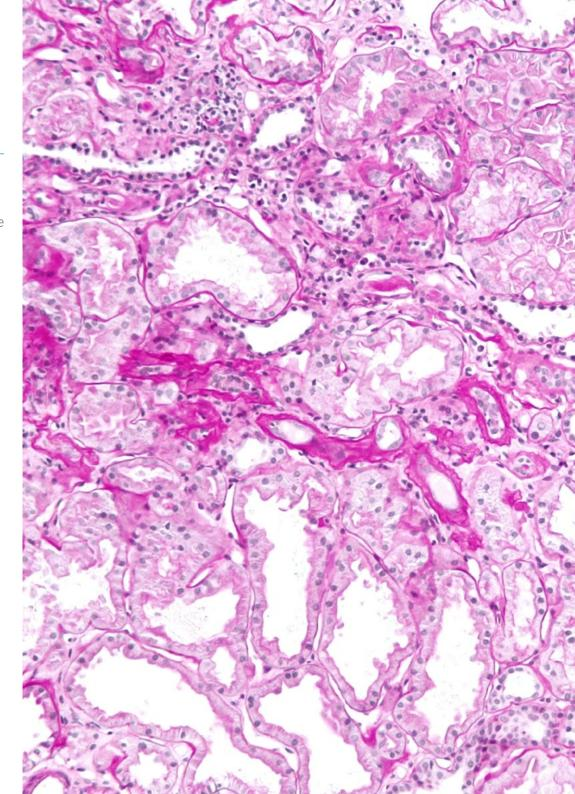


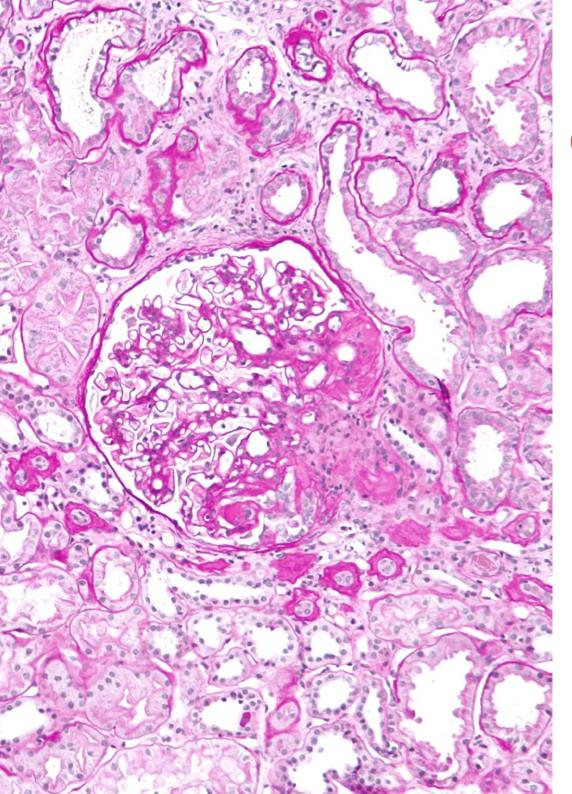
### tech 10 | Objectives



### **General Objectives**

- Care for patients with chronic kidney disease and its most frequent complications
- Care for patients with acute renal failure and its complications, as well as to understand the objective of initiating renal replacement therapy, its indications and management
- Have an overview of Nephrology as a specialty with its different branches of knowledge and a global approach to the patient
- Understand and learn the branches that are emerging within the specialty such as diagnostic and interventional nephrology, onconephrology, or cardionephrology





### Objectives | 11 tech



### **Specific Objectives**

- Have an in-depth knowledge of the main glomerular diseases, their treatment and management
- Know in depth how systemic diseases affect the kidney
- Understand how monoclonal component producing diseases affect the kidney
- Understand hemolytic uremic syndrome, its differential diagnosis and treatment according to the etiology



Position yourself at the forefront of Nephrology through the Postgraduate Certificate in Glomerular and Systemic Diseases"






### tech 14 | Course Management

#### Management



#### Dr. Ribas Closa, Andrés

- Nephrologist at the Sant Jordi Clinic in Sant Andreu
- Nephrology Del Mar Hospital, Barcelona
- Expert in Clinical Ultrasound at the Francisco de Vitoria University
- Master's Degree in Infectious Diseases and Antimicrobial Treatment from the CEU Cardenal Herrera University
- Degree in Medicine from the Autonomous University of Barcelona



#### Dr. Galcerán, Josep María

- Head of Nephrology Service at Fundació Althaia in Manresa
- Head of Nephrology Service at the Hospital de Palamós
- Professor of Nephrology at the International University of Catalonia
- Former President of the Catalan Societies of Nephrology and Arterial Hypertension
- Specialization in Nephrology by the Hospital de Bellvitge
- Postgraduate degree in Basic Nephrology from the University of Minnesota
- Degree in Medicine and Surgery from the University of Barcelona
- Member of the Spanish Society of Nephrology and Arterial Hypertension







### tech 18 | Structure and Content

#### Module 1. Glomerular Diseases and Systemic Diseases

- 1.1. Idiopathic Nephrotic Syndrome in Adults
  - 1.1.1. Definition and Classification
  - 1.1.2. Minimal change disease. Etiology, Diagnosis and Treatment
  - 1.1.3. Focal and segmental glomerulosclerosis. Etiology, Diagnosis and Treatment
- 1.2. Membranous Nephropathy
  - 1.2.1. Etiology, Definition and Classification
  - 1.2.2. New developments in diagnosis. New serological markers
  - 1.2.3. Treatment. Current clinical trials
  - 1.2.4. New molecules in treatment
- 1.3. ANCA vasculitis
  - 1.3.1. Classification of ANCA vasculitides and diagnosis. Urine soluble CD163
  - 1.3.2. Diagnosis of ANCA vasculitis
  - 1.3.3. New developments in the treatment of ANCA vasculitis. Avacopan
  - .3.4. Plasmapheresis. PEXIVAS study
- 1.4. IgA Nephropathy
  - 1.4.1. Diagnosis
  - 1.4.2. Treatment. KDIGO Guidelines
  - 1.4.3. New developments in treatment. Nefecon
- 1.5. Lupus and Kidney
  - 1.5.1. Lupus nephritis. Indications for renal biopsy
  - .5.2. Complement pathway in lupus nephritis
  - 1.5.3. Treatment in lupus nephritis
- 1.6. Kidney and Monoclonal Gammopathies
  - 1.6.1. Monoclonal Gammopathies of uncertain significance
  - 1.6.2. Monoclonal Gammopathies of Renal Significance
  - 1.6.3. Enf. Waldestrom and hyperviscosity sde
- 1.7. Myeloma kidney
  - 1.7.1. Diagnosis and indications for renal biopsy
  - 1.7.2. Renal Replacement Therapy
  - 1.7.3. Elimination of light chains by depuration techniques
  - 1.7.4. Prognosis of Disease





### Structure and Content | 19 tech

- 1.8. Hemolytic Uremic Syndrome
  - 1.8.1. Differential Diagnosis
  - 1.8.2. Usefulness of plasmapheresis in HUS/PTT
  - 1.8.3. Eculizumab. Indications
- 1.9. Renal amyloidosis
  - 1.9.1. Types of amyloidosis
  - 1.9.2. Etiopathogenesis and Histology
  - 1.9.3. Diagnosis
  - 1.9.4. Treatment. IL-6 Inhibitors
- 1.10. Recurrence of Glomerular Diseases in Post Kidney Transplantation
  - 1.10.1. Focal and segmental glomerulosclerosis
  - 1.10.2. IgA Nephropathy



With this Postgraduate Certificate, you will identify the different types of Renal Amyloidosis and the latest advances regarding its treatment"





### tech 22 | Methodology

#### At TECH we use the Case Method

What should a professional do in a given situation? Throughout the program, students will face multiple simulated clinical cases, based on real patients, in which they will have to do research, establish hypotheses, and ultimately resolve the situation. There is an abundance of scientific evidence on the effectiveness of the method. Specialists learn better, faster, and more sustainably over time.

With TECH you will experience a way of learning that is shaking the foundations of traditional universities around the world.



According to Dr. Gérvas, the clinical case is the annotated presentation of a patient, or group of patients, which becomes a "case", an example or model that illustrates some peculiar clinical component, either because of its teaching power or because of its uniqueness or rarity. It is essential that the case is based on current professional life, trying to recreate the real conditions in the physician's professional practice.



Did you know that this method was developed in 1912, at Harvard, for law students? The case method consisted of presenting students with real-life, complex situations for them to make decisions and justify their decisions on how to solve them. In 1924, Harvard adopted it as a standard teaching method"

#### The effectiveness of the method is justified by four fundamental achievements:

- Students who follow this method not only achieve the assimilation of concepts, but also a development of their mental capacity, through exercises that evaluate real situations and the application of knowledge.
- 2. Learning is solidly translated into practical skills that allow the student to better integrate into the real world.
- 3. Ideas and concepts are understood more efficiently, given that the example situations are based on real-life.
- 4. Students like to feel that the effort they put into their studies is worthwhile. This then translates into a greater interest in learning and more time dedicated to working on the course.





### Relearning Methodology

At TECH we enhance the case method with the best 100% online teaching methodology available: Relearning.

This university is the first in the world to combine the study of clinical cases with a 100% online learning system based on repetition, combining a minimum of 8 different elements in each lesson, a real revolution with respect to the mere study and analysis of cases.

Professionals will learn through real cases and by resolving complex situations in simulated learning environments. These simulations are developed using state-of-the-art software to facilitate immersive learning.



### Methodology | 25 tech

At the forefront of world teaching, the Relearning method has managed to improve the overall satisfaction levels of professionals who complete their studies, with respect to the quality indicators of the best online university (Columbia University).

With this methodology, more than 250,000 physicians have been trained with unprecedented success in all clinical specialties regardless of surgical load. Our pedagogical methodology is developed in a highly competitive environment, with a university student body with a strong socioeconomic profile and an average age of 43.5 years old.

Relearning will allow you to learn with less effort and better performance, involving you more in your specialization, developing a critical mindset, defending arguments, and contrasting opinions: a direct equation to success.

In our program, learning is not a linear process, but rather a spiral (learn, unlearn, forget, and re-learn). Therefore, we combine each of these elements concentrically.

The overall score obtained by TECH's learning system is 8.01, according to the highest international standards.

### tech 26 | Methodology

This program offers the best educational material, prepared with professionals in mind:



#### **Study Material**

All teaching material is produced by the specialists who teach the course, specifically for the course, so that the teaching content is highly specific and precise.

These contents are then applied to the audiovisual format, to create the TECH online working method. All this, with the latest techniques that offer high quality pieces in each and every one of the materials that are made available to the student.



#### **Surgical Techniques and Procedures on Video**

TECH introduces students to the latest techniques, the latest educational advances and to the forefront of current medical techniques. All of this in direct contact with students and explained in detail so as to aid their assimilation and understanding. And best of all, you can watch the videos as many times as you like.



#### **Interactive Summaries**

The TECH team presents the contents attractively and dynamically in multimedia lessons that include audio, videos, images, diagrams, and concept maps in order to reinforce knowledge.

This exclusive educational system for presenting multimedia content was awarded by Microsoft as a "European Success Story".





#### **Additional Reading**

Recent articles, consensus documents and international guidelines, among others. In TECH's virtual library, students will have access to everything they need to complete their course.

### **Expert-Led Case Studies and Case Analysis**

Effective learning ought to be contextual. Therefore, TECH presents real cases in which the expert will guide students, focusing on and solving the different situations: a clear and direct way to achieve the highest degree of understanding.



#### **Testing & Retesting**

We periodically evaluate and re-evaluate students' knowledge throughout the program, through assessment and self-assessment activities and exercises, so that they can see how they are achieving their goals.



#### Classes

There is scientific evidence on the usefulness of learning by observing experts.

The system known as Learning from an Expert strengthens knowledge and memory, and generates confidence in future difficult decisions.



#### **Quick Action Guides**

TECH offers the most relevant contents of the course in the form of worksheets or quick action guides. A synthetic, practical, and effective way to help students progress in their learning.









### tech 30 | Certificate

This **Postgraduate Certificate in Glomerular and Systemic Diseases** contains the most complete and up-to-date scientific on the market.

After the student has passed the assessments, they will receive their corresponding **Postgraduate Certificate** issued by **TECH Technological University** via tracked delivery\*.

The certificate issued by **TECH Technological University** will reflect the qualification obtained in the Postgraduate, and meets the requirements commonly demanded by labor exchanges, competitive examinations, and professional career evaluation committees.

Title: Postgraduate Certificate in Glomerular and Systemic Diseases

Official No of Hours: 150 h.



<sup>\*</sup>Apostille Convention. In the event that the student wishes to have their paper certificate issued with an apostille, TECH EDUCATION will make the necessary arrangements to obtain it, at an additional cost.

health confidence people education information tutors guarantee accreditation teaching institutions technology learning



## Postgraduate Certificate

Glomerular and Systemic Diseases

- » Modality: online
- » Duration: 6 weeks
- » Certificate: TECH Technological University
- » Dedication: 16h/week
- » Schedule: at your own pace
- » Exams: online

