



Postgraduate Certificate

Genetics, Precision Medicine And COPD

» Modality: online

» Duration: 6 weeks

» Certificate: TECH Technological University

» Dedication: 16h/week

» Schedule: at your own pace

» Exams: online

Website: www.techtitute.com/us/medicine/postgraduate-certificate/genetics-precision-medicine-copd

Index

 $\begin{array}{c|c} 01 & 02 \\ \hline & & \text{Objectives} \\ \hline & & & \\ \hline & & \\ \hline & & & \\ \hline & &$

06 Certificate

p. 30



tech 06 | Introduction

Precision Medicine refers to an adjustment in traditional medicine, focusing on the individual characteristics of each patient and not on the globality of the disease they suffer from. This is especially important at the time of establishing a successful treatment to improve a person's condition, since with this methodology other determining factors such as genetic characteristics, biomarkers and other phenotypic characteristics that distinguish each patient can be evaluated.

In this sense, genes play a fundamental role, since it is here that the totality of a person's genetic information is stored, determining his or her physical, psychological and intellectual characteristics. Decoding the genome has allowed health professionals and researchers to know which genes predispose a person to certain pathologies. Being a carrier of some of these changes can become a risk factor, however, thanks to decoding, the professional will be able to recommend the necessary preventive measures to avoid these risks.

COPD is understood as a complex disease, which has several non-linear factors that can interact together. On the other hand, some approaches indicate that it is heterogeneous, since these factors are not present in all patients or in the same patient all the time.

Based on the above, this Postgraduate Certificate in Genetics, Precision Medicine and COPD has been designed to study in depth the genetic links of this disease with a special emphasis on alpha-1 antitrypsin deficiency, describing the phenotypes and personalized treatments that are focused on changing health habits. All this will be achieved by having a teaching staff and their training in this particular area of medicine, accompanying the student at all times and making available their extensive work experience.

A 100% online program that allows the student to take it comfortably, wherever and whenever he/she wants. All you need is a device with internet access to take your career one step further. A modality according to the current times with all the guarantees to position the doctor in a highly demanded sector.

This **Postgraduate Certificate in Genetics, Precision Medicine And and COPD** contains the most complete and up-to-date scientific program on the market. The most important features include:

- The development of case studies presented by experts in Genetics, Precision Medicine And and COPD
- The graphic, schematic, and practical contents with which they are created, provide scientific and practical information on the disciplines that are essential for professional practice
- Practical exercises where to perform the self-assessment process to improve the learning process
- Its special emphasis on innovative methodologies
- Theoretical lessons, questions to the expert, debate forums on controversial topics, and individual reflection assignments
- Content that is accessible from any fixed or portable device with an Internet connection



This course provides an opportunity for students to learn about the genetic basis of COPD and possible patient-focused treatments"



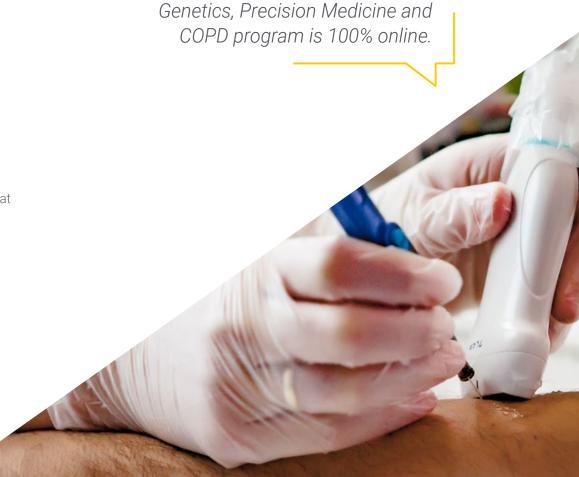
Excellent professionals in the field of Genetics, Precision Medicine and COPD accompany students to study in depth the biological basis of COPD.

When and where you want, this

The program's teaching staff includes professionals from the sector who contribute their work experience to this training program, as well as renowned specialists from leading societies and prestigious universities.

The multimedia content, developed with the latest educational technology, will provide the professional with situated and contextual learning, i.e., a simulated environment that will provide immersive training programmed to train in real situations.

This program is designed around Problem-Based Learning, whereby the professional must try to solve the different professional practice situations that arise during the academic year. For this purpose, the professional will be assisted by an innovative interactive video system created by renowned and experienced experts.







tech 10 | Objectives



General Objectives

- Provide in-depth knowledge on the genetic linkage of respiratory diseases
- Interpret and generate knowledge with the information provided by primary and secondary sources in the area of Genetics
- Improve evaluation for prognosis and prevention of respiratory diseases.
- Understand the precision treatment of pulmonary pathology in the daily practice of medicine
- Acquire a solid knowledge of the different pulmonary pathologies and their genetic basis





Specific Objectives

- In-depth understanding of the genetic and perinatal links of COPD
- Studying genetic links and smoking in more depth
- Delving into hereditary COPD due to alpha-1 antitrypsin deficiency
- Know the state of the art of COPD management oriented to treatable features
- Exploring genetic linkage to physical training outcomes in COPD



Take advantage of the opportunity and take the step to get up to date on the latest developments in ultrasound imaging"







International Guest Director

Dr. George Chaux is a medical professional with a strong background in Interventional Pulmonology, Lung Transplantation and Critical Care. With many years of experience in the healthcare industry, he has worked tirelessly to improve the quality of life of his patients through a multidisciplinary and specialized approach. In addition, his deep knowledge in the field of healthcare management and medical care has positioned him as a reference in his area, always at the forefront of the latest innovations in Pulmonary Medicine.

Throughout his career, he has worked in prestigious institutions, such as Cedars-Sinai Medical Center, where he has accumulated vast experience in the management of critical and complex cases. He has also been Medical Director at Providence St. John's Health Center, where he has led the development of Interventional Pulmonology and General Pulmonary Consulting services, applying advanced techniques that have made a significant difference in the care of his patients. In fact, his focus on excellence and innovation has allowed him to implement procedures that have optimized clinical outcomes in every intervention.

Internationally, Dr. George Chaux has been widely recognized for his contributions to Pulmonary Medicine. In this regard, he has been invited as a speaker at several global conferences on Lung Transplantation and Respiratory Diseases, having received numerous awards for his work in medical research and clinical practice.

Likewise, he has led research in the field of Genomic Precision Pulmonology and Big Data, exploring how these emerging technologies can revolutionize the diagnosis and treatment of Lung Diseases. Likewise, it is worth mentioning that he has published several articles in specialized journals, consolidating his position as a reference in the application of cutting-edge technologies in Respiratory Medicine.



Dr. Chaux, George

- Medical Director at Providence St. John's Health Center, California, United States
- Medical Director of the Interventional Pulmonology Program at Cedars-SinaiMedical Center
- Medical Director of the Lung Transplant Program at Cedars-Sinai Medical Center
- Medical Director of the Lung Transplantation Program at UC San Diego Health Medical Center
- Doctor of Medicine from Boston University
- B.S. in Biochemistry from Bowdoin University



Management




Dr. Puente Maestu, Luis

- Professor of Pneumology, Department of Medicine, Universidad Complutense de Madrid
- Chief of the Pneumology Department of the Hospital Generaluniversitario Gregorio Marañón
- Degree in Medicine from the Complutense University of Madrid
- Specialist in Pneumology, Complutense University of Madrid
- Doctor Cum Laude in Medicine from the Complutense University of Madrid
- Master's Degree in Design and Statistics in Health Sciences from the Autonomous University of Barcelona
- University Master's Degree in Senior Management of Health Services and Business Management of the University of Alcala



Dr. De Miguel Díez, Javier

- Section Chief and Resident Tutor in the Pneumology Department of the Hospital General Universitario Gregorio Marañón
- PhD in Medicine and Surgery from the Autonomous University of Madrid
- Master's Degree in Healthcare Management
- University Master's Degree in Smoking
- Master's Degree in Advances in Diagnosis and Treatment of Airway Disease
- Postgraduate master's degree in Advances in Diagnosis and Treatment of Sleep Disorders
- Master's Degree in Advances in Diagnosis and Treatment of Diffuse Interstitial Lung Diseases
- Master in Pulmonary Hypertension and Master in Thrombotic Pathology



Course Management | 17 tech

Professors

Dr. Calle Rubio, Myriam

- Head of Section at the Hospital Clínico San Carlos
- Care Management Techniques for Clinical Units at the Hospital Clínico San Carlos
- Specialization in Bronchiectasis at the University of Alcalá de Henares
- Master's Degree in Clinical Unit Management at the University of Murcia
- Doctor in the Official Postgraduate Program in Medicine of the Complutense University of Madrid

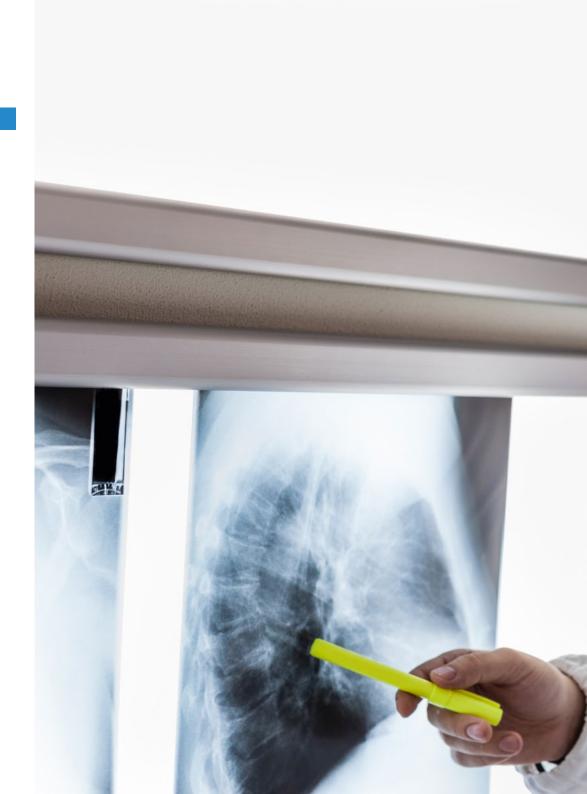





tech 20 | Structure and Content

Module 1. Genetics, Precision Medicine and COPD

- 1.1. Genetic Links of COPD
- 1.2. Genetics of Alpha1 Deficiency
 - 1.2.1. Antitrypsin
- 1.3. Epidemiology of Alpha 1 Antitrypsin Deficiency
- 1.4. Management of Alpha 1 Antitrypsin Deficiency
 - 1.4.1. Treatment Genetic Counseling
- 1.5. COPD and Low Birth Weight
 - 1.5.1. COPD Trajectories
- 1.6. Genetics of Smoking
- 1.7. COPD Phenotypes
 - 1.7.1. Bio markers
- 1.8. Personalized Medicine:
 - 1.8.1. Phenotype-Oriented Treatment
- 1.9. Sarcopenia
 - 1.9.1. Exercise Intolerance
 - 1.9.2. Physical Inactivity
 - 1.9.3. Sedentary Behavior
- 1.10. Association of Polymorphisms in ACTN3 Genes
 - 1.10.1. ECA and PPARGC1A with the Effectiveness of Physical Training

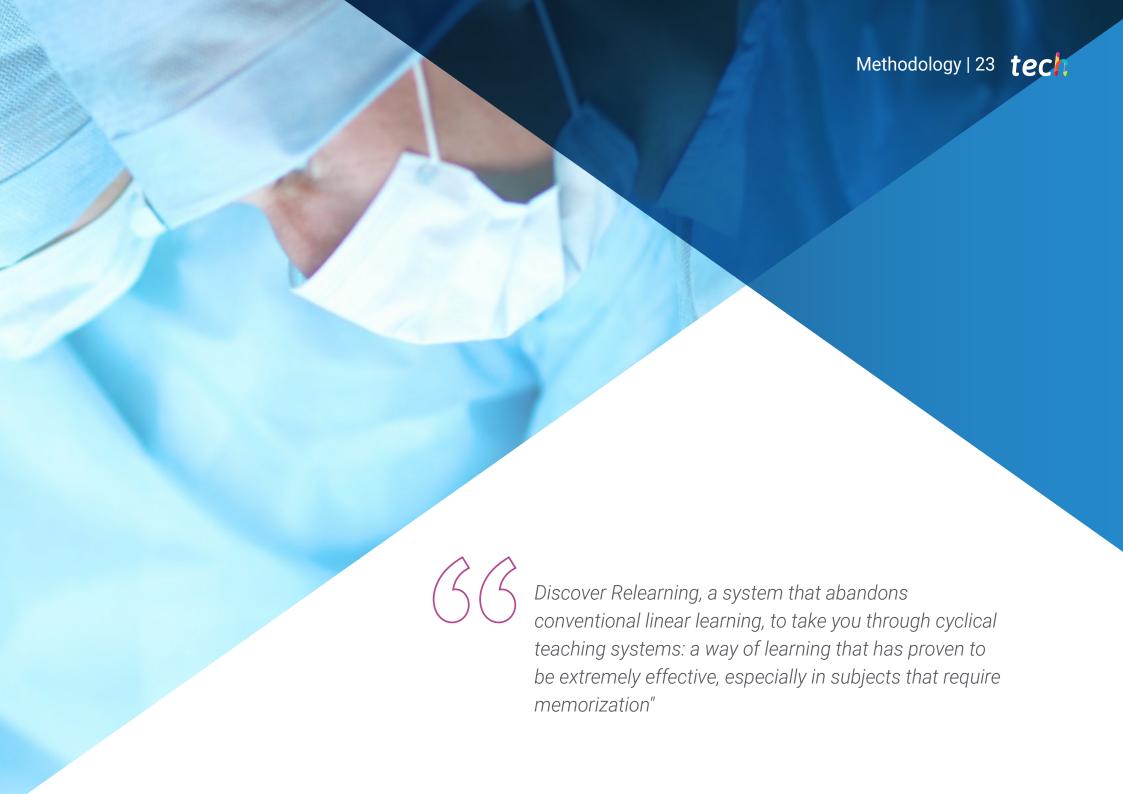






A complete program that covers all the professional requirements students need to advance their careers in the area of Genetics and Precision Medicine"





tech 24 | Methodology

At TECH we use the Case Method

What should a professional do in a given situation? Throughout the program, students will face multiple simulated clinical cases, based on real patients, in which they will have to do research, establish hypotheses, and ultimately resolve the situation. There is an abundance of scientific evidence on the effectiveness of the method. Specialists learn better, faster, and more sustainably over time.

With TECH you will experience a way of learning that is shaking the foundations of traditional universities around the world.



According to Dr. Gérvas, the clinical case is the annotated presentation of a patient, or group of patients, which becomes a "case", an example or model that illustrates some peculiar clinical component, either because of its teaching power or because of its uniqueness or rarity. It is essential that the case is based on current professional life, trying to recreate the real conditions in the physician's professional practice.



Did you know that this method was developed in 1912, at Harvard, for law students? The case method consisted of presenting students with real-life, complex situations for them to make decisions and justify their decisions on how to solve them. In 1924, Harvard adopted it as a standard teaching method"

The effectiveness of the method is justified by four fundamental achievements:

- Students who follow this method not only achieve the assimilation of concepts, but also a development of their mental capacity, through exercises that evaluate real situations and the application of knowledge.
- 2. Learning is solidly translated into practical skills that allow the student to better integrate into the real world.
- 3. Ideas and concepts are understood more efficiently, given that the example situations are based on real-life.
- 4. Students like to feel that the effort they put into their studies is worthwhile. This then translates into a greater interest in learning and more time dedicated to working on the course.





Relearning Methodology

At TECH we enhance the Harvard case method with the best 100% online teaching methodology available: Relearning.

This university is the first in the world to combine the study of clinical cases with a 100% online learning system based on repetition, combining a minimum of 8 different elements in each lesson, a real revolution with respect to the mere study and analysis of cases.

Professionals will learn through real cases and by resolving complex situations in simulated learning environments. These simulations are developed using state-of-the-art software to facilitate immersive learning.



Methodology | 27 tech

At the forefront of world teaching, the Relearning method has managed to improve the overall satisfaction levels of professionals who complete their studies, with respect to the quality indicators of the best online university (Columbia University).

With this methodology, more than 250,000 physicians have been trained with unprecedented success in all clinical specialties regardless of surgical load. Our pedagogical methodology is developed in a highly competitive environment, with a university student body with a strong socioeconomic profile and an average age of 43.5 years old.

Relearning will allow you to learn with less effort and better performance, involving you more in your specialization, developing a critical mindset, defending arguments, and contrasting opinions: a direct equation to success.

In our program, learning is not a linear process, but rather a spiral (learn, unlearn, forget, and re-learn). Therefore, we combine each of these elements concentrically.

The overall score obtained by TECH's learning system is 8.01, according to the highest international standards.

tech 28 | Methodology

This program offers the best educational material, prepared with professionals in mind:



Study Material

All teaching material is produced by the specialists who teach the course, specifically for the course, so that the teaching content is highly specific and precise.

These contents are then applied to the audiovisual format, to create the TECH online working method. All this, with the latest techniques that offer high-quality pieces in each and every one of the materials that are made available to the student.



Surgical Techniques and Procedures on Video

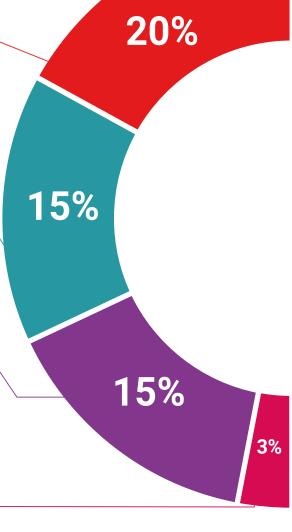
TECH introduces students to the latest techniques, the latest educational advances and to the forefront of current medical techniques. All of this in direct contact with students and explained in detail so as to aid their assimilation and understanding. And best of all, you can watch the videos as many times as you like.



Interactive Summaries

The TECH team presents the contents attractively and dynamically in multimedia lessons that include audio, videos, images, diagrams, and concept maps in order to reinforce knowledge.

This exclusive educational system for presenting multimedia content was awarded by Microsoft as a "European Success Story".





Additional Reading

Recent articles, consensus documents and international guidelines, among others. In TECH's virtual library, students will have access to everything they need to complete their course.

Expert-Led Case Studies and Case Analysis

Effective learning ought to be contextual. Therefore, TECH presents real cases in which the expert will guide students, focusing on and solving the different situations: a clear and direct way to achieve the highest degree of understanding.



Testing & Retesting

We periodically evaluate and re-evaluate students' knowledge throughout the program, through assessment and self-assessment activities and exercises: so that they can see how they are achieving their goals.



Classes

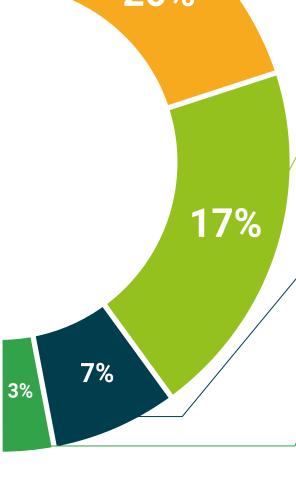
There is scientific evidence on the usefulness of learning by observing experts: The system termed Learning from an Expert strengthens knowledge and recall capacity, and generates confidence in the face of difficult decisions in the future.



Quick Action Guides

TECH offers the most relevant contents of the course in the form of worksheets or quick action guides. A synthetic, practical, and effective way to help students progress in their learning.









tech 32 | Certificate

This **Postgraduate Certificate** in **Genetics, Precision Medicine And COPD** contains the most complete and up-to-date scientific program on the market.

After the student has passed the assessments, they will receive their corresponding **Postgraduate Certificate** issued by **TECH Technological University** via tracked delivery*.

The diploma issued by **TECH Technological University** will reflect the qualification obtained in the **Postgraduate Certificate** and meets the requirements commonly demanded by job markets, competitive examinations and professional career evaluation committees.

Title: Postgraduate Certificate in Genetics, Precision Medicine and COPD Official N° of Hours: 150 h.



^{*}Apostille Convention. In the event that the student wishes to have their paper diploma issued with an apostille, TECH EDUCATION will make the necessary arrangements to obtain it, at an additional cost.

technological university



Postgraduate Certificate Genetics, Precision Medicine And COPD

- » Modality: online
- » Duration: 6 weeks
- » Certificate: TECH Technological University
- » Dedication: 16h/week
- » Schedule: at your own pace
- » Exams: online

