



### Postgraduate Certificate

Fundamentals of Hyperbaric Oxygenation Treatment (HBOT)

» Modality: online

» Duration: 6 weeks

» Certificate: TECH Global University

» Credits: 6 ECTS

» Schedule: at your own pace

» Exams: online

Website: www.techtitute.com/us/medicine/postgraduate-certificate/fundamentals-hyperbaric-oxygenation-treatment -hbot

# Index

> 06 Certificate

> > p. 28



### tech 06 | Introduction

The fundamentals of HBOT are presented in a practical, accessible and simple way to facilitate the study of the healthcare professional and to enable him/her to perform daily activities. The physical laws of Henry, Dalton, and Boyle and Mariotte are explained and reviewed again in order to incorporate the concept of volumetric and solumetric effect.

The mathematical model of Krogh is also presented, which allows to know the oxygen perfusion radius effect at different treatment pressures.

The different types of hypoxia are detailed so that the student can understand the hypoxic bases of the different pathologies and recognize the therapeutic applications of hyperoxia. The incorporation of the physiological concept of dilute hyperoxia in plasma and interstitial fluids is the basis of hyperbaric oxygenation treatment.

In addition, a detailed knowledge of the fundamentals will provide insight into the limitations and applications of the different types of treatment pressure (high pressure, medium pressure and micropressure).

It should be noted that the onset of the concept of hyperoxia is what generates and triggers the entire cascade of therapeutic effects described in this program. Likewise, it should be taken into account that without the incorporation of this element, the initial basis of hyperbaric oxygenation, its indications, contraindications and adverse events cannot be recognized.

This **Postgraduate Certificate in Fundamentals of Hyperbaric Oxygenation Treatment (HBOT)** contains the most complete and up-to-date Scientific program on the market. Its most notable features are:

- Development of practical cases presented by experts in Hyperbaric Medicine.
- The graphic, schematic, and practical contents with which they are created, provide scientific and practical information on the disciplines that are essential for professional practice.
- Developments in Hyperbaric Medicine.
- Practical exercises where the self-assessment process can be carried out to improve learning
- Special emphasis on innovative methodologies in Hyperbaric Medicine.
- Theoretical lessons, questions to the expert, debate forums on controversial topics, and individual reflection assignments
- Content that is accessible from any fixed or portable device with an internet connection



Take advantage of the opportunity that this training gives you and improve your job skills with this Postgraduate Certificate in Fundamentals of Hyperbaric Oxygenation Treatment".



This Postgraduate Certificate is the best investment you can make when selecting a refresher program, for two reasons: in addition to updating your knowledge in Hyperbaric Oxygenation Treatment Fundamentals (HBOT), you will obtain a diploma from TECH Global University".

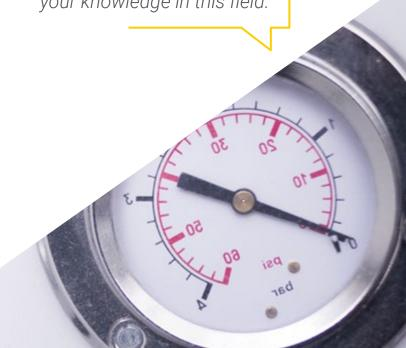
It includes in its teaching staff professionals belonging to the field of Hyperbaric Medicine, who pour into this training the experience of their work, in addition to recognized specialists from reference societies and prestigious universities.

The multimedia content, developed with the latest educational technology, will provide the professional with situated and contextual learning, i.e., a simulated environment that will provide immersive education programmed to learn in real situations.

This program is designed around Problem-Based Learning, whereby the specialist must try to solve the different professional practice situations that arise throughout the program. For this purpose, the professional will be assisted by an innovative interactive video system created by renowned and experienced experts in Fundamentals of Hyperbaric Oxygenation Treatment (HBOT).

This program comes with the best educational material, providing you with a contextual approach that will facilitate your learning.

This 100% online Postgraduate Certificate will allow you to balance your studies with your professional work while increasing your knowledge in this field.







### tech 10 | Objectives



### **General Objectives**

- Promote the usefulness of hyperbaric oxygenation treatment in different medical specialties.
- Enable health professionals on the foundations, mechanisms of action, indications, contraindications and applications of hyperbaric oxygen.
- Study the degree of evidence published and the recommendations and indications of the different scientific societies related to Hyperbaric Medicine.
- Recognize the potential applications of hyperbaric oxigen in different clinical cases and the benefits that can be achieved with the treatment, as well as performing the indication and detection of the contraindications.



Take the step to get up to date on the latest developments in Fundamentals of Hyperbaric Oxygenation Treatment (HBOT)"





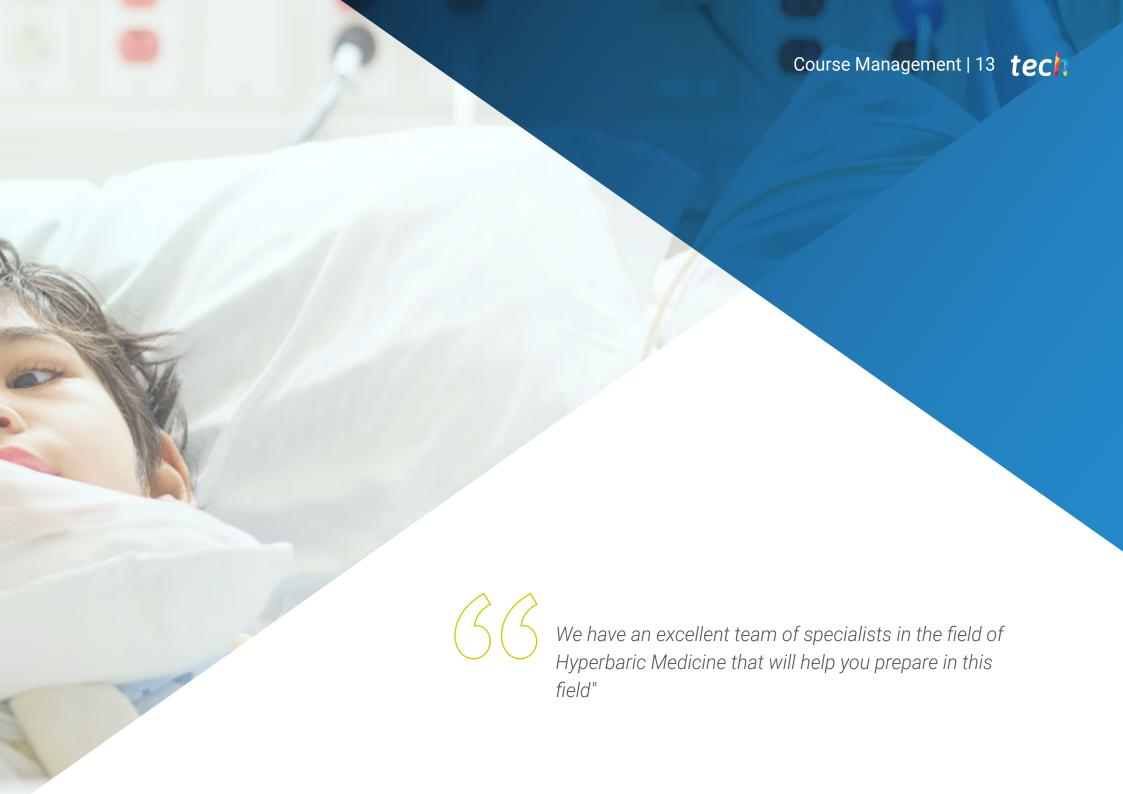
### Objectives | 11 tech



### **Specific Objectives**

- Study the fundamentals of Hyperbaric Oxygenation Treatment (HBOT) and the mechanisms to achieve hyperoxia.
- Present the physical laws involved and Krogh's mathematical model that supports the effect of treatment at different pressures.
- Describe the differences between the volumetric and solumetric effect of HBOT and its limitations in the treatment of different diseases
- Present the types of hypoxia described and the scenarios of hypoxia-related disorders in different pathologies.





#### **International Guest Director**

Dr. Peter Lindholm is an eminence in Hyperbaric Medicine and the approach to Respiratory Disorders. His research has been focused on the Pathophysiology of Lung Diving, exploring topics such as Hypoxia and loss of consciousness.

Specifically, this expert has analyzed in depth the effects of the medical condition known as Lungsqueeze, frequent in divers. Among his most important contributions in this area is a detailed review of how glossopharyngeal breathing can extend lung capacity beyond normal limits. In addition, he described the first case series linking glossopharyngeal insufflation with cerebral gas embolism.

At the same time, he has been a pioneer in proposing the term Tracheal Squeeze as an alternative to pulmonary edema in divers who bleed after deep dives. On the other hand, the specialist has shown that exercise and fasting before diving increase the risk of loss of consciousness, similar to hyperventilation. In this way, he has developed an innovative method to use Magnetic Resonance Imaging in the diagnosis of Pulmonary Embolism. In the same way, he has delved into new techniques for measuring hyperbaric oxygen therapy.

Dr. Lindholm also serves as Director of the Endowed Gurneee Chair of Diving and Hyperbaric Medicine Research in the Department of Emergency Medicine at the University of California, San Diego, United States. Likewise, this renowned expert spent several years at Karolinska University Hospital. In that institution he worked as Director of Thoracic Radiology. He also has vast experience in diagnosis by means of clinical imaging based on radiation, and has even given lectures on the subject at the prestigious Karolinska Institute in Sweden. He is also a regular speaker at international conferences and has numerous scientific publications.



### Dr. Lindholm, Peter

- Chair of Hyperpathic Medicine and Diving at the University of California, San Diego, United States
- Director of Thoracic Radiology at the Karolinska University Hospital
- Professor of Physiology and Pharmacology at Karolinska Institute in Sweden
- Reviewer for international scientific journals such as American Journal of Physiology and JAMA
- Medical Residency in Radiology at the Karolinska University Hospital
- Doctor of Science and Physiology, Karolinska Institute, Sweden



### tech 14 | Course Management

#### Address




### Dr. Cannellotto, Mariana

- Specialist in Hyperbaric Medicine
- Medical Director from BioBarica Hyperbaric Systems
- · Clinical Physician at C.E.S.SRL
- President of Argentina Association of Hyperbaric Medicine and Research
- President of Ihmera



### Ms. Jordá Vargas, Liliana

- Clinical Biochemistry and Microbiology Expert
- Scientific Director from BioBarica Hyperbaric Systems
- Microbiologist at CRAI Norte
- Bacteriologist at Vélez Sarsfield Hospital
- Scientific Director of AAMHEI and AEMHEI
- Degree in Biochemistry from the National University of Córdoba
- Biochemistry and Clinical Microbiology, University Institute CEMIC



### Course Management | 15 tech

#### **Professors**

#### Dr. Verdini, Fabrizio

- Clinical Doctor at BioBarica Hyperbaric Systems
- Director of Health Programs at Camp La Llanada
- General Practitioner at Doctor Armando Mata Sanchez Hospital
- Doctor of Medicine from the University of Carabobo
- Master's Degree in Hyperbaric Medicine from the CEU Cardenal Herrera University.
- Master's Degree of Business Administration healthcare, Polytechnic University of Puerto Rico

#### Dr. Ramallo, Rubén Leonardo

- Attending Physician Specialist in Medical Clinic at the General Hospital of Acute Diseases.
- Physician in Hyperbaric Medicine. Biobarica Hyperbaric Systems
- Medical Surgeon School of Medical Sciences, National University of

of Córdoba, Argentina

- Specialist in Internal Medicine. Residency in Internal Medicine, Córdoba Hospital
- Master's Degree in Psychoimmunoneuroendocrinology. Favaloro University
- Director of the AAMHEI Medical Clinic Commission

### Dr. Emilia Fraga, Pilar María

- Director of the Scientific and Clinical Research Division at Biobarica
- Food evaluator at the National Food Institute
- Professor of Anatomy and Physiology at ADEF
- Degree in Biochemistry from Arturo Jauretche National University





### tech 18 | Structure and Content

### Module 1. Principles of Hyperbaric Oxygenation Treatment (HBOT)

- 1.1 Physiological Bases of HBOT
- 1.2 Dalton, Henry, Boyle and Mariotte Physical Laws
- 1.3 Physical and Mathematical Bases of the Diffusion of Oxygen within Tissue in the Different Treatment Pressures. Krogh Model
- 1.4 Physiology of Oxygen
- 1.5 Physiology of Respiration
- 1.6 Volumetric and Solumetric Effect
- 1.7 Hypoxia: Types of Hypoxia
- 1.8 Hyperoxia and Treatment Pressure
- 1.9 Hyperoxia Effective in Wound Healing
- 1.10 Bases of the Intermittent Hyperoxia Model



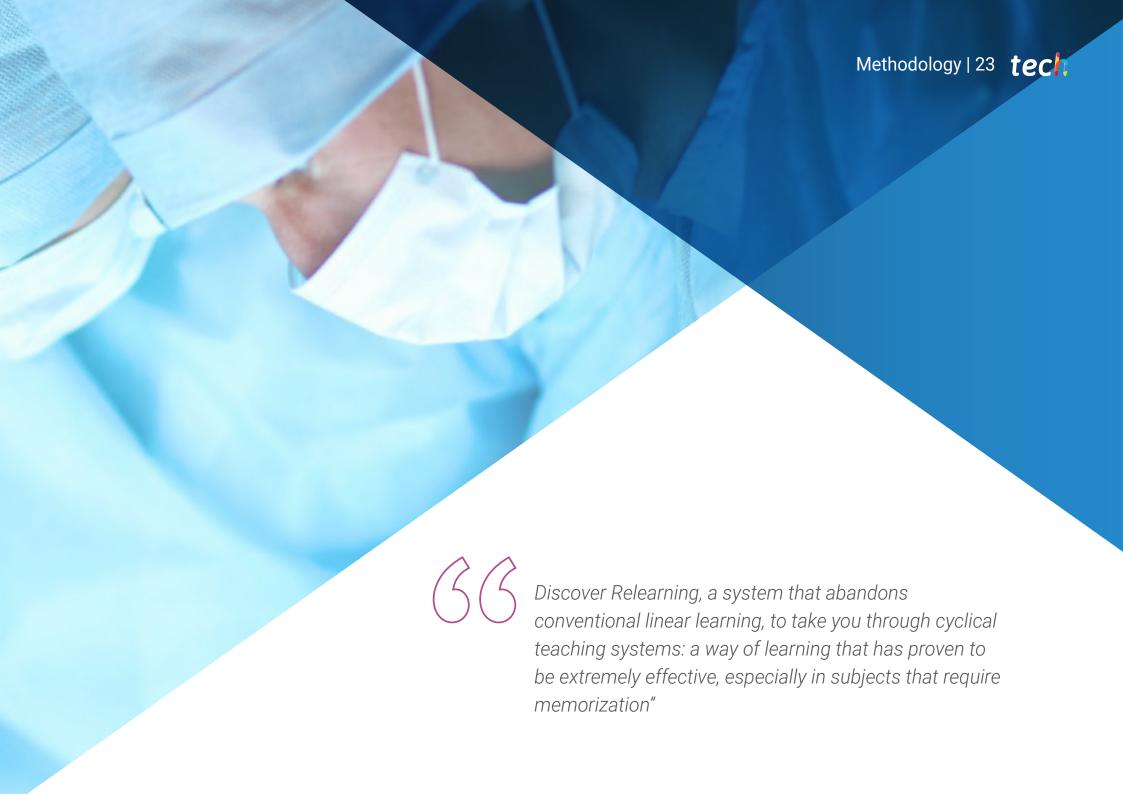






This program will allow you to advance in your career comfortably"





### tech 24 | Methodology

### At TECH, we use the Case Method

What should a professional do in a given situation? Throughout the program, students will face multiple simulated clinical cases, based on real patients, in which they will have to do research, establish hypotheses, and ultimately resolve the situation. There is an abundance of scientific evidence on the effectiveness of the method. Specialists learn better, faster, and more sustainable over time.

With TECH you will experience a way of learning that is shaking the foundations of traditional universities around the world.



According to Dr. Gérvas, the clinical case is the annotated presentation of a patient, or group of patients, which becomes a "case", an example or model that illustrates some peculiar clinical component, either because of its teaching power or because of its uniqueness or rarity. It is essential that the case is based on current professional life, trying to recreate the real conditions in the physician's professional practice.



Did you know that this method was developed in 1912, at Harvard, for law students? The case method consisted of presenting students with real-life, complex situations for them to make decisions and justify their decisions on how to solve them. In 1924, Harvard adopted it as a standard teaching method.

#### The effectiveness of the method is justified by four fundamental achievements:

- Students who follow this method not only achieve the assimilation of concepts, but also a development of their mental capacity, through exercises that assess real situations and the application of knowledge.
- 2 Learning is solidly translated into practical skills that allow the student to better integrate into the real world.
- 3 Ideas and concepts are understood more efficiently, given that the example situations are based on real-life.
- 4 Students like to feel that the effort they put into their studies is worthwhile. This then translates into a greater interest in learning and more time dedicated to working on the course.





### Relearning Methodology

TECH effectively combines the Case Study methodology with a 100% online learning system based on repetition, which combines 8 different teaching elements in each lesson.

We enhance the Case Study with the best 100% online teaching method: Relearning.

Professionals will learn through real cases and by resolving complex situations in simulated learning environments. These simulations are developed using state-of-theart software to facilitate immersive learning.



### Methodology | 27 tech

At the forefront of world teaching, the Relearning method has managed to improve the overall satisfaction levels of professionals who complete their studies, with respect to the quality indicators of the best online university (Columbia University).

With this methodology, more than 250,000 physicians have been prepared with unprecedented success in all clinical specialties regardless of surgical load. Our educational methodology is developed in a highly competitive environment, with a university student body with a strong socioeconomic profile and an average age of 43.5 years old.

Relearning will allow you to learn with less effort and better performance, involving you more in your specialization, developing a critical mindset, defending arguments, and contrasting opinions: a direct equation to success.

In our program, learning is not a linear process, but rather a spiral (learn, unlearn, forget, and re-learn). Therefore, we combine each of these elements concentrically.

The overall score obtained by TECH's learning system is 8.01, according to the highest international standards.

### tech 28 | Methodology

This program offers the best educational material, prepared with professionals in mind:



#### **Study Material**

All teaching material is produced by the specialists who teach the course, specifically for the course, so that the teaching content is highly specific and precise.

These contents are then adapted in audiovisual format, to create the TECH online working method. All this, with the latest techniques that offer high-quality pieces in each and every one of the materials that are made available to the student.



#### **Surgical Techniques and Procedures on Video**

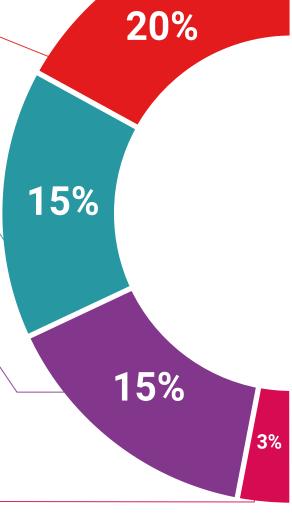
TECH introduces students to the latest techniques, the latest educational advances and to the forefront of current medical techniques. All of this in direct contact with students and explained in detail so as to aid their assimilation and understanding. And best of all, you can watch the videos as many times as you like.



#### **Interactive Summaries**

The TECH team presents the contents attractively and dynamically in multimedia lessons that include audio, videos, images, diagrams, and concept maps in order to reinforce knowledge.

This exclusive educational system for presenting multimedia content was awarded by Microsoft as a "European Success Story".





#### **Additional Reading**

Recent articles, consensus documents and international guidelines, among others. In TECH's virtual library, students will have access to everything they need to complete their course.

### **Expert-Led Case Studies and Case Analysis**

Effective learning ought to be contextual. Therefore, TECH presents real cases in which the expert will guide students, focusing on and solving the different situations: a clear and direct way to achieve the highest degree of understanding.



#### **Testing & Retesting**

We periodically assess and re-assess students' knowledge throughout the program, through assessment and self-assessment activities and exercises, so that they can see how they are achieving their goals.



#### Classes

There is scientific evidence on the usefulness of learning by observing experts.

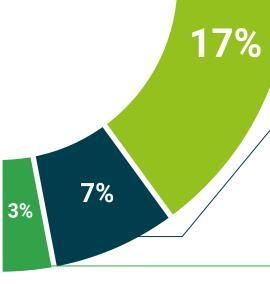
The system known as Learning from an Expert strengthens knowledge and memory, and generates confidence in future difficult decisions.



#### **Quick Action Guides**

TECH offers the most relevant contents of the course in the form of worksheets or quick action guides. A synthetic, practical and effective way to help students progress in their learning.









### tech 32 | Certificate

This program will allow you to obtain your **Postgraduate Certificate in Fundamentals of Hyperbaric Oxygenation Treatment (HBOT)** endorsed by **TECH Global University**, the world's largest online university.

**TECH Global University** is an official European University publicly recognized by the Government of Andorra (*official bulletin*). Andorra is part of the European Higher Education Area (EHEA) since 2003. The EHEA is an initiative promoted by the European Union that aims to organize the international training framework and harmonize the higher education systems of the member countries of this space. The project promotes common values, the implementation of collaborative tools and strengthening its quality assurance mechanisms to enhance collaboration and mobility among students, researchers and academics.

This **TECH Global University** title is a European program of continuing education and professional updating that guarantees the acquisition of competencies in its area of knowledge, providing a high curricular value to the student who completes the program.

Title: Postgraduate Certificate in Fundamentals of Hyperbaric Oxygenation Treatment (HBOT)

Modality: online

Duration: 6 weeks

Accreditation: 6 ECTS



Mr./Ms. \_\_\_\_\_, with identification document \_\_\_\_\_ has successfully passed and obtained the title of:

#### Postgraduate Certificate in Fundamentals of Hyperbaric Oxygenation Treatment (HBOT)

This is a program of 180 hours of duration equivalent to 6 ECTS, with a start date of dd/mm/yyyy and an end date of dd/mm/yyyy.

TECH Global University is a university officially recognized by the Government of Andorra on the 31st of January of 2024, which belongs to the European Higher Education Area (EHEA).

In Andorra la Vella, on the 28th of February of 2024



salud configura personas
salud configura personas
educación información tutores
garantía acreditación enseñanza
instituciones tecnología aprendizaj
comunidad compromiso



## Postgraduate Certificate

Fundamentals of Hyperbaric Oxygenation Treatment (HBOT)

- » Modality: online
- » Duration: 6 weeks
- » Certificate: TECH Global University
- » Credits: 6 ECTS
- » Schedule: at your own pace
- » Exams: online

