



Postgraduate Certificate

Diagnosis and Treatment of Infections Caused by Bacteria

» Modality: online

» Duration: 6 weeks

» Certificate: TECH Technological University

» Dedication: 16h/week

» Schedule: at your own pace

» Exams: online

Website: www.techtitute.com/pk/medicine/postgraduate-certificate/diagnosis-treatment-infections-caused-bacteria

Index

 $\begin{array}{c|c}
\hline
01 & 02 \\
\hline
 & Dijectives \\
\hline
03 & 04 & 05 \\
\hline
 & Structure and Content & Methodology & Certificate \\
\hline
 & p. 12 & p. 16 & p. 24 \\
\hline
\end{array}$





tech 06 | Introduction

Infectious diseases remain the leading cause of mortality and disability (i.e. the loss of a productive life) in the world. In 2016, of the 56.4 million total deaths worldwide, 33% were due to infectious diseases, 30% to cardiovascular diseases and 10% as a result of cancer. The fight against disease can be separated into two categories: infectious diseases and chronic non-communicable diseases.

From the 17.3 million people who died from infection diseases in 2016, the most frequent causes of death were lower respiratory infections (3.7 million), malaria (2.2 million), tuberculosis (1.3 million), diarrhea (1.4 million), and HIV/AIDS infection (1.1 million). The most important factors to take into consideration regarding infectious diseases are demographics and human behavior, technological and industrial development, economic development and the variations in land use, intercontinental travelling and commerce, climate change, microbiotic adaptation and finally the disappearance or reduction of efficient public health measures.

These factors mean that it would be wrong to consider any part of the planet to be isolated enough from the rest, nor the appearance, reappearance or dissemination of imported or apparently eradicated infectious diseases in our environment to be impossible.

This century's complex international epidemiological situation, so far exemplified by the deliberate release of Bacillus anthracis spores as a bioweapon which causes pulmonary anthrax in victims when inhaled, the emergence of West Nile virus as a pathogen in the United States, the SARS epidemic, the zoonotic spread of monkeypox in the United States, the threat of pandemic influenza, the Ebola epidemic in Africa, the emergence of yellow fever cases in Angola, coupled with the re-emergence of Dengue and Cholera. The emergence of new arboviruses in locations like Chikungunya and more recently Zika in the Americas. Together with the mortality rate from other endemic infectious diseases, such as HIV/AIDS, leptospirosis, tuberculosis, community-acquired pneumonia and our increased resistance to antibiotics with the development of multidrug-resistant bacteria, all of which highlight the need for professionals with specialist expertise in order to raise the performance levels of all the personnel needed to face up to the challenges involved in controlling and dealing with biological, hospital and public health emergencies and provide a higher standard of health care the world over

This **Postgraduate Certificate in Diagnosis and Treatment of Infections Caused by Bacteria** contains the most complete and up-to-date scientific program on the market. The most important features include:

- The development of clinical cases presented by experts in Diagnosis and Treatment of Infections Caused by Bacteria
- The graphic, schematic, and practical contents with which they are created provide scientific and practical information on the disciplines that are essential for professional practice
- New developments in the Diagnosis and Treatment of Infections Caused by Bacteria
- Practical exercises where the self-assessment process can be carried out to improve learning
- An algorithm-based interactive learning system for decision-making in the clinical situations presented throughout the course
- Theoretical lessons, questions to the expert, debate forums on controversial topics, and individual reflection assignments
- Content that is accessible from any fixed or portable device with an Internet connection



Don't miss the opportunity to learn about advances in the treatment of infections and incorporate them into your daily medical practice"



This Postgraduate Certificate is the best investment you can make in the selection of a refresher program for two reasons: in addition to updating your knowledge in Diagnosis and Treatment of Infections Caused by Bacteria, you will obtain a degree from TECH Technological University"

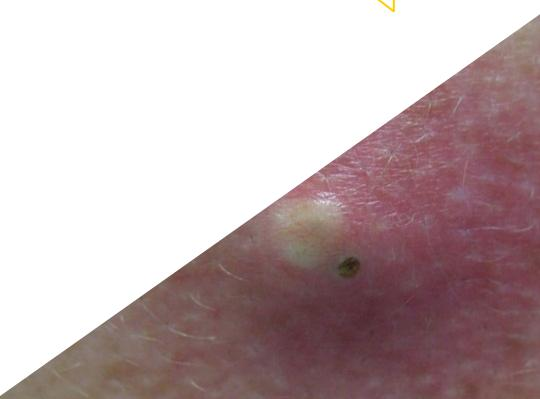
TECH's teaching staff is made up of prestigious, renowned professionals who have had a long career in health care, teaching and research, and have worked in many countries on several continents, gaining indispensable professional teaching experience that delivers essential content of the highest quality to this Postgraduate Certificate.

The methodological design of this Postgraduate Certificate, developed by a multidisciplinary team of e-learning experts, integrates the latest advances in educational technology for the creation of numerous multimedia educational tools that allow the professional, based primarily on the problem-solving method, to face the solution of real problems in their daily clinical practice, which will allow them to advance in the acquisition of knowledge and the development of skills that will positively impact their future professional work.

Each of the contents generated for this Postgraduate Certificate as well as the videos, self-evaluations, clinical cases and exams have been thoroughly reviewed, updated, and integrated by the professors and the team of experts that make up TECH's staff. This will facilitate the learning process with a step-by-step approach in order to achieve the program's teaching objectives.

This program from TECH Technological University is the best one available on viral infections.

Seize the moment and gain up-to-date knowledge on the management of coronavirus infections







tech 10 | Objectives



General objectives

- Update your knowledge and develop your skills in healthcare, teaching or research roles in the field of infectious diseases in order to provide care for individuals or groups
- Improve the medical attention and the overall health of patients with infectious diseases based on integral care, the application of the epidemiological clinical method and the correct use of antimicrobials in correspondence with the most up to date scientific evidence







Specific objectives

- Manage the fundamental concepts in Bacteriology
- Treat different types of bacterial skin infections
- Describe the clinical features of community-acquired pneumonia, its diagnosis, and treatment
- Know the clinical characteristics of tuberculosis, its diagnosis and treatment
- Point out the clinical characteristics of urinary tract and gynecologic infections in women, their diagnosis and treatment
- Learn, in depth, the structure and therapeutic uses of penicillins and beta-lactamase inhibitors



Improve your patient care by making the most of the knowledge offered by the Postgraduate Certificate in Diagnosis and Treatment of Infections Caused by Bacteria"







tech 14 | Structure and Content

Module 1. Bacterial Diseases and Antimicrobials

- 1.1. Principles of Bacteriology
 - 1.1.1. Fundamental Concepts in Bacteriology
 - 1.1.2. Main Gram-Positive Bacteria and their Diseases
 - 1.1.3. Main Gram-Negative Bacteria and their Diseases
- 1.2. Bacterial Skin Infections
 - 1.2.1. Folliculitis
 - 1.2.2. Furunculosis
 - 1.2.3. Anthrax
 - 1.2.4. Superficial Abscesses
 - 1.2.5. Erysipelas
- 1.3. Community-Acquired Pneumonia (CAP)
 - 1.3.1. Epidemiology
 - 1.3.2. Etiology
 - 1.3.3. Clinical Picture
 - 1.3.4. Diagnosis
 - 1.3.5. Prognosis Scales
 - 1.3.6. Treatment
- 1.4. TB
 - 1.4.1. Epidemiology
 - 1.4.2. Etiopathogenesis
 - 1.4.3. Clinical Manifestations
 - 1.4.4. Classification
 - 1.4.5. Diagnosis
 - 1.4.6. Treatment
- 1.5. Infections of Urinary Tract and Gynecologic Infections in Women
 - 1.5.1. Classification
 - 1.5.2. Etiology
 - 1.5.3. Clinical Picture
 - 1.5.4. Diagnosis
 - 1.5.5. Treatment



Structure and Content | 15 tech

- 1.6. Bacterial Meningitis
 - 1.6.1. Immunology of the Subarachnoid Space
 - 1.6.2. Etiology
 - 1.6.3. Clinical Picture and Complications
 - 1.6.4. Diagnosis
 - 1.6.5. Treatment
- 1.7. Osteoarticular Infections
 - 1.7.1. Septic Arthritis
 - 1.7.2. Osteomyelitis
 - 1.7.3. Infectious Myositis
- 1.8. Enteric and Intra-Abdominal Infections
 - 1.8.1. Acute Gastroenteritis
 - 1.8.2. Acute Enterocolitis
 - 1.8.3. Primary Peritonitis
 - 1.8.4. Secondary Peritonitis
- 19 Zoonotic
 - 1.9.1. Concept
 - 1.9.2. Epidemiology
 - 1.9.3. Main Zoonotic Diseases
 - 1.9.4. Leptospirosis
- 1.10. Antibacterial Agents
 - 1.10.1. General Concepts
 - 1.10.2. Classification
 - 1.10.3. Antimicrobial Mechanisms of Action
- 1.11. Betalactams: Penicillins and Betalactamase Inhibitors
 - 1.11.1. Structure of the Beta-Lactam Ring
 - 1.11.2. Penicillins: Classification, Mechanisms of Action, Antimicrobial Spectrum, Pharmacokinetics, Pharmacodynamics, Dosage and Presentation
 - 1.11.3. Beta-Lactamases: Types and Action on Beta-Lactam Antibiotics
 - 1.11.4. Main Beta-Lactamase Inhibitors
 - 1.11.5. Uses and Therapeutic Indicators
 - 1.11.6. Cephalosporins
 - 1.11.7. Monobactams
 - 1.11.8. Carbapenems

- 1.12. Aminoglycosides, Tetracyclines and Glycopeptides
 - 1.12.1. Aminoglycosides: Classification, Mechanisms of Action, Antimicrobial Spectrum, Pharmacokinetics, Pharmacodynamics, Dosage and Presentation
 - 1.12.2. Tetracyclines: Classification, Mechanisms of Action, Antimicrobial Spectrum, Pharmacokinetics, Pharmacodynamics, Dosage and Presentation
 - 1.12.3. Glycopeptides: Classification, Mechanisms of Action, Antimicrobial Spectrum, Pharmacokinetics, Pharmacodynamics, Dosage and Presentation
- 1.13. Lincosamides, Rifamycins, Antifolates
 - 1.13.1. Lincosamides: Classification, Mechanisms of Action, Antimicrobial Spectrum, Pharmacokinetics, Pharmacodynamics, Dosage and Presentation
 - 1.13.2. Rifamycins: Classification, Mechanisms of Action, Antimicrobial Spectrum, Pharmacokinetics, Pharmacodynamics, Dosage and Presentation
 - 1.13.3. Antifolates: Classification, Mechanisms of Action, Antimicrobial Spectrum, Pharmacokinetics, Pharmacodynamics, Dosage and Presentation
- 1.14. Ouinolones, Macrolides and Ketolides
 - 1.14.1. Quinolones: Classification, Mechanisms of Action, Antimicrobial Spectrum, Pharmacokinetics, Pharmacodynamics, Dosage and Presentation
 - 1.14.2. Macrolides: Classification, Mechanisms of Action, Antimicrobial Spectrum, Pharmacokinetics, Pharmacodynamics, Dosage and Presentation
 - 1.14.3. Ketolides: Classification, Mechanisms of Action, Antimicrobial Spectrum, Pharmacokinetics, Pharmacodynamics, Dosage and Presentation
- 1.15. New Antibiotics for Gram-Positive Infections (Lipopeptides and Oxazolidinones)
 - 1.15.1. Lipopeptides
 - 1.15.2. Oxazolidinones



A unique, key, and decisive training experience to boost your professional development"





tech 18 | Methodology

At TECH we use the Case Method

What should a professional do in any given situation? Throughout the program, students will face multiple simulated clinical cases, based on real patients, in which they will have to do research, establish hypotheses, and ultimately resolve the situation. There is an abundance of scientific evidence on the effectiveness of the method. Specialists learn better, faster, and more sustainably over time.

With TECH you will experience a way of learning that is shaking the foundations of traditional universities around the world



According to Dr. Gérvas, the clinical case is the annotated presentation of a patient, or group of patients, which becomes a "case", an example or model that illustrates some peculiar clinical component, either because of its teaching power or because of its uniqueness or rarity. It is essential that the case is based on current professional life, trying to recreate the real conditions in the physician's professional practice.



Did you know that this method was developed in 1912, at Harvard, for law students? The case method consisted of presenting students with real-life, complex situations for them to make decisions and justify their decisions on how to solve them. In 1924, Harvard adopted it as a standard teaching method"

The effectiveness of the method is justified by four fundamental achievements:

- Students who follow this method not only achieve the assimilation of concepts, but also a development of their mental capacity, through exercises that evaluate real situations and the application of knowledge.
- 2. Learning is solidly translated into practical skills that allow the student to better integrate into the real world.
- 3. Ideas and concepts are understood more efficiently, given that the example situations are based on real-life.
- 4. Students like to feel that the effort they put into their studies is worthwhile. This then translates into a greater interest in learning and more time dedicated to working on the course.





Relearning Methodology

At TECH we enhance the case method with the best 100% online teaching methodology available: Relearning.

This university is the first in the world to combine the study of clinical cases with a 100% online learning system based on repetition, combining a minimum of 8 different elements in each lesson, a real revolution with respect to the mere study and analysis of cases.

Professionals will learn through real cases and by resolving complex situations in simulated learning environments. These simulations are developed using state-of-the-art software to facilitate immersive learning



Methodology | 21 tech

At the forefront of world teaching, the Relearning method has managed to improve the overall satisfaction levels of professionals who complete their studies, with respect to the quality indicators of the best online university (Columbia University).

With this methodology, more than 250,000 physicians have been trained with unprecedented success in all clinical specialties regardless of surgical load. Our pedagogical methodology is developed in a highly competitive environment, with a university student body with a strong socioeconomic profile and an average age of 43.5 years old.

Relearning will allow you to learn with less effort and better performance, involving you more in your specialization, developing a critical mindset, defending arguments, and contrasting opinions: a direct equation to success

In our program, learning is not a linear process, but rather a spiral (learn, unlearn, forget, and re-learn). Therefore, we combine each of these elements concentrically.

The overall score obtained by TECH's learning system is 8.01, according to the highest international standards.

tech 22 | Methodology

This program offers the best educational material, prepared with professionals in mind:



Study Material

All teaching material is produced by the specialists who teach the course, specifically for the course, so that the teaching content is highly specific and precise.

These contents are then applied to the audiovisual format, to create the TECH online working method. All this, with the latest techniques that offer high quality pieces in each and every one of the materials that are made available to the student.



Surgical Techniques and Procedures on Video

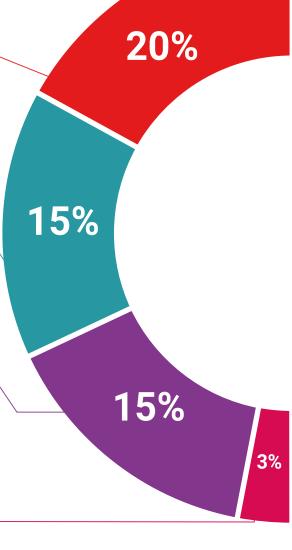
TECH introduces students to the latest techniques, the latest educational advances and to the forefront of current medical techniques. All of this in direct contact with students and explained in detail so as to aid their assimilation and understanding. And best of all, you can watch the videos as many times as you like.



Interactive Summaries

The TECH team presents the contents attractively and dynamically in multimedia lessons that include audio, videos, images, diagrams, and concept maps in order to reinforce knowledge.

This exclusive educational system for presenting multimedia content was awarded by Microsoft as a "European Success Story".





Additional Reading

Recent articles, consensus documents and international guidelines, among others. In TECH's virtual library, students will have access to everything they need to complete their course.

Expert-Led Case Studies and Case Analysis

Effective learning ought to be contextual. Therefore, TECH presents real cases in which the expert will guide students, focusing on and solving the different situations: a clear and direct way to achieve the highest degree of understanding.



Testing & Retesting

We periodically evaluate and re-evaluate students' knowledge throughout the program, through assessment and self-assessment activities and exercises, so that they can see how they are achieving their goals.



Classes

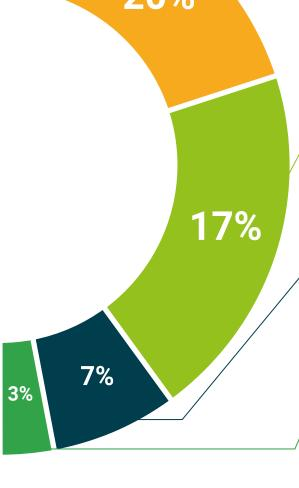
There is scientific evidence on the efficacy of learning by observing experts. The system known as Learning from an Expert strengthens knowledge and memory, and generates confidence in future difficult decisions.



Quick Action Guides

TECH offers the most relevant contents of the course in the form of worksheets or quick action guides. A synthetic, practical, and effective way to help students progress in their learning.









tech 26 | Certificate

This **Postgraduate Certificate in Diagnosis and Treatment of Infections Caused by Bacteria** contains the most complete and up-to-date scientific program on the market.

After the student has passed the assessments, they will receive their corresponding **Postgraduate Certificate** issued by **TECH Technological University** via tracked delivery*.

The certificate issued by **TECH Technological University** will reflect the qualification obtained in the Postgraduate Certificate, and meets the requirements commonly demanded by labor exchanges, competitive examinations, and professional career evaluation committees.

Title: Postgraduate Certificate in Diagnosis and Treatment of Infections Caused by Bacteria

Official No of hours: 125 h.



^{*}Apostille Convention. In the event that the student wishes to have their paper certificate issued with an apostille, TECH EDUCATION will make the necessary arrangements to obtain it, at an additional cost.



Postgraduate Certificate

Diagnosis and Treatment of Infections Caused by Bacteria

- » Modality: online
- » Duration: 6 weeks
- » Certificate: TECH Technological University
- » Dedication: 16h/week
- » Schedule: at your own pace
- » Exams: online

