Postgraduate Certificate Dermatological Pathology: Connected Tissue Diseases



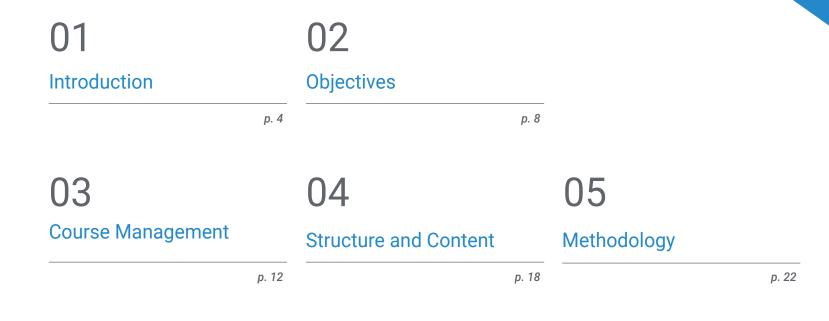


Postgraduate Certificate Dermatological Pathology: Connected Tissue Diseases

- » Modality: online
- » Duration: 6 weeks
- » Certificate: TECH Global University
- » Credits: **5 ECTS**
- » Schedule: at your own pace
- » Exams: online

Website: www.techtitute.com/us/medicine/postgraduate-certificate/dermatological-pathology-connected-tissue-diseases

Index



06

Certificate

p. 30

01 Introduction

Diagnostic and therapeutic innovations in the approach to dermatological pathology of connective tissue require specialists to gain new skills and reach quality requirements in their professional practice. It is essential for dermatology specialists to be able to respond adequately to this evolution of scientific and technological knowledge through appropriate up-to-date medical training in the most topical issues of current interest and of highest impact in this specialist field.

Improve your knowledge in connective tissue diseases through this program, where you will find the best teaching material with real clinical cases and high resolution images. Learn here about the latest advances in the specialty to be able to perform a quality medical practice"

tech 06 | Introduction

Connective tissue diseases constitute a heterogeneous group of systemic inflammatory diseases of autoimmune etiology including lupus erythematosus, scleroderma, dermatomyositis or mixed connective tissue disease, with variable symptoms and signs that may appear simultaneously or insidiously over the course of weeks or months.

In many cases, the affects on the skin can be incapacitating and markedly worsen the quality of life of patients.

The aim of this course is to help specialists gain up-to-date knowledge in the approach to the main connected tissue diseases which will, without a doubt, help them in making decisions that will improve the care and the prognosis off the patients.

Update your knowledge through the Postgraduate Certificate in Dermatological Pathology: Connective Tissue Diseases in a practical way, adapted to your needs"

This Postgraduate Certificate in Dermatological Pathology: Connected Tissue

Diseases contains the most complete and up-to-date scientific program on the market" The most important features of the course are:

- Clinical cases presented by experts in the different specialties. The graphic, schematic, and eminently practical contents with which they are created contain clinical information that is indispensable for professional practice
- Diagnostic and therapeutic innovations in the approach to connective tissue diseases
- It contains practical exercises where the self-evaluation process can be carried out to improve learning
- Algorithm-based interactive learning system for decision-making in the presented clinical situations
- Special emphasis on test-based medicine and research methodologies in dermatology
- All of this will be complemented by theoretical lessons, questions to the expert, debate forums on controversial topics, and individual reflection assignments
- Content that is accessible from any fixed or portable device with an Internet connection

Introduction | 07 tech

This Postgraduate Certificate may be the best investment you can make when choosing a refresher program for two reasons: in addition to updating your knowledge in connective tissue diseases, you will obtain a Postgraduate Certificate qualification from TECH Global University"

Forming part of the teaching staff is a group of professionals in the world of dermatology, who bring to this course their work experience, as well as a group of renowned specialists, recognised by esteemed scientific communities.

The multimedia content developed with the latest educational technology will provide the professional with situated and contextual learning, i.e., a simulated environment that will provide an immersive training program to train in real situations.

This program is designed around Problem Based Learning, whereby the physician must try to solve the different professional practice situations that arise during the course. For this reason, you will be assisted by an innovative, interactive video system created by renowned and experienced experts in the field of dermatology with extensive teaching experience.

The Postgraduate Certificate allows training in simulated environments, which provide immersive learning programmed to train in real situations.

It includes clinical cases to bring the program's degree as close as possible to the reality of medical care.

02 **Objectives**

The main objective of this program is to help the medic so that, in a simple way, they can update their knowledge of the advances in the management of connective tissue diseases, so that the specialist's knowledge is kept up-to-date and they can perform an appropriate diagnosis and choose the best treatment, allowing them to carry out their professional practice with confidence.

This refresher program will generate a sense of confidence in your medical practice, which will help you grow both personally and professionally"

tech 10 | Objectives



General Objective

• Provide the specialist with up-to-date knowledge of the approach to the most common dermatological lesions and describe the applications of the most advanced diagnostic and therapeutic techniques



Objectives | 11 tech



Specific Objectives

- List the different clinical forms of cutaneous lupus erythematosus and their morphology
- Describe the relationship between the different forms of cutaneous and systemic lupus
- List the main complementary examinations that must be carried out on patients affected by cutaneous lupus erythematosus
- List the treatments of cutaneous lupus erythematosus
- Recognize the cutaneous manifestations of systemic sclerosis
- List the diagnostic criteria for diffuse and limited systemic sclerosis.
- Recognize the cutaneous manifestations of dermatomyositis
- List the diagnostic criteria of dermatomyositis
- List the peculiarities of infantile, paraneoplastic and sine myositis dermatomyositis
- List the complementary examinations to carry out on a patient with dermatomyositis
- · Describe the treatment of dermatomyositis
- Establish differential diagnosis of mixed connective tissue disease with the rest of the connective tissue diseases

Make the most of the opportunity and take the step to get up to date on the latest developments in the management of connective tissue diseases. 03 Course Management

The program includes in its teaching staff renowned experts in Clinical Dermatology, who contribute their work experience to this Postgraduate Certificate. Additionally, other recognized specialists participate in its design and preparation, which means that the program is developed in an interdisciplinary manner.

66

Learn the latest advances in Clinical Dermatology procedures from leading professionals"

tech 14 | Course Management

International Guest Director

Dr. Alok Vij is a leading international expert in Dermatology, recognized for his extensive experience and significant contributions to the field. He has served as the Director of the Dermatology Residency Program at the prestigious Cleveland Clinic, located on its main campus. As such, his leadership at this leading health care institution reflects his commitment to academic and clinical excellence.

Likewise, his clinical expertise extends to a wide range of dermatological treatments and services, from laser skin surgery to excisions and fillers for facial rejuvenation. In addition, his Specialization in Dermatologic Diseases and Conditions, such as melanoma, skin cancer and varicose veins underscores his deep commitment to comprehensive patient care. In addition, he has extensive experience in the administration of various dermatologic treatments, including Mohs Micrographic Surgery, Laser Surgery and Cosmetic Injectables, including toxins and fillers.

Dr. Vij is also recognized for his research work and his numerous publications in internationally renowned scientific journals. Indeed, his dedication to research and his involvement in collaborations with the pharmaceutical industry demonstrate his commitment to the advancement of medical knowledge and the development of new therapies to benefit patients worldwide. In this way, his patient-centered approach and constant pursuit of excellence position him as a leading figure in the field of Dermatology internationally.



Dr. Alok, Vij

- Director of the Dermatology Residency Program, Cleveland Clinic, U.S.A.
- Dermatologist at the Cleveland Clinic
- Melanoma Specialist
- Non-Melanoma Skin Cancer Specialist
- Specialist in Dermatologic Micrographic Surgery
- Specialist in Dermatology
- Doctor of Medicine from Baylor College of Medicine, Texas Medical Center
- Medical Degree from Northwestern University

Thanks to TECH you will be able to learn with the best professionals in the world"

6

tech 14 | Course Management

Guest Directors



Dr. Roustan Gullón, Gaston

- Head of the Dermatology Department at the Puerta de Iron Hospital, Madric
- Associate Professor at the Faculty of Medicine at the Complutense University of Madrid.
- Doctorate in Medicine from the Autonomous University Madrid
- Degree in Medicine and Surgery from the Complutense University of Madrid
- 30 publications in international scientific journals



and the second second

Contraction of the local division of the loc

04

Structure and Content

The structure of the contents has been designed by a team of professionals from the best hospitals and universities in the country, who are aware of the relevance of up-to-date training to be able to deal with patients with dermatological pathology of connective tissue, and are committed to quality teaching through new educational technologies.

Structure and Content | 17 tech

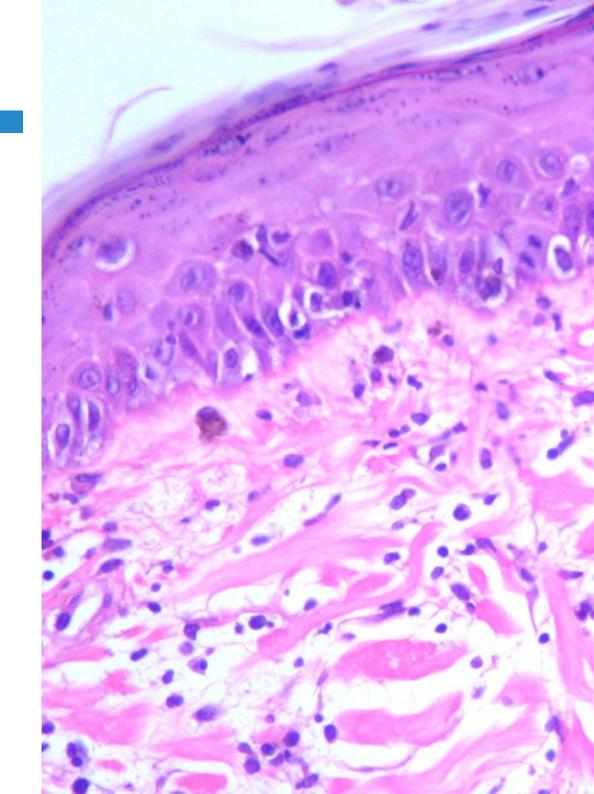
36 This Derr mos

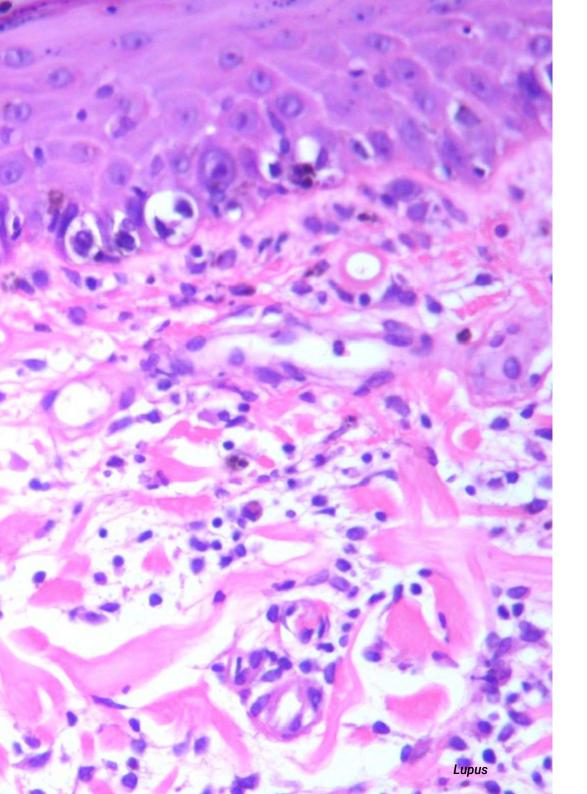
This Postgraduate Certificate in Infectious Dermatological Pathology contains the most complete and up-to-date scientific program on the market"

tech 18 | Structure and Content

Module 1. Connective Tissue Diseases

- 1.1. Lupus Erythematosus
- 1.2. Scleroderma
- 1.3. Dermatomyositis





Structure and Content | 19 tech


A unique, key, and decisive training experience to boost your professional development"

6

05 **Methodology**

This training provides you with a different way of learning. Our methodology uses a cyclical learning approach: *Re-learning*.

This teaching system is used in the most prestigious medical schools in the world, and major publications such as the **New England Journal of Medicine** have considered it to be one of the most effective.



Discover Re-learning, a system that abandons conventional linear learning, to take you through cyclical teaching systems: a way of learning that has proven to be extremely effective, especially in subjects that require memorization"

tech 24 | Methodology

At TECH we use the Case Method

In a given situation, what would you do? Throughout the program you will be presented with multiple simulated clinical cases based on real patients, where you will have to investigate, establish hypotheses and, finally, resolve the situation. There is abundant scientific evidence on the effectiveness of the method. Specialists learn better, faster, and more sustainably over time.

With TECH you can experience a way of learning that is shaking the foundations of traditional universities around the world.



According to Dr. Gérvas, the clinical case is the annotated presentation of a patient, or group of patients, which becomes a "case", an example or model that illustrates some peculiar clinical component, either because of its teaching potential or because of its uniqueness or rarity. It is essential that the case is based on current professional life, trying to recreate the real conditions in the physician's professional practice.

Did you know that this method was developed in 1912 at Harvard for law students? The case method consisted of presenting students with real-life, complex situations for them to make decisions and justify their decisions on how to solve them. In 1924, Harvard adopted it as a standard teaching method"

The effectiveness of the method is justified by four fundamental achievements:

1. Students who follow this method not only grasp concepts, but also develop their mental capacity by evaluating real situations and applying their knowledge.

2. The learning process has a clear focus on practical skills that allow the student to better integrate into the real world.

3. Ideas and concepts are understood more efficiently, given that the example situations are based on real-life.

 Students like to feel that the effort they put into their studies is worthwhile. This then translates into a greater interest in learning and more time dedicated to working on the course.




tech 26 | Methodology

Re-Learning Methodology

At TECH we enhance the Harvard case method with the best 100% online teaching methodology available: Re-learning.

Our University is the first in the world to combine the study of clinical cases with a 100% online learning system based on repetition, combining a minimum of 8 different elements in each lesson, which represent a real revolution with respect to simply studying and analyzing cases.

> The physician will learn through real cases and by solving complex situations in simulated learning environments. These simulations are developed using state-of-the-art software to facilitate immersive learning.



Methodology | 27 tech

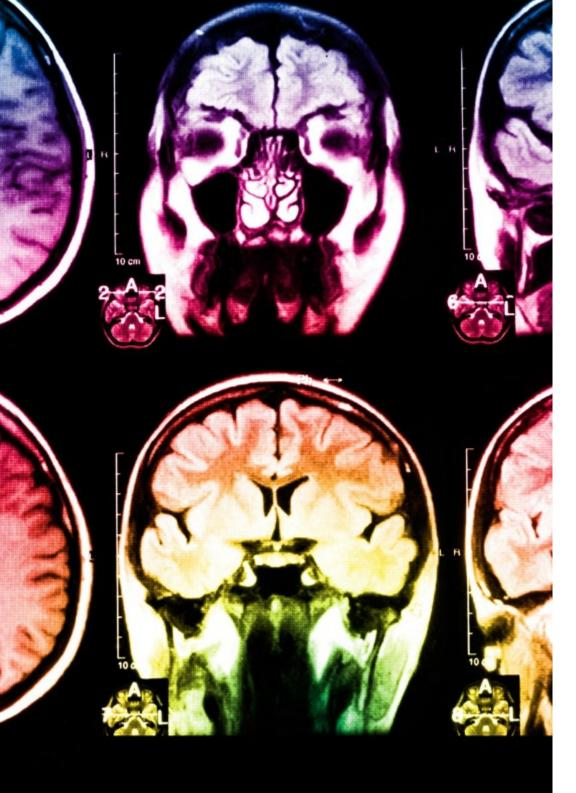
At the forefront of world teaching, the Re-learning method has managed to improve the overall satisfaction levels of professionals who complete their studies, with respect to the quality indicators of the best Spanish-speaking online university (Columbia University).

With this methodology we have trained more than 250,000 physicians with unprecedented success, in all clinical specialties regardless of the surgical load. All this in a highly demanding environment, where the students have a strong socioeconomic profile and an average age of 43.5 years.

Re-learning will allow you to learn with less effort and better performance, involving you more in your training, developing a critical mindset, defending arguments, and contrasting opinions: a direct equation to success.

In our program, learning is not a linear process, but rather a spiral (we learn, unlearn, forget, and re-learn). Therefore, we combine each of these elements concentrically.

The overall score obtained by our learning system is 8.01, according to the highest international standards.



tech 28 | Methodology

In this program you will have access to the best educational material, prepared with you in mind:



Study Material

All the teaching materials are specifically created for the course, by specialists who teach on the course, so that the teaching content is highly specific and precise.

This content is then adapted in an audiovisual format that will create our way of working online, with the latest techniques that allow us to offer you high quality in all of the material that we provide you with.

20%

15%

3%

15%



Latest Techniques and Procedures on Video

We introduce you to the latest techniques, to the latest educational advances, to the forefront of current medical techniques. All this, in first person, with the maximum rigor, explained and detailed for your assimilation and understanding. And best of all, you can watch them as many times as you want.



Interactive Summaries

We present the contents attractively and dynamically in multimedia lessons that include audio, videos, images, diagrams, and concept maps in order to reinforce knowledge.

This unique training system for presenting multimedia content was awarded by Microsoft as a "European Success Story".



Additional Reading

Recent articles, consensus documents, international guides... in our virtual library you will have access to everything you need to complete your training.

Methodology | 29 tech



Expert-Led Case Studies and Case Analysis

Effective learning ought to be contextual. Therefore, we will present you with real case developments in which the expert will guide you through focusing on and solving the different situations: a clear and direct way to achieve the highest degree of understanding.

20%

7%

3%

17%



Testing & Re-Testing

We periodically evaluate and re-evaluate your knowledge throughout the program, through assessment and self-assessment activities and exercises: so that you can see how you are achieving your goals.



Classes

There is scientific evidence suggesting that observing third-party experts can be useful.

Learning from an expert strengthens knowledge and memory and generates confidence in our future difficult decisions.



Quick Action Guides

We offer you the most relevant contents of the course in the form of worksheets or quick action guides. A synthetic, practical, and effective way to help you progress in your learning.

06 **Certificate**

The Postgraduate Certificate in Dermatological Pathology: Connective Tissue Disease guarantees you, in addition to the most rigorous and up-to-date training, access to a Postgraduate Certificate issued by TECH Global University.





Successfully complete this training and receive your diploma without the hassle of travel or paperwork"

tech 30 | Certificate

This program will allow you to obtain your **Postgraduate Certificate in Dermatological Pathology: Connected Tissue Diseases** endorsed by **TECH Global University**, the world's largest online university.

TECH Global University is an official European University publicly recognized by the Government of Andorra (*official bulletin*). Andorra is part of the European Higher Education Area (EHEA) since 2003. The EHEA is an initiative promoted by the European Union that aims to organize the international training framework and harmonize the higher education systems of the member countries of this space. The project promotes common values, the implementation of collaborative tools and strengthening its quality assurance mechanisms to enhance collaboration and mobility among students, researchers and academics.

This **TECH Global University** title is a European program of continuing education and professional updating that guarantees the acquisition of competencies in its area of knowledge, providing a high curricular value to the student who completes the program.

Title: Postgraduate Certificate in Dermatological Pathology: Connected Tissue Diseases Modality: online Duration: 6 weeks Accreditation: 5 ECTS



*Apostille Convention. In the event that the student wishes to have their paper diploma issued with an apostille, TECH Global University will make the necessary arrangements to obtain it, at an additional cost.

tech global university Postgraduate Certificate Dermatological Pathology: Connected Tissue Diseases » Modality: online » Duration: 6 weeks » Certificate: TECH Global University

- » Credits: 5 ECTS
- » Schedule: at your own pace
- » Exams: online

Postgraduate Certificate Dermatological Pathology: Connected Tissue Diseases

